Project Number: 200327 | Project Category: Development Project

Project Approval Date: June 06, 2012 | Planned Start Date: August 01, 2012

Actual Start Date: August 01, 2012 | Project End Date: December 31, 2017

Financial Closure Date: N/A

Contact Info

Mustapha Jammeh, Monitoring & Evaluation Officer mustapha.jammeh@wfp.org

Country Director Angela Cespedes

Further Information
http://www.wfp.org/countries
SPR Reading Guidance







Table Of Contents

Country Context and WFP Objectives

Country Context

Response of the Government and Strategic Coordination

Summary of WFP Operational Objectives

Country Resources and Results

Resources for Results

Achievements at Country Level

Supply Chain

Implementation of Evaluation Recommendations and Lessons Learned

Project Objectives and Results

Project Objectives

Project Activities

Operational Partnerships

Performance Monitoring

Results/Outcomes

Progress Towards Gender Equality

Protection and Accountability to Affected Populations

Story Worth Telling

Figures and Indicators

Data Notes

Overview of Project Beneficiary Information

Participants and Beneficiaries by Activity and Modality

Participants and Beneficiaries by Activity (excluding nutrition)

Project Indicators

Resource Inputs from Donors

Gambia, Republic of the (GM)

Development Project - 200327



Country Context and WFP Objectives



Country Context

Located in West Africa, The Gambia, with a population of over 1.9 million, remains one of the least developed, low-income and food-deficit countries in the world. The country is highly vulnerable to recurrent droughts, floods, and food insecurity. Low economic indicators do not favour households in meeting basic food and nutrition needs. With a gross domestic product (GDP) per capita of USD 428, The Gambia ranks 175 out of 188 countries in the 2015 United Nations Development Programme (UNDP) Human Development Index, seven places lower than in 2014. About 55.1 percent of the population aged 15 years old and over are literate [1]. Government policies provide for universal access to pre-primary and primary education, although the quality of education as well as retention of children in schools is of concern. Gender Parity Index is 1.05 in favour of girls. Completion rate for primary education (Grade 6) stands at 75.4 percent: 76 percent for girls and 74.7 percent for boys [2]. University admissibility rate for high school completion (Grade 12) is 4 percent (5 percent for boys and 3 percent for girls) in 2016 [3].

About a tenth of its population is moderately or severely food insecure, 7.9 percent of households headed by men and 8.7 percent of those headed by women, and almost a third of all Gambians are vulnerable to food insecurity. Food insecurity disproportionately affects households residing in rural areas [4]. Basse, Kuntaur, Janjangbureh and Mansakonko local government areas (LGAs) were found to have the highest number of food-insecure households in the country. In these four LGAs, the number of food insecure households range between 12 percent and 18 percent [5]. Households headed by an illiterate individual are four times more likely to be food insecure than those headed by a literate one [6]. Domestic cereal production accounts for only 60 percent of annual consumption requirements and the country relies heavily on food imports [7]. Over the past decade, the retail price of imported rice has almost

Gambia, Republic of the (GM) 3 Development Project - 200327



doubled. The relatively undiversified economy makes The Gambia highly vulnerable to external shocks such as rises in fuel and food prices on the international market. These put the country's food security at risk. The Gambia's economy is predominantly based on subsistence and rainfed agriculture. As of the 2013 Census, the population has grown by 36 percent from the 2003 census. Increasing urbanisation has seen a shift of 12 percent of the rural population to the urban areas. Poverty remains high with 48.4 percent of the population living below the poverty line of USD 1.25 per day [8].

According to the 2015 Standardized Monitoring and Assessment of Relief and Transitions (SMART) survey the prevalence of global acute malnutrition (GAM) is 10.3 percent, having gone up from 9.9 percent in 2012. Four out of eight LGAs registered GAM rates above the national average. National stunting prevalence is high, at 24.9 percent. Kerewan, Basse, Kuntaur and Janjanbureh LGAs recorded stunting rates above the national average. The 2013 Demographic and Health Survey, 2010 Multiple Indicator Cluster Survey and 2012 SMART surveys confirm the rising trend in malnutrition rates.

The Gambia is highly susceptible to natural disasters such as droughts and floods as it lies in the Sahelian agro-climatic zone, with a five-month wet season (June— October). According to the International Institute for Environment and Development, The Gambia is top on the list of 100 countries that are most exposed and vulnerable to the effects of climate change, especially weather related hazards such as drought, windstorms and floods [9]. The varying topography of The Gambia is one of the key factors that leads to the recurrence of floods in the country. About 20 percent of Gambia's land space is covered by freshwater swamps and salt marshes, which serve as a trigger for riverine flooding. Flood and flash floods are common in both the rural and urban areas, with a trigger including continuous rainfall which increases the water levels of the rivers. This can be exacerbated by poor drainage systems, non-adherence to physical planning regulations, waterlogged soils, riverine flooding and high tidal levels.

- [1] Population and Housing Census Report, Gambia Bureau of Statistics, 2013.
- [2] Statistical Year Book, Ministry of Basic and Secondary Education, 2016.
- [3] WASSCE Results, West African Examination Council, 2016.
- [4-6] Comprehensive Food Security and Vulnerability Analysis Report, 2016.
- [7] Vision 2016 Project, Government of The Gambia.
- [8] Integrated Household Survey, Gambia Bureau of Statistics, 2010.
- [9] International Institute for Environment and Development. 2007. Critical list: the 100 nations most vulnerable to climate change.

Response of the Government and Strategic Coordination

Due to recurrent crises and chronic vulnerability, the Government has requested WFP assistance in the implementation of school meals and increased engagement in capacity development activities towards safety nets and social protection in The Gambia.

In 2016, the Government finalised two major policies, the National School Meals Policy and National Social Protection Policy which emphasised the need for technical assistance and cooperation with partners in empowering vulnerable people. Initiatives towards strengthening financial capacity included a national cost assessment of school meals as well as a cost-benefit analysis (yet to be validated). National strategic committees are in place for social protection as well as home-grown school meals.

The Government's New School Meals Policy aims to (i) increase enrolment, attendance, retention and completion rates through school meals; (ii) reduce household expenditures on food and provide an incentive for school attendance for all vulnerable children; and (iii) promote agricultural production and increase incomes of rural households by supporting reliable markets for local smallholder farmers. This policy is aligned with the Government Vision 2020 and long-term development plans. Reviews are being conducted in the agriculture sector to eventually replace the current Agriculture and Natural Resources Policy that expired in 2015. A review of the Nutrition Policy is also due, with technical assistance to be provided by key agencies such as the United Nations Children's Fund (UNICEF), National Nutrition Agencies and the Ministry of Health and Social Welfare.

The capacities of key government agencies such as the National Nutrition Agency and the Ministry of Health (including community level structures) are being strengthened for the implementation of nutrition and nutrition-sensitive interventions, of which behavioural change communication is key. The Gambia is currently at a very advanced stage in the formulation of the post 2015 development agenda, the National Development Plan (NDP) and Programme for Accelerated Growth and Employment (PAGE), Phase Two.

Gambia, Republic of the (GM)

4

Development Project - 200327



To strengthen resilience in mitigating the effects of recurring shocks, the Government has signed up to benefit from the Africa Risk Capacity project and is now a beneficiary.

The approach to hunger solution is decentralised with most activities being coordinated and implemented by field representatives. The Gambia joined the Global Movement for Scaling Up Nutrition (SUN) in 2012 and the Renewed Efforts Against Child Hunger and Under-nutrition (REACH) partnership in 2013 to scale up food and nutrition actions.

Summary of WFP Operational Objectives

The PRRO supports the recovery of households from repeated climate shocks. The goal of the operation is to enable communities affected by the 2011/12 drought and floods to fully recover from the shocks, meet their daily food requirements and stabilise their nutritional and health status. The three components of the PRRO are: (i) nutrition security through prevention and treatment of acute malnutrition among children and pregnant and lactating women; (ii) disaster recovery via conditional cash transfers to flood and drought affected households during the annual June-October lean season; and (iii) capacity development of national institutions in disaster risk reduction, assessment and response planning. PRRO activities are designed to improve the food and nutrition security of most vulnerable households.

The development project's main objective is to develop capacities while food assistance continues, through the establishment of a nationally-owned, sustainable home-grown school meals programme, as requested by the Government. In addition to providing school meals, WFP aims to strengthen the institutional capacities and policy framework for a school meals programme. WFP supports the Government in achieving the universal access to pre-primary and primary education, through the provision of school meals to children in the most vulnerable regions and districts, especially in areas where education indicators remain low. Furthermore, WFP aims to develop policy formulation capacities and financial capacities of the Government, and to reinforce inter-sectoral coordination, design and implementation as well as community engagement to ensure sustainability. Improved project design is targeted through pilot initiatives linking local agricultural production and school meals. Activities under the Development project are in line with WFP Strategic Objectives 3 and 4, and contribute to the United Nations Development Assistance Framework (UNDAF) 2012–2016 Objective 2, Outcome 5.

The IR-EMOP aims to assist 10,000 people (51 percent women and girls and 49 percent men and boys) affected by the 2016 floods and windstorm with food assistance for a period of 3 months. This is in order to save lives and avert a possible deterioration of food and nutritional security of the affected population. Since markets are functioning and food commodities available, cash-based transfers have been chosen as the preferred modality of assistance.

Gambia, Republic of the (GM) 5 Development Project - 200327



Country Resources and Results

Resources for Results

Funding levels in 2016 were lower compared to previous years as most of the available contributions were multi-year funds that were exhausted by the end of 2015. New contributions were only received in late 2016. Contributions utilised in 2016 consisted mostly of directed multilateral funds. Government ownership and financial commitment towards hunger solutions were demonstrated through a multi-year financial contribution which covered vulnerable people in West Coast and Lower River regions in 2016. All funds were restricted to supporting specific regions and some of the funds were also restricted to the purchase of certain commodities in the food basket. Procurement delays that resulted in the late arrival of food commodities resulted in fewer feeding days than planned. WFP persuaded the Government of The Gambia to allow for a reallocation of government contributions that were meant for Lower River and West Coast regions to Greater Banjul Area and Upper River region, two areas that did not receive funding. However, the resources that were reallocated to the two unfunded regions were not sufficient to cover the needs for all targeted children. In order to ensure the continuity of meals, the rations were revised and children were provided with reduced meal rations.

Capacity development activities were greatly affected as providing school meals to children was prioritised considering the limited available resources. The cash-based transfers (CBT) pilot to 24 schools was fully funded.

A budget revision is being planned for the Development project (DEV 200327) in 2017, taking into account both the cash and in-kind available resource. With positive results of community ownership in the CBT through a community procurement method, WFP will continue to engage donors to support the expansion of the cash-based pilot and simultaneously boost local procurement thereby providing income to smallholder farmers.

A critical resource shortfall under the PRRO in 2016 continued to challenge WFP's efforts in assisting to rebuild livelihoods and transition to recovery in The Gambia.

With malnutrition rising in 2015, and even though prevention of malnutrition for children aged 6-23 months was planned for the lean season (June–October), it was necessary to reschedule this activity to early 2016. The worsening food insecurity and increase in malnutrition made it increasingly difficult to prioritise one community over the other. However, with an in-kind contribution of SuperCereal Plus and accompanying operational cost received from the US in late 2015, WFP continued with blanket supplementary feeding to prevent malnutrition among children aged 6-23 months in the most vulnerable region (Upper River Region) in January and February 2016. As a result of the funding constraints, prevention of malnutrition was suspended in March 2016, while treatment of acute malnutrition for children aged 6-59 months and pregnant and lactating women, and CBT to households were not carried out in 2016.

Due to the long suspension of targeted supplementary feeding for the treatment of malnourished children and pregnant and lactating women and of CBT to food insecure households, and limited resources for blanket supplementary feeding for the prevention of malnutrition among children, the expected impact of the project on the food security situation of households and nutritional status of women and children remains limited. WFP extended the PRRO in support of food insecure households, malnourished children, and pregnant and lactating women to 2017.

Although the 2016 funding situation was rather challenging, there is a high probability of receiving a contribution from the European Commission (EC) for a multi-year United Nations joint programme with the Food and Agriculture Organization of the United Nations (FAO) and United Nations Children's Fund (UNICEF). A multilateral contribution received late 2016 from Ireland will cover nutrition activities in 2017. WFP will continue to engage with donors to mobilize resources for CBT and disaster risk management activities that are not currently covered by the EC fund.

WFP's immediate response to assisting households affected by windstorm, heavy rainfalls and flooding in mid-August was fully supported by the Immediate Response Account (IRA). The funds facilitated the purchase of equipment for the registration of affected people in SCOPE, WFP's digital beneficiary and transfer management platform. WFP Gambia for the first time is moving away from manual registration to electronic registration.

Achievements at Country Level

Capacity strengthening was provided in all areas of implementation such as procurement, tendering, monitoring and supervision at national, regional and community levels. At the central level, WFP provided assistance in the development of the country's School Feeding Policy. Regular stakeholder planning and project review meetings

Gambia, Republic of the (GM) 6 Development Project - 200327



were held to discuss challenges and achievements with partners from key sectors such as education, agriculture and health.

At the regional level, WFP staff worked with the Regional Education Department staff in the alignment of school meals within the overall regional education operations. Training was provided for cluster monitors to effectively embed school meals monitoring within school monitoring activities. At community level, all schools have instituted food management committees comprising of school and community members. WFP provided management training for 240 members of these committees. Fifty (50) percent of the committee members were women.

In a bid to assist the Government in making an informed choice on the most cost-effective and efficient model of school meals programme, WFP and regional stakeholders implemented two cash-based transfer (CBT) pilot initiatives of school meals in 24 schools: a caterer-managed school meals programme and a community-managed school meals programme. The pilot initiatives aimed to boost local production and local procurement.

Eighty-five (85) percent of the food consumed in the CBT pilot schools were locally grown. Purchases of food commodities (salt, beans and rice) were completed from seven smallholder farmer cooperatives. Salt was purchased from a cooperative group with 100 percent female membership, while women made up 50 percent of the membership in the six remaining cooperatives. All the food commodities supplied by smallholder farmers were channelled through local women traders. Within the current scheme, employment opportunities were created for community members to prepare meals and take care of kitchens and storage.

Children aged 6-23 months were reached for two months in 2016 through blanket supplementary feeding in three districts in Upper River Region. Due to resource constraints, WFP could not reach affected people in the livelihoods and nutrition treatment activities of the PRRO.

The registration of intended recipients through SCOPE was completed for households to be supported under the IR-EMOP. However, due to the political and security situation in the country no transfers could be completed before the end of the year.



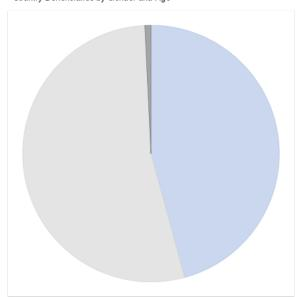
Beneficiaries	Male	Female	Total
Children (under 5 years)	49,412	57,730	107,142
Adults (18 years plus)	-	821	821
Total number of beneficiaries in 2016	49,412	58,551	107,963

Gambia, Republic of the (GM) 7 Development Project - 200327





Country Beneficiaries by Gender and Age







Annual Food Distribution in Country (mt)

Project Type	Cereals	Oil	Pulses	Mix	Other	Total
Development Project	1,066	76	322	-	18	1,482
Single Country PRRO	-	-	-	63	-	63
Total Food Distributed in 2016	1,066	76	322	63	18	1,545



3 Cash Based Transfer and Commodity Voucher Distribution (USD)

Project Type	Cash	Value Voucher	Commodity Voucher
Development Project	52,794	-	-
Total Distributed in 2016	52,794	-	-

Supply Chain

Commodities were procured through international, regional, local purchases and the Global Commodity Management Facility (GCMF). Some quantities procured locally were sent directly to the schools, while international and regional purchases were delivered to the WFP warehouses in Kanifing. The hub for local purchases was in the Central River and North Bank regions.

WFP worked closely with partners - such as the Ministry of Basic and Secondary Education, Food and Agriculture Organization of the United Nations (FAO), Ministry of Agriculture, The Gambia Standards Bureau, Food Safety and Quality Authority, National Agricultural Research Institute and National Nutrition Agency – at different stages along the value chain to address challenges encountered in local procurement. These challenges were mainly: inadequate quantity of surplus or aggregation of locally grown commodities, limited storage space and low processing capacity of smallholder farmers. These challenges hampered the prospects of acquiring the total amount of locally produced food as per the annual procurement plan.

Commodities were purchased internationally through the GCMF stocks and arrived at Banjul Port via international shipment. In situations where regional purchase is the feasible option, procurement is done through the regional bureau in Dakar and consignments arrive by road using overland transport. Proper storage and handling processes/procedures are in place to minimise losses and pilferage at the central warehouse level. At the field level, quidance on proper food management and storage procedures are provided to the storekeepers at the school level during monitoring and other routine visits.



Annual Food Purchases for the Country (mt)

Commodity	Local	Regional/International	Total
Beans	52	-	52
Rice	70	2,138	2,208
Total	122	2,138	2,260
Percentage	5.4%	94.6%	

Annual Global Commodity Management Facility Purchases Received in Country (mt)

Commodity	Total
Rice	250
Split Peas	312
Vegetable Oil	140

Gambia, Republic of the (GM) Development Project - 200327



Commodity	Total
Total	702

Implementation of Evaluation Recommendations and Lessons Learned

The main findings of the 2016 PRRO 20557 evaluation states that "PRRO has not changed the underlying causes that heightened people's vulnerability in 2011/2012 and slowed recovery". Specifically, the following recommendations were made in the PRRO evaluation report: (i) adopt strategies for maximising nutritional benefits and sustaining recovery rates for beneficiaries; (ii) facilitate the creation of a central early warning system for The Gambia; (iii) take proactive measures against gender bias and inequality; and (iv) strategically strengthen monitoring and evaluation (M&E) coverage.

These recommendations are yet to be implemented due to limited resources availed to the PRRO. However, the following plans have been made in the last budget revision that will address the recommendations above: (i) intensify socio-behavioural change communication activities on nutrition to improve community-level knowledge and practice on nutrition and discourage sharing of rations thereby ensuring that rations are adequately consumed by targeted people – through training of village support groups and food management committees; (ii) set up a national early warning system within the Government, possibly managed by a dedicated national agency; (iii) target severely food-insecure households through food assistance for training activities through cash transfers only; and (iv) operationalize an M&E strategy that has been developed to strengthen M&E capacity and coverage. In addition, third party non-governmental organizations (NGOs), community-based organizations or community volunteers will be engaged in conducting monitoring of WFP-supported interventions including moderate acute malnutrition treatment activities. WFP will use the latest information available in the 2016 Comprehensive Food Security and Vulnerability Analysis (CFSVA) and the nutrition surveillance reports to fine-tune the targeting criteria (location and intervention activity) for populations to assist. The Government has also formally requested WFP to provide technical inputs and deepen its involvement in the planning process for establishing the national early warning system. Gender issues will also be mainstreamed in targeting criteria and trainings.

A mid-term review of the Development Project 200327 conducted jointly with the Ministry of Basic and Secondary Education highlighted ownership and engagement at high level as key for a successful transition to full hand-over by 2020. The review recommended a signed hand-over agreement with the Government, including a way forward. Currently, there is no hand-over strategy in place for the school meals programme. It is noted that the school meals hand-over process works best when accompanied by a sustainable resource mobilization strategy to ensure food is available to the children at all times. More efforts are also required in making school meals more nutritious; this in part started by adapting school menus to local diets through a pilot cash-based transfer that started for 24 schools in 2016. Agreeing on a comprehensive hand-over plan will be one of the priorities in 2017.

The priority in the implementation of the school meals programme is the operationalization of the updated School Meals Policy which will expand on the existing policy approved under the current (2016–2030) education policy. The operationalization of the policy will outline all aspects of the implementation of the school meals programme by different stakeholders at the national, regional, school and community levels.

Based on previous experience, another important lesson learned is the importance of strengthening regional educational directorates and school meals management at the school level, and advocacy for school meals at the national level. WFP staff continue to assist the regional education directorates through coaching and support of government partners to ensure greater national ownership. A strong community engagement strategy enhances community ownership and participation in ensuring successful implementation of a sustainable school meals programme. For a successful home-grown school feeding programme, there is a need for adequate food availability, through increased productivity and available milling, processing and storage facilities, without which supply of required food stocks would be limited.

One of the main recommendations of the rapid joint assessment that preceded the start of the IR-EMOP 201036 was the provision of food assistance to affected households for three months to avert the deterioration in food security situation of the vulnerable households whose livelihoods and assets were directly affected. A major lesson learned during the implementation of the IR-EMOP was the importance of coordination with all relevant actors for an efficient and quick response. In addition to the resources, it is also crucial to have all the required technical expertise available from the onset of implementation.

Gambia, Republic of the (GM) 10 Development Project - 200327



Project Objectives and Results

Project Objectives

The Development Project aimed to establish the foundation for a transition to a nationally-owned and sustainable home-grown school feeding programme, as requested by the Government. In addition to providing school meals, the project aimed to strengthen the institutional capacities and policy framework for a school meals programme. It built on previous achievements in access to pre-primary and primary education through the provision of school meals to children in the most vulnerable regions and districts, especially in areas where education indicators were still low.

Furthermore, the project aimed to develop capacity at the central, regional and community levels, by linking local agricultural production to school meals. These measures were expected to have a positive impact on local procurement and local production.

The activities under the Development Project are aligned to 2014–2017 WFP Strategic Objectives 3 and 4 and contributed to United Nations Development Assistance Framework (UNDAF) 2012–2016 Objective 2, Outcome 5.



Approved Budget for Project Duration (USD)

Cost Category	
Capacity Dev.t and Augmentation	1,544,720
Direct Support Costs	3,817,990
Food and Related Costs	14,313,500
Indirect Support Costs	1,410,794
Cash & Voucher and Related Costs	477,996
Total	21,565,000

Project Activities

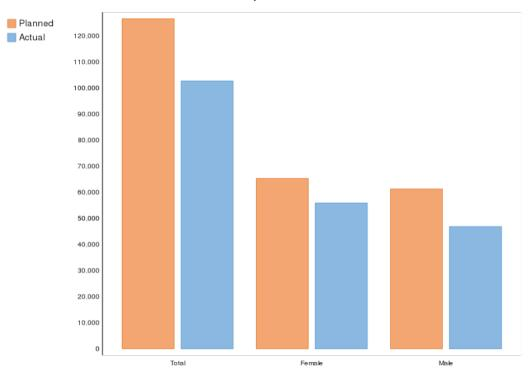
School meals activities implemented during the year included the provision of daily school meals to schoolchildren through in-kind or cash. Cash was provided to 24 schools under a pilot initiative. In-kind take-home rations for cooks were provided in all WFP-supported schools.

Capacity strengthening activities were also provided to central and regional government structures such as the directorate of basic and secondary education. On-site training and coaching on management of school meals, management of school gardens, record keeping and rationing were provided during supervision and monitoring visits. At the regional level, WFP staff were embedded within government offices to strengthen government capacity in the policy, financial, design, implementation and monitoring of school meals activities.

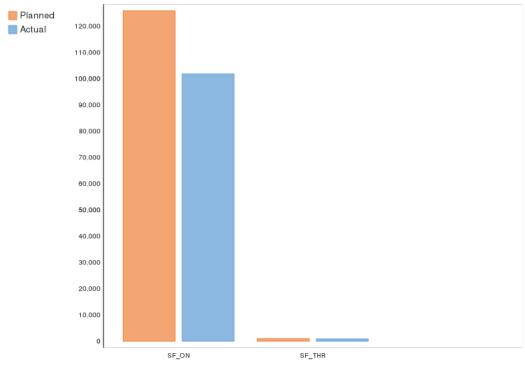
Gambia, Republic of the (GM) 11 Development Project - 200327



Annual Project Beneficiaries



Annual Project Beneficiaries by Activity



SF_ON: School Feeding (on-site)
SF_THR: School Feeding (take-home rations)

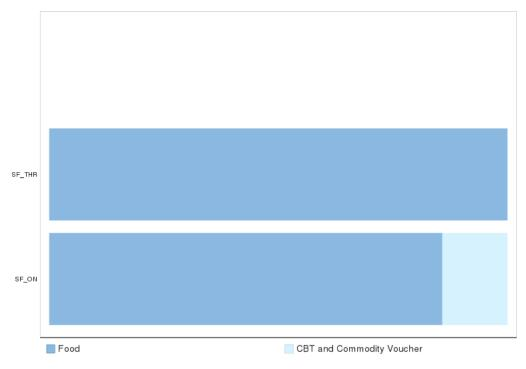
Gambia, Republic of the (GM)

12

Development Project - 200327







SF_ON: School Feeding (on-site)
SF_THR: School Feeding (take-home rations)



Commodity	Planned Distribution (mt)	Actual Distribution (mt)	% Actual v. Planned
Beans	-	1	-
Corn Soya Blend	7	-	-
lodised Salt	42	18	41.6%
Micronutrition Powder	7	-	-
Peas	-	12	-
Rice	1,446	1,066	73.7%
Split Lentils	-	13	-
Split Peas	359	297	82.7%
Vegetable Oil	120	76	63.9%
Total	1,980	1,482	74.8%





Modality	Planned (USD)	Actual (USD)	% Actual v. Planned
Cash	377,718	52,794	14.0%
Total	377,718	52,794	14.0%

Operational Partnerships

Institutional coordination at both central and regional levels continued in 2016. The multi-sectorial committees that were set up at the beginning of the project with representatives of regional sectors (education, health and nutrition) and non-governmental organizations (NGOs) remained functional in 2016. These committees met regularly to review the progress of school meals activities, distributions and local procurement, and ensured enhanced coordination among all stakeholders. Their activities also included school level supervision and monitoring. This contributed to reinforcing the linkage between school meals and other agricultural initiatives at regional level. Community participation was strengthened to ensure greater ownership and accountability in the management of the school meals programme.

The role of the Government (Ministry of Basic and Secondary Education), as a partner was enhanced in 2016 through joint planning and implementation of major activities in the annual work plan and National School Feeding Action Plan. Other partners included the National Nutrition Agency, Gambia Bureau of Standards, Food Safety Authority, Ministry of Agriculture, Department of Community Development, Peace Corps, and United Nations agencies such as the Food and Agriculture Organization of the United Nations (FAO) and United Nations Children's Fund (UNICEF). Through the central and regional multi-sectorial stakeholders, complementarity is ensured between the various interventions on school meals implementation and management.

Local NGOs were part of school meals multi-sectorial teams in each region, and were active in the education sector.

Performance Monitoring

Post-distribution monitoring was an integral part of school meals programme implementation. The areas examined during the monitoring helped to understand the level of implementation and showcase areas for improvement. The monitoring reinforced the regional education structure's overall monitoring of school activities and WFP's effort in ensuring the smooth implementation of the school meals programme.

Performance of the school meals programme was monitored in collaboration with the Ministry of Basic and Secondary Education. Post-distribution monitoring was conducted during the school year and the performance monitoring focused on implementation structures, role of the community, functioning of school gardens, utilisation of the food, attendance and enrolment of pupils. At the decentralised levels, supervision of the school meals programme was conducted by WFP staff and regional government staff. To facilitate data collection, smart phones were used in conducting the monitoring and supervision of the school meals programme.

Results/Outcomes

The results and outcomes show that attendance was generally high. Average attendance rate was recorded at 89 percent, a 4 percent increase from 2015, for schools supported through the school meals programme. The major outcomes included: increased access to education and human capital development in assisted schools; increased equitable access to and utilisation of education; increased marketing opportunities for producers and traders of agricultural products and food at the regional, national and local levels; ownership and capacity strengthened to reduce undernutrition and increased access to education at regional, national and community levels. The most recent national assessment conducted in 2016 indicated that the country remained at the emerging stage, with a National Capacity Index of 2 on the Systems Approach for Better Education Results (SABER) standards. While the ratings for policy frameworks, community roles, design and implementation remained at "emerging", financial capacity improved from "latent" to "emerging". It was recognised that institutional capacities, initially rated emerging in 2011, were over-rated and actually "latent" due to the fact that there was no school feeding policy or law in place that empowered or mandated institutions to effectively carry out their roles.

A comparison of the regional assessments conducted between 2015 and 2016 continued to reflect that there were more capacities and systems at the national level than at the regional level. In terms of institutional capacity, multi-sectorial coordination mechanisms at the central and regional levels will continue to guide the management



and the transition process of handing over the school meals programme to the Government.

Progress Towards Gender Equality

At least 47 percent of food management committee members were women. During the implementation of the Development project, attention was focused on developing community capacities through training, in particular for female cooks and project management committee members. These trainings aimed to ensure a greater understanding of roles and responsibilities and address the capacity gaps that were an impediment to full community participation in the school meals activities. Through the training on hygiene, the cooks were able to contribute to the improvement of school health and hygiene, particularly with regards to ensuring that hygienic conditions were enhanced in the preparation of the school meal and that children washed their hands with clean water and soap prior to eating and after eating.

Mother's Clubs present in all schools served as a pillar of support, particularly in the field of school environment and school gardens. Besides providing welfare support to students in need and raising funds to assist school development, they were represented in all project management committees. In some schools, they served as consignees for food supply. In all schools that had school gardens, there was strong community support to the gardens, mainly from the women in the community.

In 2016, women farmer groups and women's associations were specifically targeted to source locally produced food commodities. WFP worked with a women salt producer association identified as the supplier of iodized salt. Capacity strengthening activities such as salt iodization and packaging were provided to the women association. The need for increased sensitisation of farmers on the importance of forming cooperatives and legally registering as food suppliers also came to the fore in 2016. Organization and forming cooperative can effectively benefit smallholder farmers, particularly women farmers to benefit from WFP procurement activities.

Protection and Accountability to Affected Populations

There were no security or safety incidents involving the supported communities and schools at or on the way to distribution sites. A high number of the beneficiaries were aware of the project and the concept of transition to a nationally-owned school meals programme with emphasis on government ownership and community participation. This was possible through a nationwide community engagement sensitisation and the functioning of regional multi-sectorial task forces. People supported by WFP also knew about the rations provided in the school meals programme and the corresponding rations for the school cooks. As part of the project implementation modality, a code of conduct existed to ensure that the school meals distribution was operational as planned. The communities were also aware of the complaints and feedback channels through the Ministry of Basic and Secondary Educations' regional structures should the need arise.

Story Worth Telling

At Muhammed Lower Basic School, south of the capital, WFP in partnership with the Government of The Gambia is implementing school meals using a pilot cash-based transfer (CBT) model. This model provides funds directly to the school and is managed by key community members who are also part of the food management committee.

"We use the money to buy rice, millet, maize, beans, oil and lots of vegetables depending on the menu of the day. With the cash we receive, we are empowered with choices to vary the food we provide for the children," said Alagie Cham, head teacher at Muhammedan for the past 27 years.

The caterer model on the other hand, hires a qualified individual who takes responsibility for the procurement, preparation and provision of daily meals to the schoolchildren.

Community involvement is key to success

The pilot CBT (caterer and community managed models) which started at the beginning of the 2016 school year is an inclusive programme that encourages increased community participation in the school meals by transferring management roles, including procurement of food commodities, to the communities – a step towards strengthening national ownership. At Janack Lower Basic School, the treasurer and head of the Mothers' Club supports the head of the school in managing the funds and the daily procurement of fresh vegetables.

"I am very grateful to WFP for giving us the opportunity to lead and learn more about school meals. It also makes it easier for us to mobilize a lot of support from the community ranging from the supply of firewood to pumpkin and



sweet potato which the children love," said Jow excitedly.

"Mondays are my favourite. We get 'benachin' with fresh fish and it's beautiful," said 12-year old Mariama.

Better food, higher enrolment

Janack has seen a high increase in its attendance this term compared to previous years. With this innovative way of providing school meals, the taste is closer to home cooking but much more diverse especially with the possibility given to the schools and communities to explore different options using locally available foods.

"The benefits we get from this programme are many but one of the most important is attendance," said Halimatou Jallow, a teacher and storekeeper.

"The quality of food that is provided in school is superior from what the children are used to at home and this has translated to more attendance even for a half day," she continued.

Future prospects for cash transfers in schools

WFP CBT activities in schools is in line with the sustainability plans to strengthen both national and regional capacities in the management of school meals. It is not only an opportunity to transfer skills and expertise required but also to increase community ownership for programme sustainability.

"We are happy to have received training from WFP and this new approach overall," said the head teacher. "This knowledge and involvement have transformed the community's perspective and attitude towards school meals. Now we have different sections of Janack responsible for different issues such as fresh foods, cereals, accounting and hand washing, unlike before when we left it all to WFP and the Government," he added.

Gambia, Republic of the (GM) 16 Development Project - 200327



Figures and Indicators

Data Notes

Cover page photo © WFP/ Isatou Njai

Schoolchildren enjoy a local dish at the celebration of School Meals Day in Kanifing, Greater Banjul Area.

Overview of Project Beneficiary Information

Table 1: Overview of Project Beneficiary Information

Beneficiary Category	Planned (male)	Planned (female)	Planned (total)	Actual (male)	Actual (female)	Actual (total)	% Actual v. Planned (male)	% Actual v. Planned (female)	% Actual v. Planned (total)
Total Beneficiaries	61,233	65,280	126,513	46,812	55,845	102,657	76.4%	85.5%	81.1%
By Age-group:									
Children (under 5 years)	6,326	7,338	13,664	46,812	55,024	101,836	740.0%	749.9%	745.3%
Children (5-18 years)	54,907	56,930	111,837	-	-	-	-	-	-
Adults (18 years plus)	-	1,012	1,012	-	821	821	-	81.1%	81.1%
By Residence	By Residence status:								
Residents	61,232	65,281	126,513	46,812	55,845	102,657	76.5%	85.5%	81.1%

Participants and Beneficiaries by Activity and Modality

Table 2: Beneficiaries by Activity and Modality

Activity	Planned (food)	Planned (CBT)	Planned (total)	Actual (food)	Actual (CBT)	Actual (total)	% Actual v. Planned (food)	% Actual v. Planned (CBT)	% Actual v. Planned (total)
School Feeding (on-site)	113,975	11,863	125,838	98,361	16,292	101,828	86.3%	137.3%	80.9%
School Feeding (take-home rations)	969	-	969	829	-	829	85.6%	-	85.6%



Annex: Participants by Activity and Modality

Activity	Planned (food)	Planned (CBT)	Planned (total)	Actual (food)	Actual (CBT)	Actual (total)	% Actual v. Planned (food)	% Actual v. Planned (CBT)	% Actual v. Planned (total)
School Feeding (on-site)	113,975	11,863	125,838	98,361	16,292	101,828	86.3%	137.3%	80.9%
School Feeding (take-home rations)	969	-	969	829	-	829	85.6%	-	85.6%

Participants and Beneficiaries by Activity (excluding nutrition)

Table 3: Participants and Beneficiaries by Activity (excluding nutrition)

Beneficiary Category	Planned (male)	Planned (female)	Planned (total)	Actual (male)	Actual (female)	Actual (total)	% Actual v. Planned (male)	% Actual v. Planned (female)	% Actual v. Planned (total)
School Feeding	School Feeding (on-site)								
Children receiving school meals in pre-primary schools	6,425	7,542	13,967	-	-	-	-	-	-
Children receiving school meals in primary schools	54,817	57,054	111,871	-	-	-	-	-	-
Total participants	61,242	64,596	125,838	-	-	-	-	-	-
Total beneficiaries	61,242	64,596	125,838	-	-	-	-	-	-
School Feeding	g (take-home ra	tions)							
Activity supporters	-	969	969	-	829	829	-	85.6%	85.6%
Total participants	-	969	969	-	829	829	-	85.6%	85.6%
Total beneficiaries	-	969	969	-	829	829	-	85.6%	85.6%

Project Indicators



Outcome Indicators

Outcome	Project End Target	Base Value	Previous Follow-up	Latest Follow-up
SO3 Reduce risk and enable people, communities and countries to meet their own food a	and nutrition ne	eds		
Increased marketing opportunities for producers and traders of agricultural products and	d food at the reg	gional, national	and local levels	s
Food purchased from regional, national and local suppliers, as % of food distributed by WFP in-country				
NATIONWIDE, Project End Target : 2017.12, Base value : 2012.07, WFP programme monitoring, Latest Follow-up : 2016.02, WFP programme monitoring, WFP Local Procurement records	>10.00	0.00	-	5.00
SO4 Reduce undernutrition and break the intergenerational cycle of hunger				
Increased equitable access to and utilization of education				
Retention rate in WFP-assisted primary schools				
NATIONWIDE, Project End Target : 2017.12, Base value : 2014.02, Secondary data, Latest Follow-up : 2016.05, Secondary data	=85.00	73.00	-	65.60
Retention rate (girls) in WFP-assisted primary schools				
NATIONWIDE, Project End Target : 2017.12, Base value : 2012.07, Secondary data, Latest Follow-up : 2016.05, Secondary data	=85.00	71.10	-	64.90
Retention rate (boys) in WFP-assisted primary schools				
NATIONWIDE, Project End Target : 2017.12, Base value : 2012.07, Secondary data, Latest Follow-up : 2016.05, Secondary data	=85.00	73.80	-	66.40
Enrolment: Average annual rate of change in number of children enrolled in WFP-assisted pre-schools				
NATIONWIDE, Project End Target : 2017.12, Base value : 2014.06, Secondary data, Latest Follow-up : 2016.05, Secondary data	=16.00	14.75	-	1.73
Enrolment (girls): Average annual rate of change in number of girls enrolled in WFP-assisted pre-schools				
NATIONWIDE, Project End Target : 2016.07, Base value : 2014.06, Secondary data, Latest Follow-up : 2016.05, Secondary data	=6.00	14.31	-	2.20
Enrolment (boys): Average annual rate of change in number of boys enrolled in WFP-assisted pre-schools				
NATIONWIDE, Project End Target : 2017.12, Base value : 2014.06, Secondary data, Latest Follow-up : 2016.05, Secondary data	=16.00	15.21	-	1.26
Enrolment: Average annual rate of change in number of children enrolled in WFP-assisted primary schools				
NATIONWIDE, Project End Target : 2017.12, Ministry of Basic and Secondary Education data, Base value : 2012.08, Secondary data, Latest Follow-up : 2016.05, Secondary data, Ministry of Education Annual Statistics	=6.00	6.73	-	3.30
Enrolment (girls): Average annual rate of change in number of girls enrolled in WFP-assisted primary schools				
NATIONWIDE, Project End Target : 2017.12, Base value : 2012.07, Secondary data, Latest Follow-up : 2016.05, Secondary data	=8.00	7.00	-	3.32



Outcome	Project End Target	Base Value	Previous Follow-up	Latest Follow-up
Enrolment (boys): Average annual rate of change in number of boys enrolled in WFP-assisted primary schools				
NATIONWIDE, Project End Target : 2017.12, Base value : 2012.07, Secondary data, Latest Follow-up : 2016.05, Secondary data	=6.00	6.30	-	3.28
Pass rate in WFP-assisted primary schools				
NATIONWIDE, Project End Target : 2017.12, Ministry of Bais and Secondary Education Reports, Base value : 2012.09, Secondary data, Ministry of Basic and Secondary Education Reports, Latest Follow-up : 2016.12, WFP programme monitoring, PDM	=80.00	29.00	-	58.00
Attendance rate in WFP-assisted primary schools				
NATIONWIDE, Project End Target : 2017.12, Assessment, Base value : 2012.07, WFP survey, Assessment, Latest Follow-up : 2016.12, WFP programme monitoring	=90.00	61.00	-	89.00
Gender ratio: ratio of girls to boys enrolled in WFP-assisted pre-schools				
NATIONWIDE, Project End Target : 2017.12, Base value : 2012.07, Secondary data, Latest Follow-up : 2016.05, Secondary data	=1.00	1.08	-	1.04
Gender ratio: ratio of girls to boys enrolled in WFP-assisted primary schools				
NATIONWIDE, Project End Target : 2017.12, Base value : 2012.07, WFP survey, Assessment, Latest Follow-up : 2016.05, Secondary data	=1.00	1.08	-	1.02
Ownership and capacity strengthened to reduce undernutrition and increase access to e	ducation at regi	ional, national a	and community	levels
NCI: School Feeding National Capacity Index				
NATIONWIDE, Project End Target : 2017.12, SABER Assessment, Base value : 2011.11, Joint survey, SABER Assessment, Latest Follow-up : 2016.12, WFP programme monitoring	=3.00	1.00	-	2.00

Output Indicators

Output	Unit	Planned	Actual	% Actual vs. Planned
SO3: School Feeding (on-site)				
Quantity of food sold by farmer organizations to home-grown school meals programme schools (mt)	metric ton	300	-	-
SO4: Capacity Development - Strengthening National Capacities				
Number of government staff trained by WFP in nutrition programme design, implementation and other nutrition related areas (technical/strategic/managerial)	individual	100	-	-
Number of technical assistance activities provided		4	-	-
SO4: School Feeding (on-site)				
Energy content of food distributed (kcal/person/day)	individual	551	-	-
Number of feeding days	instance	1,153	-	-
Number of schools assisted by WFP	school	368	-	-
Quantity of kitchen utensils distributed (plates, spoons, cooking pots etc.)	tool	12,000	-	-



Gender Indicators

Cross-cutting Indicators	Project End Target	Base Value	Previous Follow-up	Latest Follow-up
Proportion of households where females and males together make decisions over the use of cash, voucher or food				
GAMBIA, School Feeding, Project End Target: 2017.12, Base value: 2016.12	=50.00	50.00	-	-
Proportion of households where females make decisions over the use of cash, voucher or food				
GAMBIA, School Feeding, Project End Target: 2017.12, Base value: 2016.12	=25.00	25.00	-	-
Proportion of households where males make decisions over the use of cash, voucher or food				
GAMBIA, School Feeding, Project End Target: 2017.12, Base value: 2016.12	=25.00	25.00	-	-
Proportion of women beneficiaries in leadership positions of project management committees				
GAMBIA, School Feeding, Project End Target: 2017.12, Base value: 2016.12	>60.00	47.50	-	-
Proportion of women project management committee members trained on modalities of food, cash, or voucher distribution				
GAMBIA, School Feeding, Project End Target: 2017.12, Base value: 2016.12	=50.00	50.00	-	-

Protection and Accountability to Affected Populations Indicators

Cross-cutting Indicators	Project End Target	Base Value	Previous Follow-up	Latest Follow-up
Proportion of assisted people informed about the programme (who is included, what people will receive, where people can complain)				
GAMBIA, School Feeding, Project End Target: 2017.12, Base value: 2016.12	=100.00	100.00	-	-
Proportion of assisted people who do not experience safety problems travelling to, from and/or at WFP programme site				
GAMBIA, School Feeding, Project End Target: 2017.12, Base value: 2016.12	=100.00	100.00	-	-

Partnership Indicators

Cross-cutting Indicators	Project End Target	Latest Follow-up
Amount of complementary funds provided to the project by partners (including NGOs, civil society, private sector organizations, international financial institutions and regional development banks)		
GAMBIA, School Feeding, Project End Target: 2017.12, Latest Follow-up: 2016.12	>1,250,000.00	0.00
Number of partner organizations that provide complementary inputs and services		
GAMBIA, School Feeding, Project End Target: 2017.12, Latest Follow-up: 2016.12	=3.00	3.00
Proportion of project activities implemented with the engagement of complementary partners		
GAMBIA, School Feeding, Project End Target: 2017.12, Latest Follow-up: 2016.12	=100.00	100.00

Gambia, Republic of the (GM) 21 Development Project - 200327



Resource Inputs from Donors

Resource Inputs from Donors

			Purchased in 2016 (mt	
Donor	Cont. Ref. No.	Commodity	In-Kind	Cash
Gambia	GAM-C-00002-01	Beans	-	52
Gambia	GAM-C-00002-01	lodised Salt	-	20
Gambia	GAM-C-00002-01	Rice	-	542
Gambia	GAM-C-00002-01	Vegetable Oil	-	36
Gambia	GAM-C-00004-01	lodised Salt	-	20
Japan	JPN-C-00419-01	Rice	-	1,916
Japan	JPN-C-00419-01	Split Peas	-	144
Japan	JPN-C-00505-01	Split Peas	-	168
MULTILATERAL	MULTILATERAL	Vegetable Oil	-	104
		Total	-	3,002

Gambia, Republic of the (GM) 22 Development Project - 200327