
EFFICIENCY AGENDA



UN BUSINESS OPERATIONS REFORM



Business Innovations Group Workstreams and Targets



Workstreams at Project Completion

Common Premises Mutual Recognition Tested and handed over guidelines Succeeded in having virtually the entire UN and tools for country level UN system signed up to the Mutual consolidation to the United Nations Recognition Statement, managed now by **Development Coordination** the HLCM Secretariat Office (DCO) **Global Shared Service Centres Client Satisfaction Principles** Two global surveys conducted and the Principles being signed by UN resulting catalogue of services desired entities and managed by DCO **BUSINESS** and offered shared with the 21 participating entities **INNOVATIONS GROUP** | BIG **Common Business Operations Costing & Pricing Principles** Agreed structures, processes and tools Principles being signed by UN developed and handed over to DCO for entities and managed by DCO finalization of online tools and global roll-out

Business Operations Strategy

New BOS processes, systems and tools handed over to DCO for global roll-out



Timeline Efficiency agenda

		\$			UN	
	Client Satisfaction	Costing & Pricing	BOS	СВО	СР	Efficiency
Current Status¹	6 Signatures ²	6 Signatures ²	41 BOS	Roll-out initiated	22%	Reporting Data Collection in progress
Target						
Q4 2020	7 Signatures ²	7 Signatures ²	105 BOS 29.1 M USD / Yr / 37 BOS Nov 2020	10 CBOs CBO Platform	CP Platform (UN INFO)	
Q2 2021	12 Signatures ²	12 Signatures ²		(UN INFO) CBO SDP Platform (ServiceNow)	24%	2019 + 2020 report
Q4 2021	28 Signatures ² (Completed)	28 Signatures ² (Completed)	131 BOS (Completed)	30 CBOs	25%	
Q2 2022					26%	2021 report
Q4 2022				50 CBOs	27%	
					Dependent on capital availability for roll-out ³	

¹ As of December 8th 2020



² Unique number of entities (FAO, UNDP, UNFPA, UNHCR, UNICEF, WFP)

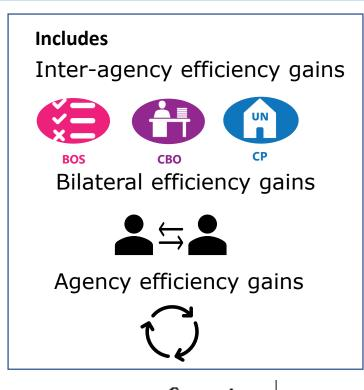
³ Progress in this stream will depend on capital availability for roll-out

Status Efficiency Reporting

STATUS On track











Current status 2019 + 2020Data collection

Targets

Q4 Q2 2020 2021

Q4 2021

2019 + 2020report



Q2 2022

Q4 2022

2021 report



ECOSOC OAS 2022

¹ As of December 8th 2020.

BUSINESS OPERATIONS STRATEGY (BOS)2.0

A country level strategy that focuses on joint business operations with the purpose of eliminating duplication, leveraging the common bargaining power of the UN and maximizing economies of scale





Mandatory for all UNCTs
Supports UNSDCF implementation

Medium-term strategic framework

Recommendations for country typologies

Flexible and scalable to local needs

Annually reviewed, Always relevant

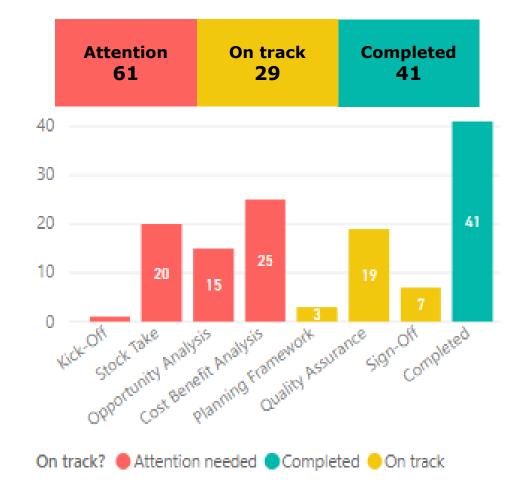
Regular monitoring and reporting

BOS Status¹





Access to seed funding



Services

USD Total Cost avoidance/5 years

790

145.6M

USD Total Cost avoidance/Annual

29.1 M

¹ As of December 8th 2020.



⁵ Year projections (Based on 37 Completed BOS)

BOS 2.0 Completed or in final stages

- 1. Albania
- 2. Bahrain
- 3. Benin
- 4. Bhutan
- 5. Bolivia
- 6. Brazil
- 7. Burkina Faso
- 8. Cambodia
- 9. Cameroon
- 10. China
- 11. Colombia
- 12. Costa Rica
- 13. Côte d'Ivoire
- 14. Egypt
- 15. Eritrea
- 16. Ethiopia
- **17.** Fiji
- 18. Guatemala
- 19. Iraq
- 20. Jamaica
- 21. Jordan
- 22. Kazakhstan

- 23. Kenya
- 24. Kuwait
- 25. Lebanon
- 26. Lesotho
- 27. Libya
- 28. Myanmar
- 29. Namibia
- 30. Panama
- 31. Paraguay
- 32. Philippines
- 33. Republic of Moldova
- 34. Rwanda
- 35. Saudi Arabia
- 36. Serbia
- 37. Sudan
- 38. Timor-Leste
- 39. Uganda
- 40. United Republic of Tanzania
- 41. Viet Nam

- 1. Belarus
- 2. Georgia
- 3. Guinea
- 4. Indonesia
- 5. Togo
- 6. Uzbekistan
- 7. Yemen
- 8. Armenia
- 9. Bangladesh
- 10. Burundi
- 11. Comoros
- 12. Ecuador
- 13. Equatorial Guinea
- 14. Ghana
- 15. Guyana
- 16. India
- 17. Lao PDR
- 18. Nepal

- 21. Nigeria
- 22. North Macedonia
- 23. Sao Tome and Principe
- 24. State of Palestine
- 25. Syrian Arab Republic
- 26. Ukraine
- 27. United Arab Emirates
- 28. Zimbabwe
- 29. Gabon
- 30. Mongolia
- 31. Venezuela, Bolivarian Republic of



BOS 2.0 Efficiency Engagement & Projection

WFP Engagement in BOS

of BOS: 90 # of Completed BOS: 31 # of In Progress BOS: 59

WFP Efficiency Projection

Total Current cost (USD): 786.879.889
Total Future cost (USD): 742.404.025
Total Benefit (USD): 44.475.864

FAO Engagement in BOS

of BOS: 114
of Completed BOS: 35
of In Progress BOS: 79

FAO Efficiency Projection

Total Current cost (USD): 99.841.782
Total Future cost (USD): 92.413.204
Total Benefit (USD): 7.428.578

IFAD Engagement in BOS

of BOS: 29
of Completed BOS: 15
of In Progress BOS: 14

IFAD Efficiency Projection

Total Current cost (USD): 190.775
Total Future cost (USD): 134.648
Total Benefit (USD): 56.127

Projections based on 41 completed BOS-es

Efficiency Projection based on completed BOSes over cycle of 3-5yrs for each agency

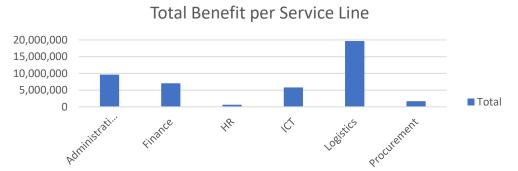
BOS Status & way forward - WFP

WFP

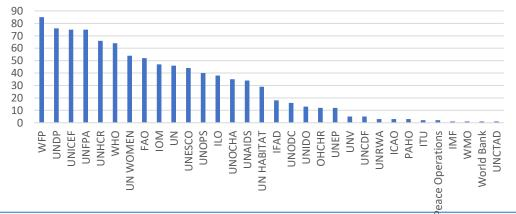
Participates in:
BOS 2.0 users globally:
Participates in collaboration:
5-Year benefit:
US

90 BOS 485 users 536 services USD 44.5M / 5 Years

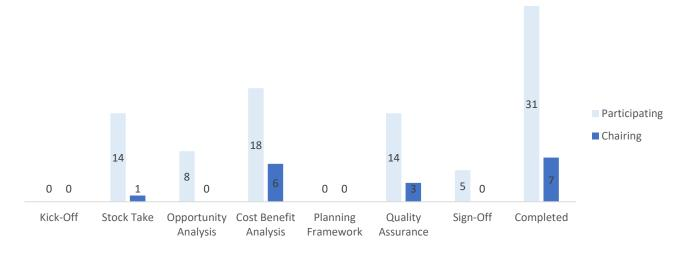
Total



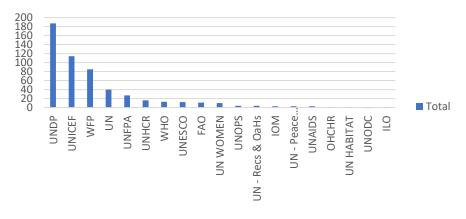




Current step



Amount of services bought by WFP from others

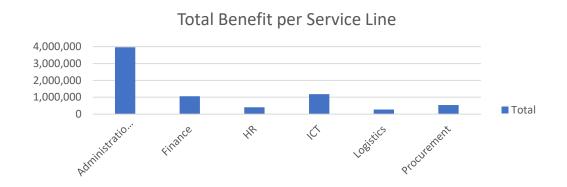


BOS Status & way forward - FAO

FAO

Participates in:
BOS 2.0 users globally:
Participates in collaboration:
Benefit:

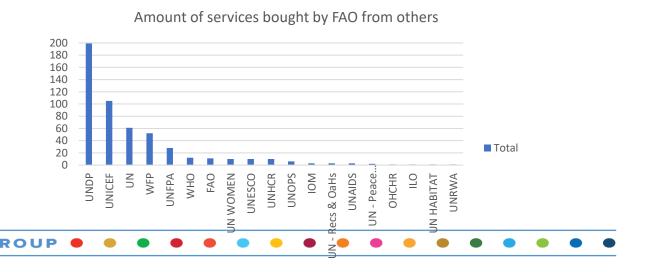
114 BOS 399 users 519 services USD 7.4M / 5 Years





Current step



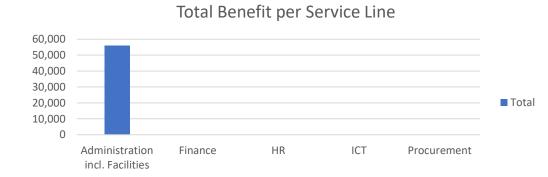


BOS Status & way forward - IFAD

IFAD

Participates in:
BOS 2.0 users globally:
Participates in collaboration:
Benefit:

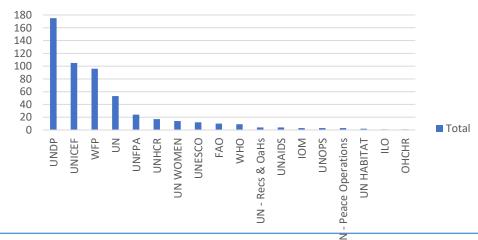
29 BOS 41 users 536 services USD 56k / 5 Years



Amount of services provided by IFAD to others

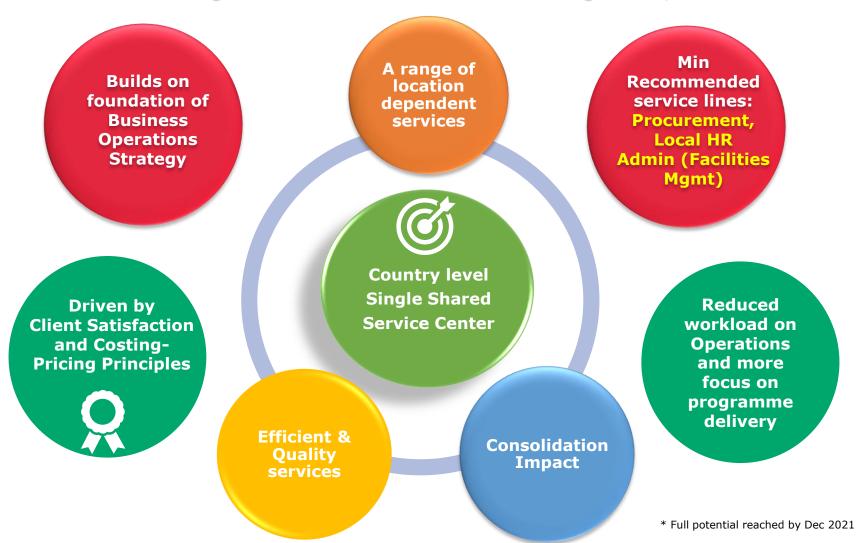


Current step

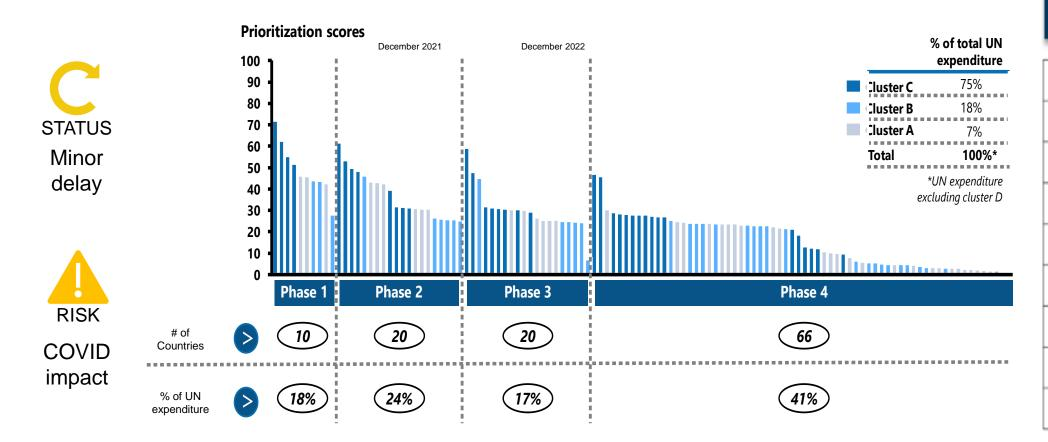


COMMON BACK OFFICE (CBO)

■ The CBO global roll-out was launched on August 31, 2020



Status CBO



Countries in CBO Phase 1

Kuwait

Myanmar

Serbia

Tanzania

Brazil

Ethiopia

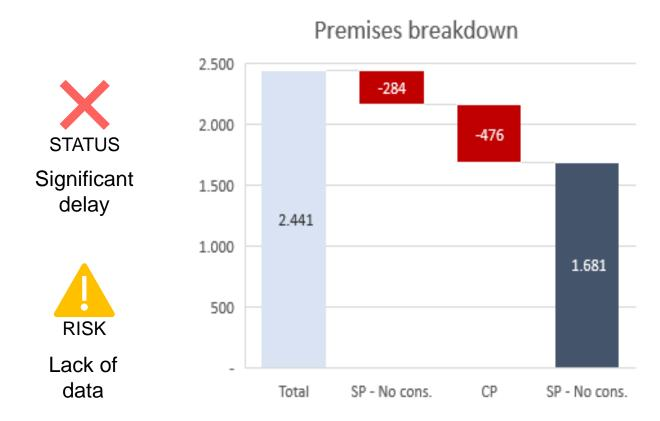
Kenya

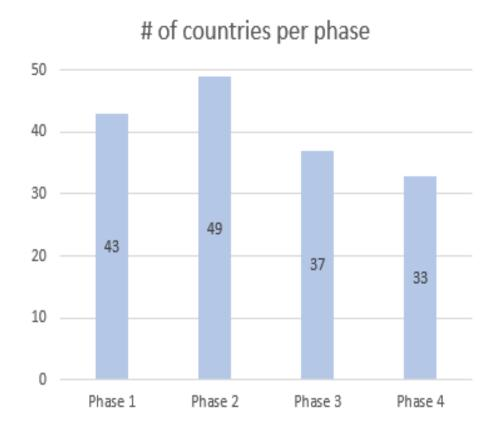
Sudan

Viet Nam

50 countries by Dec 2022, representing 59% of UN expenditure 131 countries by Dec 2024, representing 100% of UN expenditure

Status Common Premises







¹ As of December 8th 2020.

How can Member States help?

- 1. Support for the implementation of the Reform at Governance Board level UN entities
- 2. Align messaging across different governance board UNS entities
- 3. Ensure UNS has clear mandate through ECOSOC resolutions
- 4. Continued engagement in the efficiency agenda