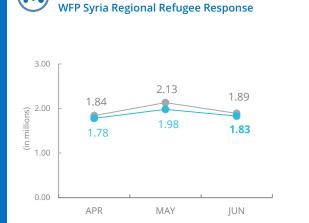
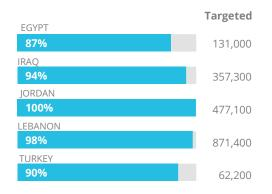
# **Syria Regional Refugee Response**



**PEOPLE ASSISTED\*** 

#### **ASSISTANCE BREAKDOWN\*** By Country (June)



Host Communities

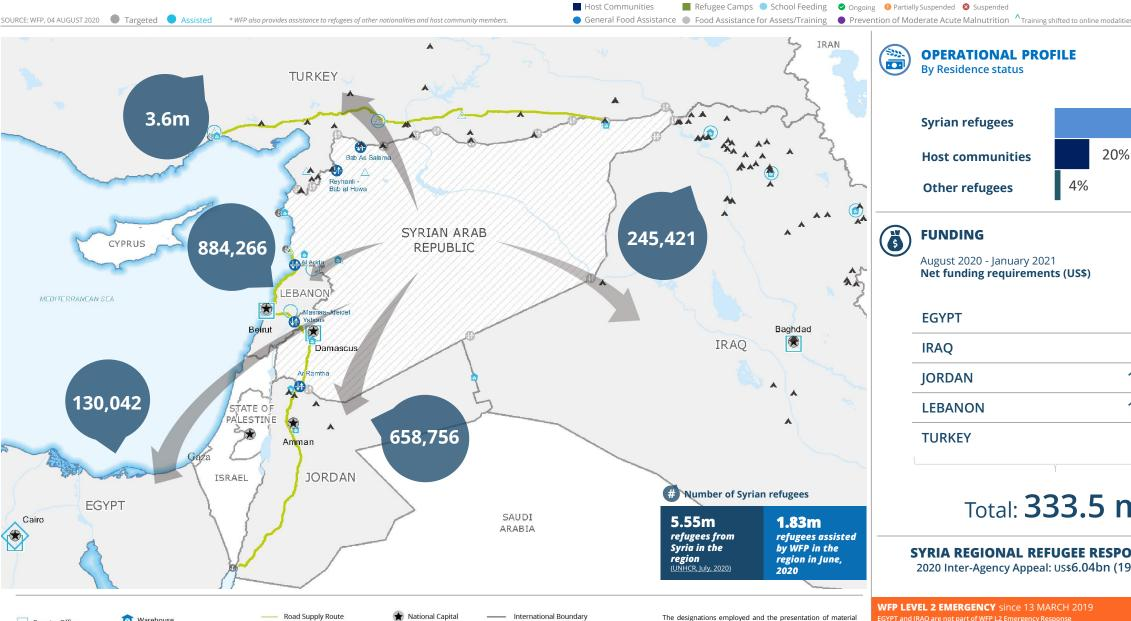
## **OPERATIONAL PROFILE and COVID-19 Operational Impact** By Activity



uss6.7bn

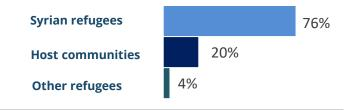
injected into local economies since 2012

Through cash-based transfers, local procurement, and local expenditure



Region Boundary

## **OPERATIONAL PROFILE** By Residence status





The designations employed and the presentation of material

in the map(s) do not imply the expression of any opinion on the part of WFP concerning the legal or constitutional status of any country, territory, city or sea, or concerning the delimitation of its frontiers or boundaries.

### **FUNDING**

August 2020 - January 2021 Net funding requirements (US\$)

EGYPT	26.6 m
IRAQ	19.1 m
JORDAN	146.3 m
LEBANON	122.3 m
TURKEY	19.2 m

Total: 333.5 m

### **SYRIA REGIONAL REFUGEE RESPONSE (3RP)**

2020 Inter-Agency Appeal: US\$6.04bn (19.1% funded)





Country Office

Major Town Open Crossing Point Sub Office UNHAS Connection Intermediate Town Closed Crossing Point Field Office Small Town IDP/Refugee Camps Sea Port

----- UNHAS Route

Warehouse

roduced by the WFP Operations Centre (OPSCEN) jointly with Country Office and Regional Bureau Cairo. This dashboard is based on best available information at the time of production. Future updates may vary as new information becomes availab