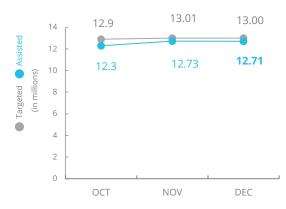
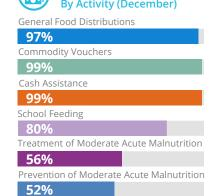
### Yemen

**PEOPLE ASSISTED** Yemen Interim Country Strategic Plan (ICSP)



#### **OPERATIONAL PROFILE** By Activity (December)



Targeted: 9,796,619

Assisted: 9,520,163 Targeted: 2,634,765 Assisted: 2,619,526

Targeted: 572,399 Assisted: 565,474

Targeted: 685,000 Assisted: 550,000

Targeted: 551,769 Assisted: 306,810

Targeted: 1,026,606 Assisted: 531,052



Yemen Interim Country Strategic Plan

February – July 2020

## us\$**665m**

Net funding requirements

#### **2020 LEVEL 3 RESPONSE**

Requirements: US\$2.5 bn Funded: US\$0.67 bn

27%

SOURCE: WFP, 24 JAN 2020

National Capital

Governorate Boundary

Major Town

### SOURCE: WFP, 27 JAN 2020 SAUDI ARABIA Abha • Khamis Mushait OMAN an as Sufla Al Ghayzah 20.1m people 9.65m people in emergency (IPC 4, Dec 2018) severely food insecure\* 3.65m 1.28m ERITREA **IDPs IDP** returnees (UNHCR, January 2019) 1.7m **ETHIOPIA** DJIBOUTI \*According to the recent IPC hotspots analysis (July 2019), there are no longer populations in IPC Phase 5 condi in the 29 districts identified with pockets of IPC Phase 5 in the December 2018 analysis. However, 1.2 million people are still severely food insecure (IPC Phase 3 and 4 combined). SOMALIA **IPC Classification** (Dec 2018 - Jan 2019)

Road Open

Road Closed

Restricted Access

♠ IDP Camp

Refugee Camp

Refugee Center

Λ

UNHAS Connection

Supply Route Open

Supply Route Closed

UNHAS Route

#### Sources: WFP, UNGIWG, GAUL, GLCSC, OCHA, UNHCR.

The designations employed and the presentation of material in the map(s) do not imply the expression of any opinion on the part of WFP concerning the legal or constitutional status of any country, territory, city or sea, or concerning the delimitation of its frontiers or boundaries. © World Food Programme 2019.

# **AVERAGE MONTHLY FUNDING REQUIREMENTS**

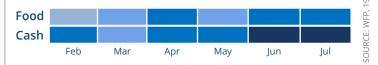
**♣** Food: US\$116.3m **☆** cash: US\$90.5m

**ACUTE FOOD SECURITY SITUATION IN 29 DISTRICTS** 

YEMEN

#### **EXPECTED SHORTFALLS**

**JULY - SEPTEMBER 2019** 



■ SF < 5% | ■ 5% < SF < 20% | ■ 20% < SF < 50% | ■ 50% < SF < 80% | ■ SF> 80%

#### WFP-LED AND SUPPORTED CLUSTERS

FOOD SECURITY AND **AGRICULTURE CLUSTER** 



Received: US\$1.6bn Required: US\$2.2bn



 $ule{1}$  EMERGENCY TELECOM.

### LOGISTICS CLUSTER



Received: US\$42.1m Required: US\$56.2m



SOURCE: Clusters, 07 JAN 2020

Required: US\$320.3m





Produced by the WFP Operations Centre (OPSCEN) jointly with Country Office and Regional Bureau Cairo. This dashboard is based on best available information at the time of production. Future updates may vary as new information becomes available.

**SAVING** LIVES **CHANGING** LIVES

No data

Minimal (Phase1)

Crisis (Phase3)

Famine (Phase5)

Stressed (Phase2)

Emergency (Phase 4) Warehouse

Country Office

Field Office

Port Operational

Restricted Access