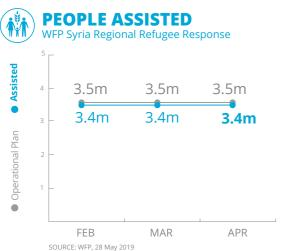
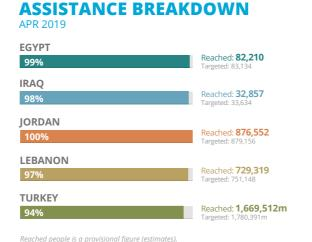

## LIVES **CHANGING** LIVES

# **Syria Regional Refugee Response**



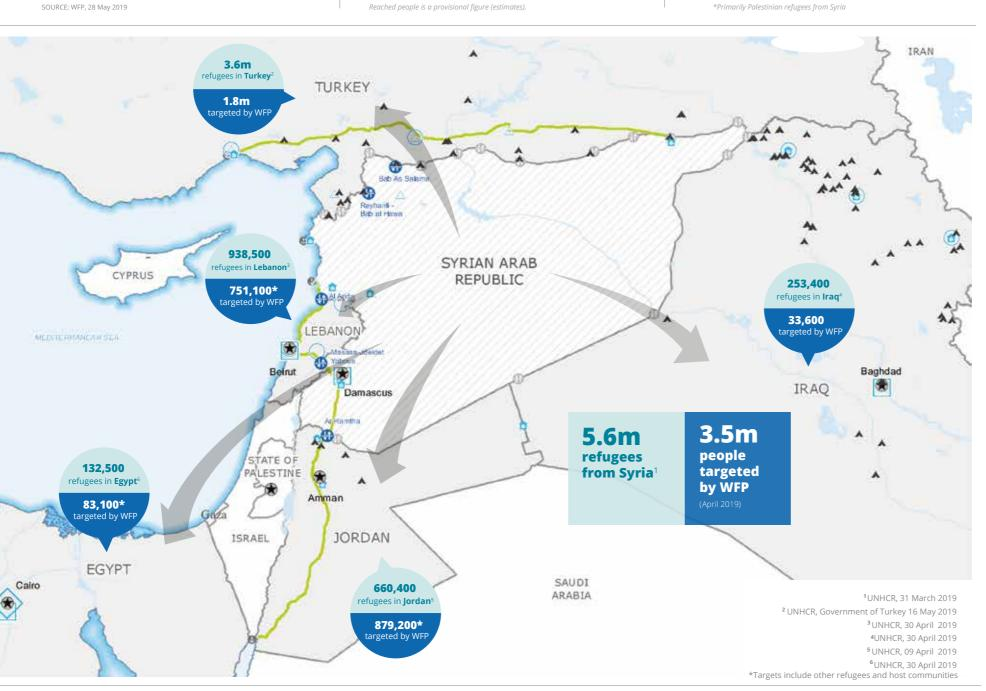




uss4.96bn injected into local economies since 2012

Through cash-based transfers, local procurement, and local expenditure

SOURCE: WFP, 05 March 2019



**FUNDING** 

WFP Syria Regional Refugee Response

Net funding requirements (May - October 2019)

#### Start of pipeline break

**US\$9.2m EGYPT** 3<sup>nd</sup> week of July 2019

us**\$ 10.9m** 1st week of August 2019 IRAO

**US\$ 100.2m** 1st week of June 2019 **IORDAN** 

US\$ 78.7m **LEBANON** 1st week of August 2019

**US\$ 230.9m** 1st week of December 2019 **TURKEY** 

> Total: US\$ 430m **Net funding requirments**

> > SOURCE: WFP, 28 May 2019



# **REGIONAL REFUGEE AND RESILIENCE PLAN (3RP)**

2019 Inter-Agency Appeal



Total Funding Required: **us\$5.6bn** 

SOURCE: OCHA, 13 MARCH 2019

### WFP LEVEL 2 EMERGENCY

Sub Office / Field Office 1 Warehouse

Sea Port

Open Crossing Point

Closed Crossing Point

♣ UNHAS Connection IDP/Refugee Camps

---- UNHAS Route

Road Supply Route

National Capital Major Town

Small Town

Intermediate Town

 International Boundary Region Boundary

Surface Waterbody

The designations employed and the presentation of materia in the map(s) do not imply the expression of any opinion on the part of WFP concerning the legal or constitutional status of any country, territory, city or sea, or concerning the delimitation of its frontiers or boundaries.

© World Food Programme 2019.

Sources: WFP, UNGIWG, GAUL, GeoNames

Produced by the WFP Operations Centre (OPSCEN) jointly with relevant Country Offices and Regional Bureau Cairo This dashboard is based on best available information at the time of production. Future updates may vary as new information