

YEMEN Market Watch Report

Highlights

- The Yemeni Riyals continued to alarmingly depreciate in July 2018, and lost about 131 % of its precrisis purchasing power.
- In-country food stock estimated at 1.1 million MT, wheat and rice stock may cover the national requirement for merely two months while vegetable oil lasts not more than 10 days. Fuel commodities (petrol and diesel) are in severe supply and thus scarcely available in most markets. Al Hodieda suffers the most from scarcity of commodities in the markets due to the ongoing war.
- Retail prices of food commodities slightly rose by 1-2% between June and July 2018 compared with those in May, and 40%-103% higher than in pre-crisis period. National average prices of diesel and petrol increased in June and July by about 5% from May 2018; and a reduction observed on prices of cooking gas (declined by about 8%). However, prices of fuel commodities were 58%-129% higher than those before the crisis.
- The average cost of the monthly minimum food basket in June/July rose by about 2% from May 2018, and 68% higher than in pre-crisis period.
- The Alert for Price Spikes (ALPS) indicators for all basic food items and the cost of food basket persistently maintained their crisis levels in July 2018.

Contacts

Stephen AndersonCountry Director
stephen.anderson@wfp.org

Endalkachew Alamnew
Vulnerability Analysis and Mapping Officer
endalkachew.alamnew@wfp.org

Macroeconomic Situation

Since mid-June 2018, the military conflict has escalated in Hudaydah Governorate especially in the central/coastal areas of governorate forcing tens thousands of Yemenis to flee and worsening the dire humanitarian situation. The ongoing conflict also intensified in different frontlines in Sa'ada, Taizz, Al Jawf, Hajja, Mareb, Sana'a, and Al Baidha governorates that also led more population to displacement and disruptions of livelihoods among residents of the most affected districts and governorates. On top of all aggravating factors, the continuing depreciation of Yemen Riyals (YER) against US Dollar (USD) is exacerbating the humanitarian situation throughout the country. The national monthly average exchange rate in July

2018 stood at 497 YER/USD, which is a 3% depreciation from its rate in June 2018 (486YER/USD) and 131% lower than the pre-crisis exchange rate. The governorate level patterns indicate that exchange rates in July 2018 ranged from 492YER/USD in Soqatra and Rayma to 504YER/USD in Abyan (Chart 1).

During the last week of July and beginning of August 2018, the national average daily exchange rate has further deteriorated and reached as high as over 550YER/USD. The main reason for skyrocketing exchange rates in recent weeks is due to lack of foreign currencies in the Central Bank of Yemen, printing of Yemeni Riyal by the central bank without adequate reserves and widespread reliance of traders on black markets.

Chart 1: Average exchange rate (YER/USD) in July 2018 and previous months



Food and Fuel Supply and Availability

As of first week of August 2018, the quantity of in-country available stock of food commodities approximately estimated at around 1.1 million MT: 587,000MT of wheat (grain/flour); 71,150MT of rice; 325,000MT of pulses; 71,300MT of sugar, and 4,130MT of vegetable oil. The current amount of wheat expected to cover the national requirement for about 70 days, the quantity of rice will be sufficient for two months and that of sugar will cover the needs for around four months. However, the estimated amount of vegetable oil is too little to last any longer than 10 days. As a result of the overall good supply of food commodities, most of the essential food items are abundantly available in all governorates except in Al Hodieda where basic commodities are scarcely available due to the ongoing intensified fighting has disrupted the markets and movements of traders and commodities. Markets in Ad Dhuraimi and At Tuhyata districts of Al Hodieda governorate have been closed and availability of food is scarce, while access to these districts for supply of humanitarian aid has not been possible for 2 months now.

Regarding the supply of fuel, most recent information indicate that a total of about 285,000 MT of fuel commodities is currently available in the country (as of first week of August 2018). Given the fact that some unverified information estimated the monthly national fuel requirement at about 533,000 MT, the in-country available quantity of fuel commodities covers approximately 53% of the national monthly needs and will last before the end of August. Because of the severe shortage of fuel commodities, availability in local markets is overwhelmingly scarce across most of the governorates (Table 1).

Table 1: Availability of basic commodities during current month (July 2018) and previous months

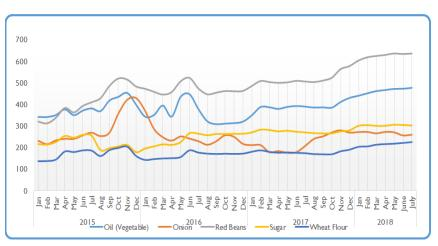
	Current Month								Previous Month									3 Months Ago								
Commodity / Govenorate	Wheat Flour	Oil (Vegetable)	Onion	Red Beans	Sugar	Cooking Gas	Diesel	Petrol	Commodity / Govenorate	Wheat Flour	Oil (Vegetable)	Onion	Red Beans	Sugar	Cooking Gas	Diesel	Petrol	Commodity / Govenorate	Wheat Flour	Oil (Vegetable)	Onion	Red Beans	Sugar	Cooking Gas	Diesel	Petrol
Abyan	AV	AV	AV	AV	A۷	AV	WAD	WAD	Abyan	AV	AV	AV	AV	AV	AV	AV	AV	Abyan	AV	AV	ΑV	AV	ΑV	WAD	SAV	WAD
Addaleh	AV	AV	AV	AV	AV	AV	SAV	SAV	Addaleh	ΑV	AV	AV	AV	AV	AV	AV	AV	Addaleh	AV	AV	ΑV	AV	ΑV	WAD	WAD	WAD
Aden	AV	AV	AV	AV	AV	AV	SAV	SAV	Aden	ΑV	AV	AV	AV	AV	AV	SAV	SAV	Aden	AV	AV	WAD	AV	ΑV	WAD	SAV	WAD
Al Baidha	AV	AV	AV	AV	AV	AV	SAV	SAV	Al Baidha	ΑV	AV	AV	AV	AV	AV	AV	AV	Al Baidha	AV	AV	AV	AV	ΑV	MNA	SAV	SAV
Al Hodieda	SAV	SAV	WAD	SAV	SAV	SAV	SAV	SAV	Al Hodieda	WAD	WAD	WAD	WAD	WAD	SAV	SAV	SAV	Al Hodieda	AV	AV	ΑV	WAD	ΑV	SAV	SAV	SAV
Al Jawf	AV	AV	ΑV	AV	AV	ΑV	AV	AV	Al Jawf	AV	AV	AV	AV	AV	AV	AV	AV	Al Jawf	AV	AV	ΑV	AV	ΑV	SAV	SAV	SAV
Al Mahra	AV	AV	AV	AV	AV	AV	AV	AV	Al Mahra	ΑV	AV	AV	AV	AV	AV	AV	AV	Al Mahra	AV	AV	ΑV	WAD	AV	ΑV	WAD	AV
Al Mahweet	AV	AV	AV	AV	AV	SAV	SAV	SAV	Al Mahweet	ΑV	AV	AV	AV	AV	SAV	SAV	SAV	Al Mahweet	AV	AV	ΑV	AV	AV	SAV	SAV	SAV
Amran	ΑV	AV	AV	AV	AV	SAV	SAV	SAV	Amran	ΑV	AV	AV	AV	AV	SAV	SAV	SAV	Amran	AV	AV	ΑV	AV	ΑV	SAV	SAV	SAV
Dhamar	AV	AV	AV	AV	AV	SAV	SAV	SAV	Dhamar	ΑV	AV	AV	AV	AV	SAV	SAV	SAV	Dhamar	AV	AV	ΑV	WAD	ΑV	SAV	SAV	SAV
Hadramout	AV	AV	AV	AV	AV	AV	SAV	SAV	Hadramout	ΑV	AV	AV	AV	AV	AV	SAV	SAV	Hadramout	AV	AV	ΑV	AV	AV	ΑV	WAD	WAD
Hajja	AV	AV	AV	AV	AV	SAV	SAV	SAV	Hajja	ΑV	AV	AV	AV	AV	SAV	SAV	SAV	Hajja	AV	AV	ΑV	AV	ΑV	MNA	SAV	SAV
lbb	AV	AV	AV	AV	AV	SAV	SAV	SAV	Ibb	ΑV	AV	AV	AV	AV	SAV	SAV	SAV	Ibb	AV	AV	ΑV	AV	ΑV	SAV	SAV	SAV
Laheg	AV	AV	AV	AV	AV	AV	WAD	WAD	Laheg	ΑV	AV	AV	AV	AV	AV	AV	AV	Laheg	AV	AV	ΑV	AV	ΑV	SAV	WAD	WAD
Mareb	AV	AV	AV	AV	AV	AV	AV	AV	Mareb	ΑV	AV	AV	AV	AV	AV	AV	AV	Mareb	AV	AV	ΑV	AV	AV	ΑV	AV	AV
Rayma	AV	AV	AV	AV	AV	SAV	SAV	SAV	Rayma	ΑV	AV	AV	AV	AV	SAV	SAV	SAV	Rayma	AV	AV	ΑV	AV	ΑV	MNA	SAV	SAV
Sa'ada	AV	AV	AV	AV	AV	SAV	SAV	SAV	Sa'ada	ΑV	AV	AV	AV	AV	SAV	SAV	SAV	Sa'ada	AV	WAD	ΑV	AV	WAD	SAV	SAV	SAV
Sana'a	AV	AV	AV	AV	AV	SAV	SAV	SAV	Sana'a	ΑV	AV	AV	AV	AV	SAV	SAV	SAV	Sana'a	AV	AV	ΑV	AV	ΑV	MNA	SAV	SAV
Sana'a city	AV	AV	AV	AV	AV	SAV	SAV	SAV	Sana'a city	ΑV	AV	AV	AV	AV	SAV	SAV	SAV	Sana'a city	AV	AV	ΑV	AV	ΑV	SAV	SAV	SAV
Shabwa	AV	AV	AV	AV	AV	SAV	SAV	SAV	Shabwa	ΑV	AV	AV	AV	AV	SAV	SAV	SAV	Shabwa	AV	AV	ΑV	AV	ΑV	SAV	SAV	SAV
Soqatra	AV	AV	AV	NA	AV	SAV	SAV	SAV	Soqatra	WAD	WAD	WAD	NA	WAD	SAV	SAV	SAV	Soqatra	AV	AV	WAD	SAV	AV	ΑV	AV	AV
Taiz	AV	AV	AV	ΑV	AV	SAV	SAV	SAV	Taiz	AV	AV	AV	A٧	ΑV	SAV	SAV	SAV	Taiz	SAV	SAV	AV	WAD	SAV	SAV	SAV	SAV
AV	Availal	ble							AV	Availa	able							AV	Availat	ole						
WAD	Widely	/ Availa	able						WAD	Wide	ly Availa	ıble						WAD	Widely	/ Availat	le					
SAV	Sparse	rly Ava	ilable						SAV	Spars	erly Ava	ilable						SAV	Sparse	rly Avail	able					
MNA	Mostly	Not A	vailable						MNA	Mostl	y Not A	vailable	2					MNA	Mostly	Not Ava	ailable	ı				
NA	Not A	vailable							NA	Not A	vailable							NA	Not Av	/ailable						

Retail Prices of Food Commodities and Cost of Minimum Food Basket

Despite the continued improvements in the availability of food commodities in local markets during June and July 2018, prices remained high and slightly increased from previous months, and they are still much more than those recorded before the pre-crisis and those reported during the blockade in November/December 2017.



Chart 2: Price Trend of Main Food Commodities (YER/Unit



During July 2018, the national average retail prices of wheat flour, sugar, vegetable oil, and red beans were 66%, 41%, 40%, and 103%, respectively, higher than in pre-crisis period. Between June and July 2018, the average prices of wheat flour, and vegetable oil and beans slightly rose by about 3% and 1%, while price of sugar remained stable since May 2018 (Chart 2). The high and increasing prices of food commodities was largely

due to factors that include higher demands during the Holy month of Ramadan in June and Eid Holiday in July; increased transportation costs due to shortages and high prices of fuel; movement restrictions and insecurity associated with the ongoing conflicts and airstrikes that resulted in disintegration of markets; double taxation in Sana'a; lack of foreign currency in banks and heavy reliance of importers on parallel foreign exchange markets; lack of credits for traders and dysfunctionality of banking systems; and rapidly depreciation of the Yemeni Riyal. Governorates greatly affected by the recently escalated conflicts/airstrikes, particularly in Hodieda, continued to suffer from soaring prices of basic commodities. More geographical details are presented in Annexes 1, 2, 3, and 4.

Due to some increments in the prices of basic food commodities, the national average monthly per capita cost of minimum food basket slightly rose by 2% between May and July (increased from 3,885 YER in May to 3,919 YER in June; and further gone up to 3,972 YER in July 2018). The cost in July was 68.3% higher than it was before the crisis. In July 2018, the cost of minimum food basket significantly exceeded the national average in Al Hodieda, Al Jawf, Al Mahra, Ibb, Sa'ada, and Taiz governorates, suggesting that markets in those governorates became more disintegrated than the previous months due to challenges in the movements of traders and essential goods (Chart 3). Poor households within affected governorates, whose livelihoods and incomes have seriously affected by the ongoing conflicts, are expected to suffer the most from the increasing cost of living.

Chart 3: Average Cost of Minimum Food Basket (in YER/Person/month) - July 2018 and previous months 4,600 4,400 4,200 4.000 3,800 3,600 3,400 3,200 3.000 2,800 2,600 2.400 2.200 2.000 Hadramout Lahes --Jun, Avg --- May Avg

Retail Prices of Fuel

Following some improvements in the availability of fuel commodities in June and July 2018, particularly for cooking gas, prices of fuel have generally remained stable. The national average price cooking gas declined by 4.1% between May and June, and further gone down by another 4.4% in July compared to that recorded in June 2018. On the other hand, prices of diesel and petrol continued to rise since April 2018, and increased by about 5.5% and 3.5%, respectively, between May and July 2018 (Chart 4). However, compared to the pre-crisis period, the national average prices

9000 900 8000 800 700<u>–</u> 7000 6000 600 5000 500 400Z 4000 3000 3000 200 2000 1000 100 2015 2017 2018 2016 — Cooking Gas
 — Diesel
 — Petrol

Chart 4: Price Trend of Fuel (YER/Unit)

of cooking gas, petrol, and diesel in July 2018 were increased by 58%, 114%, and 129%, respectively. Although most of the governorates continued experiencing scarcity of fuel, the situation in some governorates has improved and the overall prices of fuel commodities have stabilized across the majority of the governorates (Annexes 2, 3, and 4 contain more details).

Alert for Price Spikes (ALPS)

The Alert for Price Spikes (ALPS) indicator developed for each of the basic food commodities in Yemen using historical market data on the monthly national averages from January 2011 to July 2018. The results of the ALPS analysis reflect the changes in the prices and availability of the essential food commodities as well as the cost of the minimum food basket. According to the results of the analysis for June and July 2018, the ALPS indicators for all the basic food commodities (wheat flour, vegetable oil, red beans, and sugar) continued to be on crisis level since January 2018. Caused by the persistently worsening trends on all indicators, the ALPS indicator for the monthly cost of the minimum food basket continued to be at crisis situation during the entire first half of 2018 (Chart 5).

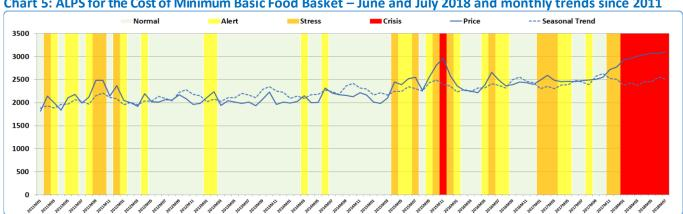


Chart 5: ALPS for the Cost of Minimum Basic Food Basket – June and July 2018 and monthly trends since 2011

For methodological notes related to the ALPS, please refer our previous reports.

Due to the prolonged war in several parts of Yemen, disruption of livelihoods persisted and income sources have vanished affecting millions of the country's population. The continued market abnormalities which largely led to constantly increasing cost of living coupled with diminishing coping strategies has resulted in rapidly deteriorating food security situation in Yemen threatening millions of desperately vulnerable Yemenis who are facing the greatest risk of famine ever which is feared to cause catastrophic humanitarian disaster without external assistance.



Annex 1: Graphs on weekly trends of prices of selected basic food commodities

Chart 6: Retail prices of wheat flour (YER/Kg) by governorates, 1st week of Oct. 2017 – 4th week of July 2018

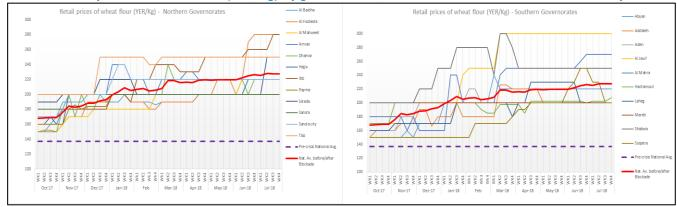


Chart 7: Retail prices of red beans (YER/Kg) by governorates, 1st week of Oct. 2017 – 4th week of July 2018

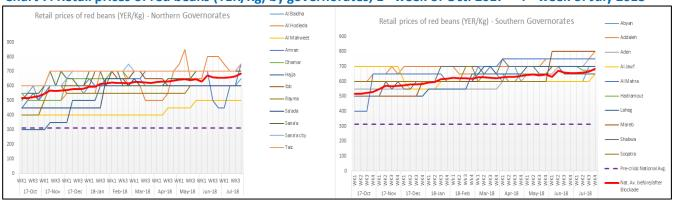


Chart 8: Retail prices of veg. oil (YER/L) by governorates, 1st week of Oct. 2017 – 4th week of July 2018

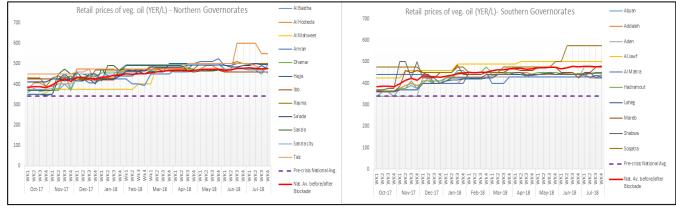


Chart 9: Retail prices of sugar (YER/Kg) by governorates, 1st week of Oct. 2017 – 4th week of July 2018





Annex 2: Graphs on weekly trends of prices of fuel commodities and exchange rates

Chart 10: Retail prices of cooking gas (YER/18Kg) by governorates, 1st week of Oct. 2017 – 4th week of July 2018



Chart 11: Retail prices of diesel (YER/L) by governorates, 1st week of Oct. 2017 – 4th week of July 2018

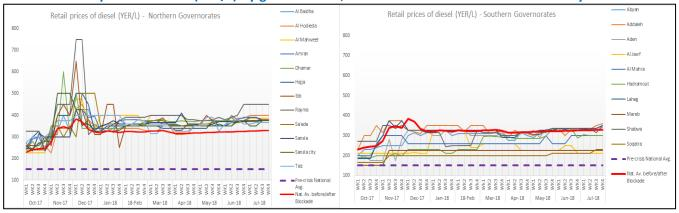


Chart 12: Retail prices of petrol (YER/L) by governorates, 1st week of Oct. 2017 – 4th week of July 2018

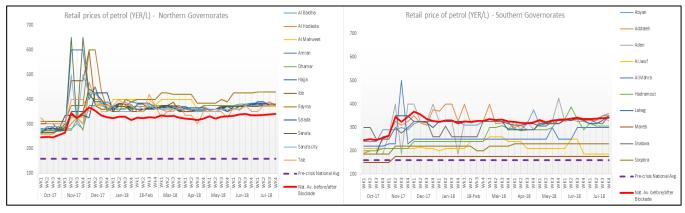
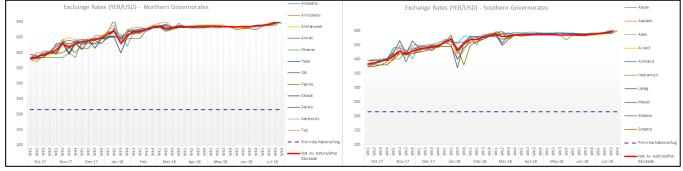


Chart 13: Exchange rates (YER/USD) by governorates, 1st week of Oct. 2017 – 4th week of July 2018





<u>Annex 3: Average retail prices of basic commodities by governorate – July 2018 (current month) and previous months</u>

Governorate Commodity Current Month 1 M 3 M 6 M Pre-Crisis (+/-5%) (+/-10%) (+/-10%) (+/-10%) (+/-10%) Governorate Commodity Current Month Cur		Previo	us Perio	od		Directio	n of Chan	ge
Diesel 339 335 291 319 150	lonth I M	3 M	6 M Pre	e-Crisis	(+/- 5%)	(+/-10%)	(+/-10%)	(+/-10%)
Diesel 339 335 291 319 150	3125		5100	1925	•	•	4	r r
	364	340		150	-	· P	P	P
Petrol 345 335 318 325 158 =	475 200			341 217	•	-	•	r r
	371	365	371	158		-	-	P
	600			313	_	_	-	r r
Sugar 300 300 290 214	273 210			137		•	•	企
Food Basket 3907 3822 3904 3614 2383 = = = Food Basket 3853	3735	3671		2383	-		-	r r
Cathern 247	4000	5075	4425	1025	-			•
Cooking Gas 2200 2200 2325 2225 1925 — — — — Cooking Gas 3125 Diesel 344 325 309 350 150 — — — — Diesel 378	373	5875 345		1925 150	-	8	-	- 中
Oil (Vegetable) 434 441 448 406 341	460	466	434	341	_	-	-	r r
Onion 225 200 200 217 • • • • • • • • • • • • • • • • • • •	150 370	_	-	158	•	4	4	- U
Petrol 340 331 298 374 158 -	600	_	_	313			•	- 中
Sugar 350 350 340 355 214 🖂 🖂 🖂 308al 300	300	290	265	214	_	_	ŵ	r r
Wheat Flour 200 200 220 185 137 Image: Control of the proof of	255	235	-	137 2383	-	·	· •	r r
Food Basket 3848 3834 3980 3567 2383 Food Basket 4368	4204	4041	3007 2	2303			P	⊕
Cooking Gas 3000 3000 2500 2500 1925 = • • • Cooking Gas 2700		_		1925	-	4	4	æ
Diesel 334 328 353 313 150 — — — Diesel 339 Oil (Vegetable) 475 430 430 430 341 A A Oil (Vegetable) 435	334 441			150 341	-	•	-	re re
DO COSON 399	288			217	-	•	-	ngr Mi
Petrol 330 328 308 290 158 Petrol 328	334	_	_	158	-	· ·	-	P
Red Dealts 725 600 600 530 313	700 295			313 214	- All	-		e e
Wheat Flour 200 200 200 137 = = =	215	215	185	137	-	-	-	ngr Agr
Food Basket 3815 3717 3589 3513 2383 Food Basket 3733	3916	3826	3339 2	2383	-	-	P	r r
Cooking Gas 3000 3375 3300 4600 1925	1750	1750	1750	1925				67
Cooking Gas 3000 3375 3300 4600 1925 # = # Cooking Gas 1750 Diesel 375 375 350 346 150 = = # Diesel 225	225		-	150				•
Oil (Veretable) 471 475 441 469 341 — — — — — — — — — — — — — — — — — — —	444	461	456	341	-	-	-	r
Onion 225 300 325 300 217 6 6 6 6 6 6 6 6 6 6 6 6 6 6 6 6 6 6 6	300 175			217 158	-	-	-	企
Control Cont	800	-	-	313		•	命	m m
Sugar 200 270 260 214 2 2 2 1	300			214	_	_	-	r
Wheat Flour 200 200 195 193 137	200 3905	200 3645		137 2383	-		-	- 中
Food Basket 3643 3645 3577 3553 2383	13,03							
Cooking Gas 3500 3875 5000 4700 1925 -		6600		1925	-		- U	@
Diesel 400 368 321 335 150 = 1	405 503	_	-	150 341	<u>•</u>	<u> </u>	₽	e e
	300	300	275	217	-	-	-	ngr Age
Onion 300 275 213 275 217 =	425			158	-	-	P	æ
Image: Triangle of the properties of the propert	600 350	550 350	-	313 214	-		-	e e
Wheat Flour 285 243 195 198 137 • • • • • • Wheat Flour 200	200			137	_		-	n n
Food Basket 4826 4391 3528 3611 2383 - 6 6 Food Basket 3695	3699	3599	3590 2	2383	-	-	-	æ
Cooking Gas 2200 2200 2300 2575 1925 =	4375	3000	4700	1925		· ·	-	命
Diesel 210 234 243 325 150 # # Diesel 373	374			150	_			ra-
Oil (Vegetable) 500 500 498 475 341 = = = 6 Oil (Vegetable) 495	488		_	341	-	-	r r	P
Onion 188 163 150 150 217	275 370			217 158	-	-	-	·
	600	600	500	313	-	-	ŵ	r r
Sugar 350 350 320 310 214	300 200			137	-		-	r r
Wheat Flour 300 300 195 137 = = 6 Wheat Flour 238 Food Basket 4770 4748 4733 3545 2383 = = 6 6 Food Basket 4063		3677		2383	n n	中中	•	中中
Cooking Gas 2300 2400 2450 2200 1925 — — — — Cooking Gas 3350 Diesel 300 280 260 150 — — — — — Diesel 375	3125 370			1925	_		4	e
Oil (Vegetable) 475	475			341	-			企
	200	300	225	217	· P	-	· P	··
Coli (Vegetable) 431 430 430 400 341 =	370 700			158 313	-	•	-	e e
Red Beans 750 750 638 313 =		300	-	214	-	- Inde	-	ng.
Wheat Flour 270 258 250 210 137 =		200		137		-	-	P
Food Basket 4567 4431 4337 3725 2383 Food Basket 3795	3781	3689	3734 2	2383				r Programme of the contract of
Cooking Gas 3200 3000 3000 5000 1925 =	3000	3000	4550	1925	-	-	-	争
Diesel 385 370 380 400 150 = = = @ Diesel 363	361			150	-	-	r r	fr
Oil (Vegetable) 500 500 489 375 341 = = ↑ ↑ ↑ ↑ ↑ ↑ ↑ ↑ ↑ ↑ ↑ ↑ ↑ ↑ ↑	475 225			341 217	•	-	-	re re
Petrol 370 370 380 400 158 = Petrol 374	366	360	356	158	- Tr	-	-	ngr fig
Red Beans 500 500 425 400 313 - • • • • • Red Beans 713	700			313	-	-	-	P
Sugar 270 285 283 300 214	280 220			214 137	-		-	企
Food Basket 3730 3682 3410 3046 2383 — 6 6 Food Basket 4005				2383	-		-	Tr Ph
		3000	arcal	1025				
Cooking Gas 3300 3000 3000 4950 1925 Image: April 1925	2375 335	2063 308		1925 150	-			企
Oil (Vegetable) 500 495 481 425 341 - Oil (Vegetable) 446	440	443	421	341	-		-	rtr rtr
	288	_		217	-	-	-	r r
Petrol 383 376 363 375 158 = = 0 Petrol 330 Red Beans 600 588 713 625 313 = 0 Petrol 330	335 675			313	-		<u>•</u>	他
Sugar 280 290 255 300 214 = = = \$\frac{1}{2}\$ Sugar 350	325	343	355	214			-	rtr rtr
Wheat Flour 220 220 225 235 137 = = = 6 Wheat Flour 250	250			137	-		-	P
Food Basket 3877 3864 4071 4003 2383 = =	4265	4324	43/9 2	2383	-			⊕
Cooking Gas 3000 3125 3750 5000 1925 = #		6125		1925	-	-	P	· · · · · · · · · · · · · · · · · · ·
	210			150	-	•	ŵ	P
Diesel 375 371 340 150 =	556 500			341 217	-	•	₽	e e
Diesel 375 375 371 340 150 — • • • Diesel 220 Oil (Vecetable) 474 475 481 458 341 — • • • • • • • • • • • • • • • • • •	230	230	220	158	-	-	-	न्यः श्रि
Diesel 375 375 371 340 150 — • • • Diesel 220 Oil (Vecetable) 474 475 481 458 341 — • • • • • Oil (Vecetable) 575	0			313		4	-	B
Diesel 375 375 371 340 150 = 6 6 7 7 7 7 7 7 7 7 7 7 7 7 7 7 7 7 7	310 238			137	-	•	P P	e e
Diesel 375 375 371 340 150	1 230			2383	-	4	- Tr	Tr Ph
Diesel 375 375 371 340 150		3623	_					
Diesel 375 375 375 376 3	3315			1025				
Diesel 375 375 371 340 150	3315	5250	5000	1925	-		•	中
Diesel 375 375 375 376 370 340 150	3315 4300 366 500	5250 331 488	5000 400 471	150 341	-	-	9	<u>ቀ</u>
Diesel 375 375 375 376 3	4300 366 500 250	331 488 300	5000 I 400 471 300	150 341 217			9	P
Diesel 375 375 376 3	3315 4300 366 500	331 488 300 330	5000 1 400 471 300 381	150 341	-		-	r r
Diesel 375 375 371 340 150	3315 4300 366 500 250 361 700 330	331 488 300 330 700 350	5000 400 471 300 381 700 370	150 341 217 158 313 214				ф Ф Ф
Diesel 375 375 375 376 3	3315 4300 366 500 250 361 700 330 250	331 488 300 330 700 350	5000 400 471 300 381 700 370 250	150 341 217 158 313				Ф Ф Ф



Annex 4: Average retail prices by commodity during current month (July 2018) and previous months

	i C VIO G	3 1110	nths	-																	
		Current		Previou	s Period			Direction					Current		Previou	s Period			Direction		
Commodity	Governorate	Month	I M	3 M	6 M	Pre-Crisis	(+/- 5%)	(+/-10%) 3 M	(+/-10%) 6 M	(+/-10%) Pre-Crisis	Commodity	Governorate	Month	I M	3 M	6 M	Pre-Crisis	(+/- 5%)	(+/-10%) 3 M	(+/-10%) 6 M	(+/-10%) Pre-Crisis
	Abyan	2375	2500	3125	2750	1925	-	•	-	n n		Abyan	339	335	291	319	150	-	P	-	n n
	Addaleh	2200	2200	2325	2225	1925	-	-		···		Addaleh	344	325	309	350	150	P	Ŷ	-	P
	Aden Al Baidha	3000 3000	3000 3375	2500 3300	2500 4600	1925 1925	•	r r	e e	•		Aden Al Baidha	334 375	328 375	353 350	313 346	150 150			-	P P
	Al Hodieda	3500	3875	5000	4700	1925	ě	•	9	· ·		Al Hodieda	400	368	321	335	150	ŵ	P	P	P
	Al Jawf	2200	2200	2300	2575	1925	-	-	÷	· ·		Al Jawf	210	234	243	325	150	4	•	- U	·
	Al Mahra Al Mahweet	2300 3200	2400 3000	2450 3000	2200 5000	1925 1925		-	•	•		Al Mahra Al Mahweet	300 385	280 370	260 380	260 400	150 150	P	₽	<u>₽</u>	企
Gas	Amran	3300	3000	3000	4950	1925	•	n	- U	•		Amran	385	380	353	338	150	-		P	r r
Ű	Dhamar	3000	3125	3750	5000	1925	-	4	÷	P	<u></u>	Dhamar	375	375	371	340	150	-	-	P	·
Cooking	Hadramout Hajja	1988 3650	1950 3125	1963 3000	1900 5100	1925 1925	•	<u></u>	•	•	Diese	Hadramout Hajja	301 383	321 364	287 340	220 344	150 150		- P	n n	P P
l Š	Ibb	3125	4000	5875	4425	1925	-	4	9	n n		Ibb	378	373	345	365	150			-	P
Ŭ	Laheg	2700	3500	3500	3950	1925	4	- U	Ð	··		Laheg	339	334	305	325	150	-	P	_	n n
	Mareb Rayma	3525	3500	1750 6600	1750 6275	1925 1925	-	-		•		Mareb Rayma	225 450	225 405	225 390	225 354	150 150	•	n n	— <u>-</u>	P P
	Sa'ada	4000	4375	3000	4700	1925	-	P	Ð	· ·		Sa'ada	373	374	354	356	150	-	-	-	· P
	Sana'a	3350	3125	3200	4700	1925	P	-	9	•		Sana'a	375	370	374	361	150	-		-	P
	Sana'a city Shabwa	3000 2188	3000 2375	3000 2063	4550 2500	1925 1925	•	-	9	n n		Sana'a city Shabwa	363 333	361 335	350 308	326 281	150 150		-	n n	P P
	Soqatra	6250	6500	6125	5325	1925		-	P	•		Soqatra	220	210	200	200	150	-	n	n	P
	Taiz	3500	4300	5250	5000	1925	÷	÷	÷	P		Taiz	364	366	331	400	150	-	-	-	P
		Current		Previou	s Period			Direction					Current		Previou	s Period			Direction		
Commodity	Governorate	Month	I M	3 M	6 M	Pre-Crisis	(+/- 5%)	(+/-10%) 3 M	(+/-10%) 6 M	, ,	Commodity	Governorate	Month	I M	3 M	6 M	Pre-Crisis	(+/- 5%)	(+/-10%) 3 M	(+/-10%) 6 M	(+/-10%) Pre-Crisis
	Abyan	345	335	318	325	158	_	-	-	Pre-Crisis		Abyan	650	600	650	600	313	P	-	-	P
	Addaleh	340	331	298	374	158	-	Ŷ	-	•		Addaleh Aden	763 725	750 688	700 600	700 550	313 313	_	-	-	n n
	Aden Al Baidha	330 375	328 375	308 350	290 365	158 158		-	<u>•</u>	P		Al Baidha	613	600	600	600	313	<u> </u>	<u>•</u>	<u>•</u>	P P
	Al Hodieda	380	370	358	375	158	0	-	0	Ŷ		Al Hodieda Al Jawf	713 613	763 600	563 600	625 575	313 313	•	P	P	Ŷ
	Al Jawf Al Mahra	185 300	224 275	225 250	208 250	158 158	4	4	4	⊕		Al Mahra	750	750	750	638	313	-		n n	P P
1	Al Mahweet	370	370 376	380 363	400 375	158 158			- 0	•		Al Mahweet Amran	500 600	500 588	425 713	400 625	313 313		r de	r r	Ŷ
_	Amran Dhamar	383 375	378	364	365	158 158	_	-	-	P	Red Beans	Dhamar	700	700	700	650	313	-	-		中
Petrol	Hadramout	308	337	290	240	158	-	-	Ŷ	•		Hadramout	681 600	700 600	625 600	600 550	313 313	_	-	·	n n
	Hajja Ibb	383 374	371 370	365 355	371 363	158 158		-	-	P		Hajja Ibb	600	600	625	675	313	-	-	4	P P
	Laheg Mareb	328	334	290	325	158 158		Ŷ	0 0	•		Laheg Mareb	700	700	650 600	550 600	313 313	_		•	n n
	Rayma	430	425	403	373	158		-	•	P		Rayma	600	600	550	550	313	-	₽	₽	P P
	Sa'ada Sana'a	380 375	370 370	358 358	369 371	158 158	0 0	0 0	0 0	•		Sa'ada Sana'a	600 700	600 700	600 625	500 675	313 313			ŵ	n n
	Sana a Sana'a city	374	366	360	356	158		-	-	P		Sana'a city	713	700	700	700	313	-	- Pr		P P
П	Shabwa Soqatra	330 230	335 230	313 230	271 220	158 158	0 0	-	r -	P		Shabwa	650	675	713 600	650 600	313 313	_	-	-	· ·
	Taiz	369	361	330	381	158	-	Ŷ	- 0	Tr Pr		Soqatra Taiz	713	700	700	700	313	-	-	-	4
				Previou	ıs Period			Direction	of Chang	re l			_		Previou	s Period			Direction	of Chang	e
Commodity	Governorate	Current	I M	3 M	6 M	Pre-Crisis	(+/- 5%)		(+/-10%)		Commodity	Governorate	Current	I M	3 M 6 M		Pre-Crisis	(+/- 5%)	_	(+/-10%)	
							I M	3 M	6 M	Pre-Crisis								IM	3 M	6 M	Pre-Crisis
	Abyan	433	440	445 448	443 406	341		-	-	P		Abyan	300	300	300	290	214			-	命
		434	441												340		214				
	Addaleh Aden	434 475	441 430	430	430	341 341	•	Ŷ	Ŷ	Ŷ		Addaleh Aden	280	280	280	355 258	214 214			_	P
	Aden Al Baidha		430 475	430 461	430 469	341 341	₽	₽	₽	Ŷ		Aden Al Baidha	265	280	280 270	258 265	214 214	- b		-	<u>ቀ</u>
	Aden	475	430	430	430	341	Ŷ	Ŷ	Ŷ			Aden			280	258	214	-	-		ŵ
	Aden Al Baidha Al Hodieda Al Jawf Al Mahra	475 471 575 500 431	430 475 531 500 430	430 461 474 498 430	430 469 441	341 341 341 341 341	♠□♠□	↑	^	ቀ ቀ ቀ		Aden Al Baidha Al Hodieda Al Jawf Al Mahra	265 290 350 290	280 288 350 290	280 270 290 320 270	258 265 270 310 295	214 214 214 214 214 214	0 0		•	**************************************
le)	Aden Al Baidha Al Hodieda Al Jawf Al Mahra Al Mahweet	475 471 575 500 431 500	430 475 531 500 430 500	430 461 474 498 430 489	430 469 441 475 400 375	341 341 341 341 341 341	♠□□□	♠□♠□	♠□♠□♠	ጥ ጥ ጥ		Aden Al Baidha Al Hodieda Al Jawf Al Mahra Al Mahweet	265 290 350 290 270	280 288 350 290 285	280 270 290 320	258 265 270 310 295 300	214 214 214 214 214 214 214			•	**************************************
table)	Aden Al Baidha Al Hodieda Al Jawf Al Mahra	475 471 575 500 431 500 500 474	430 475 531 500 430 500 495 475	430 461 474 498 430 489 481 481	430 469 441 475 400 375 425 458	341 341 341 341 341 341 341 341	♠□♠□	↑	^	4 4 4 4 4	_	Aden Al Baidha Al Hodieda Al Jawf Al Mahra	265 290 350 290 270 280 275	280 288 350 290 285 290 275	280 270 290 320 270 283 255 278	258 265 270 310 295 300 300 268	214 214 214 214 214 214 214 214 214	0 0		•	**************************************
sgetable)	Aden Al Baidha Al Hodieda Al Jawf Al Mahra Al Mahweet Amran Dhamar Hadramout	475 471 575 500 431 500 500 474 445	430 475 531 500 430 500 495 475 444	430 461 474 498 430 489 481	430 469 441 475 400 375 425 458 438	341 341 341 341 341 341 341 341 341	•	^	**************************************	**************************************	ugar	Aden Al Baidha Al Hodieda Al Jawf Al Mahra Al Mahweet Amran Dhamar Hadramout	265 290 850 290 270 280 275 328	280 288 350 290 285 290	280 270 290 320 270 283 255 278 338	258 265 270 310 295 300 300 268 335	214 214 214 214 214 214 214 214 214 214			•	**************************************
(Vegetable)	Aden Al Baidha Al Hodieda Al Jawf Al Mahra Al Mahweet Amran Dhamar Hadramout Hajja Ibb	475 471 575 500 431 500 500 474	430 475 531 500 430 500 495 475	430 461 474 498 430 489 481 481	430 469 441 475 400 375 425 458	341 341 341 341 341 341 341 341	•	* · · · · · · · · · · · · · · · · · · ·	*	**************************************	Sugar	Aden Al Baidha Al Hodieda Al Jawf Al Mahra Al Mahweet Amran Dhamar	265 290 350 290 270 280 275	280 288 350 290 285 290 275 325 273 300	280 270 290 320 270 283 255 278 338 280 290	258 265 270 310 295 300 300 268	214 214 214 214 214 214 214 214 214 214	•		•	P P P P P P P P P P P P P P P P P P P
Oil (Vegetable)	Aden Al Baidha Al Hodieda Al Jawf Al Mahra Al Mahra Al Mahweet Amran Dhamar Hadramout Hajja libb Laheg	475 471 575 500 431 500 500 474 445 479 460 435	430 475 531 500 430 500 495 475 444 475 460 441	430 461 474 498 430 489 481 481 443 500 466 439	430 469 441 475 400 375 425 458 438 449 434	341 341 341 341 341 341 341 341 341 341		•	• • • • • • • • • • • • • • • • • • •	**************************************	Sugar	Aden Al Baidha Al Hodieda Al Jawf Al Mahra Al Mahweet Amran Dhamar Hadramout Hajja libb Laheg	265 290 350 290 270 280 275 328 280 300	280 288 350 290 285 290 275 325 273 300 295	280 270 290 320 270 283 255 278 338 280 290 265	258 265 270 310 295 300 300 268 335 270 265	214 214 214 214 214 214 214 214 214 214	***			**************************************
Oil (Vegetable)	Aden Al Baidha Al Hodieda Al Jawf Al Mahra Al Mahweet Amran Dhamar Hadramout Hajja Ibb	475 471 575 500 431 500 500 474 445 479 460	430 475 531 500 430 500 495 475 444 475 460	430 461 474 498 430 489 481 481 443 500 466	430 469 441 475 400 375 425 458 438 449 434	341 341 341 341 341 341 341 341 341 341	•	* · · · · · · · · · · · · · · · · · · ·	*	**************************************	Sugar	Aden Al Baidha Al Hodieda Al Jawf Al Mahra Al Mahweet Amran Dhamar Hadramout Hajja Ibb	265 290 350 290 270 280 275 328 280 300	280 288 350 290 285 290 275 325 273 300	280 270 290 320 270 283 255 278 338 280 290	258 265 270 310 295 300 300 268 335 270	214 214 214 214 214 214 214 214 214 214	•			P P P P P P
Oil (Vegetable)	Aden Al Baidha Al Hodieda Al Jawf Al Mahra Al Mahweet Amran Dhamar Hadramout Hajja libb Laheg Mareb Rayma Sa'ada	475 471 575 500 431 500 500 474 445 479 460 435 463 499	430 475 531 500 430 500 495 475 444 475 460 441 444 503 488	430 461 474 498 430 489 481 481 443 500 466 439 461 475 489	430 469 441 475 400 375 425 458 438 449 434 415 456 470 429	341 341 341 341 341 341 341 341 341 341		•	÷	P P P P P P P P P P P P P P P P P P P	Sugar	Aden Al Baidha Al Hodieda Al Jawf Al Mahra Al Mahweet Amran Dhamar Hadramout Haljja libb Laheg Mareb Rayma Sa'ada	265 290 350 290 270 280 275 328 280 300 250 300	280 288 350 290 285 290 275 325 273 300 295 300 350 300	280 270 290 320 270 283 255 278 338 280 290 265 300 350 300	258 265 270 310 295 300 300 268 335 270 265 255 300 350	214 214 214 214 214 214 214 214 214 214	•			P P P P P P P P P P P P P P P P P P P
Oil (Vegetable)	Aden Al Baidha Al Hodieda Al Jawf Al Mahra Al Mahweet Amran Dhamar Hadramout Haljia libb Mareb Rayma Sa'ada Sana'a	475 471 575 500 431 500 500 474 445 479 460 435 463 499 495	430 475 531 500 430 500 495 475 444 475 460 441 444 503 488 475	430 461 474 498 430 489 481 443 500 466 439 461 475 489 476	430 469 441 475 400 375 425 458 438 449 434 415 456 470 429 465	341 341 341 341 341 341 341 341			÷	P P P P P P P P P P P P P P P P P P P	Sugar	Aden Al Baidha Al Hodieda Al Jawf Al Mahra Al Mahweet Amran Dhamar Hadramout Hajjja libb Laheg Mareb Rayma Sa'ada Sana'a	265 290 350 290 270 280 275 328 280 300 250 300 300	280 288 350 290 285 290 275 325 273 300 295 300 350 300	280 270 290 320 270 283 283 285 278 338 280 290 265 300 300	258 265 270 310 295 300 300 268 335 270 265 255 300 350 310 290	214 214 214 214 214 214 214 214 214 214	•			P P P P P P P P P P P P P P P P P P P
Oil (Vegetable)	Aden Al Baidha Al Hodieda Al Jawf Al Hodieda Al Jawf Al Mahra Al Mahweet Amran Dhamar Hadramout Haija Ibb Laheg Mareb Rayma Sa'ada Sana'a city Shabwa	475 471 575 500 431 500 500 474 445 479 460 435 463 499	430 475 531 500 430 500 495 475 444 475 460 441 444 503 488	430 461 474 498 430 489 481 481 443 500 466 439 461 475 489 476 495 443	430 469 441 475 400 375 425 458 438 449 434 415 456 470 429 465 453 421	341 341 341 341 341 341 341 341 341 341			\$	P P P P P P P P P P P P P P P P P P P	Sugar	Aden Al Baidha Al Hodieda Al Jawf Al Mahra Al Mahweet Amran Dhamar Hadramout Hajja libb Laheg Mareb Rayma Sa'ada Sana'a City Shabwa	265 290 350 290 270 280 275 328 280 300 250 300 350 300 280 350	280 288 350 290 285 290 275 325 273 300 295 300 350 300 280 325	280 270 290 320 270 283 255 278 338 280 290 265 300 350 300 280 343	258 265 270 310 295 300 268 335 270 265 255 300 350 310 290 300 355	214 214 214 214 214 214 214 214 214 214	•			**************************************
Oil (Vegetable)	Aden Al Baidha Al Hodieda Al Jawf Al Mahra Al Mahweet Amran Dhamar Hadramout Halja Ibb Mareb Rayma Sa'ada Sana'a city Sana'a city Soqatra	475 471 575 500 431 500 500 474 445 479 460 435 463 499 495 475 466 475	430 475 531 500 430 500 495 475 444 475 460 441 444 503 488 475 440 556	430 461 474 498 489 481 481 481 443 500 466 439 461 475 489 476 498 443 475	430 469 441 475 400 375 425 458 438 449 434 415 456 470 429 465 453 421 463	341 341 341 341 341 341 341 341			• • • • • • • • • • • • • • • • • • •	P P P P P P P P P P P P P P P P P P P	Sugar	Aden Al Baidha Al Hodieda Al Jawf Al Mahra Al Mahweet Amran Dhamar Hadramout Hajja ibb Laheg Mareb Rayma Sa'ada Sana'a Sana'a	265 290 350 290 270 280 277 280 275 328 280 300 250 300 300 300 300 318	280 288 350 290 275 325 273 300 295 300 300 300 325 310	280 270 290 320 270 283 255 278 338 280 290 265 300 300 300 280	258 265 270 310 295 300 300 268 335 270 265 255 300 350 310 290 300	214 214 214 214 214 214 214 214 214 214	•		•	**************************************
Oil (Vegetable)	Aden Al Baidha Al Hodieda Al Jawf Al Hodieda Al Jawf Al Mahra Al Mahweet Amran Dhamar Hadramout Haija Ibb Laheg Mareb Rayma Sa'ada Sana'a city Shabwa	475 471 578 500 500 474 445 479 460 435 463 499 495 475 468	430 475 531 500 430 500 495 475 444 475 460 441 444 444 445 503 488 475 475	430 461 474 498 430 489 481 443 500 466 475 489 461 475 489 476 495 443 475 488	430 469 441 475 400 375 425 458 438 449 434 415 456 470 429 465 453 421 463 471	341 341 341 341 341 341 341 341 341 341				**************************************	Sugar	Aden Al Baidha Al Hodieda Al Jawf Al Mahra Al Mahweet Amran Dhamar Hadramout Hajja libb Caheg Mareb Rayma Sa'ada Sana'a Sana'a city Shabwa Soqatra	265 290 350 290 270 280 275 328 280 300 250 300 350 300 280 350	280 288 350 290 285 290 275 325 273 300 295 300 350 300 280 325	280 270 290 320 270 283 255 278 338 280 290 265 300 350 300 280 343 295	258 265 270 310 295 300 300 268 335 270 268 335 270 265 300 350 350 310 290 300 350 370	214 214 214 214 214 214 214 214 214 214				P P P P P P P P P P P P P P P P P P P
Oil (Vegeta	Aden Al Baidha Al Hodieda Al Jawf Al Mahra Al Mahweet Amran Dhamar Hadramout Hajja Ibb Caheg Mareb Rayma Sa'ada Sana'a Sana'a city Shabwa Soqatra Taiz	475 471 471 575 500 431 500 474 445 479 460 435 463 499 495 475 466 475 485	430 475 531 500 430 500 495 475 444 475 460 441 444 503 488 475 440 556	430 461 474 498 430 489 481 443 500 466 475 489 461 475 489 476 495 443 475 488	430 469 441 475 400 375 425 458 438 449 434 415 456 470 429 465 453 421 463	341 341 341 341 341 341 341 341		Provide the second seco	P P	*** *** *** *** *** *** *** *** *** **		Aden Al Baidha Al Hodieda Al Jawf Al Mahra Al Mahweet Amran Dhamar Hadramout Hajja libb Caheg Mareb Rayma Sa'ada Sana'a Sana'a city Shabwa Soqatra Taiz	265 290 350 290 270 280 277 280 275 328 280 300 250 300 300 300 300 318	280 288 350 290 275 325 273 300 295 300 300 300 325 310	280 270 290 320 270 283 255 278 338 280 290 265 300 350 300 280 343 295	258 265 270 310 295 300 300 268 335 270 350 350 310 290 300 355 270	214 214 214 214 214 214 214 214 214 214			e e e e e e e e e e e e e e e e e e e	**************************************
Oil (Vegeta	Aden Al Baidha Al Hodieda Al Jawf Al Mahra Al Mahweet Amran Dhamar Hadramout Halja Ibb Mareb Rayma Sa'ada Sana'a city Sana'a city Soqatra	475 471 471 575 500 431 500 474 445 479 460 435 463 499 495 475 466 475 485	430 475 531 500 430 500 495 475 444 475 460 441 444 503 488 475 440 556	430 461 474 498 430 489 481 443 500 466 475 489 461 475 489 476 495 443 475 488	430 469 441 475 400 375 425 458 438 449 434 415 456 470 429 465 453 421 463 471	341 341 341 341 341 341 341 341	(t/-5%)			(t/-10%)		Aden Al Baidha Al Hodieda Al Jawf Al Mahra Al Mahweet Amran Dhamar Hadramout Hajja libb Caheg Mareb Rayma Sa'ada Sana'a Sana'a city Shabwa Soqatra	265 290 350 290 270 280 277 328 280 300 300 300 300 380 318 318	280 288 350 290 275 325 273 300 295 300 300 300 325 310	280 270 290 320 270 283 255 278 338 280 290 265 300 350 300 280 343 295	258 265 270 310 295 300 300 268 335 270 268 335 270 265 300 350 350 310 290 300 350 370	214 214 214 214 214 214 214 214 214 214	#		• • • • • • • • • • • • • • • • • • •	(+/-10%)
Oil (Vegeta	Aden Al Baidha Al Hodieda Al Jawf Al Mahra Al Mahweet Amran Dhamar Hadramout Hajja Ibb Laheg Mareb Rayma Sa'ada Sana'a Sana'a city Shabwa Tolgar	475 471 575 500 431 500 500 474 445 479 460 435 463 499 495 475 468 446 575 485 Current Month	430 475 531 500 430 500 495 475 460 441 503 484 475 475 475 475 475 475 475 475	430 461 474 498 430 489 481 481 443 500 466 439 461 475 489 476 495 443 475 488	430 469 469 441 475 400 375 425 458 438 449 434 415 456 470 429 465 453 471 463 471 48 6 M	341 341 341 341 341 341 341 341 341 341	(+/- 5%)	© Control of the text of the t		(+/-10%)		Aden Al Baidha Al Hodieda Al Jawf Al Mahra Al Mahweet Amran Dhamar Hadramout Hajja libb Laheg Mareb Rayma Sa'ada Sana'a Sana'a city Shabwa Soqatra Taiz	265 290 350 290 270 280 275 328 280 300 250 300 350 300 280 318 318 Current Month	280 288 350 290 285 290 285 290 275 325 273 300 295 300 300 300 300 300 310 310 330	280 270 290 320 270 283 285 285 280 290 290 300 300 280 343 295 350 300 300 280 343 343 295 350 360 370 370 370 370 370 370 370 370 370 37	258 265 267 310 295 300 268 335 270 270 310 295 300 268 335 270 350 310 290 300 355 270 370 3 Period 6 M	214 214 214 214 214 214 214 214 214 214	(+/- 5%)	Direction (+/-10%)	6 M	e (+/-10%)
Oil (Vegeta	Aden Al Baidha Al Hodieda Al Jawf Al Mahra Al Mahweet Amran Dhamar Hadramout Hajja Ibb Caheg Mareb Rayma Sa'ada Sana'a Sana'a city Shabwa Soqatra Taiz	475 471 575 500 431 500 500 474 445 479 460 435 463 499 495 475 468 575 Current Month	430 475 531 500 430 500 430 500 495 475 444 475 445 444 444 503 488 475 475 475 475 475 475 475 475	430 461 474 498 430 489 481 481 443 500 466 439 461 475 489 476 495 443 475 488	430 469 441 475 400 375 425 458 438 449 456 470 429 465 453 421 463 471 463	341 341 341 341 341 341 341 341 341 341	(t/-5%)			(+/-10%) Pre-Crisis		Aden Al Baidha Al Hodieda Al Jawf Al Mahra Al Mahweet Amran Dhamar Hadramout Hajja libb Caheg Mareb Rayma Sa'ada Sana'a Sana'a city Shabwa Soqatra Taiz	265 290 350 290 270 280 280 300 255 300 300 350 300 280 Mais and a	280 288 350 290 285 290 275 325 273 300 295 300 300 300 300 300 310 330 310 330	280 270 290 320 270 283 255 278 338 280 290 265 300 300 280 343 295 350 Previous	258 265 265 270 310 295 300 300 268 335 270 265 250 350 350 350 310 290 300 355 270 370 3 Period	214 214 214 214 214 214 214 214 214 214	(+/- 5%)		• • • • • • • • • • • • • • • • • • •	e (+/-10%)
Oil (Vegeta	Aden Al Baidha Al Hodieda Al Jawf Al Mahra Al Mahra Al Mahweet Amran Dhamar Hadramout Hajja Ibb Laheg Mareb Rayma Sa'ada Sana'a city Shabwa Soqatra Taiz	475 471 575 500 431 500 500 474 445 479 460 435 463 499 495 475 468 446 575 485 Current Month	430 475 531 500 430 500 495 475 460 441 503 484 475 475 440 503 1 M	430 461 474 498 430 489 481 481 481 443 500 466 439 461 475 489 475 488 Previous 3 M 220	430 469 441 475 400 375 425 458 438 439 434 415 456 470 429 465 453 421 463 471 s Period 6 M	341 341 341 341 341 341 341 341 341 341	(+/- 5%)			(+/-10%)		Aden Al Baidha Al Hodieda Al Jawf Al Mahra Al Mahra Al Mahweet Amran Dhamar Hadramout Hajja ibb Laheg Mareb Rayma Sa'ada Sana'a City Shabwa Soqatra Taiz Governorate	265 290 350 290 270 280 275 328 280 300 250 300 350 300 280 318 318 Current Month	280 288 350 290 285 290 285 290 275 325 273 300 295 300 300 300 300 300 310 310 330	280 270 290 320 270 283 285 285 280 290 290 300 300 280 343 295 350 300 300 280 343 343 295 350 360 370 370 370 370 370 370 370 370 370 37	258 265 267 310 295 300 268 335 270 270 310 295 300 268 335 270 350 310 290 300 355 270 370 3 Period 6 M	214 214 214 214 214 214 214 214 214 214	(+/- 5%)	Direction (+/-10%)	6 M	e (+/-10%)
Oil (Vegeta	Aden Al Baidha Al Hodieda Al Jawf Al Mahra Al Mahweet Amran Dhamar Hadramout Halja Ibb Cahee Mareb Rayma Sa'ada Sana'a city Shabwa Soqatra Taiz Abyan Addaleh Aden Al Baidha	475 471 575 500 431 500 431 500 500 474 445 479 460 435 463 499 495 475 468 446 573 485 Current Month 220 200 200	430 475 531 500 430 500 495 475 460 441 444 503 488 475 475 440 1 M	430 461 474 498 430 489 481 481 483 466 475 489 476 495 488 Previous 3 M 220 200 195	430 469 441 475 400 425 425 438 449 434 431 445 456 470 429 465 453 471 1s Period 6 M 200 193	341 341 341 341 341 341 341 341 341 341	(+/-5%)		6 M	e e (+/-10%) Pre-Crisis		Aden Al Baidha Al Hodieda Al Jawf Al Mahra Al Mahweet Amran Dhamar Hadramout Hajja libb Cahe Mareb Rayma Sa'ada Sana'a Sana'a city Shabwa Soqatra Taiz Governorate Abyan Addaleh Aden Al Baidha	265 290 350 290 270 280 280 300 300 300 300 380 300 280 Market Barret Ba	280 288 350 290 285 290 275 325 273 300 295 300 300 300 300 280 310 330 I M 250 200 263 300	280 270 290 320 277 283 285 280 290 265 300 300 300 300 300 343 295 350 370 380 280 280 295 300 300 300 280 300 300 300 300 300 300 300 300 300 3	258 265 265 270 310 295 300 300 300 268 335 270 255 300 350 270 270 370 370 370 370 370 370 370 370 370 3	214 214 214 214 214 214 214 214 214 214	(+/- 5%)	(+/-10%) 3 M	6 Chang (+/-10%)	e (+/-10%)
Oil (Vegeta	Aden Al Baidha Al Hodieda Al Jawf Al Hodieda Al Jawf Al Mahra Al Mahweet Amran Dhamar Hadramout Hajja Ibb Laheg Mareb Rayma Sa'ada Sana'a city Shabwa Soqatra Taiz Abyan Addaleh Aden Al Baidha Al Hodieda	475 471 575 500 431 500 500 474 445 479 460 435 463 499 495 475 485 Current Month 220 200 200 285	430 475 531 500 430 500 495 475 444 475 460 481 475 440 556 500 I M 220 200 200 243	430 461 474 498 489 481 481 481 481 483 466 439 461 475 489 476 495 483 Previous 3 M 220 220 200 195	430 469 461 441 475 400 475 425 428 438 449 441 470 429 465 470 429 465 458 470 470 470 470 470 470 470 470 470 470	341 341 341 341 341 341 341 341 341 341	(+/- 5%)		6 M 6 M	e (+/-10%) Pre-Crisis Pre-Crisis		Aden Al Baidha Al Hodieda Al Jawf Al Mohra Al Mahra Al Mahra Al Mahweet Amran Dhamar Hadramout Hajja ibb Laheg Mareb Rayma Sa'ada Sana'a city Shabwa Soqatra Taiz Governorate Abyan Addaleh Aden Al Baidha Al Hodieda	265 290 350 290 270 280 280 300 255 300 300 280 300 280 300 280 300 280 300 280 318 318 Current Month 400 225 238 225	280 288 288 350 290 285 290 275 325 273 300 255 300 300 280 325 310 330 Li M 250 200 263 300 275	280 270 290 320 270 283 283 285 280 290 300 300 300 300 343 295 350 360 370 380 380 380 380 380 380 380 380 380 38	258 265 267 270 310 295 300 208 300 208 335 270 310 295 310 295 310 290 355 270 300 305 355 370 300 355 370 300 370 370 370 370 370 370 370 370	214 214 214 214 214 214 214 214 214 214	### ##################################	Direction (+/-10%)	6 M	e e (+/-10%)
Oil (Vegeta	Aden Al Baidha Al Hodieda Al Jawf Al Mahra Al Mahra Al Mahweet Amran Dhamar Hadramout Hajja Ibb Caheg Mareb Rayma Sa'ada Sana'a city Shabwa Soqatra Taiz Governorate Abyan Addaleh Aden Al Baidha Al Hodieda Al Jawf	475 471 575 500 481 500 481 500 500 474 445 479 460 433 463 499 495 475 466 575 485 Current Month 220 200 200 200 285	430 475 531 500 430 500 495 475 444 475 460 441 444 503 488 475 470 500 I M 220 200 200 200 243 300	430 461 474 498 430 489 481 481 481 483 500 466 439 461 475 489 476 495 488 Previous 3 M 220 220 200 195 300	430 469 461 475 400 475 425 458 449 438 444 445 456 470 425 463 471 485 486 471 487 487 487 488 489 491 491 491 491 491 491 491 491 491 49	341 341 341 341 341 341 341 341 341 341	(+/- 5%)		6 M 6 M 6 M 6 M 6 M 6 M 6 M 6 M 6 M 6 M	e (+/-10%) Pre-Crisis		Aden Al Baidha Al Hodieda Al Jawf Al Mahra Al Mahweet Amran Dhamar Hadramout Hajja Ibb Laheg Mareb Rayma Sa'ada Sana'a city Shabwa Soqatra Taiz Governorate Abyan Addaleh Aden Al Baidha Al Hodieda Al Jawf	265 290 350 290 270 280 275 328 280 300 300 350 300 300 350 318 318 Current Month 400 225 238 225 300 188	280 288 288 350 290 290 275 300 300 300 300 300 300 300 280 310 330 I M 250 200 263 300 275 163	280 270 290 320 270 283 285 280 290 300 265 300 300 300 300 300 300 300 300 300 30	258 265 267 310 295 300 300 268 335 270 350 350 350 350 350 350 350 350 370 370 370 370 370 370 370 370 370 37	214 214 214 214 214 214 214 214 214 214	(+/- 5%) I M	(+/-10%) 3 M	6 Change (+/-10%)	e (+/-10%) Pre-Crisis
Oil (Vegeta	Aden Al Baidha Al Hodieda Al Jawf Al Hodieda Al Jawf Al Mahra Al Mahweet Amran Dhamar Hadramout Hajja Ibb Laheg Mareb Rayma Sa'ada Sana'a city Shabwa Soqatra Taiz Abyan Addaleh Aden Al Baidha Al Hodieda	475 471 575 500 431 500 500 474 445 479 460 435 463 499 495 475 485 Current Month 220 200 200 285	430 475 531 500 430 500 495 475 444 475 460 481 475 440 556 500 I M 220 200 200 243	430 461 474 498 489 481 481 481 481 483 466 439 461 475 489 476 495 483 Previous 3 M 220 220 200 195	430 469 461 441 475 400 475 425 428 438 449 441 470 429 465 470 429 465 458 470 470 470 470 470 470 470 470 470 470	341 341 341 341 341 341 341 341 341 341	(+/- 5%)		6 M 6 M	e (+/-10%) Pre-Crisis Pre-Crisis		Aden Al Baidha Al Hodieda Al Jawf Al Mohra Al Mahra Al Mahra Al Mahweet Amran Dhamar Hadramout Hajja ibb Laheg Mareb Rayma Sa'ada Sana'a city Shabwa Soqatra Taiz Governorate Abyan Addaleh Aden Al Baidha Al Hodieda	265 290 350 290 270 280 280 300 255 300 300 280 300 280 300 280 300 280 300 280 318 318 Current Month 400 225 238 225	280 288 288 350 290 285 290 275 325 273 300 255 300 300 280 325 310 330 Li M 250 200 263 300 275	280 270 290 320 270 283 283 285 280 290 300 300 300 300 343 295 350 360 370 380 380 380 380 380 380 380 380 380 38	258 265 267 270 310 295 300 208 300 208 335 270 310 295 310 295 310 290 355 270 300 305 355 370 300 355 370 300 370 370 370 370 370 370 370 370	214 214 214 214 214 214 214 214 214 214	### ##################################	Direction (+/-10%)	6 M	e e (+/-10%)
Commodity	Aden Al Baidha Al Hodieda Al Jawf Al Mahra Al Mahweet Amran Dhamar Hadramout Hajja Ibb Laheg Mareb Rayma Sa'ada Sana'a Sana'a city Shabwa Soqatra Taiz Abyan Addaleh Aden Al Baidha Al Hodieda Al Jawf Al Mahra	475 471 575 500 431 500 500 500 474 445 479 460 435 463 499 495 475 468 575 485 Current Month 220 200 200 200 205 270	430 475 531 500 430 500 495 475 444 475 460 441 444 503 475 475 475 470 200 200 200 200 203 300 258	430 461 474 498 430 489 481 481 481 483 500 466 439 461 475 489 476 495 489 Previous 3 M 220 200 195 195 300 250	430 469 441 477 400 478 425 428 438 449 434 431 456 470 465 470 468 471 488 471 489 469 471 491 491 491 491 491 491 491 491 491 49	341 341 341 341 341 341 341 341 341 341	(+/- 5%)		6 M	(+/-10%) Pre-Crisis		Aden Al Baidha Al Hodieda Al Jawf Al Mahra Al Mahweet Amran Dhamar Hadramout Hajja libb Laheg Mareb Rayma Sa'ada Sana'a city Shabwa Soqatra Taiz Governorate Abyan Addaleh Aden Al Baidha Al Hodieda Al Jawf Al Mahra	265 290 350 290 270 280 275 328 280 300 250 300 300 300 300 318 318 Current Month 400 225 238 225 300	280 288 288 350 290 290 275 325 273 300 300 300 300 300 300 280 325 310 330 I M 250 263 300 263 300 275	280 270 290 320 270 283 388 280 290 350 300 300 300 300 300 300 280 300 300 280 300 300 280 300 300 280 300 300 300 300 300 300 300 300 300 3	258 265 265 270 310 295 300 300 300 268 333 270 265 300 350 270 300 350 290 300 300 290 300 200 263 300 275 300 200 263 300 275	214 214 214 214 214 214 214 214 214 214	(+/- 5%) I M		6 M	e (+/-10%)
Commodity	Aden Al Baidha Al Hodieda Al Jawf Al Mahra Al Mahra Al Mahweet Amran Dhamar Hadramout Hajja Ibb Caheg Mareb Rayma Sa'ada Sana'a city Shabwa Soqatra Taiz Abyan Addaleh Aden Al Baidha Al Hodieda Al Jawf Al Mahra Al Mahweet Amran Dhamar	475 471 575 500 481 500 500 500 474 445 479 460 435 463 499 495 475 485 Current Month 220 200 200 200 200 200 200 200 200 20	430 475 531 500 430 500 495 475 444 475 460 441 444 503 488 475 475 400 200 200 200 200 243 300 258 215	430 461 474 498 430 489 481 481 443 500 466 439 461 475 489 475 489 475 480 220 200 195 300 250 200 200 200 250 200 250 200 250 200 255 220	430 469 461 475 400 475 425 458 449 438 444 441 475 456 470 470 471 485 458 459 461 471 471 471 471 471 471 471 471 471 47	341 341 341 341 341 341 341 341 341 341	(+/- 5%)		6 M P P P P P P P P P P P P P P P P P P	e (+/-10%) Pre-Crisis	Commodity	Aden Al Baidha Al Hodieda Al Jawf Al Mahra Al Mahra Al Mahweet Amran Dhamar Hadramout Hajja Ibb Laheg Mareb Rayma Sa'ada Sana'a City Shabwa Soqatra Taiz Governorate Abyan Addaleh Aden Al Baidha Al Hodieda Al Jawf Al Mahra Al Mahweet Amran Dhamar	265 290 290 270 280 275 328 280 300 300 300 300 300 300 300 280 318 318 318 Current Month 400 225 238 225 300 188 300 288 200	280 288 288 290 290 275 325 300 300 300 300 300 300 280 325 310 330 280 300 280 325 310 330 280 280 280 280 280 280 280 280 280 28	280 270 290 320 277 283 283 285 280 290 300 300 300 300 300 301 301 288 200 238 325 250 300 300 225	258 265 267 310 295 270 300 208 300 268 335 270 350 310 290 350 350 350 370 370 370 370 370 370 370 370 370 37	214 214 214 214 214 214 214 214 214 214	(+/- 5%) I M	(+/-10%) 3 M 4	6 Change (+/-10%)	e (+/-10%) Pre-Crisis h h h h h h h h h h h h h h h h h
Commodity	Aden Al Baidha Al Hodieda Al Jawf Al Mahra Al Mahweet Amran Dhamar Hadramout Hajja Ibb Laheg Mareb Rayma Sa'ada Sana'a city Shabwa Soqatra Taiz Abyan Addaleh Aden Al Baidha Al Hodieda Al Jawf Al Mahra Al Mahweet Amran Dhamar Hadramout	475 471 575 500 431 500 500 500 474 445 479 460 435 463 499 495 475 468 576 485 Current Month 220 200 200 200 200 200 200 200 200 20	430 475 531 500 430 500 495 475 444 475 460 441 444 503 488 475 475 470 200 200 200 203 258 215 202	430 461 474 498 430 489 481 481 481 483 500 466 439 461 475 488 Previous 3 M 220 220 200 195 300 250 200 225 220 197	430 469 441 477 400 478 478 478 478 478 478 478 478 478 479 478 479 479 479 479 479 479 479 479 479 479	341 341 341 341 341 341 341 341 341 341	(+/- 5%)	(*/-10%)	6 M P P P P P P P P P P P P P P P P P P	(+/-10%) Pre-Crisis A A A A A A A A A A A A A	Commodity	Aden Al Baidha Al Hodieda Al Jawf Al Mahra Al Mahweet Amran Dhamar Hadramout Hajja Ibb Laheg Mareb Rayma Sa'ada Sana'a city Shabwa Soqatra Taiz Governorate Abyan Addaleh Aden Al Baidha Al Hodieda Al Jawf Al Mahra Al Mahweet Amran	265 290 290 270 280 275 328 280 300 300 300 300 300 300 318 318 318 Current Month 400 225 238 225 300 288 300 288 200 206	280 288 288 350 290 295 275 325 273 300 295 300 300 300 300 280 325 310 330 I M 250 263 300 275 163 300 238 288 288 288 200	280 270 290 320 270 320 277 283 283 285 280 290 300 300 300 300 300 300 300 300 300 3	258 265 265 270 310 295 300 300 300 268 333 270 265 300 350 270 300 350 350 300 290 300 350 370 300 200 263 300 200 263 300 200 263 300 255 275 300 250 250 250 288 225	214 214 214 214 214 214 214 214 214 214	(+/- 5%) I M		6 M	e (+/-10%) Pre-Crisis
Commodity	Aden Al Baidha Al Hodieda Al Jawf Al Mahra Al Mahweet Amran Dhamar Hadramout Hajja Ibb Laheg Mareb Rayma Sa'ada Sana'a Sana'a city Shabwa Soqatra Taiz Abyan Addaleh Aden Al Baidha Al Hodieda Al Jawf Al Mahra Al Mahweet Amran Dhamar Hadramout Hajja	475 471 471 575 500 431 500 500 474 445 479 460 435 463 499 495 475 468 446 573 485 Current Month 220 200 200 285 300 220 220 220 220 220 220 220 220 220	430 475 531 500 430 500 495 475 460 441 475 460 441 503 475 475 475 470 200 200 200 200 201 258 215 220 210	430 461 474 498 430 489 481 481 481 483 500 466 439 461 475 489 476 495 489 475 488 Previous 3 M 220 220 200 195 195 300 250 200 225 200 297 200	430 469 441 477 400 478 425 425 438 449 434 431 456 470 468 471 488 469 469 188 200 188 200 198 210 1880 220 200 200	341 341 341 341 341 341 341 341 341 341	(+/- 5%)		6 M P P P P P P P P P P P P P P P P P P	(e) (+/-10%) Pre-Crisis		Aden Al Baidha Al Hodieda Al Jawf Al Mahra Al Mahweet Amran Dhamar Hadramout Hajja libb Laheg Mareb Rayma Sa'a'da Sana'a city Shabwa Soqatra Taiz Governorate Abyan Addaleh Aden Al Baidha Al Hodieda Al Hodieda Al Hadieda Al Mahweet Amran Dhamar Hadramout Hajja	265 290 290 270 280 275 328 280 300 250 300 350 300 280 350 300 280 350 300 280 350 300 280 350 300 280 350 300 280 350 300 280 350 300 280 350 300 280 350 300 280 350 300 280 350 300 280 350 300 280 350 300 280 350 300 280 250 300 250 300 280 250 300 280 200 2066 225	280 288 288 350 290 285 290 275 325 273 300 295 300 300 300 280 310 330 I M 250 263 300 275 163 300 238 288 200	280 270 290 320 277 283 388 280 290 300 300 300 280 300 300 280 300 300 280 300 280 300 280 300 300 280 300 300 280 300 300 280 300 300 300 300 300 300 300 300 300 3	258 265 270 310 295 300 300 268 250 300 200 263 300 200 263 300 200 263 300 200 263 300 200 263 300 200 263 300 200 263 300 275 250 300 300 250 300 250 300 250 300 250 313	214 214 214 214 214 214 214 214 214 214	(+/- 5%) I M	Direction (+/-10%) 3 M P P P P P P P P P P P P P P P P P P	6 M P P P P P P P P P P P P P P P P P P	e (+/-10%) Pre-Crisis
Oil (Vegeta	Aden Al Baidha Al Hodieda Al Jawf Al Mahra Al Mahweet Amran Dhamar Hadramout Hajja Ibb Laheg Mareb Rayma Sa'ada Sana'a city Shabwa Soqatra Taiz Abyan Addaleh Aden Al Baidha Al Hodieda Al Jawf Al Mahra Al Mahweet Amran Dhamar Hadramout	475 471 575 500 431 500 500 500 474 445 479 460 435 463 499 495 475 468 576 485 Current Month 220 200 200 200 200 200 200 200 200 20	430 475 531 500 430 500 495 475 444 475 460 441 444 503 488 475 475 470 200 200 200 203 258 215 202	430 461 474 498 430 489 481 481 481 483 500 466 439 461 475 488 Previous 3 M 220 220 200 195 300 250 200 225 220 197	430 469 441 477 400 478 478 478 478 478 478 478 478 478 479 478 479 479 479 479 479 479 479 479 479 479	341 341 341 341 341 341 341 341 341 341	(+/- 5%)	(*/-10%)	6 M P P P P P P P P P P P P P P P P P P	(+/-10%) Pre-Crisis A A A A A A A A A A A A A	Commodity	Aden Al Baidha Al Hodieda Al Jawf Al Mahra Al Mahweet Amran Dhamar Hadramout Hajja Ibb Laheg Mareb Rayma Sa'ada Sana'a city Shabwa Soqatra Taiz Governorate Abyan Addaleh Aden Al Baidha Al Hodieda Al Jawf Al Mahra Al Mahweet Amran	265 290 290 270 280 275 328 280 300 300 300 300 300 300 318 318 318 Current Month 400 225 238 225 300 288 300 288 200 206	280 288 288 350 290 295 275 325 273 300 295 300 300 300 300 280 325 310 330 I M 250 263 300 275 163 300 238 288 288 288 200	280 270 290 320 270 320 277 283 285 288 280 290 300 300 300 300 300 300 300 300 300 3	258 265 265 270 310 295 300 300 300 268 333 270 265 300 350 270 300 350 350 300 290 300 350 370 300 200 263 300 200 263 300 200 263 300 255 275 300 250 250 250 288 225	214 214 214 214 214 214 214 214 214 214	(+/- 5%) I M		6 M	e (+/-10%) Pre-Crisis
Commodity	Aden Al Baidha Al Hodieda Al Jawf Al Mahra Al Mahweet Amran Dhamar Hadramout Halja Ibb Laheg Mareb Rayma Sa'ada Sana'a city Shabwa Soqatra Taiz Abyan Addaleh Aden Al Hadieda Al Jawf Al Hadieda Al Jawf Al Mahra Al Mahra Al Mahra Al Mahra Al Mahra Hadramout Halja Ibb	475 471 471 575 500 481 575 500 481 500 474 445 479 460 435 463 499 495 475 468 575 485 Current Month 220 200 200 200 200 201 220 220 220 220	430 475 531 500 430 500 495 475 444 475 460 441 444 503 488 475 475 470 556 500 I M 220 200 200 200 201 243 300 258 215 202 210 215 202	430 461 474 498 430 489 481 481 481 483 461 475 488 Previou 3 M 220 220 200 195 300 250 200 200 255 200 200 220 200 255 200 201 255 200 201 201 200 201 255 200 201 200 201 200 201 200 201 200 201 200 201 200 201 200 201 200 201 200 201 200 201 200 200	430 469 441 477 400 478 478 478 478 478 478 478 478 479 479 479 471 479 471 479 479 479 479 479 479 479 479 479 479	341 341 341 341 341 341 341 341 341 341	(+/- 5%)		6 M 6 M 6 M 6 M 6 M 6 M 6 M 6 M 6 M 6 M	(+/-10%) Pre-Crisis A A A A A A A A A A A A A	Commodity	Aden Al Baidha Al Hodieda Al Jawf Al Mahra Al Mahra Al Mahra Al Mahra Al Mahweet Amran Dhamar Hadramout Hajja ibb Laheg Mareb Rayma Sa'ada Sana'a City Shabwa Soqatra Taiz Governorate Abyan Addaleh Aden Al Hadieda Al Jawf Al Mahra Al Mahra Al Mahra Al Mahra Hadramout Hajja ibb	265 290 290 270 280 275 328 280 300 300 300 300 300 300 318 318 318 Current Month 400 225 238 225 300 280 280 300 225 300 300 300 300 300 300 300 300 300 30	280 288 288 350 290 285 290 275 325 300 285 300 280 330 280 310 330 I M 250 200 263 300 275 163 300 288 200 238	280 270 290 320 270 283 283 285 280 290 300 300 300 300 280 343 295 350 360 370 288 288 200 288 295 300 300 300 300 300 300 300 300 300 30	258 265 265 270 310 295 300 208 300 208 310 295 310 295 310 290 300 355 270 300 255 300 257 300 257 300 257 300 257 300 257 300 258 300 255 270 250 250 288 225	214 214 214 214 214 214 214 214 214 214	(+/- 5%) I M	Direction (+/-10%) 3 M P P P P P P P P P P P P P P P P P P	6 M P P P P P P P P P P P P P P P P P P	e (+/-10%) Pre-Crisis
Commodity	Aden Al Baidha Al Hodieda Al Jawf Al Mahra Al Mahweet Amran Dhamar Hadramout Hajja Iibb Laheg Mareb Rayma Sa'ada Sana'a city Shabwa Soqatta Taiz Governorate Abyan Addaleh Aden Al Baidha Al Hodieda Al Jawf Al Mahweet Amran Dhamar Hadramout Hajja Iibb Laheg Mareb Rayma	475 471 471 575 500 431 500 500 474 445 479 460 435 463 499 495 475 485 Current Month 220 200 200 285 300 220 220 220 220 220 220 270 200 200 2	M 150 200	430 461 474 498 430 489 481 481 481 483 466 439 461 475 488 Previou 3 M 220 220 200 195 195 200 225 200 225 200 225 200 227 200 225 200 225 200 225 200 225 200 225 200 225 200 225 200 227 200 228	430 469 441 477 400 478 425 425 438 449 434 431 456 470 465 470 200 185 200 193 198 2215 180 2200 200 200 200 200 200 200 200 200	341 341	(+/- 5%)	(*/-10%) 3 M	6 M P P P P P P P P P P P P P P P P P P	(e) (+/-10%) Pre-Crisis	Commodity	Aden Al Baidha Al Hodieda Al Jawf Al Mahre Al Mahre Al Mahre Al Mahre Al Mahre Hadramout Hajja libb Laheg Mareb Rayma Sa'ada Sana'a Sana'a Sana'a Sana'a Soqatra Taiz Governorate Abyan Addaleh Adden Al Baidha Al Hodieda Al Jawf Al Mahrea Al Mahrea Al Mahrea Al Mahrea Hadramout Hajja libb Laheg Mareb Rayma	265 290 290 270 280 280 280 300 250 300 350 300 280 350 300 280 350 300 280 350 300 280 350 300 280 350 300 280 350 300 280 350 300 280 350 300 280 350 300 280 350 300 280 350 300 280 350 300 280 350 300 300 300 300 300 300	280 288 290 290 275 325 273 300 295 300 300 300 300 280 310 330 1 M 250 263 300 275 163 300 238 288 200 150 288 300 300	280 270 290 320 277 283 388 280 290 300 300 300 300 300 300 300 300 300 3	258 265 265 270 310 295 268 335 270 268 350 275 270 268 350 275 270 268 350 275 270 268 350 275 270 268 350 275 275 275 275 275 275 275 275 275 275	214 214 214 214 214 214 214 214 214 214	(+/- 5%) I M	Direction (+/-10%) 3 M P P P P P P P P P P P P P P P P P P	6 M P P P P P P P P P P P P P P P P P P	e (+/-10%) Pre-Crisis a a a a b a c c c c c c c c c c c c
Commodity	Aden Al Baidha Al Hodieda Al Jawf Al Mahra Al Mahweet Amran Dhamar Hadramout Hajja Ibb Laheg Mareb Rayma Sa'ada Sana'a city Shabwa Soqatra Taiz Abyan Addaleh Aden Al Jawf Al Hodieda Al Jawf Al Mahra Al Hodieda Al Jawf Al Mahra Al Mahra Al Mahra Al Mahra Hadramout Hajja Ibb Laheg Mareb Rayma Sada	475 471 471 575 500 431 500 500 474 445 479 460 435 463 499 495 475 468 575 485 Current Month 220 200 200 202 204 220 220 220 220 220	430 475 531 500 430 500 495 475 444 475 460 441 444 503 488 475 475 470 556 500 I M 220 200 200 200 201 243 300 258 215 202 210 215 202	430 461 474 498 489 481 481 481 481 483 466 439 461 475 489 476 495 489 476 495 200 200 200 200 200 200 200	430 469 461 475 400 475 425 428 438 449 431 441 470 429 453 421 463 471 458 459 459 459 459 459 459 459 459 459 459	341 341 341 341 341 341 341 341 341 341	(+/- 5%)		6 M P P P P P P P P P P P P P P P P P P	(e) (1/-10%) Pre-Crisis A A A A A A A A A A A A A	Commodity	Aden Al Baidha Al Hodieda Al Jawf Al Mahra Al Mahra Al Mahra Al Mahra Al Mahweet Amran Dhamar Hadramout Hajja ibb Laheg Mareb Rayma Sa'ada Sana'a city Shabwa Soqatra Taiz Governorate Abyan Addaleh Aden Al Hadieda Al Jawf Al Mahra Al Hodieda Al Jawf Al Mahra Al Mahra Hadramout Hajja ibb Laheg Mareb Rayma Sa'ada	265 290 290 270 280 280 280 300 280 300 300 280 300 280 318 318 318 Current Month 400 225 328 225 300 188 238 200 266 275 288 300 286 213	280 288 288 350 290 285 290 275 325 300 295 300 280 300 280 310 330 280 325 310 330 280 200 263 300 275 163 300 238 288 200 238 288 200 238 238 288 200 275	280 270 290 320 270 320 273 283 285 280 290 300 300 300 300 288 288 200 288 200 288 200 238 350 300 300 300 300 300 300 300 375	258 265 265 270 310 295 300 208 300 208 310 295 310 295 310 290 300 355 270 300 255 300 255 300 255 300 255 300 255 300 255 300 255 270 258 300 255 288 300	214 214 214 214 214 214 214 214 214 214	(+/- 5%) I M	Direction (+/-10%) 3 M P P P P P P P P P P P P P P P P P P	6 M 6 M 6 M 6 M 6 M 6 M 6 M 6 M 6 M 6 M	e e (+/-10%) Pre-Crisis
Commodity	Aden Al Baidha Al Hoideda Al Jawf Al Mahra Al Mahweet Amran Dhamar Hadramout Hajja Ibb Sa'ada Sana'a Sana'a city Shabwa Soqatra Taiz Abyan Addaleh Aden Al Hodieda Al Jawf Al Hodieda Al Jawf Al Mahra Al Hodieda Al Jawf Al Mahra Al Hadramout Hajja Ibb Laheg Mareb Rayma Soqatra Taiz	475 471 471 575 500 481 500 500 474 445 479 460 433 463 499 495 475 485 Current Month 220 200 200 285 300 270 220 220 220 220 220 220 220 220 2	M 220 200 243 215 220 215 200	430 461 474 498 489 481 481 481 483 500 466 439 461 475 489 476 495 495 400 200 200 200 200 200 200 200 200 200	430 469 475 400 475 425 425 458 449 438 449 441 470 470 472 475 458 458 470 470 471 471 471 471 471 471 471 471 471 471	341 341 341 341 341 341 341 341 341 341	(+/-5%)		6 M P P P P P P P P P P P P P P P P P P	e (+/-10%) Pre-Crisis Pre-Pre-Pre-Pre-Pre-Pre-Pre-Pre-Pre-Pre-	Commodity	Aden Al Baidha Al Hodieda Al Jawf Al Mahra Hadramout Hajja libb Laheg Mareb Rayma Sa'ada Sana'a Sana'a city Shabwa Soqatra Taiz Governorate Abyan Addaleh Aden Al Hadieda Al Hodieda Al Jawf Al Mahra Al Mahweet Amran Dhamar Hadramout Hajja libb Laheg Mareb Rayma Sa'ada Sana'a	265 290 290 270 280 275 328 280 300 300 300 300 300 300 300 300 300 3	280 288 350 290 285 320 290 275 325 300 300 300 300 280 325 310 330 280 280 275 163 300 288 200 238 200 238 200 238 200 238 200 238 200 238 200 275 288 200 275 200	280 270 290 320 270 283 283 285 280 290 300 265 300 300 280 343 295 350 300 288 200 238 325 250 300 250 250 300 300 250 300 300 250 300 300 250 300 300 300 300 300 300 300 300 300 3	258 255 270 300 300 355 270 355 270 255 275 350 225 255 313 300 200 255 250 250	214 214 214 214 214 214 214 214 214 214	(+/- 5%) I M	Circction (+/-10%) 3 M P P P P P P P P P P P P P P P P P P	6 M P P P P P P P P P P P P P P P P P P	e (+/-10%) Pre-Crisis h h h h h h h h h h h h h h h h h
Commodity	Aden Al Baidha Al Hodieda Al Jawf Al Mahra Al Mahweet Amran Dhamar Hadramout Hajja Ibb Laheg Mareb Rayma Sa'ada Sana'a city Shabwa Soqatra Taiz Abyan Addaleh Aden Al Jawf Al Hodieda Al Jawf Al Mahra Al Hodieda Al Jawf Al Mahra Al Mahra Al Mahra Al Mahra Hadramout Hajja Ibb Laheg Mareb Rayma Sada	475 471 471 575 500 431 500 500 474 445 479 460 435 463 499 495 475 468 575 485 Current Month 220 200 200 202 204 220 220 220 220 220	M 150 200	430 461 474 498 489 481 481 481 481 483 466 439 461 475 489 476 495 489 476 495 200 200 200 200 200 200 200	430 469 461 475 400 475 425 428 438 449 431 441 470 429 465 470 429 465 458 470 470 488 491 491 491 491 491 491 491 491 491 491	341 341 341 341 341 341 341 341 341 341	(+/- 5%)		6 M P P P P P P P P P P P P P P P P P P	(e) (1/-10%) Pre-Crisis A A A A A A A A A A A A A	Commodity	Aden Al Baidha Al Hodieda Al Jawf Al Mahra Al Mahra Al Mahra Al Mahra Al Mahweet Amran Dhamar Hadramout Hajja ibb Laheg Mareb Rayma Sa'ada Sana'a city Shabwa Soqatra Taiz Governorate Abyan Addaleh Aden Al Hadieda Al Jawf Al Mahra Al Hodieda Al Jawf Al Mahra Al Mahra Hadramout Hajja ibb Laheg Mareb Rayma Sa'ada	265 290 290 270 280 280 280 300 280 300 300 280 300 280 318 318 318 Current Month 400 225 328 225 300 188 238 200 206 225 175 288 300 206 213	280 288 288 350 290 285 290 275 325 300 295 300 280 300 280 310 330 280 325 310 330 280 200 263 300 275 163 300 238 288 200 238 288 200 238 238 288 200 275	280 270 290 320 270 320 273 283 285 280 290 300 300 300 300 288 288 200 288 200 288 200 238 350 300 300 300 300 300 300 300 375	258 265 265 270 310 295 300 208 300 208 310 295 310 295 310 290 300 355 270 300 255 300 255 300 255 300 255 300 255 300 255 300 255 270 258 300 255 288 300	214 214 214 214 214 214 214 214 214 214	(+/- 5%) I M	Direction (+/-10%) 3 M P P P P P P P P P P P P P P P P P P	6 M P P P P P P P P P P P P P P P P P P	e e (+/-10%) Pre-Crisis
Commodity	Aden Al Baidha Al Hodieda Al Jawf Al Mahra Al Mahweet Amran Dhamar Hadramout Hajja Ibb Laheg Mareb Rayma Sa'ada Sana'a city Shabwa Addaleh Al Hodieda Al Jawf Al Hadramout Al Jawf Al Hadramout Hajja Ibb Laheg Mareb Rayma Sa'ada Sana'a city Shabwa Soqatra Taiz	475 471 575 500 481 575 500 481 500 474 445 479 460 435 463 499 495 475 468 575 485 Current Month 220 200 200 200 200 200 200 200 200 20	430 475 531 500 430 500 495 475 444 475 460 441 444 503 488 475 470 200 200 200 201 258 215 202 215 200 200 200 200 200 201 215 202 210 200 200 200 200 200 200 200 200	430 461 474 498 430 489 481 481 481 483 461 475 488 476 495 483 475 488 Previou 3 M 220 200 195 300 250 200 197 200 200 200 200 200 200 200 200 200 20	430 469 471 400 475 400 475 475 475 475 476 477 477 477 477 477 477 477 477 477	341 341 341 341 341 341 341 341 341 341	(+/- 5%) I M	(+/-10%) 3 M	6 M P P P P P P P P P P P P P P P P P P	(+/-10%) Pre-Crisis A A A A A A A A A A A A A	Commodity	Aden Al Baidha Al Hodieda Al Jawf Al Mahra Al Mahweet Amran Dhamar Hadramout Hajja libb Laheg Mareb Rayma Sa'ada Sana'a Covernorate Abyan Addaleh Aden Al Baidha Al Hodieda Al Jawf Al Mahra Al Hodieda Al Jawf Al Mahra Al Mahra Al Mahra Al Mahra Al Mahra Al Hodieda Al Jawf Al Mahra Al Mahra Al Hodieda Al Jawf Al Mahra Al Hodieda Al Jawf Al Mahra Al Hodieda Al Jawf Al Mahra	265 290 290 270 280 275 328 280 300 300 300 300 300 318 318 318 Current Month 400 225 238 225 300 280 300 288 300 288 300 288 300 288 300 288 300 206 225 175	280 288 350 290 290 275 325 273 300 300 300 300 300 280 325 310 330 250 263 300 275 163 300 238 288 200 238 200 238 200 225	280 270 290 320 270 320 277 283 388 280 290 300 300 300 300 300 300 300 280 280 325 350 300 225 169 300 225 169 300 238 350 300 375 300 300 300 300	258 265 265 270 310 255 270 300 200 263 300 200 263 300 200 263 300 200 263 300 200 265 275 275 250 250 255 250 255 255 255 255 255 25	214 214 214 214 214 214 214 214 214 214	(+/- 5%) I M		6 M P P P P P P P P P P P P P P P P P P	e (+/-10%) Pre-Crisis
Commodity	Aden Al Baidha Al Hodieda Al Jawf Al Mahra Al Mahweet Amran Dhamar Hadramout Hajja Ibb Laheg Mareb Rayma Sa'ada Sana'a city Shabwa Soqatta Taiz Governorate Abyan Addaleh Aden Al Hodieda Al Jawf Al Hodieda Al Jawf Al Mahweet Amran Dhamar Hadramout Hajja Ibb Laheg Mareb Rayma Sa'ada Sana'a city Shabwa Soqatta Taiz	475 471 471 575 500 431 500 500 500 474 445 479 460 435 463 499 495 475 468 446 573 485 Current Month 220 200 200 285 300 270 220 220 220 220 220 220 220 220 2	M 1 M 220 200 243 300 255 215 200 200 220 250 250 250 255	430 461 474 498 489 481 481 481 481 481 483 476 495 489 476 495 488 Previous 3 M 220 220 200 195 195 200 200 225 220 235 215 200 200 200 200 200 200 200 200 200 20	430 4490 4411 475 400 475 425 425 428 438 449 4415 455 456 6 M 200 188 199 199 199 199 199 199 199 199 199	341 341	(+/- 5%) I M	(*/-10%) 3 M	6 M P P P P P P P P P P P P P P P P P P	(e) (+/-10%) Pre-Crisis	Commodity	Aden Al Baidha Al Hodieda Al Jawf Al Mahra Al Mahweet Amran Dhamar Hadramout Hajja libb Cayada Sana'a Sana'a city Shabwa Soqatra Taiz Governorate Al Mahweet Amran Dhamar Addaleh Aden Al Baidha Al Hodieda Al Jawf Al Mahweet Amran Dhamar Hadramout Hajja libb Chamar Hadramout Hajja libb Sa'ada Sana'a Sana'a Sana'a Sana'a Sana'a Sana'a Sana'a Sana'a	265 290 290 270 280 275 328 280 300 300 300 300 300 318 318 318 Current Month 400 225 238 225 300 280 280 300 280 300 280 318 318 318	280 288 288 350 290 275 325 273 300 295 300 300 300 280 330 300 280 330 275 300 255 310 330 275 300 263 300 275 300 288 288 200 238 200 238 200 238 288 200 225 288	280 270 290 320 277 283 388 280 290 300 300 300 300 300 301 302 303 303 303 303 303 303 303 303 303	258 265 265 270 310 295 268 335 270 260 200 275 288 225 275 270 275 275 275 288 275 275 275 275 288 225 275 275 275 275 275 288 225 275 275 275 275 275 288 225 275 275 275 275 275 275 275 275 275	214 214 214 214 214 214 214 214 214 214	(+/- 5%) I M		6 M P P P P P P P P P P P P P P P P P P	e (+/-10%) Pre-Crisis