

YEMEN Market Watch Report

Highlights

- The Yemeni Riyal further weakened in August 2018, and continued to drop sharply in September losing nearly 180% of its pre-crisis purchasing power.
- In-country food stocks are estimated at 1.4 million MT as of mid-August 2018. Wheat stock cover the national may requirement for about three months, rice for two months while vegetable oil may last within a month. Fuel commodities (petrol diesel) are not widely available. Al Hudaydah suffers the most from scarcity of commodities in the markets due to the intensification of fighting.
- Retail prices of food commodities increased by 4-7% in August 2018 compared with those in July, and 46%-116% higher than in precrisis period. National average fuel prices rose by about 3-7% from July 2018. Moreover, prices of fuel commodities were 64%-143% higher in August 2018 than those recorded during the pre-crisis period.
- The average cost of the monthly minimum food basket in August 2018 gone up by 6.5% from July, and 79% higher than in pre-crisis period.
- The Alert for Price Spikes (ALPS) indicators for all basic food items and the cost of food basket remained at their crisis levels in August 2018.

Contacts

Stephen AndersonCountry Director
stephen.anderson@wfp.org

WFP Yemen CO VAM Team Vulnerability Analysis and Mapping (VAM) Unit Yemen.vam@wfp.org

Macroeconomic Situation

As the war further escalated and intensified within and around the port city of Al Hudaydah, availability and access dimensions of food security have deteriorated in many parts of Yemen, particularly in the conflict areas of Hudaydah Governorate. Markets in conflict villages were either not fully functional or had completely stopped working. Active conflicts and airstrikes also intensified in several frontlines in Sa'ada, Taizz, Al Jawf, Hajja, Mareb, and Sana'a governorates. The ongoing widespread war has not only resulted in massive displacements, disruption of livelihoods and destruction of basic infrastructure, but also pushed the economy and essential social services (health, WASH and education) to the state of collapsing.

The alarmingly fast depreciation of the Yemeni Riyals (YER) against US Dollar (USD) during the past few months has further deteriorated the socio-economic and humanitarian situation in the country. The national average exchange rate in August 2018 was about 550YER/USD, which dropped by 10.5% compared to July (497YER/USD) and was 155% lower than the pre-crisis rate.

During the first two weeks of September 2018, the national average exchange rate reached as high as 600YER/USD, and lost about 180% of its value before the crisis. During the month of reporting, governorates such as Taiz, Abyan, Ad Dale, and Lahj have had worse exchange rates than the national average (Chart 1). Weekly trends can be found in Annex 2.

Chart 1: Average exchange rate (YER/USD) in August 2018 and previous months



Food and Fuel Supply and Availability

As of mid-August 2018, the quantity of in-country available stock of food commodities was approximately estimated at around 1.4 million MT (including about 110,000MT expected arrivals): 705,000MT of wheat (grain/flour); 71,000MT of rice; about 400,000MT of pulses; 70,600MT of sugar, 10,470MT of vegetable oil, over 140,000MT of other food items. The in-country stock of wheat commodities as of August 2018 was sufficient to cover the national requirement for about three months, the quantity of rice was sufficient for a little over two months and that of sugar for around four months. However, the estimated amount of vegetable oil was sufficient for one month only. As a result of the sufficient level of imports, most of the essential food items are abundantly available in all governorates except in Al Hodieda where basic commodities are scarcely available due to the ongoing widespread intensified conflict which has disrupted the markets and movements of traders and commodities. The depreciation in Yemeni riyal has resulted in increase in food prices and thus reducing purchasing power of people and hence limiting their access to food.

Regarding the supply of fuel, most recent information indicate that a total of about 255,300MT of fuel commodities is currently available in the country (as of mid-August 2018). Given the fact that some unverified information estimated the monthly national fuel requirement at about 533,000MT, the in-country available quantity of fuel commodities covers approximately 48% of the national monthly needs. Because of the severe shortage of fuel commodities, availability in local markets is overwhelmingly scarce across most of the governorates (Table 1). During the first two weeks of September 2018, the scarcity of fuel and long queues were observed in most fuel stations across several parts of the country including the capital, Sana'a City.

Table 1: Availability of basic commodities during current month (August 2018) and previous months

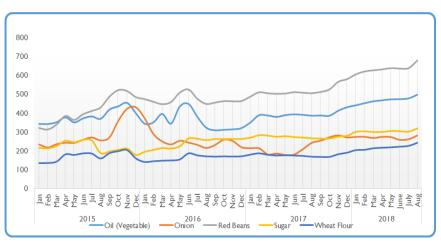
Current Month										3 Months Ago																
Commodity / Govenorate	Wheat Flour	Oil (Vegetable)	Onion	Red Beans	Sugar	Cooking Gas	Diesel	Petrol	Commodity / Govenorate	Wheat Flour	Oil (Vegetable)	Onion	Red Beans	Sugar	Cooking Gas	Diesel	Petrol	Commodity / Govenorate	Wheat Flour	Oil (Vegetable)	Onion	Red Beans	Sugar	Cooking Gas	Diesel	Petrol
Abyan	AV	ΑV	AV	AV	ΑV	AV	WAD	WAD	Abyan	AV	AV	AV	AV	AV	AV	AV	AV	Abyan	AV	AV	AV	ΑV	ΑV	AV	WAD	AV
Addaleh	AV	AV	AV	AV	AV	AV	SAV	SAV	Addaleh	AV	AV	AV	AV	AV	AV	AV	AV	Addaleh	AV	AV	AV	AV	AV	AV	AV	ΑV
Aden	AV	AV	AV	ΑV	AV	AV	SAV	SAV	Aden	AV	AV	AV	AV	ΑV	AV	SAV	SAV	Aden	AV	AV	ΑV	AV	ΑV	WAD	SAV	SAV
Al Baidha	AV	AV	AV	ΑV	AV	AV	SAV	SAV	Al Baidha	AV	ΑV	AV	AV	ΑV	AV	AV	AV	Al Baidha	AV	AV	ΑV	AV	AV	ΑV	ΑV	ΑV
Al Hodieda	SAV	SAV	WAD	SAV	SAV	SAV	SAV	SAV	Al Hodieda	WAD	WAD	WAD	WAD	WAD	SAV	SAV	SAV	Al Hodieda	AV	AV	ΑV	AV	ΑV	SAV	SAV	SAV
Al Jawf	AV	AV	ΑV	ΑV	AV	AV	AV	AV	Al Jawf	AV	AV	AV	AV	AV	AV	AV	AV	Al Jawf	AV	AV	AV	AV	ΑV	SAV	AV	ΑV
Al Mahra	AV	AV	AV	ΑV	AV	AV	AV	AV	Al Mahra	AV	AV	AV	AV	ΑV	AV	ΑV	AV	Al Mahra	AV	AV	ΑV	AV	AV	ΑV	AV	AV
Al Mahweet	AV	AV	AV	ΑV	AV	SAV	SAV	SAV	Al Mahweet	AV	AV	AV	AV	ΑV	SAV	SAV	SAV	Al Mahweet	AV	AV	ΑV	AV	ΑV	SAV	SAV	SAV
Amran	AV	AV	AV	AV	AV	SAV	SAV	SAV	Amran	AV	AV	AV	AV	AV	SAV	SAV	SAV	Amran	AV	AV	AV	AV	ΑV	SAV	SAV	SAV
Dhamar	AV	AV	AV	AV	AV	SAV	SAV	SAV	Dhamar	AV	AV	AV	AV	AV	SAV	SAV	SAV	Dhamar	AV	AV	AV	ΑV	ΑV	SAV	SAV	SAV
Hadramout	AV	AV	AV	AV	AV	AV	SAV	SAV	Hadramout	AV	AV	AV	AV	AV	AV	SAV	SAV	Hadramout	AV	AV	AV	AV	AV	AV	WAD	WAI
Hajja	AV	AV	AV	AV	AV	SAV	SAV	SAV	Hajja	AV	AV	AV	AV	AV	SAV	SAV	SAV	Hajja	AV	AV	AV	AV	ΑV	SAV	SAV	SAV
lbb	AV	AV	AV	AV	AV	SAV	SAV	SAV	Ibb	AV	AV	AV	AV	AV	SAV	SAV	SAV	Ibb	AV	AV	AV	AV	ΑV	SAV	SAV	SAV
Laheg	AV	AV	AV	AV	AV	AV	WAD	WAD	Laheg	AV	AV	AV	AV	AV	AV	AV	AV	Laheg	AV	AV	AV	AV	ΑV	SAV	AV	ΑV
Mareb	AV	AV	AV	AV	AV	AV	AV	AV	Mareb	AV	AV	AV	AV	AV	AV	AV	AV	Mareb	AV	AV	AV	AV	AV	ΑV	WAD	AV
Rayma	AV	AV	AV	AV	AV	SAV	SAV	SAV	Rayma	AV	AV	AV	AV	AV	SAV	SAV	SAV	Rayma	AV	AV	AV	AV	ΑV	SAV	SAV	SAV
Sa'ada	AV	AV	AV	ΑV	AV	SAV	SAV	SAV	Sa'ada	AV	AV	AV	AV	ΑV	SAV	SAV	SAV	Sa'ada	AV	AV	AV	AV	ΑV	SAV	SAV	SAV
Sana'a	AV	AV	AV	ΑV	AV	SAV	SAV	SAV	Sana'a	AV	AV	AV	AV	ΑV	SAV	SAV	SAV	Sana'a	AV	AV	ΑV	AV	ΑV	SAV	SAV	SAV
Sana'a city	AV	AV	AV	AV	AV	SAV	SAV	SAV	Sana'a city	AV	AV	AV	AV	AV	SAV	SAV	SAV	Sana'a city	AV	AV	AV	AV	ΑV	SAV	SAV	SAV
Shabwa	AV	AV	AV	ΑV	AV	SAV	SAV	SAV	Shabwa	AV	AV	AV	AV	ΑV	SAV	SAV	SAV	Shabwa	AV	AV	ΑV	AV	ΑV	WAD	SAV	SAV
Soqatra	AV	AV	AV	NA	ΑV	SAV	SAV	SAV	Soqatra	WAD	WAD	WAD	NA	WAD	SAV	SAV	SAV	Soqatra	SAV	SAV	SAV	SAV	SAV	SAV	SAV	SAV
Taiz	AV	AV	AV	ΑV	AV	SAV	SAV	SAV	Taiz	AV	AV	AV	ΑV	ΑV	SAV	SAV	SAV	Taiz	AV	AV	ΑV	AV	AV	SAV	SAV	SAV
AV	Availal	ble							AV	Availa	ble							AV	Availab	le						
WAD	Widely	/ Avail	able						WAD	Widel	y Availa	ıble						WAD	Widely	Availal	ble					
SAV	Sparse	rly Av	ailable						SAV	Sparse	erly Ava	ilable						SAV	Sparser	ly Avai	lable					
MNA	Mostly	Not A	vailable						MNA	Mostly	Not A	vailable						MNA	Mostly I	Not Av	ailable					
NA	Not A	vailable	e						NA	Not A	vailable	,						NA	Not Ava	ailable						

Retail Prices of Food Commodities and Cost of Minimum Food Basket

In spite of the fact that most of the essential food commodities are reportedly available in local markets during the month of August 2018, prices increased from previous months, and they are still much more than those recorded before the pre-crisis and those reported during the red sea port closure period in November/December 2017.



Chart 2: Price Trend of Main Food Commodities (YER/Unit

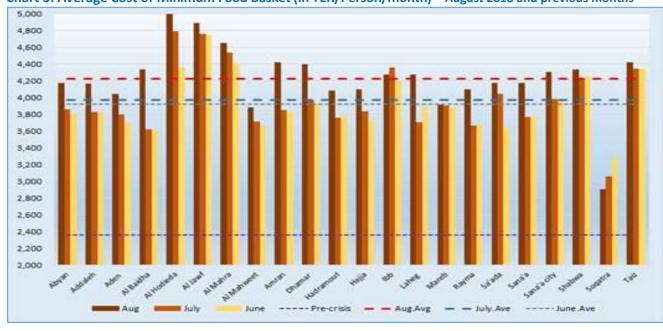


In August 2018, the national average retail prices of wheat flour, sugar, vegetable oil, and red beans were 77%, 49%, 46%, and 116%, respectively, higher than in pre-crisis period. Compared with July 2018, the average prices of wheat flour, sugar, red beans, and vegetable oil significantly increased in August 2018 by 7%, 6%, 7% and 4%, respectively (Chart 2). The high and increasing prices of food commodities was largely due to several

reasons that reportedly include increased transportation costs due to shortages and high prices of fuel; movement restrictions and insecurity associated with the ongoing conflicts and airstrikes that resulted in disintegration of markets; double taxation in Sana'a; lack of foreign currency in banks and heavy reliance of importers on parallel foreign exchange markets; rapid deterioration of the Yemeni Riyals against foreign currencies; lack of credits for traders and dysfunctionality of banking systems; and rapidly depreciation of the Yemeni Riyal. Most governorates greatly affected by the recently escalated conflicts/airstrikes, particularly in Hodieda, continued to suffer from soaring prices of basic commodities. More geographical details are presented in Annexes 1, 2, 3, and 4.

As a result of significant rise in the prices of basic food commodities, the national average monthly per capita cost of minimum food basket gone up by 6.5% between July and August (increased from 3,972 YER in July to 4,229 YER in August 2018). The cost of the minimum food basket in August was 79% higher than in the pre-crisis period. The cost of minimum food basket significantly exceeded the national average in Al Hodieda, Al Jawf, Al Mahra, Taiz, Amran, Sana'a City, Shabwa, and Dhamar governorates, suggesting that markets in those governorates became more disintegrated than the previous months due to increasingly difficult in the movements of traders and essential goods mainly caused by insecurity and high transportation costs (Chart 3). Poor households within the most affected governorates, whose livelihoods and incomes have seriously diminished by the ongoing conflicts, are expected to suffer the most from the increasing cost of living.

Chart 3: Average Cost of Minimum Food Basket (in YER/Person/month) – August 2018 and previous months

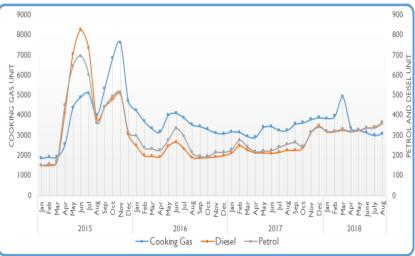




Retail Prices of Fuel

During the month of August 2018, availability of fuel commodities have deteriorated in most parts of the country. Consequently, prices of all types of food commodities noticeably increased. Compared with the previous month, in August 2018, the national average prices of cooking gas, diesel and petrol rose by 3.3%, 6.4%, and 7.2%, respectively. Moreover, compared to the pre-crisis period, the national average prices of cooking gas, petrol, and diesel in August 2018 were 64%, 129%, and 143%, respectively, higher than in pre-crisis period (Chart 4).

Chart 4: Price Trend of Fuel (YER/Unit)

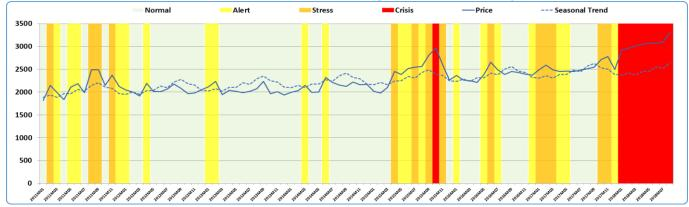


Following the ongoing scarcity of fuel commodities across most of the governorates, prices of fuel continued to steadily rise in almost all the governorates, particularly those with escalated and intensified conflicts and airstrikes such as Hodieda, Sa'ada, Hajja, and Sana'a as well as other neighboring areas are suffering from highest prices (Annexes 2, 3, and 4 contain more details).

Alert for Price Spikes (ALPS)

The Alert for Price Spikes (ALPS) indicator developed for each of the basic food commodities in Yemen using historical market data on the monthly national averages from January 2011 to August 2018. The results of the ALPS analysis reflect the changes in the prices and availability of essential food commodities as well as the cost of the minimum food basket. According to the results of the analysis for the month of August 2018, the ALPS indicators for all the basic food commodities (wheat flour, vegetable oil, red beans, and sugar) continued to be on crisis level since January 2018. As a result of continued deterioration on those indicators coupled with the rapidly rising prices of food commodities in the past few months, the ALPS indicator for the monthly cost of the minimum food basket persistently maintained its crisis level since the beginning of 2018 (Chart 5).





 $For \ methodological \ notes \ related \ to \ the \ ALPS, \ please \ refer \ our \ previous \ reports.$

Due to the multi-dimensional impacts of high/rising prices of basic commodities and lack/diminishing of income sources coupled with the rapidly deteriorating purchasing power of Yemeni Riyals and exhaustion of coping strategies, millions of Yemenis who have been struggling to sustain their needs may likely fall down to seek external assistance, while those living on humanitarian assistance may like to face famine without humanitarian aid.



Annex 1: Graphs on weekly trends of prices of selected basic food commodities

Chart 6: Retail prices of wheat flour (YER/Kg) by governorates, 1st week of Oct. 2017 - 2nd week of Sept. 2018

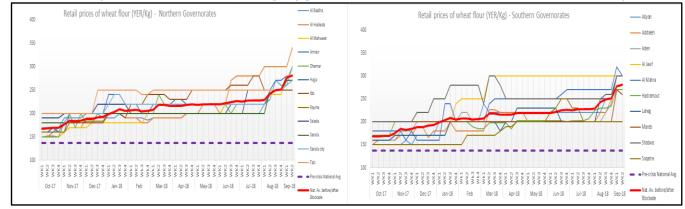


Chart 7: Retail prices of red beans (YER/Kg) by governorates, 1st week of Oct. 2017 – 2nd week of Sept. 2018

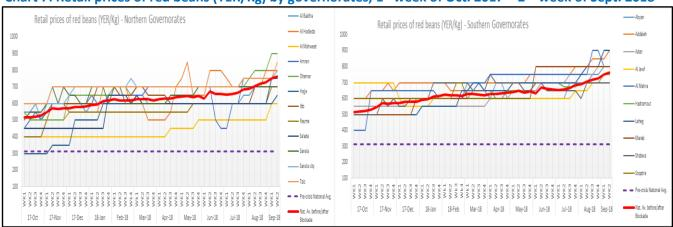


Chart 8: Retail prices of veg. oil (YER/L) by governorates, 1st week of Oct. 2017 – 2nd week of September 2018

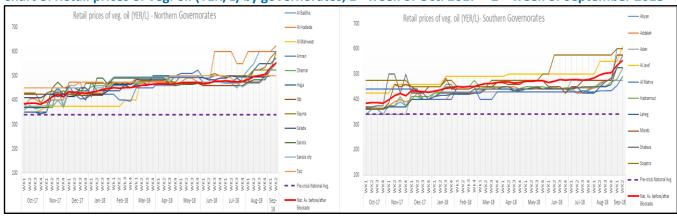


Chart 9: Retail prices of sugar (YER/Kg) by governorates, 1st week of Oct. 2017 – 2nd week of September 2018

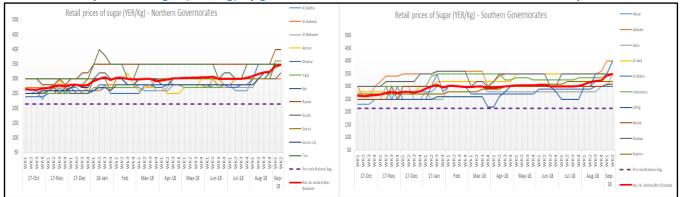




Chart 10: Retail prices of cooking gas (YER/18Kg) by governorates, 1st week of Oct. 2017 – 2nd week of Sept. 2018

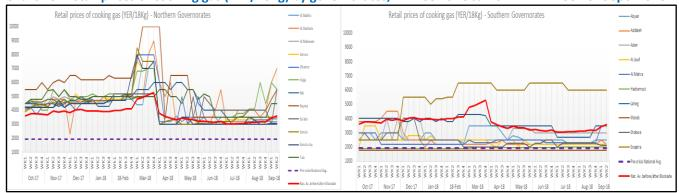


Chart 11: Retail prices of diesel (YER/L) by governorates, 1st week of Oct. 2017 – 2nd week of September 2018

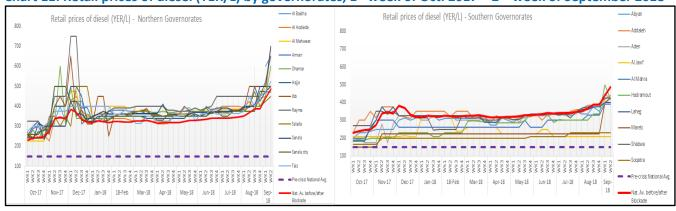


Chart 12: Retail prices of petrol (YER/L) by governorates, 1st week of Oct. 2017 – 2nd week of September 2018

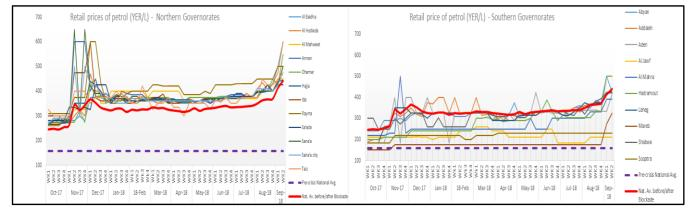
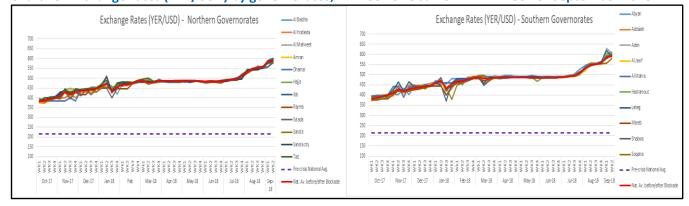


Chart 13: Exchange rates (YER/USD) by governorates, 1st week of Oct. 2017 – 2nd week of September 2018





Annex 3: Average retail prices of basic commodities by governorate – August 2018 (current month) and previous months

			P	revio	ous Pe	riod		Directio	n of Chan	ge				Pre	viou	ıs Pe	eriod		Directio	n of Chang	ge
Governorate	Commodity	Current Month	I M	3 M	6 M	Pre-Crisis	(+/- 5%)	(+/-10%)	(+/-10%)	(+/-10%)	Governorate	Commodity	Current Month	1 M 3	м	5 М	Pre-Crisis	(+/- 5%)	(+/-10%)	(+/-10%)	(+/-10%)
	Cooking Gas	2313	2375	2625	2438	1925		ıllı	-	命		Cooking Gas	4675	3650 30	00 5	200	1925	P	· P	4	r P
	Diesel	349	-	314	310	150		r r	ŵ	r r		Diesel	429	383 35		350	150	P	r r	P	P
_	Oil (Vegetable) Onion	465 375		440 250	426 288	341 217	-	-	-	r r	_	Oil (Vegetable) Onion	525 275	479 50 225 30		449 300	341 217	•		₽	P P
Abyan	Petrol	365		319	314	158		<u>ዋ</u>	e e	中中	Hajja	Petrol	398	383 36	_	363	158	-	-	-	•
₹	Red Beans	725		600	600	313	ŵ	·	·	r r		Red Beans Sugar	600 295	280 27		500 270	313 214		-	-	n n
	Sugar Wheat Flour	310 235		300 220	300 200	137		-	•	帝		Wheat Flour	240	220 20		200	137	-	•	•	♠
	Food Basket		3907			2383		r r	nr nr	nr nr		Food Basket	4128	3853 36	68 3	614	2383		ŵ	ŵ	ŵ
												Cooking Gas	3200	3125 53	76 6	000	1925		4	ılı	r r
	Cooking Gas Diesel	2200 371	2200 Z	315	343	1925 150		<u> </u>	-	命		Diesel	471			358	150	·	4	· ·	· · ·
	Oil (Vegetable)	465		440	425	341		-	-	r r		Oil (Vegetable)	481			470	341	-	-	-	P
ae	Onion Petrol	238 370		200 320	200 343	217 158	_	<u>⊕</u>	P	-	991	Onion Petrol	225 405	175 16 374 36	_	275 358	217 158	<u>•</u>	命		•
Addaleh	Red Beans	825		713	663	313		· · · · · · · · · · · · · · · · · · ·	•	· · · · · · · · · · · · · · · · · · ·		Red Beans	675	600 60	00 (663	313	ŵ	ŵ		ŵ
1	Sugar	353	-	350	360	214		-	-	ŵ		Sugar Wheat Flour	305 250	300 30 270 25		280	214 137	-	-	□	中中
	Wheat Flour Food Basket	220 4187	200 3848	200 3779	180 3481	137 2383	•	<u>ዋ</u>	r r	命		Food Basket	4293	4368 41			2383		-		•
												I									
	Cooking Gas Diesel	3000 380	3000 3 334	3300 318	2500 313	1925 150		-	•	ŵ		Cooking Gas Diesel	2900 368	2700 35 339 32		325	1925 150		⊕ ⊕	- U	n n
	Oil (Vegetable)	475		430	430	341	P	<u>ዋ</u>	P P	e e		Oil (Vegetable)	446	435 44	13 4	42 I	341	-	-	-	·
ទួ	Onion	288		225	238	217	P	r r	· ·	P	Laheg	Onion Petrol	288 373	288 22 328 3	_	238 325	217 158	•	中	争	r r
Aden	Petrol Red Beans	339 763		345 650	325 550	158 313		<u> </u>	•	中中	Lat	Red Beans	788			575	313	· · · · · · · · · · · · · · · · · · ·	n n	- Pr	n n
	Sugar	285	-	280	300	214		-	-	r r		Sugar	325			260	214	ŵ	-	•	•
	Wheat Flour Food Basket	218 4065	200 3815	200	210	137 2383				r r		Wheat Flour Food Basket	238 4299	200 23 3733 40		200 536	137 2383	命		中中	P P
	I OOU DASKET	4065	3015	,038	3031	2363		f	fr	咿											
	Cooking Gas		3000 3			1925	-	₩.	9	r r	1	Cooking Gas Diesel	1750 225	1750 17 225 22	_	750 225	1925 150	-	-	-	
	Oil (Vegetable)	244 569		359 475	360 458	150 341	ф Ф	Ф	4	帝	1	Oil (Vegetable)	475	463 47	75 4	443	341		-	-	P P
gh	Onion	263	225	300	288	217	Tr Pr	÷	-	P	eb.	Onion	325			300	217		-	_	•
Al Baidha	Petrol Red Beans	404 688		359 600	364 600	158 313		4	e e	P	Mareb	Petrol Red Beans	175 800	175 17 800 60		175 600	158 313		•	•	r r
₹	Sugar	338		280	270	214	中中	e e	P P	帝	1 -	Sugar	300	300 30	00 3	300	214	-	-	-	r r
	Wheat Flour	245		200	189	137	帝	ŵ	•	ŵ	1	Wheat Flour Food Basket	200 3941	200 20 3925 36		618	137 2383		-		r r
	Food Basket	4366	3643	3645	3503	2383	牵	Ŷ	Ŷ	帝		. SSS DESACE	2241	J. 20 30	داء	-10	2503				T
	Cooking Gas		3500			1925		P	-	P		Cooking Gas	4000	3525 50			1925	帝	•	•	•
_ra	Oil (Vegetable)	411 600		350 483	338 473	150 341		e e	e e	帝	1	Oil (Vegetable)	450 521	450 38 499 50	_	390 475	150 341		<u>•</u>	<u>•</u>	re re
Al Hodieda	Onion	300		250	275	217		- T	-	r r	na	Onion	300	300 32	25 3	300	217	_	-	-	ŵ
<u> </u>	Petrol	421	-	368	374	158	帝	帝	ŵ	r r	Rayma	Petrol Red Beans	450 600	430 39 600 57		400 550	158 313		•	•	r r
 	Red Beans Sugar	725 300		725 280	675 280	313 214	0 0	-	-	P P	L L	Sugar	350	350 35		350	214	-	-	-	n n
	Wheat Flour	300	285	215	185	137	0	牵	ŵ	æ		Wheat Flour	238	200 20		200	137	· P	•	•	r r
	Food Basket	5034	4826	3985	3585	2383		r r	· ·	牵		Food Basket	4121	3695 36	64 3	599	2383	帝	·	P	帝
	Cooking Gas	2200	2200 2	2300	2500	1925	-	-	-	r r		Cooking Gas	4000	4000 35			1925	-	Ŷ	4	P
	Diesel	210		225	283	150	0	-	4	ŵ		Oil (Vegetable)	413 495	373 36 495 49		358 465	150 341	P	•	命	r r
7	Oil (Vegetable) Onion	538 150		500 150	490 188	341 217		-	•	业	명	Onion	200			338	217	-	4	4	₽
Al Jawf	Petrol	204	185	210	233	158	· P	-	-	r r	Sa'ada	Petrol	405	380 36		361	158	-	Ŷ	ŵ	r r
₹	Red Beans Sugar	675 350		600 350	600 320	313 214	P	<u>♠</u>	<u> </u>	Pr	OS .	Red Beans Sugar	600 300	600 60 300 30		638 290	313 214	-	-	-	n n
	Wheat Flour	300		300	250	137		-	•	n n		Wheat Flour	250	238 20		200	137	-	₽	帝	P
	Food Basket	4893	4770	4746	4195	2383	_	-	•	ŵ		Food Basket	4195	4063 36	76 3	697	2383	-	P	帝	P
	Cooking Gas	2300	2300 2	2500	2200	1925	-	-	_	r r		Cooking Gas	3500	3350 30	25 4	900	1925		•	4	命
	Diesel	323	300	270	260	150	0	牵	ŵ	ŵ		Oil (Vegetable)	425 483	375 35 475 46		360 490	150 341	P	P	n	n n
2	Oil (Vegetable) Onion	434 375	\rightarrow	430 313	450 250	341 217	•	<u> </u>		帝	_e	Onion	300	300 27		275	217	-			P P
Mahra	Petrol	323		263	250	158	- Tr	<u>~~</u>	4	n n	Sana'a	Petrol	400	375 36		370	158	-	·	-	·
₹	Red Beans	825 295		750 270	600 300	313 214	•	<u>+</u>	•	r r	S	Red Beans Sugar	700 300	700 66 300 30	00 3	650 300	313 214				n n
	Sugar Wheat Flour	270		250	200	137		-	•	企		Wheat Flour	238	200 20	00 2	200	137	Ŷ	·	· Pr	P
	Food Basket	4689	4567	4346	3619	2383	0	-	÷	ŵ		Food Basket	4205	3795 37	29 3	736	2383	P	•	· P	P
	Cooking Gas	3200	3200	3000	5000	1925		-	-	帝		Cooking Gas	3000	3000 32			1925	-	-	4	ŵ
ـ ـ	Diesel	409	385	363	388	150	-	P	-	P		Diesel	400 475	363 35 468 49		350 495	150 341	Ŷ	命	ŵ	₽
ée	Oil (Vegetable) Onion	500 263		500 300	388	341 217		•	- P	帝	city	Oil (Vegetable) Onion	275			495 250	217	•		•	P P
ahv	Petrol	393	370	363	394	158	-	-	-	ŵ	Sana'a city	Petrol	408	374 36		368	158	-	牵	Ŷ	P
Al Mahweet	Red Beans Sugar	500 293		463 300	400 300	313 214		-	<u>•</u>	帝	San	Red Beans Sugar	750 305			713 290	313 214		-	-	e e
•	Wheat Flour	235	220	200	185	137	-	•	P	P	1	Wheat Flour	243	220 22	20 2	220	137	· P	· P	· P	P
	Food Basket	3903	3730	3482	3113	2383	0	P	P	P		Food Basket	4320	4005 40	22[4	υ38	2383	_			•
	Cooking Gas	3325	3300	3075	4850	1925		-		牵		Cooking Gas	2250	2188 21			1925		-		帝
	Diesel	413	385	350	379	150	-	₽	-	P	1	Diesel Oil (Vegetable)	381 464			269 429	150 341	P	4	•	r r
⊊	Oil (Vegetable) Onion	500 250		313	405 250	341 217		•	₽	P P	٧a	Onion	275			250	217	-	-	•	P P
Amran	Petrol	400	383	363	380	158	-	ŵ	-	ŵ	Shabwa	Petrol	364	330 3	18	276	158	·	·	P	•
Ā	Red Beans Sugar	750 305		700 278	650 300	313 214	•		P	命	ς	Red Beans Sugar	675 350			700 360	313 214		-		re re
	Wheat Flour	253	220	220	210	137	•	n n	·	中		Wheat Flour	255	250 25	50 2	280	137	_	-	_	•
	Food Basket	4450	3877	4044	3750	2383	P	P	P	帝		Food Basket	4351	4241 42	75 4	618	2383		-		牵
	Cooking Gas	3225	3000 4	4125	5000	1925	-	•	•	帝		Cooking Gas	6000	6250 61	25 6	000	1925	-	-	-	帝
	Diesel	394	375	375	355	150			ŵ	命		Diesel	230	220 20)3 2	200	150	-	· P	· P	•
늍	Oil (Vegetable) Onion	516 250				341 217	•	•	<u> </u>	r r	2	Oil (Vegetable) Onion	575 500	575 48 500 50		450 500	341 217	-	n	P	re re
Dhamar	Petrol	406	375	375	361	158	- PP		n n	TP TP	Soqatra	Petrol	230	230 23	30 2	210	158	0		-	P
占	Red Beans	788		700	688	313	r r	₽	•	ŵ	S	Red Beans	0 320			650	313		4	- U	4
	Sugar Wheat Flour	338 243		280 220	250	137	r r	<u> </u>	命	中中	1	Sugar Wheat Flour	200	215 20		280 165	214 137	-		n n	⊕
	Food Basket		3985			2383	r r	r r	r r	命		Food Basket	2936	3096 34			2383	-	4	4	•
	Cooking Gas	2000	1988	1950	1900	1925	_	-				Cooking Gas	3500	3500 50	75 0	onn	1925	_	4	- U	r P
	Diesel	318	301	300	230	150	_	-	·	ŵ	1	Diesel	419	364 36	54 3	369	150	·	n n	n n	P P
ont	Oil (Vegetable)	454		450	456	341		-	-	ŵ	1	Oil (Vegetable)	500	485 50	00 4	475	341	-	-	-	· P
ашс	Onion Petrol	250 320		$\overline{}$	238	217 158	n	<u> </u>		· · · · · · · · · · · · · · · · · · ·	Taiz	Onion Petrol	250 419	225 22 369 34		263 374	217 158	e e	· 中	•	n n
Hadramout	Red Beans	700	681	650	600	313	-	-	n n	P	I ⊢	Red Beans	750	713 70	00 7	700	313	-	-	-	•
ΙÏ	Sugar Wheat Flour	335 230	-	333 203	350 194	214 137	1			P	1	Sugar Wheat Flour	350 250	318 35 250 25		325 245	214 137	•	-	0 0	r r
	Food Basket		3773			2383	P	⊕	命	- 中		Food Basket	4439	4355 43			2383				- 中

Annex 4: Average retail prices by commodity during current month (August 2018) and previous months

		Current		Previous					of Change				Current		Previou	s Period			Direction	of Chang	е
Commodity	Governorate	Month	I M	3 M	6 M	Pre-Crisis	(+/- 5%)				Commodity	Governorate	Month	I M	3 M	6 M	Pre-Crisis				
							I M	3 M	6 M	Pre-Crisis								I M	3 M	6 M	Pre-Crisis
	Abyan	2313	2375	2625	2438	1925		-	-	•		Abyan	349	339	314	310	150		•	P	· ·
	Addaleh Aden	2200 3000	2200 3000	2200 3300	2200 2500	1925 1925			₽	P		Addaleh Aden	371 380	344 334	315 318	343 313	150 150	- 中	•		e e
	Al Baidha	3000	3000	3350	4800	1925		4	4	Tr Tr		Al Baidha	244	375	359	360	150	4	4	- Tr	n n
	Al Hodieda	3750	3500	3000	5125	1925	P	P	9	•	1	Al Hodieda	411	400	350	338	150		•	P	P
	Al Jawf	2200	2200	2300	2500	1925		-	4	•		Al Jawf	210	210	225	283	150	-	-	- U	P
	Al Mahra	2300	2300	2500	2200	1925		-	-	P		Al Mahra	323	300	270	260	150	P	r	P	P
10	Al Mahweet	3200	3200	3000	5000	1925		-	•	•		Al Mahweet	409	385	363	388	150	P	n	-	P
Cooking Gas	Amran	3325 3225	3300 3000	3075 4125	4850 5000	1925 1925	-	-		•		Amran	413 394	385	350 375	379 355	150	n n	Ŷ	-	P
p0	Dhamar Hadramout	2000	1988	1950	1900	1925	<u>•</u>	-	-	₽	l e	Dhamar Hadramout	394	375 301	300	230	150 150	中	0	中中	P
Ë	Hajja	4675	3650	3000	5200	1925	P	•	•	•	Diesel	Hajja	429	383	351	350	150	n n	•	r r	P P
l ŏ	Ibb	3200	3125	5375	5000	1925		4	4	n n		Ibb	471	378	376	358	150	P	•	· P	P
ပိ	Laheg	2900	2700	3500	4050	1925	e	4	•	·		Laheg	368	339	324	325	150	P	n	P	P
	Mareb	1750	1750	1750	1750	1925	-	0	0			Mareb	225	225	225	225	150	-	_	-	P
	Rayma	4000	3525	5000	6300	1925	P	4	9	Ŷ		Rayma	450	450	380	390	150	-	•	P	P
	Sa'ada	4000	4000	3500	5200	1925		•	-	•		Sa'ada	413	373	364	358	150	P	•	P	•
	Sana'a Sana'a city	3500 3000	3350 3000	3025 3250	4900 5150	1925 1925		<u> </u>	- 0	P		Sana'a	425	375	358	360	150	n n	r r	· ·	P
	Shabwa	2250	2188	2188	2375	1925			-	n n		Sana'a city Shabwa	400 381	363 333	353 318	350 269	150 150	P P	₽ ₽	- 中	n n
	Soqatra	6000	6250	6125	6000	1925		-	-	•		Soqatra	230	220	203	200	150	- Tr	n n	n n	n n
	Taiz	3500	3500	5075	5000	1925	-	4	•	·		Taiz	419	364	364	369	150	P	•	·	·
				Busidan	s Period			Direction	of Chang						Busilen	s Period			Direction	of Chang	
Commodity	Governorate	Current						(+/-10%)			Commodity	Governorate	Current						(+/-10%)		
		Month	I M	3 M	6 M	Pre-Crisis	I M	3 M		Pre-Crisis			Month	I M	3 M	6 M	Pre-Crisis	I M	3 M		Pre-Crisis
	Abyan	365	345	319	314	158	·	P	f	•		Abyan	725	650	600	600	313	P	•	· Pr	·
	Addaleh	370	340	320	343	158	·	兪	0	•	1	Addaleh	825	763	713	663	313	n n	•	······································	n n
	Aden Al Baidha	339 404	330 375	345 359	325 364	158 158	•	•	n n	₽	1	Aden Al Baidha	763 688	725 613	650 600	550 600	313 313	- 中	₽	- 中	n n
1	Al Hodieda	421	380	368	374	158	T T	· P	TP TP	T P	1	Al Hodieda	725	713	725	675	313	Fig.	#	Fight	- 中
1	Al Jawf	204	185	210	233	158	•	-	4	•	1	Al Jawf	675	613	600	600	313	r r	Ŷ	· ·	P
1	Al Mahweet	323 393	300 370	263 363	250 394	158	Ŷ.	n n	₽	•	1	Al Mahwoot	825	750 500	750	600	313	P	•	n n	n n
	Al Mahweet Amran	393 400	370	363 363	394	158 158	<u>•</u>	•	-	₽		Al Mahweet Amran	500 750	500 600	463 700	650	313 313		0 0	n n	n n
_	Dhamar	406	375	375	361	158	•	-	P	- T	Red Beans	Dhamar	788	700	700	688	313	Tr Pr	•	Tr Pr	T P
Petrol	Hadramout	320	308	304	240	158	-	-	r r	•	Be	Hadramout	700	681	650	600	313	-	-	ŵ	P
Pe	Hajja Ibb	398 405	383 374	364 365	363 358	158 158		•	n n	<u> </u>	p	Hajja Ibb	600 675	600 600	600	600 663	313 313				n n
	Laheg	373	328	315	325	158	n n	· ·	n n	n n	×	Laheg	788	700	700	575	313	P P	₽	•	n n
	Mareb	175	175	175	175	158	-	-	0	•		Mareb	800	800	600	600	313	-	•	ŵ	r
	Rayma	450	430	395	400	158	-	•	r r	•		Rayma	600	600	575	550	313	-		-	•
	Sa'ada Sana'a	405 400	380 375	361 363	361 370	158 158	<u>₽</u>	P P	<u> </u>	• •		Sa'ada Sana'a	600 700	600 700	600 663	638 650	313 313	-	-	-	n n
	Sana'a city	408	374	363	368	158	· P	P	·	n n		Sana'a city	750	713	700	713	313	r r	-	-	n n
	Shabwa	364	330	318	276	158	n	P	P	•		Shabwa	675	650	675	700	313	-	_	-	P
	Soqatra Taiz	230 419	230 369	230 348	210 374	158 158	•	<u> </u>	<u> </u>	₽		Soqatra Taiz	750	713	450	650	313 313	^	4	4	9
	Taiz	417	305	340	574	130						Talz	750	/13	700	700	313	P			P
		Current		Previou	s Period		_	Direction					Current		Previou	s Period			Direction		
Commodity	Governorate	:									Commodity	Governorate						(+/- 5%)	(+/-10%)	(+/-10%)	(+/-10%)
			I IM	3 M	6 M	Pre-Crisis	(+/- 5%)			(+/-10%)	,	Governorace	Month	I M	3 M	6 M	Pre-Crisis				
		Month	I M	3 M	6 M	Pre-Crisis	I M	3 M	6 M	Pre-Crisis	,		Month	I M	3 M	6 M	Pre-Crisis	I M	3 M		Pre-Crisis
	Abyan	465	433	440	426	341	I M	3 M	6 M	Pre-Crisis		Abyan	Month 310	1 M 300	3 M	6 M 300	214	I M	3 M	6 M	Pre-Crisis
	Addaleh	465 465	433 434		426 425	341 341	I M 帝	3 M	6 M	Pre-Crisis		Abyan Addaleh	Month	300 350	300 350	300 360	214 214	I M	3 M	6 M	Pre-Crisis
		465	433	440	426	341	I M	3 M	6 M	Pre-Crisis		Abyan Addaleh Aden	Month				214	I M	3 M	6 M	Pre-Crisis
	Addaleh Aden Al Baidha Al Hodieda	465 465 475 569	433 434 475 471 575	440 440 430 475 483	426 425 430 458 473	341 341 341 341 341	I M	3 M	6 M	Pre-Crisis	,	Abyan Addaleh	310 353 285	300 350 280	300 350 280	300 360 300	214 214 214	I M	3 M	6 M	Pre-Crisis
	Addaleh Aden Al Baidha Al Hodieda Al Jawf	465 465 475 569 600 538	433 434 475 471 575 500	440 440 430 475	426 425 430 458 473 490	341 341 341 341 341 341	1 M	3 M	6 M	Pre-Crisis	,	Abyan Addaleh Aden Al Baidha Al Hodleda Al Jawf	310 353 285 338 300 350	300 350 280 265 290 350	300 350 280 280 280 280	300 360 300 270 280 320	214 214 214 214 214 214 214	I M	3 M	6 M	Pre-Crisis
	Addaleh Aden Al Baidha Al Hodieda Al Jawf Al Mahra	465 465 475 569 600 538 434	433 434 475 471 576 500 431	440 440 430 475 483 500 430	426 425 430 458 473	341 341 341 341 341 341 341	1 M	3 M	6 M	Pre-Crisis		Abyan Addaleh Aden Al Baidha Al Hodieda Al Jawf Al Mahra	310 353 285 338 300 350 295	300 350 280 265 290 350 290	300 350 280 280 280 280 350 270	300 360 300 270 280 320 300	214 214 214 214 214 214 214 214	I M	3 M	6 M	Pre-Crisis
(e)	Addaleh Aden Al Baidha Al Hodleda Al Jawf Al Mahra Al Mahweet	465 465 475 569 600 538 434 500	433 434 475 471 575 500 431 500	440 440 430 475 483	426 425 430 458 473 490 450 388	341 341 341 341 341 341 341 341	1 M	3 M	6 M	Pre-Crisis A A A A A A A		Abyan Addaleh Aden Al Baidha Al Hodieda Al Jawf Al Mahra Al Mahweet	310 353 285 338 300 350 295 293	300 350 280 265 290 350 290 270	300 350 280 280 280 280 350 270 300	300 360 300 270 280 320 300 300	214 214 214 214 214 214 214 214 214	I M	3 M	6 M	Pre-Crisis
able)	Addaleh Aden Al Baidha Al Hodieda Al Jawf Al Mahra	465 465 475 569 600 538 434	433 434 475 471 576 500 431	440 440 430 475 483 500 430	426 425 430 458 473 490	341 341 341 341 341 341 341	1 M	3 M	6 M	Pre-Crisis		Abyan Addaleh Aden Al Baidha Al Hodieda Al Jawf Al Mahra	310 353 285 338 300 350 295	300 350 280 265 290 350 290	300 350 280 280 280 280 350 270	300 360 300 270 280 320 300	214 214 214 214 214 214 214 214	I M	3 M	6 M	Pre-Crisis
getable)	Addaleh Aden Al Baidha Al Hodieda Al Jawf Al Mahra Al Mahra Al Mahweet Amran Dhamar Hadramout	465 465 475 569 600 538 434 500 500 516 454	433 434 475 471 575 500 431 500 500 474 445	440 440 430 475 483 500 430 500 514 474 450	426 425 430 458 473 490 450 388 405 460 456	341 341 341 341 341 341 341 341 341 341	1 M	3 M	6 M	Pre-Crisis R R R R R R R R R R R R R R R R R	gar	Abyan Addaleh Aden Al Baidha Al Hodieda Al Jawf Al Mahra Al Mahweet	310 353 285 338 300 350 295 293 305	300 350 280 265 290 350 290 270 280	300 350 280 280 280 350 270 300 278	300 360 300 270 280 320 300 300	214 214 214 214 214 214 214 214 214 214	I M	3 M	6 M	Pre-Crisis
/egetable)	Addaleh Aden Al Baidha Al Hodieda Al Jawf Al Mahra Al Mahweet Amran Dhamar Hadramout Hajja	465 465 475 569 600 538 434 500 500 516 454	433 434 475 471 575 500 431 500 500 474 445	440 440 430 475 483 500 430 500 514 474 450	426 425 430 458 473 490 450 388 405 460 456	341 341 341 341 341 341 341 341 341 341	1 M	3 M	6 M	Pre-Crisis A A A A A A A A A A A A A A A A A	gar	Abyan Addaleh Aden Al Baidha Al Hodieda Al Jawf Al Mahra Al Mahweet Amran Dhamar Hadramout Hajja	310 353 285 338 300 350 295 295 305 338 335 295	300 350 280 265 290 350 290 270 280 275 328 280	300 350 280 280 280 350 270 300 278 280 333 270	300 360 300 270 280 320 300 300 300 250 350 270	214 214 214 214 214 214 214 214 214 214		3 M	6 M	Pre-Crisis
l (Vegetable)	Addaleh Aden Al Baidha Al Hodleda Al Jawf Al Mahra Al Mahweet Amran Dhamar Hadramout Hajja Ibb	465 465 475 569 600 538 434 500 500 516 454 525	433 434 475 471 575 500 431 500 500 474 445 479	440 440 430 475 483 500 500 514 474 450 500 470	426 425 430 458 473 490 450 388 405 460 456 449	341 341 341 341 341 341 341 341 341 341	1 M	3 M	6 M	Pre-Crisis R R R R R R R R R R R R R R R R R		Abyan Addaleh Aden Al Baidha Al Hodieda Al Jawf Al Mahra Al Mahreet Amran Dhamar Hadramout Hajja Ibb	Month 310 353 285 338 300 350 295 295 305 338 335 295 305	300 350 280 265 290 350 290 270 280 275 328	300 350 280 280 280 350 270 300 278 280 333 270 300	300 360 300 270 280 320 300 300 300 250 350 270 280	214 214 214 214 214 214 214 214 214 214	I M	3 M	6 M	Pre-Crisis R R R R R R R R R R R R R R R R R
Oil (Vegetable)	Addaleh Aden Al Baidha Al Hodieda Al Jawf Al Mahra Al Mahweet Amran Dhamar Hadramout Hajja	465 465 475 569 600 538 434 500 500 516 454	433 434 475 471 575 500 431 500 500 474 445	440 440 430 475 483 500 430 500 514 474 450	426 425 430 458 473 490 450 388 405 460 456	341 341 341 341 341 341 341 341 341 341	1 M	3 M	6 M	Pre-Crisis	gar	Abyan Addaleh Aden Al Baidha Al Hodieda Al Jawf Al Mahra Al Mahra Al Mahweet Amran Dhamar Hadramout Haijia libb Laheg	Month 310 353 285 338 330 350 295 293 305 338 335 295 305 325	300 350 280 265 290 350 270 280 275 328 280 300 250	300 350 280 280 280 350 270 300 278 280 333 270 300 300	300 360 300 270 280 320 300 300 300 250 350 270 280 260	214 214 214 214 214 214 214 214 214 214	M	3 M	6 M	Pre-Crisis R R R R R R R R R R R R R R R R R
Oil (Vegetable)	Addaleh Aden Al Baidha Al Hodieda Al Jawf Al Mahra Al Mahweet Amran Dhamar Hadramout Hajja libb Laheg	465 465 475 569 600 538 434 500 500 516 454 525 481	433 434 475 471 575 500 431 500 500 474 445 479 460 435	440 440 430 475 483 500 514 474 450 500 470 443	426 425 430 458 473 490 450 388 405 460 456 449 470	341 341 341 341 341 341 341 341 341 341	1 M	3 M	6 M	Pre-Crisis R R R R R R R R R R R R R R R R R	gar	Abyan Addaleh Aden Al Baidha Al Hodieda Al Jawf Al Mahra Al Mahreet Amran Dhamar Hadramout Hajja Ibb	Month 310 353 285 338 300 350 295 295 305 338 335 295 305	300 350 280 265 290 350 290 270 280 275 328 280	300 350 280 280 280 350 270 300 278 280 333 270 300	300 360 300 270 280 320 300 300 300 250 350 270 280	214 214 214 214 214 214 214 214 214 214	M	3 M	6 M	Pre-Crisis n n n n n n n n n n n n n n n n n
Oil (Vegetable)	Addaleh Aden Al Baidha Al Hodieda Al Jawf Al Mahra Al Mahrea Al Mahweet Amran Dhamar Hadramout Haljja libb Laheg Mareb Rayma Sa'ada	465 465 475 569 600 538 434 500 500 516 454 446 475 521	433 434 475 471 575 500 431 500 500 474 445 479 460 435 463 499	440 440 430 475 483 500 430 500 514 474 450 500 470 443 475 500 493	426 425 430 458 473 490 450 388 405 460 456 449 470 421 443 475 465	341 341 341 341 341 341 341 341	1 M	3 M	6 M	Pre-Crisis	gar	Abyan Addaleh Aden Al Baidha Al Hodieda Al Jawf Al Mahra Al Mahweet Amran Dhamar Hadramout Hajja libb Laheg Mareb	Month 310 353 285 338 300 295 293 305 338 335 295 305 305 325 300	300 350 280 265 290 350 270 280 275 328 280 300 250	300 350 280 280 280 350 270 300 278 280 333 270 300 300	300 360 300 270 280 320 300 300 300 250 350 270 280 260 300	214 214 214 214 214 214 214 214 214 214	1 M	3 M	6 M	Pre-Crisis R R R R R R R R R R R R R R R R R
Oil (Vegetable)	Addaleh Aden Al Baidha Al Hodieda Al Jawf Al Mahra Al Mahra Al Mahra Al Mahra Hadramout Hadramout Hajja lbb Laheg Mareb Rayma Sa'ada Sana'a	465 465 475 569 538 434 500 516 454 525 481 446 475 521 483	433 434 475 471 575 500 500 474 445 460 435 463 499 495	440 440 430 475 483 500 514 474 450 470 443 475 500 470 443 475 493 466	426 425 430 458 473 490 450 388 405 460 456 449 470 421 443	341 341 341 341 341 341 341 341	I M	3 M	6 M	Pre-Crisis	gar	Abyan Addaleh Aden Al Baidha Al Isaidha Al Jawf Al Mahra Al Mahweet Amran Dhamar Hadjan Ibb Mareb Rayma Sa'ada Sana'a	Month 310 353 285 388 300 350 295 305 338 335 293 305 338 335 293 305 325 300 300	300 350 280 265 290 350 270 280 275 328 280 300 250 300 300 300	300 350 280 280 280 350 270 300 278 280 350 278 280 300 300 300 300 300 300	300 360 300 270 280 320 300 300 300 250 270 280 260 300 350 270 280 260 300 300 300 300 300 300 300 3	214 214 214 214 214 214 214 214 214 214	1 M	3 M	6 M	Pre-Crisis n n n n n n n n n n n n n n n n n
Oil (Vegetable)	Addaleh Aden Al Baidha Al Hodieda Al Jawf Al Mahweet Amran Dhamar Hadramout Hajja libb Laheg Mareb Rayma Sa'ada Sana'a Sana'a Sana'a	465 465 475 569 600 538 434 500 500 516 454 525 481 446 475 521 495 483 475	433 434 475 471 575 500 500 474 445 479 460 435 463 499 495 475 468	440 440 430 475 483 500 514 474 450 500 470 443 475 500 470 443 475 500 470 493	426 425 430 458 473 490 450 388 405 460 456 449 470 421 443 475 465 490	341 341 341 341 341 341 341 341	i M	3 M	6 M	Pre-Crisis Pre-Crisis	gar	Abyan Addaleh Aden Al Baidha Al Hodieda Al Jawf Al Mahra Al Mahweet Amran Dhamar Hadramout Hadja Iibb Laheg Rayma Sa'ada Sana'a city	Month 310 353 285 338 300 350 295 293 305 338 305 335 295 305 335 305 300 350 300 300	300 350 280 265 290 350 290 270 280 275 328 280 300 250 300 350 300	300 350 280 280 280 350 270 300 278 280 333 270 300 300 300 300 300	300 360 360 270 280 320 300 300 250 350 270 280 260 300 350 290	214 214 214 214 214 214 214 214 214 214	M	3 M	6 M	Pre-Crisis R R R R R R R R R R R R R R R R R
Oil (Vegetable)	Addaleh Aden Al Baidha Al Hodieda Al Jawf Al Mahra Al Mahra Al Mahra Al Mahra Hadramout Hadramout Hajja lbb Laheg Mareb Rayma Sa'ada Sana'a	465 465 475 569 538 434 500 516 454 525 481 446 475 521 483	433 434 475 471 575 500 500 474 445 460 435 463 499 495	440 440 430 475 483 500 514 474 450 470 443 475 500 470 443 475 493 466	426 425 430 458 473 490 450 388 405 460 456 449 470 421 443 475 465	341 341 341 341 341 341 341 341	I M	3 M	6 M	Pre-Crisis	gar	Abyan Addaleh Addaleh Aden Al Baidha Al Hodieda Al Jawf Al Mahra Al Mahra Al Mahra Dhamar Hadramout Hajja libb Laheg Mareb Rayma Sa'ada Sana'a city Shabwa	Month 310 353 285 338 300 295 293 350 305 338 335 305 338 335 305 305 305 325 300 300 300 300 305 350	300 350 280 265 290 270 280 275 328 280 300 350 300 350 300 350 350	300 350 280 280 280 350 270 300 278 280 333 270 300 300 300 300 300 350 300 350 350	300 360 300 270 280 320 300 300 300 250 270 280 260 300 350 270 280 260 300 300 300 300 300 300 300 3	214 214 214 214 214 214 214 214 214 214	1 M	3 M	6 M	Pre-Crisis Pre-Crisis Pre-Crisis Pre-Crisis Pre-Pre-Pre-Pre-Pre-Pre-Pre-Pre-Pre-Pre-
Oil (Vegetable)	Addaleh Aden Al Baidha Al Hodieda Al Jawf Al Mahweet Al Mahweet Amran Dhamar Hadramout Hajja ibb Laheg Mareb Rayma Sa'ada Sana'a city Shabwa	465 465 475 569 500 538 434 500 516 454 525 481 446 476 475 521 495 483 475 464	433 434 475 471 575 500 500 474 445 479 460 435 463 499 495 475 468	440 440 430 475 483 500 500 514 474 450 500 470 443 475 500 479 493 465 495	426 425 430 458 473 490 450 450 460 456 449 470 421 443 475 465 490	341 341 341 341 341 341 341 341	1 M	3 M	6 M	Pre-Crisis	gar	Abyan Addaleh Aden Al Baidha Al Hodieda Al Jawf Al Mahra Al Mahweet Amran Dhamar Hadramout Hadja Iibb Laheg Rayma Sa'ada Sana'a city	Month 310 353 285 338 300 350 295 293 305 338 305 335 295 305 335 305 300 350 300 300	300 350 280 265 290 350 270 280 275 328 280 300 250 300 300 300	300 350 280 280 280 350 270 300 278 280 350 278 280 300 300 300 300 300 300	300 360 300 270 280 320 300 300 300 250 350 270 280 260 300 350 290 300	214 214 214 214 214 214 214 214 214 214	M	3 M	6 M	Pre-Crisis n n n n n n n n n n n n n n n n n
Oil (Vegetable)	Addaleh Aden Aden Al Baidha Al Hodieda Al Jawf Al Mahra Al Mahra Al Mahra Hadramout Hajja libb Laheg Mareb Rayma Sa'ada Sana'a city Shabwa Soqatra	465 465 475 569 600 538 434 500 516 454 525 481 446 475 521 495 483 475 464 575	433 434 475 471 579 500 431 500 500 474 445 479 460 435 463 499 495 475 468 446	440 440 430 475 483 500 514 474 450 500 470 443 479 443 493 466 495 443 481 500	426 425 430 458 473 490 450 388 405 460 456 449 470 421 443 475 465 490 495 429 450 475	341 341 341 341 341 341 341 341	1 M	3 M	6 M	Pre-Crisis	gar	Abyan Addaleh Aden Al Baidha Al Hodieda Al Jawf Al Mahra Al Mahweet Amran Dhamar Hadjan Ibb Laheg Mareb Rayma Sa'ada Sana'a city Sahabwa Soqatra	Month 310 353 383 300 295 293 305 295 293 305 338 335 295 300 300 300 300 300 350 320	300 350 280 265 290 270 280 270 280 275 328 280 300 250 300 300 300 300 300 300 318	300 350 280 280 280 270 300 278 280 333 270 300 300 300 300 300 300 300 3	300 360 300 270 280 300 300 300 300 250 350 260 300 270 280 260 300 300 270 280 260 300 300 300 300 300 300 300 3	214 214 214 214 214 214 214 214 214 214	1 M	3 M	6 M	Pre-Crisis
Oil (Ve	Addaleh Aden Al Baidha Al Hodieda Al Jawf Al Mahra Al Mahra Al Mahra Al Mahra Hadramout Hajja Ibb Laheg Mareb Rayma Sa'ada Sana'a Sana'a city Shabwa Soqatra Taiz	465 465 475 569 600 538 434 500 500 516 454 525 481 446 475 521 483 475 521 575 500	433 434 475 471 579 500 431 500 500 474 445 479 460 435 463 499 495 475 468 446	440 440 430 475 483 500 514 474 450 500 470 443 479 443 493 466 495 443 481 500	426 425 430 458 473 490 450 450 456 449 470 421 443 475 465 490 499 450	341 341 341 341 341 341 341 341	1 M	3 M	6 M	Pre-Crisis	Sugar	Abyan Addaleh Aden Al Baidha Al Jawf Al Mahweet Al Mahweet Amran Dhamar Hadramout Hajja libb Laheg Mareb Rayma Sa'ada Sana'a city Shabwa Shagwa Taiz	Month 310 353 383 300 295 338 300 295 293 305 305 338 335 295 300 305 350 300 300 305 350 300 350 35	300 350 280 265 290 270 280 270 280 275 328 280 300 250 300 300 300 300 300 300 318	300 350 280 280 280 270 300 278 280 333 270 300 300 300 300 300 300 300 3	300 360 300 270 280 300 300 300 300 250 350 260 300 260 300 260 300 280 280 280 280 280 280 280 2	214 214 214 214 214 214 214 214 214 214	1 M	3 M	6 M	Pre-Crisis
Oil (Ve	Addaleh Aden Aden Al Baidha Al Hodieda Al Jawf Al Mahra Al Mahra Al Mahra Hadramout Hajja libb Laheg Mareb Rayma Sa'ada Sana'a city Shabwa Soqatra	465 465 475 569 600 538 434 500 500 516 454 525 481 446 475 521 483 475 521 575 500	433 434 475 471 579 500 431 500 500 474 445 479 460 435 463 499 495 475 468 446	440 440 430 475 483 500 514 474 450 500 470 443 479 443 493 466 495 443 481 500	426 425 430 458 473 490 450 388 405 460 456 449 470 421 443 475 465 490 495 429 450 475	341 341 341 341 341 341 341 341	1 M	3 M	6 M	Pre-Crisis	Sugar	Abyan Addaleh Aden Al Baidha Al Hodieda Al Jawf Al Mahra Al Mahweet Amran Dhamar Hadjan Ibb Laheg Mareb Rayma Sa'ada Sana'a city Sahabwa Soqatra	Month 310 353 383 300 295 338 300 295 293 305 305 338 335 295 300 305 350 300 300 305 350 300 350 35	300 350 280 265 290 270 280 270 280 275 328 280 300 250 300 300 300 300 300 300 318	300 350 280 280 280 270 300 278 280 333 270 300 300 300 300 300 300 300 3	300 360 300 270 280 300 300 300 300 250 350 260 300 270 280 260 300 300 270 280 260 300 300 300 300 300 300 300 3	214 214 214 214 214 214 214 214 214 214	1 M	3 M	6 M	Pre-Crisis
Oil (Ve	Addaleh Aden Al Baidha Al Hodieda Al Jawf Al Mahweet Al Mahweet Amran Dhamar Hadramout Hajja libb Laheg Mareb Rayma Sa'ada Sana'a Sana'a city Shabwa Soqatra Taiz	465 465 475 569 600 538 434 500 500 516 454 454 525 481 446 475 521 495 483 475 500 Current Month	433 434 475 471 575 500 500 500 474 445 479 460 435 463 499 495 475 468 446 575 485	440 440 430 475 483 500 514 474 450 500 477 443 475 500 493 466 495 443 481 500 Previou	425 425 430 458 473 490 450 460 445 449 470 471 443 473 475 475 475 475 475 475 475 475 475 475	341 341 341 341 341 341 341 341 341 341	1 M	3 M	6 M	Pre-Crisis	Sugar	Abyan Addaleh Aden Al Baidha Al Hodieda Al Jawf Al Mahra Al Mahra Al Mahra Al Mahra Dhamar Hadramout Hadja Ibb Laheg Rayma Sa'ada Sana'a city Shabwa Sooqatra Taiz	Month 310 353 285 338 300 295 335 305 335 305 335 305 325 300 350 350 300 305 350 300 305 350 300 30	300 350 280 265 290 350 270 280 275 328 280 300 350 300 300 300 300 318	300 280 280 280 280 350 270 300 278 280 333 270 300 300 300 300 300 300 300 350 Previous	300 300 300 300 270 280 320 300 300 300 300 250 350 270 280 280 260 300 350 290 300 290 300 300 300 300 350 290 300 300 350 350 350 350 350 350 350 35	214 214 214 214 214 214 214 214 214 214	1 M	3 M	6 M	Pre-Crisis
Oil (Ve	Addaleh Aden Al Baidha Al Hodleda Al Jawf Al Mahweet Al Mahweet Amran Dhamar Hadramout Hajja libb Laheg Mareb Rayma Sa'ada Sana'a city Shabwa Soqatra Taiz Governorate	465 465 475 569 600 538 434 500 500 516 454 454 475 521 495 483 475 521 475 522 475 523 475 523 475 524 527 527 527 527 527 527 527 627 627 627 627 627 627 627 627 627 6	433 434 475 475 500 500 500 445 445 445 445 445 445 44	440 440 430 475 483 500 511 474 450 500 475 483 470 470 470 470 470 470 471 475 500 493 466 495 493 467 493 481 500 Previou 220	426 425 430 458 473 490 450 456 449 475 421 443 490 475 429 456 449 475 475 475 475 475 475 475 475 475 475	341 341 341 341 341 341 341 341 341 341	1 M	3 M	6 M	Pre-Crisis	Sugar	Abyan Addaleh Aden Ad Baidha Ad Hodieda Al Jawf Al Mahrea Arran Dhamar Hajja libb Laheg Mareb Rayma Sana'a Sana'a Sana'a Sana'a Sana'a Governorate	Month 310 353 285 388 300 350 295 293 305 338 305 305 308 307 307 308 308 309 300 300 300 300 300 300 300 300 300	300 280 280 290 270 290 270 280 300 250 300 300 300 280 318 318 318	300 350 280 280 280 280 350 270 300 278 280 333 270 300 300 300 300 300 300 300 300 300 3	300 300 300 300 270 280 320 300 300 300 250 250 260 300 260 300 260 280 260 300 290 360 280 325 5 Period	2114 2114 2114 2114 2114 2114 2114 2114	1 M	3 M	6 M	Pre-Crisis
Oil (Ve	Addaleh Aden Al Baidha Al Hodieda Al Jawf Al Mahweet Al Mahweet Amran Dhamar Hadramout Hajja ibb Laheg Mareb Rayma Sa'ada Sana'a city Shabwa Soqatra Taiz Governorate Abyan Addaleh	465 465 475 569 600 538 434 500 500 516 454 525 481 475 521 485 475 521 Current Month 235 220	433 434 475 471 471 500 500 500 474 445 474 445 475 463 493 475 463 475 463 475 463 475 475 464 485 485 485 485 485 485 485 485 485 48	440 440 430 475 483 500 514 476 450 500 477 450 478 479 479 481 500 Previou 3 M	426 425 430 458 473 490 450 456 449 449 475 480 475 480 480 481 482 483 485 485 487 487 487 487 487 487 487 487 487 487	341 341 341 341 341 341 341 341 341 341	1 M	3 M	6 M	Pre-Crisis	Sugar	Abyan Addaleh Aden Ad Baidha Al Hodieda Al Jawf Al Mahra Adramout Hajja Ibb Laheg Mareb Rayma Sana'a city Sahabwa Sonatra Taiz Governorate Abyan Addaleh	Month 310 353 285 338 300 350 295 300 350 293 305 338 305 309 300 300 300 300 300 300 300 300 300	300 280 280 290 350 290 270 280 277 280 300 250 300 250 300 280 300 280 300 280 318 318 318	300 350 280 280 280 280 350 270 300 278 280 300 300 300 300 300 300 300 300 300 3	300 300 300 300 300 270 280 320 300 300 250 270 280 350 270 280 300 350 260 300 350 290 300 290 300 290 366 46 M	214 214 214 214 214 214 214 214 214 214	1 M	3 M	6 M	Pre-Crisis
Oil (Ve	Addaleh Aden Al Baidha Al Hodieda Al Jawf Al Mahweet Al Mahweet Amran Dhamar Hadramout Hajja libb Laheg Mareb Rayma Sa'ada Sana'a Sana'a Sana'a Sana'a Sana'a Addaleh Addaleh Adden	465 465 475 569 600 538 434 500 500 500 516 454 452 481 446 475 521 495 483 475 500 Current Month 235 220 218	433 434 475 471 471 471 471 471 500 500 500 500 474 445 445 445 445 446 445 446 446 447 448 448 448 448 448 448 448 448 448	440 440 430 475 483 500 430 430 430 475 500 514 474 450 500 470 475 500 475 500 475 500 478 481 500 Previou 3 M 220 200	426 425 430 458 473 450 450 450 450 450 450 470 421 475 460 475 475 475 475 475 475 475 475 475 475	341 341 341 341 341 341 341 341 341 341	I M	3 M	6 M	Pre-Crisis	Sugar	Abyan Addaleh Aden Al Baidha Al Jawf Al Mahweet As addaleh As addaleh Abyan Addaleh Adden	Month 310 353 383 300 295 338 300 295 293 305 305 305 305 300 300 300 300 305 350 Current Month 375 238	300 280 280 290 290 270 280 277 280 300 275 338 280 300 300 300 300 300 318 318 318	300 350 280 280 280 350 278 280 278 280 300 300 300 300 300 300 300 300 300 3	300 300 300 270 280 320 300 300 300 270 280 300 300 300 270 280 350 270 280 300 350 290 300 290 360 280 325 ts Period 6 M 288 200 238	214 214 214 214 214 214 214 214 214 214	I M	3 M	6 M	Pre-Crisis
Oil (Ve	Addaleh Aden Al Baidha Al Hodieda Al Jawf Al Mahweet Amran Dhamar Hadramout Hajja libb Laheg Mareb Rayma Sa'ada Sana'a city Shabwa Soqatra Taiz Governorate Abyan Addaleh Aden Al Baidha	465 465 475 569 600 538 434 500 500 516 454 525 481 446 475 521 495 483 475 500 Current Month 235 220 218	433 434 475 471 471 472 473 500 500 500 474 445 445 445 445 445 445 446 447 448 448 448 448 448 449 449 449 449 449	440 440 430 475 483 500 514 474 450 500 473 475 500 493 466 495 443 481 500 Previou 3 M 220 200	426 425 430 458 473 490 456 456 449 470 421 443 475 460 470 421 443 475 490 475 490 475 475 489 489 489 489 489 489 489 489 489 489	341 341 341 341 341 341 341 341 341 341	1 M	3 M	6 M	Pre-Crisis	Sugar	Abyan Addaleh Aden Al Baidha Al Hodieda Al Jawf Al Jawf Al Mahra Al Mahra Al Mahra Dhamar Hadramout Hadramout Hadja Ibb Laheg Rayma Sa'ada Sana'a city Shabwa Sooqatra Talz Governorate Abyan Addaleh Aden Al Baidha	Month 310 353 285 338 300 295 295 293 305 338 335 2295 300 305 320 350 300 300 305 350 300 305 350 400 400 400 400 400 400 400 400 400 4	300 280 280 290 350 290 270 280 275 328 300 250 300 300 300 300 300 318 318	300 280 280 280 280 350 270 300 278 280 333 270 300 300 300 300 300 300 350 350 Previous 3 M 250 200 2255 300	300 300 300 300 300 270 280 320 300 300 300 350 250 280 260 300 350 260 290 300 300 350 290 360 290 360 290 360 290 325 s Period	214 214 214 214 214 214 214 214 214 214	1 M	3 M	6 M	Pre-Crisis
Oil (Ve	Addaleh Aden Al Baidha Al Hodieda Al Jawf Al Mahweet Al Mahweet Amran Dhamar Hadramout Hajja Ibb Laheg Mareb Rayma Sa'ada Sana'a city Shabwa Soqatra Taiz Governorate Abyan Addaleh Addaleh Al Hodieda Al Hodieda	465 465 475 569 600 538 434 500 500 500 516 454 452 481 446 475 521 495 483 475 500 Current Month 235 220 218	433 434 475 471 471 471 471 471 500 500 500 500 474 445 445 445 445 446 445 446 446 447 448 448 448 448 448 448 448 448 448	440 440 430 430 475 483 500 430 514 474 450 500 470 470 473 466 495 481 500 Previou 3 M 220 200	426 425 430 458 473 490 456 449 450 421 447 475 465 429 450 470 475 475 475 475 475 475 475 475 475 475	341 341 341 341 341 341 341 341 341 341	1 M	3 M	6 M	Pre-Crisis	Sugar	Abyan Addaleh Aden Ad Baidha Al Hodieda Al Jawf Al Mahre Arran Dhamar Hadjia libb Laheg Mareb Rayma Sana'a (Sana'a Sana'a (Sana'a Sana'a (Sana'a Al Mahre Addaleh Aden Adlaleh Aden Al Baidha Al Hodieda	Month 310 353 383 300 295 338 300 295 293 305 305 305 305 300 300 300 300 305 350 Current Month 375 238	300 280 280 290 270 280 290 277 328 280 300 300 300 300 318 318 318 400 225 238	300 350 280 280 280 350 278 280 278 280 300 300 300 300 300 300 300 300 300 3	300 300 300 300 300 320 320 300 300 300	2114 2114 2114 2114 2114 2114 2114 2114	1 M	3 M	6 M	Pre-Crisis
Oil (Ve	Addaleh Aden Al Baidha Al Hodieda Al Jawf Al Mahweet Al Mahweet Amran Dhamar Hadramout Hajja ibb Laheg Mareb Rayma Sa'ada Sana'a city Shabwa Soqatra Taiz Governorate Abyan Addaleh Aden Al Baidha Al Hodieda Al Jawf	465 465 475 569 600 538 434 500 500 516 454 525 481 446 475 521 495 483 475 500 Current Month 235 220 218 245 300	433 434 475 471 471 500 500 500 474 445 473 460 473 475 460 475 475 460 475 475 460 475 475 475 485	440 440 440 430 475 483 500 514 474 450 500 477 450 478 478 479 483 466 495 493 481 500 Previou 3 M 220 200 200 200 215	426 425 430 458 473 490 456 449 445 456 449 441 443 445 450 475 475 475 475 475 475 475 475 475 475	341 341 341 341 341 341 341 341 341 341	I M	3 M	6 M	Pre-Crisis	Sugar	Abyan Addaleh Aden Al Baidha Al Jawf Al Mahra Al Mahweet Amran Dhamar Hadjan Iibb Laheg Mareb Rayma Sa'ada Sana'a city Sahabwa Soqatra Taiz Governorate Abyan Addaleh Aden Al Baidha Adl Hodieda Al Jawf	Month 310 353 285 338 300 350 295 300 350 293 305 338 335 295 300 300 300 300 300 300 300 300 300 30	300 280 280 290 270 290 270 280 290 275 328 280 300 255 300 280 280 280 280 280 280 280 280 280 2	300 350 280 280 280 280 280 350 270 300 278 280 300 300 300 300 300 300 300 300 300 3	300 300 300 300 300 327 280 320 300 300 300 250 350 270 280 300 350 290 300 290 300 290 360 280 325 s Period 6 M 288 200 238 288 200 238 288	214 214 214 214 214 214 214 214 214 214	1 M	3 M	6 M	Pre-Crisis
Oil (Ve	Addaleh Aden Al Baidha Al Hodieda Al Jawf Al Mahweet Al Mahweet Amran Dhamar Hadramout Hajja Ibb Laheg Mareb Rayma Sa'ada Sana'a city Shabwa Soqatra Taiz Governorate Abyan Addaleh Addaleh Al Hodieda Al Hodieda	465 465 475 569 600 538 434 500 500 516 454 454 457 521 495 483 475 521 495 464 575 500 Current Month 235 220 218	433 434 475 475 500 500 500 474 445 445 445 445 445 445 446 446 446 44	440 440 430 475 483 500 511 474 450 500 475 500 477 443 475 500 493 466 495 493 481 500 Previou 220 200 215	426 425 430 458 473 490 456 449 450 421 447 475 465 429 450 470 475 475 475 475 475 475 475 475 475 475	341 341 341 341 341 341 341 341 341 341	I M	3 M	6 M	Pre-Crisis	Sugar	Abyan Addaleh Aden Al Baidha Al Hodieda Al Jawf Al Mahra Al Mahra Al Mahra Al Mahra Hadramout Hadramout Hajja Ibb Laheg Mareb Rayma Sa'ada Sana'a city Shabwa Soogatra Taiz Abyan Addaleh Aden Al Baidha Al Hodieda Al Jawf Al Jawf Al Mahra	Month 310 353 383 300 295 338 300 295 293 305 305 305 300 300 300 300 300 300 30	300 280 290 290 270 290 270 280 300 250 300 280 300 300 280 318 400 400 2225 238 225 300	300 250 280 280 280 350 270 300 278 280 333 270 300 300 300 300 300 300 300 300 300 3	300 300 300 300 300 300 300 300 300 300	214 214 214 214 214 214 214 214 214 214	I M	3 M	6 M	Pre-Crisis
Commodity	Addaleh Aden Al Baidha Al Hodieda Al Jawf Al Mahweet Al Mahweet Amran Dhamar Hadramout Hajja libb Laheg Mareb Rayma Sa'ada Sana'a city Shabwa Sana'a Sana'a city Shabwa Addaleh Aden Al Baidha Al Hodieda Al Haidha Al Hodieda Al Jawf Al Mahra	465 465 475 569 600 538 434 500 500 500 500 454 452 481 446 475 521 495 483 475 500 Current Month 235 220 218 245 300 270	433 434 475 471 471 471 471 471 473 474 445 477 460 445 445 445 446 445 446 446 447 448 448 448 448 448 448 448 448 448	440 440 440 430 475 483 500 500 514 474 450 500 477 500 493 466 495 443 481 500 Previou 3 M 220 200 200 250	426 425 430 458 473 450 450 450 450 450 450 450 470 421 475 465 475 475 475 475 475 475 475 475 475 47	341 341 341 341 341 341 341 341 341 341	I M	3 M	6 M	Pre-Crisis	Sugar	Abyan Addaleh Aden Al Baidha Al Hodieda Al Jawf Al Mahra Al Mahra Al Mahra Hadramout Hadramout Hadramout Hadramot Sa'ada Sana'a city Shabwa Soqatra Taiz Governorate Abyan Addaleh Addaleh Aden Al Baidha Al Hodieda Al Jawf Al Mahra Al Mahra	Month	300 280 280 290 270 280 270 280 300 300 300 300 300 300 400 215 118 118 280 280 280 280 300 400 400 400 400 400 400 400 400 40	300 350 280 280 280 350 270 300 278 280 333 270 300 300 300 300 300 300 350 300 350 Previous 3 M 250 200 225 300 250 313	300 300 300 300 300 320 320 300 300 300	214 214 214 214 214 214 214 214 214 214	I M	3 M	6 M	Pre-Crisis
Commodity	Addaleh Aden Al Baidha Al Hodieda Al Jawf Al Mahweet Amran Dhamar Hadramout Hajja libb Laheg Mareb Rayma Sa'ada Sana'a city Shabwa Soqatra Taiz Governorate Abyan Addaleh Aden Al Baidha Al Hodieda Al Jawf Al Mahra Al Mahweet	465 465 475 569 600 588 434 500 500 516 454 454 525 481 446 475 521 495 483 475 464 575 500 Current Month 235 220 218 245 300 300 270	433 434 474 471 471 471 471 471 500 500 500 474 445 445 445 445 445 445 446 446 447 448 449 449 449 449 449 449 449 449 449	440 440 430 475 483 500 514 474 450 500 473 475 500 473 475 500 493 466 495 443 481 500 Previou 200 200 215 300 250	426 425 430 458 473 490 456 456 449 470 421 443 475 465 490 477 429 429 450 6 M 200 180 189 189 185 250 185	341 341 341 341 341 341 341 341 341 341	1 M	3 M	6 M	Pre-Crisis	Commodity	Abyan Addaleh Aden Al Baidha Al Hodieda Al Jawf Al Mahrea Al Mahweet Amran Dhamar Hadramout Hajja libb Laheg Mareb Rayma Sana'a City Sana'a City Sana'a City Abyan Addaleh Aden Addaleh Aden Al Baidha Al Hodieda Al Jawf Al Mahweet Amran	Month 310 353 285 338 300 350 295 393 305 338 305 395 305 338 335 295 300 300 300 300 300 300 300 300 300 30	300 280 280 290 270 280 290 277 328 280 300 300 250 300 300 250 318 318 318 400 225 238 300 300 300 300 300 300 300 300 300 3	300 350 280 280 280 280 350 270 300 278 280 333 270 300 300 300 300 300 300 300 300 350 300 30	300 300 300 300 300 327 280 320 300 300 300 300 250 350 270 280 360 290 300 290 360 280 325 s Period 6 M 288 200 238 288 275 188 250 300 250	2114 2114 2114 2114 2114 2114 2114 2114	1 M	3 M	6 M	Pre-Crisis
Commodity	Addaleh Aden Al Baidha Al Hodieda Al Jawf Al Mahweet Amran Dhamar Hadramout Hajja Ibb Laheg Mareb Rayma Sa'ada Sana'a city Shabwa Soqatra Taiz Governorate Abyan Addaleh Aden Al Hodieda Al Jawf Al Mahra Al Hodieda Al Jawf Al Mahra	465 465 475 569 600 538 434 500 500 516 454 454 525 481 446 475 521 495 483 475 500 Current Month 235 220 218 245 300 300 270 235 253	433 434 475 475 500 500 500 500 445 445 445 44	440 440 440 430 475 483 500 511 474 450 500 475 483 476 470 443 475 500 493 466 495 493 466 495 200 200 215 300 220	426 425 430 458 473 490 456 449 456 449 470 421 443 456 449 470 475 465 429 450 475 475 475 475 475 475 475 475 475 475	341 341 341 341 341 341 341 341 341 341	I M	3 M	6 M	Pre-Crisis	Commodity	Abyan Addaleh Aden Al Baidha Al Hodieda Al Jawf Al Mahra Al Mahra Al Mahra Hadramout Hadramout Hadramout Hadramot Sa'ada Sana'a city Shabwa Soqatra Taiz Governorate Abyan Addaleh Addaleh Aden Al Baidha Al Hodieda Al Jawf Al Mahra Al Mahra	Month 310 353 285 338 300 350 295 300 350 293 305 338 335 295 300 300 300 300 300 300 300 300 300 30	300 280 280 290 270 280 270 280 300 300 300 300 300 300 400 215 118 118 280 280 280 280 300 400 400 400 400 400 400 400 400 40	300 350 280 280 280 350 270 300 278 280 333 270 300 300 300 300 300 300 350 300 350 Previous 3 M 250 200 225 300 250 313	300 300 300 300 300 320 320 300 300 300	214 214 214 214 214 214 214 214 214 214	I M	3 M	6 M	Pre-Crisis
Commodity	Addaleh Aden Al Baidha Al Hodieda Al Jawf Al Mahweet Amran Dhamar Hadramout Hajja libb Laheg Mareb Rayma Sa'ada Sana'a city Shabwa Soqatra Taiz Governorate Abyan Addaleh Aden Al Baidha Al Hodieda Al Jawf Al Mahra Al Mahweet Amran	465 465 475 569 600 538 434 500 500 516 454 525 481 446 475 521 495 483 475 500 Current Month 235 220 218 245 300 270 235 253	433 434 475 477 471 500 500 500 474 445 445 445 445 445 445 445	440 440 440 430 475 483 500 514 474 450 500 473 476 470 473 475 500 493 466 495 481 500 Previou 3 M 220 200 215 300 250 200 220	426 425 430 458 473 490 456 449 445 456 449 441 443 445 450 475 475 475 475 475 475 475 475 475 475	341 341 341 341 341 341 341 341 341 341	1 M	3 M	6 M	Pre-Crisis	Commodity	Abyan Addaleh Aden Al Baidha Al Jawf Al Mahweet Amran Dhamar Hadramout Hajja libb Sa'ada Sana'a city Shabwa Sana'a city Shabwa Addaleh Addaleh Addaleh Ad Baidha Al Hadiwad Al Baidha Al Hadiwad Al Hadiwad Al Hadiwad Al Mahweet Al Mahra	Month 310 353 285 338 300 350 295 393 305 338 305 395 305 338 335 295 300 300 300 300 300 300 300 300 300 30	300 280 280 290 270 280 290 270 280 300 290 300 280 300 280 300 280 318 318 318 318 400 225 300 280 280 300 280 300 280 300 280 300 280 300 300 300 300 300 300 300 300 300 3	300 350 280 280 280 280 280 350 270 300 278 280 333 270 300 300 300 300 300 300 300 300 300 3	300 300 300 300 300 320 320 300 300 300	214 214 214 214 214 214 214 214 214 214	I M	3 M	6 M	Pre-Crisis
Commodity	Addaleh Aden Al Baidha Al Hodieda Al Jawf Al Mahweet Amran Dhamar Hadramout Hajja libb Laheg Mareb Rayma Sa'ada Sana'a Sana'a Sana'a Sana'a Sana'a Hadramout Al Mahweet Addaleh Aden Al Baidha Al Hodieda Al Hadieda Al Hadieda Al Mahweet Al Mahra Al Mahweet Al Mahweet Al Mahra Hadramout	465 465 475 569 600 538 434 500 500 500 516 454 525 481 446 475 521 495 483 475 464 575 500 Current Month 235 220 218 245 380 270 235 253 243 230	433 434 475 500 500 500 500 500 474 445 445 445 445 445 445 446 445 446 447 448 448 448 448 448 448 449 449 450 460 479 489 489 489 489 489 489 489 489 489 48	440 440 430 440 430 475 483 500 500 514 450 500 477 443 475 500 493 466 495 443 481 500 Previou 3 M 220 200 200 250 200 220 220	426 425 430 458 473 450 450 450 450 450 450 450 470 421 473 465 475 475 485 490 490 490 491 491 491 491 491 491 491 491 491 491	341 341 341 341 341 341 341 341 341 341	I M	3 M	6 M	Pre-Crisis	Sugar	Abyan Addaleh Aden Ad Baidha Al Hodieda Al Jawf Al Mahra Al Mahweet Amran Dhamar Hadramout Hajja libb Laheg Mareb Rayma Sana'a city Sahabwa Soqatra Taiz Abyan Addaleh Aden Al Baidha Ad Hodieda Al Baidha Al Hodieda Al Jawf Al Mahra Al Mahra Al Mahra Dhamar	Month 310 353 383 300 295 338 300 295 293 305 305 305 300 300 300 300 300 300 30	300 280 280 290 255 290 270 280 300 300 300 300 300 300 300 280 350 318 318 400 222 328 300 300 300 300 300 300 300 300 300 30	300 250 280 280 280 350 270 300 278 280 333 270 300 300 300 300 300 350 Previou 3 M 250 200 255 300 200	300 300 300 300 300 300 300 300 300 300	214 214 214 214 214 214 214 214 214 214	I M	3 M	6 M	Pre-Crisis
Oil (Ve	Addaleh Aden Al Baidha Al Hodieda Al Jawf Al Mahweet Amran Dhamar Hadramout Hajja libb Laheg Mareb Rayma Sa'ada Sana'a city Shabwa Soqatra Taiz Governorate Abyan Addaleh Aden Al Baidha Al Hodieda Al Jawf Al Mahra Al Mahweet Amran Dhamar Hadramout Hajja	465 465 475 569 600 588 434 500 500 500 516 454 457 525 481 446 475 521 495 483 475 464 575 500 Current Month 225 220 218 245 300 300 270 235 253 243 220 240	433 434 477 471 471 471 500 500 500 500 474 445 445 445 445 445 445 446 446 447 485 485 485 485 485 485 485 485 485 485	440 440 430 430 475 483 500 514 474 450 500 473 475 500 493 466 495 443 481 500 Previou 200 200 215 300 250 220 220 220 220 223 220	426 425 430 458 473 490 456 456 449 470 421 443 475 460 470 421 443 475 485 490 478 479 479 479 479 479 479 479 479 479 479	341 341 341 341 341 341 341 341 341 341	I M	3 M	6 M	Pre-Crisis	Commodity	Abyan Addaleh Aden Al Baidha Al Hodieda Al Jawf Al Jawf Al Mahra Al Mahra Al Mahra Hadramout Hadramout Hadramot Hadramot Fasiada Sana'a city Shabwa Soqatra Taiz Governorate Abyan Addaleh Addaleh Al Baidha Al Hodieda Al Jawf Al Mahra Al Mahra Al Mahra Al Mahra Al Mahra Al Mahra Hadramout Hajja	Month	300 280 280 290 270 280 270 280 300 300 300 300 300 300 300 300 300 3	300 280 280 280 280 350 270 300 278 280 333 270 300 300 300 300 300 300 350 300 350 300 350 280 280 250 250 313 300 313 300 313 300 300	300 300 300 300 300 300 300 300 300 300	214 214 214 214 214 214 214 214 214 214	I M	3 M	6 M	Pre-Crisis
Commodity	Addaleh Aden Al Baidha Al Hodieda Al Jawf Al Mahweet Amran Dhamar Hadramout Hajja Ibb Laheg Mareb Rayma Sa'ada Sana'a city Shabwa Soqatra Taiz Governorate Abyan Addaleh Aden Al Baidha Al Hodieda Al Jawf Al Mahrae Al Mahrae Al Mahrae Al Mahrae Hadramout Hajja Ibb	465 465 475 569 600 538 434 500 500 516 454 454 525 481 446 475 521 495 483 475 500 Current Month 235 220 218 235 245 300 300 270 235 243 230 240 250	433 434 475 475 500 500 500 500 474 445 445 445 445 445 445 445	440 440 440 430 475 483 500 511 474 450 500 478 479 443 475 500 493 466 495 493 466 495 200 200 215 300 220 220 220 220 220 230 250	426 425 430 458 473 490 456 449 470 421 443 445 456 449 470 475 465 429 450 475 475 475 475 475 475 475 475 475 475	341 341 341 341 341 341 341 341 341 341	1 M	3 M	6 M	Pre-Crisis	Commodity	Abyan Addaleh Aden Al Baidha Al Hodieda Al Jawf Al Mahree Amran Dhamar Addaleh Aden Al Mahree Asara'a Asara'a Abyan Addaleh Aden Al Baidha Al Hodieda Al Jawf Al Mahree Amran Dhamar Hadramout	Month 310 353 285 338 300 350 295 393 305 393 305 393 305 393 300 300 300 300 300 300 300 300 300	300 280 290 275 290 270 280 290 273 328 280 300 300 300 300 318 318 318 318 400 225 330 300 300 300 300 300 300 30	300 350 280 280 280 280 350 270 300 278 280 333 270 300 300 300 300 300 300 300 350 300 350 300 350 35	300 300 300 300 300 3270 280 320 300 300 300 300 250 280 260 300 290 300 290 300 280 280 290 300 290 300 290 305 290 290 305 290 305 290 305 290 290 305 290 290 305 290 290 305 290 290 305 290 290 305 290 290 305 290 290 305 290 290 305 290 290 305 290 290 290 290 290 290 290 290 290 290	2114 2114 2114 2114 2114 2114 2114 2114	I M	3 M	6 M	Pre-Crisis
Commodity	Addaleh Aden Al Baidha Al Hodieda Al Jawf Al Mahweet Amran Dhamar Hadramout Hajja libb Laheg Mareb Rayma Sa'ada Sana'a Sana'a city Shabwa Soqatra Taiz Abyan Addaleh Addaleh Addaleh Addaleh Addaleh Al Hodieda Al Jawf Al Mahra Al Mahweet Amran Dhamar Hadramout Hajja	465 465 475 569 600 538 434 500 500 516 454 525 481 446 475 521 495 483 475 500 Current Month 235 220 218 245 300 270 235 253 243 230 240 250 238	433 434 475 475 500 500 500 500 474 445 473 445 474 445 475 485 486 487 489 489 485 486 487 488 488 489 489 489 489 489 489	440 440 440 440 430 475 483 500 514 474 450 500 473 475 500 493 466 495 481 500 Previou 3 M 220 200 200 215 300 220 220 230 230	426 425 430 458 458 458 450 450 450 450 450 450 450 450 450 450	341 341 341 341 341 341 341 341 341 341	I M	3 M	6 M	Pre-Crisis	Commodity	Abyan Addaleh Aden Al Baidha Al Hodieda Al Jawf Al Mahre Asara Al Mahre Asara Al Mahre Asara Al Mahre Asara Al Mahre Al Hodieda Al Jawf Al Mahra Al Hodieda Al Jawf Al Hodieda	Month 310 353 285 338 300 350 295 338 300 350 295 305 338 335 295 300 300 300 300 300 300 300 300 300 30	300 280 280 290 270 280 270 280 300 275 300 300 280 300 280 318 318 318 318 225 300 225 300 280 280 280 280 280 280 280 280 280 2	300 350 280 280 280 280 280 350 270 300 278 333 270 300 300 300 300 300 300 300 300 300 3	300 300 300 300 300 327 280 320 300 300 300 300 250 270 280 300 350 270 280 300 350 290 300 290 300 290 300 280 280 325 s Period 6 M 288 200 238 288 200 238 288 300 250 263 238 300	214 214 214 214 214 214 214 214 214 214	I M	3 M	6 M	Pre-Crisis
Commodity	Addaleh Aden Al Baidha Al Hodieda Al Jawf Al Mahweet Al Mahweet Amran Dhamar Hadramout Hajja libb Laheg Mareb Rayma Sa'ada Sana'a city Shabwa Soara'a Sana'a city Shabwa Addaleh Aden Al Baidha Al Hodieda Al Hodieda Al Hadieda Al Hadieda Al Hadieda Al Hadieda Al Hadieda Al Mahweet Amran Dhamar Hadramout Hajja libb Laheg Mareb	465 465 475 569 600 538 434 500 500 500 516 454 525 481 446 475 521 495 483 475 500 Current Month 235 220 218 245 300 270 225 233 240 250 238	433 434 473 471 471 472 473 500 500 500 500 474 445 477 479 485 463 463 464 475 478 485 1 M 220 200 200 200 200 200 200 200 200 20	440 440 440 430 475 483 500 514 474 450 500 473 475 500 473 466 495 443 475 500 Previou 3 M 220 200 200 250 220 220 220 230 200 250	426 425 430 458 473 459 460 456 450 450 470 421 421 423 475 485 490 475 485 490 475 485 490 475 485 490 475 485 490 490 490 490 490 490 490 490 490 490	341 341 341 341 341 341 341 341 341 341	I M	3 M	6 M	Pre-Crisis	Commodity	Abyan Addaleh Aden Al Baidha Al Jawf Al Mahrea Al Mahweet Amran Al Mahweet Amran Al Mahweet Al Mahra Al Mahweet Al Mahra Hadramout Hajja Laheg Mareb	Month 310 353 383 300 295 338 300 295 293 305 305 305 300 300 300 300 300 300 30	300 280 290 290 270 290 270 280 300 300 300 300 300 300 300 300 300 3	300 250 280 280 280 350 270 300 278 280 300 300 300 300 300 300 300 350 350 35	300 300 300 300 300 300 300 300 300 300	214 214 214 214 214 214 214 214 214 214	I M	3 M	6 M	Pre-Crisis
Commodity	Addaleh Aden Al Baidha Al Hodieda Al Jawf Al Mahweet Amran Dhamar Hadramout Hajja libb Laheg Mareb Rayma Sa'ada Sana'a city Shabwa Soqatra Taiz Governorate Abyan Addaleh Aden Al Baidha Al Hodieda Al Jawf Al Mahweet Amran Dhamar Hadramout Hajja libb Laheg Mareb Rayma Sana'a city Shabwa Soqatra Taiz	465 465 475 569 600 588 434 500 500 500 516 454 525 481 446 475 521 495 483 475 464 575 500 Current Month 235 220 238 240 250 238	433 434 477 471 471 472 473 500 500 500 474 445 479 499 495 475 477 478 485 I M 220 200 200 200 220 220 220 220 220 22	440 440 440 430 475 483 500 514 474 450 500 473 475 500 493 466 495 443 481 500 Previou 220 200 200 200 200 200 200 200 200 2	426 425 430 458 473 490 456 456 449 470 421 443 475 465 429 429 450 180 180 180 180 185 200 200 200 200	341 341 341 341 341 341 341 341 341 341	I M	3 M	6 M	Pre-Crisis	Commodity	Abyan Addaleh Aden Al Baidha Al Hodieda Al Jawf Al Mahree Arran Dhamar Hajja Ibb Laheg Mareb Asana'a dty Sana'a dty Sana'a dty Sana'a dty Sana'a dty Addaleh Aden Al Baidha Al Hodieda Al Jawf Al Baidha Al Hodieda Al Jawf Al Baidha Al Hodieda Al Jawf Al Mahweet Amran Dhamar Hadframout Hajjja Ibb Laheg Rayma	Month	300 280 290 270 280 300 300 300 285 300 285 300 285 300 285 300 285 300 285 300 285 300 285 300 285 300 285 300 300 300 300 300 300 300 300 300 30	300 280 280 280 280 280 350 270 300 278 280 300 300 300 300 300 300 300 350 300 350 280 280 250 350 250 300 250 300 300 300 300 350 350 350 350 350 3	300 300 300 300 300 300 300 300 300 300	2114 2124 2134 2134 214 214 214 214 214 214 214 214 214 21	I M	3 M	6 M	Pre-Crisis
Commodity	Addaleh Aden Al Baidha Al Hodieda Al Jawf Al Hodieda Al Jawf Al Mahweet Amran Dhamar Hadramout Hajja libb Laheg Mareb Rayma Sa'ada Sana'a city Shabwa Soqatra Taiz Governorate Abyan Addaleh Aden Al Baidha Al Hodieda Al Jawf Al Hadramout Hajja libb Laheg Mareb Aden Al Baidha Al Hodieda Al Jawf Al Mahra Al Mahra Al Mahra Hadramout Hajja libb Laheg Mareb Rayma Sa'ada	465 465 475 569 600 538 434 500 500 516 454 454 525 481 446 475 521 495 483 475 500 Current Month 235 220 218 245 300 300 270 228 238 240 250 238 200 238 250	433 434 475 475 475 500 500 500 474 445 479 485 485 1 M 220 200 200 220 220 220 220 220 220 22	440 440 440 430 475 483 500 511 474 450 500 478 450 479 443 475 500 495 481 500 Previou 200 200 215 300 220 220 230 250 230 200 200 200 200 200 200 200 200 20	426 425 430 458 473 490 456 449 470 421 443 430 456 449 470 475 465 429 450 470 475 475 475 475 475 475 475 475 475 475	341 341 341 341 341 341 341 341 341 341	1 M	3 M	6 M	Pre-Crisis	Commodity	Abyan Addaleh Aden Al Baidha Al Hodieda Al Jawf Al Mahrea Al Mahweet Amran Dhamar Hadramout Hajja Ibb Sana'a city Sana'a city Shabwa Soqatra Taiz Governorate Abyan Addaleh Aden Al Baidha Al Hodieda Al Jawf Al Mahrea Al Mahrea Al Mahrea Al Mahrea Hadramout Hajja Ibb Laheg Mareb Soqatra Taiz	Month 310 353 285 338 300 350 295 393 305 393 305 393 305 393 305 325 300 300 300 300 300 300 300 300 300 30	300 280 290 275 290 270 280 290 273 328 280 300 300 300 318 318 318 318 318 318 318 300 300 225 300 300 225 300 300 300 300 300 300 300 30	300 350 280 280 280 280 350 270 300 278 280 333 270 300 300 300 300 300 300 300 350 300 350 300 350 300 350 300 351 300 350 350 350 350 350 350 350 350 350	300 300 300 300 300 300 300 300 300 300	2114 2114 2114 2114 2114 2114 2114 2114	I M	3 M	6 M	Pre-Crisis
Commodity	Addaleh Adden Al Baidha Al Hodieda Al Jawf Al Mahweet Amran Dhamar Hadramout Hajja libb Laheg Mareb Rayma Sa'ada Sana'a city Shabwa Soqatra Taiz Abyan Addaleh Aden Al Baidha Al Hodieda Al Jawf Al Mahweet Al Mahweet Al Mahra Hadramout Hajja libb Laheg Mareb Rayma	465 465 475 569 600 538 434 500 500 516 454 525 481 446 475 521 495 483 475 500 Current Month 235 220 218 245 300 270 235 231 230 240 250 238	433 434 475 475 500 500 500 500 474 445 445 445 445 445 446 445 447 448 448 449 449 446 447 448 448 449 449 440 440 440 440 440 440	440 440 440 440 440 440 430 475 483 500 514 474 450 500 473 473 475 500 493 466 495 443 481 500 200 200 215 800 220 220 220 230 220 230 200 200 200 2	426 425 430 458 458 458 450 450 450 450 450 450 450 450 450 450	341 341 341 341 341 341 341 341 341 341	I M	3 M	6 M	Pre-Crisis	Commodity	Abyan Addaleh Aden Al Baidha Al Hodieda Al Jawf Al Mahre Mareb Mareb Mareb Mareb Mareb Asana'a city Sahabwa Soqatra Taiz Governorate Al Mahre Al Baidha Al Hodieda Al Jawf Al Mahra Al Mahre Al Mahre Al Mahre Al Mahre Al Mahre Al Hodieda Al Jawf Al Hodieda Al Jawf Al Hodieda Al Jawf Al Mahra Dhamar Hadramout Hajja libb Laheg Mareb Rayma	Month	300 280 290 290 270 280 290 270 280 300 290 275 300 300 280 300 280 318 318 318 318 318 225 300 225 300 225 300 220 300 280 300 280 300 280 300 280 300 280 300 280 300 280 300 280 300 280 300 280 300 300 280 300 300 280 300 300 280 300 300 280 300 300 280 300 300 300 280 300 300 300 300 300 300 300 3	300 350 280 280 280 280 280 350 270 300 278 300 300 300 300 300 300 300 300 300 30	300 300 300 300 300 320 320 300 300 300	214 214 214 214 214 214 214 214 214 214	I M	3 M	6 M	Pre-Crisis
Commodity	Addaleh Adden Al Baidha Al Hodieda Al Jawf Al Mahweet Amran Dhamar Hadramout Hajja Ibb Laheg Mareb Rayma Sa'ada Sana'a Sana'a City Shabwa Soqatra Taiz Governorate Abyan Addaleh Aden Al Baidha Al Hodieda Al Hadieda Al Jawf Al Mahra Al Mahweet Amran Dhamar Hadramout Hajja Ibb Mareb Rayma Sa'ada Sana'a Sana'a	465 465 475 569 600 538 434 500 500 500 500 454 452 481 446 475 521 495 481 475 500 Current Month 235 220 218 245 300 270 235 233 240 240 250 238 200 238 200 238 243	433 434 475 471 471 471 471 471 471 471 471 472 473 477 474 477 477 477 477 477 478 479 479 479 479 479 479 479 479 479 479	440 440 440 430 475 483 500 514 474 450 500 473 475 500 473 466 495 443 475 500 Previou 3 M 220 200 200 220 220 220 220 220 220 22	426 425 430 458 473 490 458 460 458 449 470 421 421 424 475 485 490 475 SPERIOR 6 M 188 200 188 210 189 185 210 200 200 200 200 200 200 200 200	341 341 341 341 341 341 341 341 341 341	I M	3 M	6 M	Pre-Crisis	Commodity	Abyan Addaleh Aden Al Baidha Al Jawf Al Mahre	Month 310 353 350 295 338 335 350 295 300 300 35	300 280 290 290 270 280 290 275 328 300 300 300 300 225 288 300 206 225 288 300 206 225 288 300 206 225 288 300 206 225	300 280 280 280 280 280 350 270 300 278 280 300 300 300 300 300 300 350 Previous 3 M 250 200 313 300 300 300 350 250 250 313 300 313 300 316 313 300 316 325 338 3275 328	300 300 300 300 300 300 300 300 300 300	2114 2124 2134 2134 214 214 214 214 214 214 214 214 214 21	I M	3 M	6 M	Pre-Crisis
Commodity	Addaleh Adden Al Hodieda Al Jawf Al Hodieda Al Jawf Al Mahweet Amran Dhamar Hadramout Hajja libb Laheg Mareb Rayma Sa'ada Sana'a city Shabwa Soqatra Taiz Governorate Abyan Addaleh Aden Al Baidha Al Hodieda Al Jawf Al Mahweet Amran Dhamar Hadramout Hajja libb Laheg Mareb Rayma Sa'ada Sana'a city Shabwa Soqatra Taiz	465 465 475 569 600 538 434 500 500 516 454 457 516 481 446 475 521 495 483 475 464 575 500 Current Month 235 220 238 240 250 238 250 238 250 238	433 434 477 471 471 471 471 500 500 500 500 474 445 479 499 495 475 477 478 485 485 I M 220 200 200 200 220 220 220 220 220 22	440 440 440 430 440 430 475 483 500 514 474 450 500 473 475 500 493 466 495 443 481 500 Previou 200 200 200 200 200 200 200 200 200 2	426 425 430 458 473 490 456 456 449 470 421 443 475 465 429 429 450 58 470 470 475 480 490 490 490 490 490 490 490 49	341 341 341 341 341 341 341 341 341 341	I M	3 M	6 M	Pre-Crisis	Commodity	Abyan Addaleh Aden Al Baidha Al Hodieda Al Jawf Al Mahrea Al Baidha Al Hodieda Al Jawf Al Baidha Al Hodieda Al Jawf Al Mahrea Al Mahrea Al Mahrea Al Mahrea Bladha Bladha Al Mahrea Bladha	Month	300 280 280 290 270 280 290 275 328 300 300 300 300 300 280 280 280 300 280 280 280 280 280 280 300 280 280 280 280 280 280 280 280 280 2	300 280 280 280 280 350 270 300 278 280 300 300 300 300 300 300 300 350 300 350 280 280 250 300 250 300 250 300 250 300 250 300 313 300 313 300 3163 325 338 275	300 300 300 300 300 300 300 300 300 300	2114 2124 2134 2134 214 214 214 214 214 214 214 214 214 21	I M	3 M	6 M	Pre-Crisis