



Monthly Market Monitor

HIGHLIGHTS

KARAMOJA

 In August, the overall average retail price for maize grain and sorghum fell by 43% and 39%, respectively, compared to July. Price declines were noted across all major markets of Karamoja, more so in Moroto and Napak;

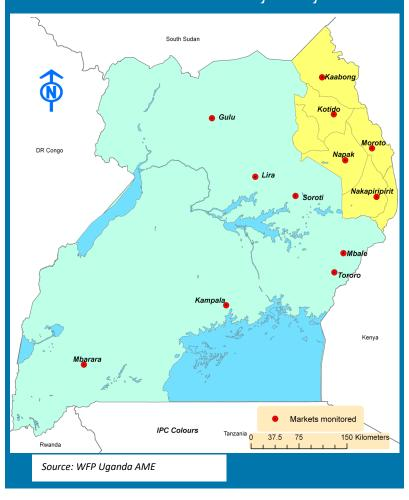
WFP UGANDA

- Compared to 2017, the overall average retail price for maize grain, sorghum and beans declined by 46%, 40% and 2%, respectively. Generally, the prices for maize grain and sorghum remained markedly lower than 2017 levels in all markets;
- Overall, the average retail prices for staple foods have remained lower than the long term (2013-2107) average. The prices for maize grain and sorghum declined by 41% and 35%, respectively
- In August, the terms of trade for goats and the daily labor wage rate against maize grain improved by 66% and 71%, respectively compared to July. Similarly, the terms of trade against maize grain remained significantly higher than 2017 levels.

REST OF THE COUNTRY

- While the overall average retail price for maize grain declined by 18% in August, compared to July, due to improved supplies from the first season harvest, the price for sorghum remained fairly stable. In Lira, sorghum price reduced by 53%;
- In August, the overall average retail prices for maize grain, sorghum and beans were below 2017 levels by 48%, 32% and 19%, respectively. This is attributed to surplus in 2018, coupled with low demand. Beans and sorghum prices remained high in Gulu.

The Uganda Market Price Update is produced by the Analysis, Monitoring and Evaluation (AME) Unit of the World Food Programme Uganda on a monthly basis. Price data collected by staff at WFP Sub offices in Moroto, Kotido, Kaabong and Nakapiripirit is analyzed along with price data from Gulu, Kampala, Mbarara, Soroti, Tororo, Lira and Mbale. The update is divided into four sections; Karamoja markets, Price trends over one year, Other Markets and table on Price changes.



Markets Monitored & Analyzed by WFP

WFP

For further information please contact the AME unit WFP Uganda

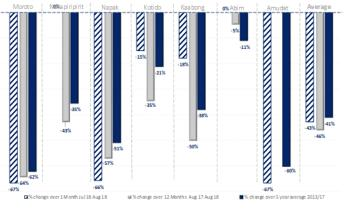
Anders PETERSSON Analysis, Monitoring & Evaluation, Head. anders.petersson@wfp.org Hamidu TUSIIME Food Security & Market Analyst hamidu.tusiime@wfp.org Nathan LOWANYANG Programme Associate nathan.lowanyang@wfp.org

Published on: 30/09/2018

SECTION ONE: KARAMOJA SUB-REGION

CEREALS

Figure 1. Maize grain retail price changes Aug –2018

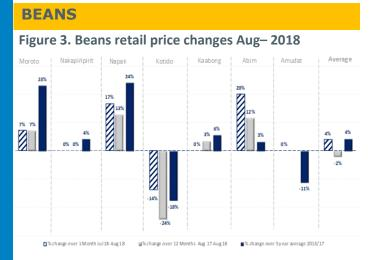


In August, the overall average retail price for maize grain fell by 43%, compared to July. The decline was significant in Moroto (67%), Amudat (67%) and Napak (66%), due to improved supplies from the ongoing harvest. The average retail price remained stable in Nakapiripirit and Abim. Moroto and Amudat had the least prices for maize grain, with a kilogram selling at UGX 500.

Compared to the same period last year, the overall price was below by 46%. The price decline was markedly higher in Moroto, Napak and Kaabong.

The overall price for sorghum in August declined by 41%, compared to the long term (2013-2017) average, more so in Moroto (64%), Amudat (60%) and Napak (51%).

Generally, the prices are likely to slightly fall in September through October.

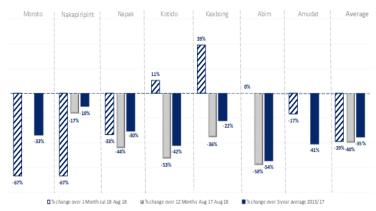


In August, the overall average retail price for beans increased minimally by 4% compared to July, but mainly in Abim, Napak and Moroto due to scarcity on markets.

The average price was above 2017 levels by 12% and 13% in Abim and Napak, respectively. In Kotido, the price remained below by 24%.

Compared to the long term (2013-2017) average, there was a minor increase in the overall average retail price by 4%. The price was higher mainly in Napak (24%) and Moroto (23%). However, Kotido and Amudat observed price declines as stocks are available on markets.





There was a decline in the overall average price for sorghum by 39% in August, compared to July. A similar trend was observed in Moroto, Nakapiripirit and Napak. However, the retail prices remained above July levels in Kaabong and Kotido by 39% and 11%, respectively. This is attributable to scarcity following a delayed harvest. Abim continues to have the least price, with a kilogram of sorghum sold at UGX 500.

Compared to the same period in 2017, the overall average retail price for sorghum reduced by 40%, more so in Abim (58%), Kotido (53%) and Napak (36%).

Sorghum overall average retail price remained below the long term (2013-2017) average by 35%. The Decline was high in Abim, Amudat and Moroto.

Average retail prices are expected to remain fairly stable as harvest are still ongoing across the region.

GOATS

Table 1: Goats retail price changes for Aug-2018

Market	Current	% Change from:		
WINKEL	Aug 2018)	Jul-18	Aug-17	Av 2013-17
Moroto	112,000	20%	17.9%	-22%
Nakapiripirit	150,000	0%	62.2%	75%
Napak	150,000	25%	71%	17%
Kotido	110,000	-17%	44.3%	26%
Kaabong	140,000	12.0%	-1.8%	21%
Abim	120,000	0%	83%	57%
Amudat	150,000	0.0%		
Average	133,143	4.7%	42.8%	25%

While the average prices for goats were above in Napak, Moroto and Kaabong during the month, compared to July, the average price fell by 17% in Kotido due to improved supplies coupled with deterioration in the animal body conditions following a dry spell experienced in June that affected the growth of both pastures and crops.

Overall, the average price for a goat remained higher in August, compared to the same period in 2017, more so in Abim, Napak and Nakapiripirit.

Compared to the long term (2013-2017) average, the price remained higher across all markets in Karamoja except Moroto. The price was significantly higher in Nakapiripirit and Abim, while Moroto saw a decline by 22%.

LABOR

Fighting Hunger Worldwide

Table 2: Changes in Daily Wage Rates Aug-2018

Market	Current	% Change from:			
WIDIKEL	Aug 2018)	Jul-18	Aug-17	Av 2013-17	
Moroto	5,000	0%	0%	0%	
Nakapiripirit	5,000	0%	67%	72%	
Napak	5,000	0%	0%	0%	
Kotido	2,000	0%	-13.5%	-10.6%	
Kaabong	5,000	0%	0%	19%	
Abim	2,000	0%	-33%	-33%	
Amudat	5,000	0.0%		66.7%	
Average	4,143	0.0%	7%	14.5%	

The daily labor wage rate remained stable in August across all districts, and this could be due to reduced demand for agricultural labor by farmers as the cropping season ends.

Compared to 2017, the average daily labor wage rate remained higher by 67% in Nakapiripirit, while in Abim and Kotido, it fell by 33% and 14%, respectively.

In August, the overall daily labor wage rate continued to be above the long term (2013-2017) average by 15%, and markedly in Nakapiripirit and Amudat. Kotido and Abim observed price declines.

SUMMARY BY DISTRICT

MOROTO

In August, the average retail price for maize grain and sorghum were lower than July levels by 67% (each), due to the replenished stocks from the ongoing harvest. Overall, the retail prices for staple foods were below 2017 and the long term average.

NAKAPIRIPIRIT

The average retail prices for maize grain and beans remained stable in August. Sorghum price fell by 67% due to improved supplies at household level. Generally, the prices for maize grain and sorghum remained lower than 2017 and the long term (2013-2017) average.

NAPAK

The average retail price for maize grain and sorghum fell by 66% and 33%, respectively in August, compared to July due to improved supplies. The price for beans increased by 17%, due to scarcity. Generally, the average retail price for maize grain and sorghum have remained lower than 2017 and the long term average.

KOTIDO

In August, the average retail price for maize grain and beans was lower than July levels by 15% and 14%, respectively due to improved supplies from the ongoing harvest. The price for sorghum remained high by 11%, and this is attributed to depleting stocks within households and on markets. Overall, the prices for staple foods continue to be below 2017 and the long term average.

KAABONG

The average price for maize grain fell by 18% in August, compared to July due to the replenishment of household stocks from the ongoing harvest, while sorghum average price increased by 38%. Generally, the prices both maize grain and sorghum were the least in the region. Compared to 2017 and the long term (2013-2017) average, prices have remained lower.

ABIM

In August, the average retail prices for maize grain and sorghum remained stable. Due to scarcity, there was an increase by 20% in the price for beans compared to July. Maize grain and sorghum prices continue to be lower than 2017 levels and the long term average. However, beans average price was high by 12% and 3% compared to 2017 and the long term average, respectively.

AMUDAT

There was fall in the average retail prices for maize grain and sorghum in August by 67% and 17%, respectively, compared to July. Compared to the long term average, the prices for staples foods were lower during the month.

TERMS OF TRADE

The major sources of income in Karamoja are from casual labour and the sale of goats. The table below shows the latest trend of purchasing power of labour and goats averaged across the seven districts in Karamoja.

Description	Aug-18	Jul-18	Aug-17
Kg of maize/goat	219	131.9	79
Kg of maize/day's wage	7.2	4.2	3.2

There was a significant increase in the terms of trade for goats and the daily labor wage rate against maize grain, compared to July. This is attributed to the continued decline in the average prices for maize grain following the ongoing harvest in Karamoja. Compared to July, earnings from the sale of goats and daily labor would buy more maize by 87 Kgs and 3 Kgs, respectively in August.

Similarly, the terms of trade for both goats and the daily labor wage rate continued to be higher than 2017 levels .

The improving terms of trade reveal better living conditions for both pastoral households and those depending on casual labor as they are able to buy more grains from their earnings.

SECTION TWO: KARAMOJA PRICES TRENDS AUG 2018 AGAINST 2017 & AVG 2013-17



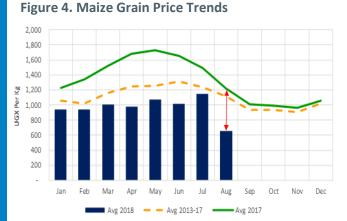


Figure 7. Maize Flour Price Trends



Figure 8. Terms of Trade Goats vs Maize grain



Figure 5. Sorghum Grain Price Trends

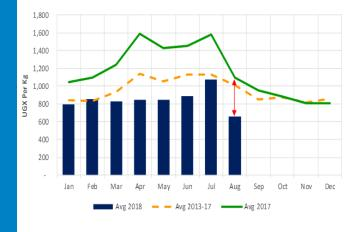


Figure 6. Beans Price Trends



Figure 9. Terms of Trade Labour vs Maize grain

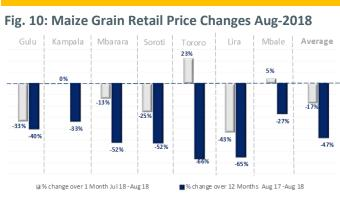


All data provided until this point has been sourced from WFP ProMIS

SECTION THREE: KAMPALA, WESTERN, NORTHERN AND EASTERN UGANDA

This section provides a snapshot of the price fluctuations and projections of beans and maize grain for selected markets in various regions of the country. Price data is collected by WFP staff at Sub offices in their respective areas of operation. The primary criteria for selecting the markets included in the analysis is their trade influence in food commodities in their respective regions and the relative consistency of data for the selected food commodities. More markets will be included in the analysis as we improve on the consistency of our data collection.

CEREALS



The overall average price for maize grain continues to reduce, with a 18% reduction observed in August, compared to July. The price fell significantly in Lira (44%) and Gulu (33%). In Tororo, the price increased by 23%.

Compared to the same period in 2017, the overall price was lower by 48%, with a similar trend noted across all markets, more so in Tororo and Lira.

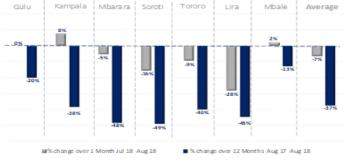
Fig. 11: Maize Grain Price Trend & projections: Oct 2018



Source: WFP AME Trends

Since March, the average retail price for maize grain has been gradually reducing following a better harvest in 2017. The prices continue to be markedly lower than 2017 and the long term average. Maize grain prices are likely to remain stable through October.

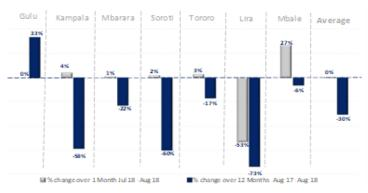




Compared to July, the overall average retail price for maize flour fell by 7% in August. Price decline was high in Lira and Soroti, due to the ongoing first season harvest.

Maize flour prices are markedly below 2017 levels, more so in Soroti and Lira. The prices are expected to keep lower through October.

Fig. 13: Sorghum Retail Price Changes Aug-2018



The overall retail price for sorghum remained stable in August, compared to July. The price fell by 53% in Lira due to the replenishment of stocks from the first season harvest. In Mbale, the price increased by 27%, possibly due to demand from Karamoja.

The overall price remained below 2017 levels, with price reductions observed in all markets except Gulu. The price remained above 2017 levels by 33% due to low supplies.

BEANS

Fig. 14: Beans Retail Price Changes Aug-2018



In August, the average price for beans went up in Lira (11%), Mbale (11%) and Mbarara (10%), due to tight supplies on the markets.

Overall, the price for bean fell by 19% compared to the same period in 2017, with a similar trend observed across all major markets except Gulu.

Fig. 15: Beans Price Trend & projections: Oct 2018



Source: WFP AME Trends

Despite a minimal increase in the average price for beans in August, the price remained below 2017 levels and the long term average. The retail price is expected to remain fairly stable in September through October due to first season harvest.

SECTION FOUR: PRICE CHANGES FOR KEY SELECTED COMMODITIES

	ail Price: August 20		Current Price (UGX)			change (%)	4.14
Region	District/Market	Major Commodities	(UGX) 500	1 M -67%	1 Y -64%	1 M	1 Y
		Maize grain (per Kg)	667	-67%	-04%		•
	Moroto	Sorghum (per Kg)	3,000	-07%	7%	1	-
	MOTOLO	Beans (per Kg)	· · · · ·				1
		Medium size goat	112,000	20%	18%	1	
		Daily labour wage	5,000	0%	0%	_	- 7 -
		Maize grain (per Kg)	600	0%	-43%		
Naka		Sorghum (per Kg)	667	-67%	-17%	1	1
	Nakapiripirit	Beans (per Kg)	2,000	0%	0%	-	-
		Medium size goat	150,000	0%	62%	-	
		Daily labour wage	5,000	0%	67%	_	1
		Maize grain (per Kg)	1,350	-2.3%	-4%	1	-
		Sorghum (per Kg)	667	-33%	-44%	1	1
1	Napak	Beans (per Kg)	2,800	17%	13%	1	-
		Medium size goat	150,000	25%	71%	1	1
		Daily labour wage	5,000	0%	0%		-
		Maize grain (per Kg)	850	-15%	-35%	1	1
		Sorghum (per Kg)	588	11%	-53%	1	1
aramoja	Kotido	Beans (per Kg)	2,200	-14%	-2.4%	1	1
		Medium size goat	110,000	-17%	44%	1	1
		Daily labour wage	2,000	0%	-14%	-	
		Maize grain (per Kg)	540	-18%	-50%	1	1
		Sorghum (per Kg)	675	39%	-36%	1	1
	Kaabong	Beans (per Kg)	3,000	0%	3%	-	-
		Medium size goat	140,000	12%	-2%	T	
		Daily labour wage	5,000	0%	0%	-	
		Maize grain (per Kg)	1,000	0%	-5%	-	
	Abim	Sorghum (per Kg)	500	0%	-58%	-	1
				20%	12%	1	÷
		Beans (per Kg)	2,400		83%	-	
		Medium size goat	120,000	0%			
		Daily labour wage	2,000	0%	-33%		•
		Maize grain (per Kg)	1,500	0%			
		Sorghum (per Kg)	833	-17%		1	
Ar	Arnudat	Beans (per Kg)	2,000	0%		-	
		Medium size goat	150,000	0%		-	
		Daily labour wage	5,000	0%			
		Maize grain (per Kg)	1,000	0%	-33%	-	1
entral	Kampala/Owin o	Sorghum (per Kg)	1,250	4%	-58%	-	1
ciitiai	Kampala/Owino	Maize flour (per Kg)	1,667	8%	-38%	T	1
		Beans (per Kg)	2,100	2%	-19%	-	1
		Maize grain (per Kg)	650	-13%	-52%	1	1
Vorter	Mharce	Sorghum (per Kg)	2,500	1%	-2.2%	-	1
Vestern	Mbarara	Maize flour (per Kg)	1,800	-5%	-48%		1
		Beans (per Kg)	2,200	10%	-21%	1	1
		Maize grain (per Kg)	475	23%	-66%	1	1
		Sorghum (per Kg)	1,000	3%	-17%	-	1
	Tororo	Maize flour (per Kg)	1,200	-9%	-40%	1	1
		Beans (per Kg)	1,950	0%	-35%	-	1
Eastern		Maize grain (per Kg)	733	5%	-2.7%	-	- i -
		Sorghum (per Kg)	1,267	27%	-27%	1	-
	Mbale	Maize flour (per Kg)	1,207	2%	-13%	-	
			1,567	11%	-13%	1	1
		Beans (per Kg)		-33%	-3.5%	1	1
		Maize grain (per Kg)	1,200			-	
	Gulu	Sorghum (per Kg)	2,000	0%	33%	_	
		Maize flour (per Kg)	2,000	0%	-20%		-
		Beans (per Kg)	3,000	0%	20%		
		Maize grain (per Kg)	525	-2.5%	-52%	1	
orthern	Soroti	Sorghum (per Kg)	525	2%	-60%	_	
_		Maize flour (per Kg)	1,125	-16%	-49%	1	1
		Beans (per Kg)	2,000	0%	-18%	-	1
		Maize grain (per Kg)	400	-43%	-65%	1	1
	Lira	Sorghum (per Kg)	300	-53%	-73%	1	1
	1.0	Maize flour (per Kg)	1,200	-28%	-45%	1	1
		Beans (per Kg)	2,000	11%	-2.0%	1	1
	1	Price increase above r	normal price flue	tuation			
emark:	-	Normal Price fluctuation					
	1	Drice increase below	normal price flue	tuation			
	•	Price increase below r	rennar price na.				