



Highlights

- The Yemeni Riyal further weakened in October 2018, and reached the record lowest during the first half of the month (peak rate recorded was 800YER/USD), losing about 240% of its pre-crisis purchasing power.
- In-country food stocks estimated at 1.1 million MT as of mid-November 2018. Wheat stock cover the national requirement for nearly three months, while rice and vegetable oil may last for one and half months. Fuel commodities (petrol diesel) continued to be scarcely available. Al Hudaydah suffers the most from scarcity of commodities across most markets due to the continued fighting.
- Retail prices of food commodities increased by 6-18% in October compared with those in September 2018, and 73-178% higher than in pre-crisis period. National average fuel prices rose in October 2018 by about 9-19% from September; and 137-261% more than those during the pre-crisis time.
- The average cost of the monthly minimum food basket in October 2018 rose by 15.7% from September, and 137% higher than the cost before the crisis.
- The Alert for Price Spikes (ALPS) indicators for all basic food items and the cost of food basket persistently maintained crisis levels in October 2018.

Contacts

Stephen AndersonCountry Director
stephen.anderson@wfp.org

WFP Yemen CO VAM Team Vulnerability Analysis and Mapping (VAM) Unit Yemen.vam@wfp.org

Macroeconomic situation

Yemen's economy has fallen to the brink of collapse by the civil war that has been ongoing for more than three and half years. The war has left more than three-quarters of the population in need of humanitarian aid and 8.4 million at risk of famine. The prolonged conflict in Yemen has unleashed a humanitarian and economic crisis on the impoverished country at unprecedented level.

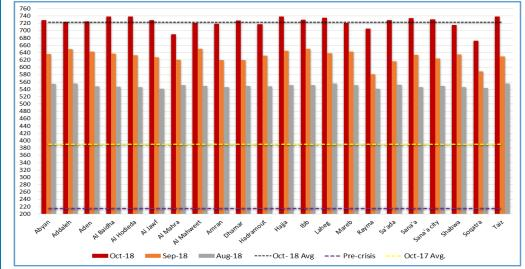
The government has not been able to pay salaries to civil servants in many parts of the country for more than a year, and the Yemen Riyal (YER) has more than halved in value against the US Dollar (USD), and soaring prices have put most of the basic commodities out of reach for millions of Yemenis, leaving them unable to afford their essential needs. Yemen's Riyal stood at 215 to the dollar in early 2015 but had dropped steadily to about 500 against the dollar in July 2018, and lost further more during the following months.

The exchange rate in the parallel markets

had reached to the record lowest in the first week of October (800YER/USD) before it started to appreciate during subsequent weeks of the month and stood at a monthly national average of about 725YER/USD — losing about 240% of its pre-crisis value (Chart 1).

Following the recent Saudi's injection of USD 200 million in the Central Bank of Yemen (CBY), the CBY has issued a statement on 22 November 2018 announcing a new official exchange rate of 522YER/USD, and the previous decree on use of floating market rates is no longer applicable. Consequently, the YER has just started to quickly recover and currently being traded between 370YER/USD and 470YER/USD in parallel markets across most of the governorates of Yemen. However, based on similar experience in the past, prices of commodities are not expected to go down with equivalent proportions and pace any time soon, take two-three months to normalize/stabilize, and thus the suffering of Yemenis is likely to continue until then.

Chart 1: Average exchange rate (YER/USD) in October 2018 and previous months



Food and fuel supply and availability

As of mid-Nov 2018, the quantity of in-country available stock of food commodities estimated at around 1.1 million MT; of which 586,884 MT is wheat (grain/flour); 56,015 MT of rice; 115,050 MT of sugar; 23,239 MT of vegetable oil; 8,120 MT of dry pulses; and about 227,302 MT of various types of canned beans and other food items. The current in-country available stock of wheat commodities expected to cover the national requirement for nearly three months, while the quantity of rice and vegetable oil may cover the needs for a little over a month and half months. As a result, most of the essential food items are abundantly available in all governorates except in Al Hodieda (due to the ongoing intensified conflict) and Socotra (caused by the cyclone and strong windy season to bring in food commodities), where the movements of traders and commodities were restricted and markets performance has been disrupted.

Regarding the supply and availability of fuel commodities, particularly diesel and petrol, the scarcity persistently continued in local markets across the country. Cooking gas is mostly available in the southern governorates while constantly in short supply in the northern parts if the country (Table 1). The quantity of fuel commodities (diesel and petrol) currently available in the country are estimated to meet the national needs only for less than a month. With that grim prospect of fuel supply, local markets will persistently suffer from severe scarcity, that in turn will continue to seriously limit the movements and supply of essential commodities into markets across the country.

Table 1: Availability of basic commodities during current month (October 2018) and previous months

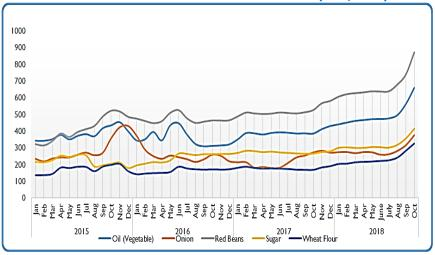
		Curr	ent	Montl	h						Prev	ious	Mont	h						3 Mo	nths	Ago				
Commodity / Govenorate	Wheat Flour	Oil (Vegetable)	Onion	Red Beans	Sugar	Cooking Gas	Diesel	Petrol	Commodity / Govenorate	Wheat Flour	Oil (Vegetable)	Onion	Red Beans	Sugar	Cooking Gas	Diesel	Petrol	Commodity / Govenorate	Wheat Flour	Oil (Vegetable)	Onion	Red Beans	Sugar	Cooking Gas	Diesel	Petrol
Abyan	AV	AV	AV	AV	AV	AV	SAV	SAV	Abyan	AV	AV	ΑV	AV	ΑV	ΑV	SAV	SAV	Abyan	AV	ΑV	AV	ΑV	AV	AV	AV	A۱
Addaleh	AV	AV	AV	ΑV	ΑV	AV	SAV	SAV	Addaleh	AV	AV	ΑV	AV	AV	AV	SAV	SAV	Addaleh	AV	AV	AV	ΑV	AV	AV	AV	A
Aden	AV	AV	AV	AV	ΑV	AV	SAV	SAV	Aden	AV	AV	ΑV	AV	AV	AV	SAV	SAV	Aden	AV	AV	AV	AV	AV	AV	SAV	SA
Al Baidha	AV	AV	AV	AV	ΑV	WAD	MNA	MNA	Al Baidha	AV	AV	ΑV	AV	AV	AV	NA	MNA	Al Baidha	AV	AV	AV	AV	AV	AV	ΑV	Α
Al Hodieda	SAV	SAV	AV	SAV	SAV	SAV	SAV	SAV	Al Hodieda	WAD	WAD	AV	WAD	WAD	SAV	SAV	SAV	Al Hodieda	WAD	WAD	WAD	WAD	WAD	SAV	SAV	SA
Al Jawf	AV	AV	AV	AV	AV	AV	SAV	SAV	Al Jawf	AV	AV	AV	AV	AV	AV	WAD	WAD	Al Jawf	AV	AV	AV	ΑV	AV	AV	AV	A۱
Al Mahra	AV	AV	AV	ΑV	ΑV	AV	AV	AV	Al Mahra	AV	AV	ΑV	AV	AV	AV	WAD	WAD	Al Mahra	AV	AV	AV	AV	AV	AV	AV	A ³
Al Mahweet	AV	AV	AV	AV	AV	SAV	SAV	SAV	Al Mahweet	AV	AV	ΑV	AV	AV	SAV	SAV	SAV	Al Mahweet	AV	AV	AV	ΑV	ΑV	SAV	SAV	SA
Amran	AV	AV	AV	AV	ΑV	SAV	SAV	SAV	Amran	AV	AV	ΑV	AV	AV	SAV	SAV	SAV	Amran	AV	AV	AV	AV	ΑV	SAV	SAV	SA
Dhamar	AV	AV	AV	AV	ΑV	SAV	SAV	SAV	Dhamar	AV	AV	A۷	AV	AV	SAV	SAV	SAV	Dhamar	AV	AV	AV	AV	ΑV	SAV	SAV	SA
Hadramout	AV	AV	AV	AV	AV	AV	SAV	SAV	Hadramout	AV	AV	A۷	AV	AV	AV	SAV	SAV	Hadramout	AV	AV	AV	AV	AV	AV	SAV	SA
Hajja	AV	AV	AV	AV	AV	SAV	SAV	SAV	Hajja	AV	AV	ΑV	AV	AV	SAV	SAV	SAV	Hajja	AV	AV	AV	AV	ΑV	SAV	SAV	SA
lbb	AV	AV	AV	AV	AV	SAV	SAV	SAV	Ibb	AV	AV	AV	AV	AV	SAV	SAV	SAV	lbb	AV	AV	AV	AV	AV	SAV	SAV	SA
Laheg	AV	AV	AV	AV	AV	AV	SAV	SAV	Laheg	AV	AV	ΑV	AV	AV	AV	SAV	SAV	Laheg	AV	AV	AV	ΑV	AV	AV	AV	A
Mareb	AV	AV	AV	ΑV	AV	AV	SAV	SAV	Mareb	AV	AV	ΑV	AV	AV	AV) WAD	Mareb	AV	AV	AV	ΑV	AV	AV	AV	Α
Rayma	AV	AV	AV	AV	AV	SAV	SAV	SAV	Rayma	AV	AV	ΑV	AV	AV	SAV	SAV	SAV	Rayma	AV	AV	AV	ΑV	AV	SAV	SAV	SA
Sa'ada	AV	AV	AV	AV	AV	SAV	SAV	SAV	Sa'ada	AV	AV	AV	AV	AV	SAV	SAV		Sa'ada	AV	AV	AV	ΑV	AV	SAV	SAV	SA
Sana'a	AV	AV	AV	AV	AV	SAV	SAV	SAV	Sana'a	AV	AV	ΑV	AV	AV	SAV	SAV	SAV	Sana'a	AV	AV	AV	ΑV	AV	SAV	SAV	SA
Sana'a city	AV	AV	AV	AV	AV	SAV	SAV	SAV	Sana'a city	AV	AV	ΑV	AV	AV	SAV			Sana'a city	AV	AV	AV	AV	ΑV	SAV	SAV	SA
Shabwa	AV	AV	AV	AV	AV	SAV	SAV	SAV	Shabwa	AV	AV	ΑV	AV	AV	SAV			Shabwa	AV	AV	ΑV	ΑV	ΑV	SAV	SAV	SA
Soqatra	NA	AV	AV	NA	AV	SAV	SAV	SAV	Soqatra	SAV	AV	ΑV	NA	AV	SAV			Soqatra	WAD		WAD		WAD		SAV	SA
Taiz	AV	AV	AV	AV	AV	SAV	SAV	SAV	Taiz	AV	AV	AV	AV	AV	SAV	SAV	SAV	Taiz	AV	AV	AV	AV	AV	SAV	SAV	SA
AV	Availal	ole							AV	Availa	ble							AV	Availab	le						
WAD	Widely	Availa	ble						WAD	Widel	y Availa	ble						WAD	Widely	Availal	ble					
SAV	Sparse	rly Ava	ilable						SAV	Sparse	erly Ava	ilable						SAV	Sparser	ly Avai	lable					
MNA	Mostly	Not A	/ailable	2					MNA	Mostly	Not Av	ailabl	le					MNA	Mostly	Not Av	ailable					
NA	Not A	ailable							NA	Not A	vailable							NA	Not Av	ailable						

Retail prices of food commodities and cost of minimum food basket

Following the rapid depreciation of Yemen Riyal against foreign currencies since September 2018 and further deteriorated during October, prices of food commodities exceptionally roared across most governorates of Yemen. The fast increasing prices of food commodities have systematically followed the trends of the devaluation, which reached to the record worst level in October 2018.



Chart 2: Price trends of main food commodities (YER/Unit)

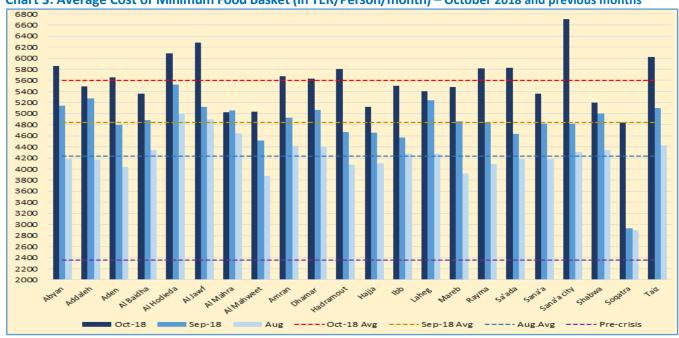


In October 2018, the national average retail prices of wheat flour, red beans, sugar, and vegetable oil sharply increased by 15%, 18%, 16% and 17%, respectively, compared with the prices reported the previous month. Moreover, the prices of those same basic food items were 138%, 178%, 92%, and 94%, respectively, higher than those recorded before the crisis (Chart 2). Price increases markedly vary across governorates (Annexes 1, 3, and 4).

The skyrocketing prices of food commodities were mainly caused by the currency crisis coupled with other factors that reportedly include increased transportation costs due to shortages and high prices of fuel; hoarding of commodities by speculating traders; movement restrictions and insecurity associated with the ongoing escalated conflicts that led to further disintegration of markets; double taxation of commodities; lack of foreign currency in banks and heavy reliance of importers on parallel foreign exchange markets; and lack of credits for traders and dysfunctionality of banking systems. Governorates including Hodieda and Sa'ada that are experiencing intensified conflicts continued to suffer the most from soaring prices of basic commodities.

Due to the sharp increase of prices of basic food commodities, the national average monthly per capita cost of minimum food basket steeply rose by about 15.7% in October 2018 from the cost reported for the month before (gone up from 4,840 YER in September to 5,600 YER in October 2018). Moreover, the cost of food basket in October 2018 is 137% higher than in the pre-crisis period. During the month of reporting, the cost of minimum food basket significantly exceeded the national average in Al Hodieda, Aden, Abyan, Al Jawf, Taiz, Amran, Dammar, Hadramout, Rayma, Sa'ada, and Sana'a city governorates, suggesting that markets in those governorates became more disintegrated than the previous months due to challenges of movements of traders and essential goods as well as other reasons mentioned in the previous section (Char 3).

Chart 3: Average Cost of Minimum Food Basket (in YER/Person/month) - October 2018 and previous months

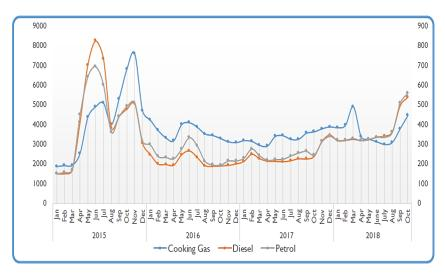




Retail prices of fuel

In October 2018, the prices of all types of commodities continued rise dramatically. Compared with prices reported in September 2018, the national average prices of cooking gas, diesel and petrol increased in October by 18%, 9%, and 10%, respectively. Moreover, the national average prices of cooking gas, petrol, and diesel in October 2018 were 138%, 261%, and 257%, respectively, higher than in precrisis period (Chart 4). Main reasons for scarcity and soaring prices of fuel include low level of imports, currency crisis, and poor supply into local markets.

Chart 4: Price Trend of fuel commodities (YER/Unit)

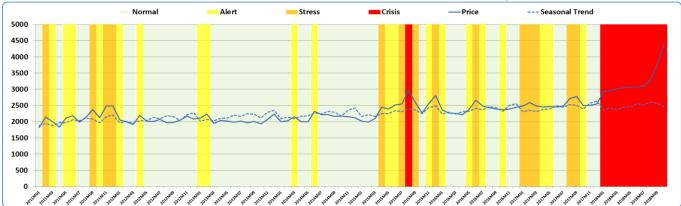


Although the scarcity and high prices of fuel commodities have affected most of the governorates, particularly those experiencing continued and intensified conflicts such as Hodieda, Sa'ada, Hajja, and Sana'a as well as other neighboring areas are suffering from highest prices (Annexes 2, 3, and 4 contain more details).

Alert for Price Spikes (ALPS)

The Alert for Price Spikes (ALPS) indicator developed for each of the basic food commodities in Yemen using historical market data on the monthly national averages from January 2011 to October 2018. The results of the ALPS analysis reflect the changes in the prices and availability of essential food commodities as well as the cost of the minimum food basket. According to the results of the analysis for the month of October 2018, the ALPS indicators for all the basic food commodities (wheat flour, vegetable oil, red beans, and sugar) continued to be on crisis level since the beginning of the year. Caused by persistently worsening situation on those indicators, coupled with the rapidly rising prices of food commodities in the past few months, the ALPS indicator for the monthly cost of the minimum food basket has remained at its crisis level since January 2018 (Chart 5).

Chart 5: ALPS for the cost of minimum basic food basket – October 2018 and monthly trends since 2011



For methodological notes related to the ALPS, please refer our previous reports.

As a result of the multi-faceted impacts of the ongoing war that led to the record highest prices of basic commodities coupled with diminished income sources, and further worsened by the lowest purchasing power of Yemeni Riyals and exhaustion of coping strategies, significant proportions of Yemenis may likely to fall into catastrophic situations and millions to continue to be at greatest risk of famine without humanitarian aid.



Annex 1: Graphs on weekly trends of prices of selected basic food commodities

Chart 6: Retail prices of wheat flour (YER/Kg) by governorates, 1st week of Oct. 2017 - 2nd week of Nov. 2018

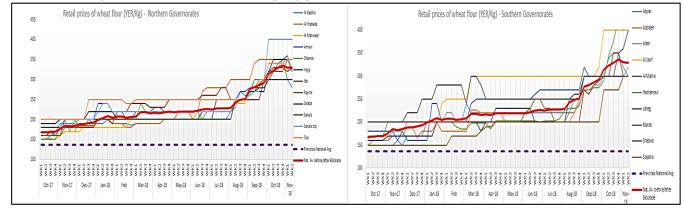


Chart 7: Retail prices of red beans (YER/Kg) by governorates, 1st week of Oct. 2017 – 2nd week of Nov. 2018

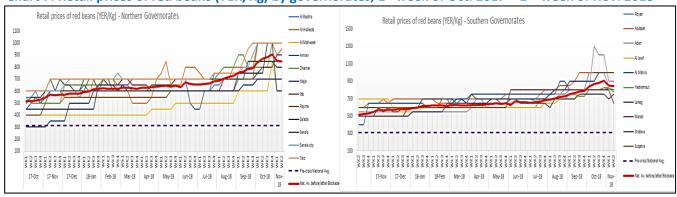


Chart 8: Retail prices of veg. oil (YER/L) by governorates, 1st week of Oct. 2017 – 2nd week of Nov .2018

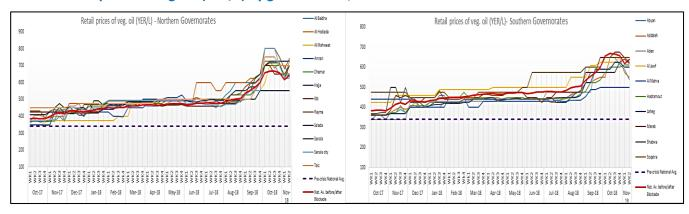
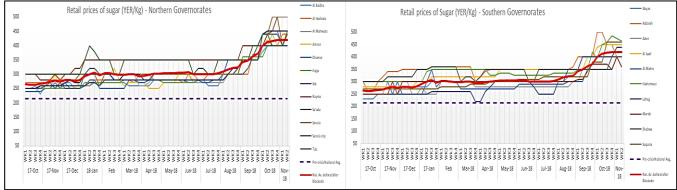


Chart 9: Retail prices of sugar (YER/Kg) by governorates, 1st week of Oct. 2017 – 2nd week of Nov.2018





Annex 2: Graphs on weekly trends of prices of fuel commodities and exchange rates

Chart 10: Retail prices of cooking gas (YER/18Kg) by governorates, 1st week of Oct. 2017 – 2nd week of Nov. 2018

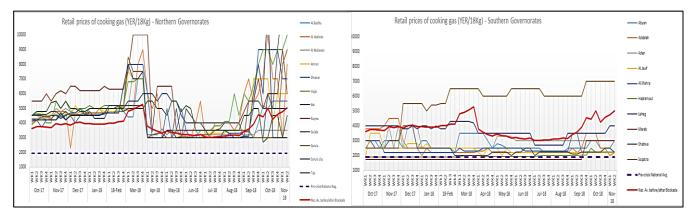


Chart 11: Retail prices of diesel (YER/L) by governorates, 1st week of Oct. 2017 – 2nd week of Nov. 2018

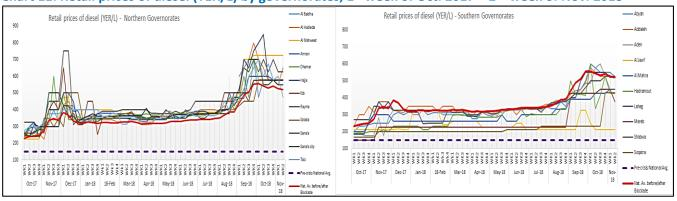


Chart 12: Retail prices of petrol (YER/L) by governorates, 1st week of Oct. 2017 – 2nd week of Nov. 2018

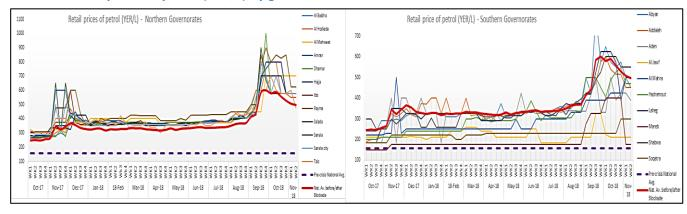
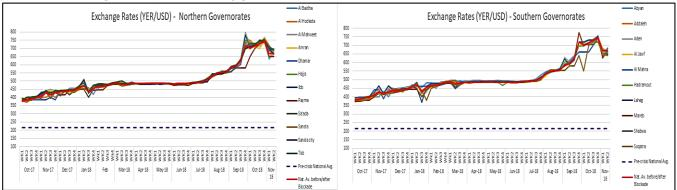


Chart 13: Exchange rates (YER/USD) by governorates, 1st week of Oct. 2017 – 2nd week of Nov. 2018





Annex 3: Average retail prices of basic commodities by governorate – October 2018 (current month) and previous months

_			P	revio	ous P	eriod		Direction	n of Chan	ge	_			- 1	Previ	ous P	eriod		Directio	n of Chang	ge
Governorate	Commodity	Current Month	I M	3 M	6 M	Pre-Crisis	(+/- 5%)	(+/-10%)	(+/-10%)	(+/-10%)	Governorate	Commodity	Current Month	I M	3 M	6 M	Pre-Crisis	(+/- 5%)	(+/-10%)	(+/-10%)	(+/-10%)
	Cooking Gas	2750	2500	2375	3125	1925	÷	ŵ	4	ŵ		Cooking Gas	8750	6500	3650	3000	1925	會	·	ŵ	ŵ
	Diesel	569	444	339	291	150	P	· ·	牵	r r		Diesel	575	513	383		150	•	•	· ·	•
_	Oil (Vegetable)	641		433	445	341	-	· ·	•	· ·		Oil (Vegetable) Onion	719 300	575 300	479 225	-	341 217	<u>@</u>	n n	· P	帝
Abyan	Onion Petrol	400 588		400 345	288 318	217 158	0	•	中中	<u>ቀ</u>	Hajja	Petrol	744	586	383		158	•	n n	r r	Tr Tr
Ab A	Red Beans	1000		650	650	313	·	- Tr	n n	n n	_ <u>_</u>	Red Beans	700	638	600		313	-	P	æ	r r
	Sugar	400		300	300	214	帝	®	₽	r r		Sugar	390	360			214	-	P	r r	₩.
	Wheat Flour	335		220	220	137	•	•	•	· ·		Wheat Flour Food Basket	300 5156	280		3671	137 2383		₽ ₽	P P	<u>क</u>
	Food Basket	5896	5172	3907	3904	2383	f	•	牵	命		TOOG DASKEL	3130	4070	13033	3071	2303		TP.	TEV .	T
	Cooking Gas	3000	2675	2200	2325	1925	ŵ	· ·	ŵ	ŵ		Cooking Gas	4750	3000		5875	1925	r Pr	P	-	r r
	Diesel	544		344	309	150	P	ŵ	牵	牵		Diesel	578	506	378	_	150	帝	•	· P	r r
ے	Oil (Vegetable)	625		434	448	341	ŵ	· ·	命	r		Oil (Vegetable) Onion	675 325	585 250	460 175		341 217	n n	n n	n n	r r
ale	Onion	300 543		225 340	200 298	217 158	e e	n n	P P	P P	qql	Petrol	578	620			158	- Tr	r P	· · ·	e e
Addaleh	Red Beans	1000		763	700	313		•	•	r r		Red Beans	788	700	_	-	313	ŵ	ŵ	ŵ	r
`	Sugar	475		350	340	214	ŵ	· ·	命	P		Sugar Wheat Flour	400 328	350 263	300 270		137	•	n n	r r	•
	Wheat Flour Food Basket	300 5516	300 5294	200	220	137 2383	-	•	P	n n		Food Basket	5537		4368		2383	命	n n	命	<u> </u>
	rood basket	3316	3294	3040	3980	2303		P	帝	牵											
	Cooking Gas	3000	3000	3000	2500	1925	-	-	₽.	P		Cooking Gas	3500			3500	1925		ŵ		兪
	Diesel	546		334	353	150	· ·	· P	r r	P		Oil (Vegetable)	550 608	463 558		-	150 341	<u>•</u>	n n	r r	•
_	Oil (Vegetable) Onion	650 375		475 238	430 238	341 217	•	•	⊕	•	60	Onion	350	300	288		217	•	n n	命	r r
Aden	Petrol	411	-	330	308	158	<u>•</u>	命	中	命	Laheg	Petrol	554	498	328		158	· ·	•	· P	r r
ĕ	Red Beans	1125		725	600	313	·	· ·	₽	r r	ت	Red Beans	975	900	700		313	-	P	P	P
	Sugar	350		280	280	214	-	•	•	•		Sugar Wheat Flour	400 300	388	250		214 137		P P	P P	P
	Wheat Flour Food Basket	300 5687	275 4823	200 3815	200 3589	137 2383	•	re re	中中	中		Food Basket	5442			3826			Tr Tr	帝	· · · · · · · · · · · · · · · · · · ·
	. oog pasket	3007	.525	2013	5507	2303	T	-	Tr.	- Tr											
	Cooking Gas	5300	3250			1925	P	ŵ	牵	ŵ		Cooking Gas	3000	2063		1750		命	n n	r r	n n
	Diesel	554		375	350	150	9	· ·	·	ŵ.		Oil (Vegetable)	438 663	419 594			150 341	□	n n	n n	帝
lha	Oil (Vegetable) Onion	688 350		471 225	461 325	341 217	e e		₽	r r	-g	Onion	475	325			217	rer re	P P	nr np	rgs rgs
Baidha	Petrol	638	575	375	350	158	•	· ·	r ·	r P	Mareb	Petrol	400	313			158	ŵ	r	ŵ	命
I B	Red Beans	700		613	600	313	-	•	•	•	2	Red Beans Sugar	800 365	800 333	300		313 214	-		r r	r r
`	Sugar Wheat Flour	395 325		265	270 195	214 137	命	n n	中中	命		Wheat Flour	365	275	200	-	137	·	帝	帝	<u>ዋ</u>
	Food Basket	5400	4919			2383	- Tr	· · · · · · · · · · · · · · · · · · ·	Tr Tr	Tr Pr		Food Basket	5524	_		3645	2383	®	r r	r r	r r
												CII: C	5750	E701	25-		1000				
	Cooking Gas Diesel	7550 625	6088	3500 400	5000 321	1925	•	r r	4	命		Cooking Gas Diesel	5750 663	5700 625	3525 450	390	1925 150	-	n n	⊕ ⊕	帝
la	Oil (Vegetable)	713		575	474	341	•	- 中	<u>ጥ</u>	命		Oil (Vegetable)	788	614	499		341	•	P P	Tr Tr	nr nr
je je	Onion	400	300	300	213	217	· ·	· ·	r ·	P	па	Onion	425	400	300		217	-	•	· P	P
<u>ک</u>	Petrol	688		380	358	158	•	·	•	r r	Rayma	Petrol	831	669	430		158 313	· · · · · · · · · · · · · · · · · · ·	n n	· P	•
=	Red Beans Sugar	1000 405		713 290	563 290	313 214	命	n n	命	<u>ቀ</u>	~	Red Beans Sugar	1000 448	700 400			214	n n	命	r r	· · · · · · · · · · · · · · · · · · ·
^	Wheat Flour	350		285	195	137	- TF	· · · · · · · · · · · · · · · · · · ·	Tr Tr	n n		Wheat Flour	315	283	200	-	137	· ·	n n	· ·	r r
	Food Basket	6134	5555	4826	3528	2383	· Pr	e	r ·	P		Food Basket	5857	4876	3695	3599	2383	命	ŵ	r	命
	lo 1: 0	2200	2200	2200	2200	1005						Cooking Gas	6000	4875	4000	3000	1925	ŵ	· ·	Ŷ	帝
	Cooking Gas Diesel	2200 220	2200 268			1925	•	-	0	P P		Diesel	580	444	373		150	rer rer	r r	n n	nr nr
	Oil (Vegetable)	631	599	500	498	341		ŵ	命	n n		Oil (Vegetable)	550	513			341	-	•	ŵ	命
¥	Onion	188	175	188	150	217	0		•	4	ф	Onion	350	300			217	·	P	-	₽
=	Petrol	214		185	225	158	-	n n	-	r r	Sa'ada	Petrol Red Beans	675 988	563 750	380 600		158 313	帝	P P	P P	r r
◀	Red Beans Sugar	800 448		613 350	600 320	313 214	•	n n	r r	P P	",	Sugar	448	345	300		214	e e	T T	n n	Tr Tr
	Wheat Flour	400		300	300	137	•	· ·	•	ŵ		Wheat Flour	343	270			137	r r	•	æ	⊕
	Food Basket	6283	5131	4770	4733	2383	·	會	₽	牵		Food Basket	5872	4672	4063	3677	2383	會	P	r P	P
	Carlina Car	2250	2875	2200	2450	1925	. 8.			•		Cooking Gas	3000	3250	3350	3200	1925		4	-	r r
	Cooking Gas Diesel	416		300	260	150	-	•	n	中中		Diesel	700	650	375		150	-	P	æ	# P
ا ا	Oil (Vegetable)	500		431	430	341	-	*	·	r r		Oil (Vegetable)	711	588	475	_	341	· ·	•	æ	•
	Onion	400		300	250	217	-	•	•	·	<u>a</u> -	Onion Petrol	300 575	263 625	300 375		217 158	命	_		•
Σ	Petrol Red Beans	416 800	390 800	300 750	250 750	158 313	-	•	•	r r	Sana'a	Red Beans	850	775			313		中中	rPr	· · · · · · · · · · · · · · · · · · ·
₹	Sugar	350	_	290		214		•	n n	n n		Sugar	460		300	300	214	r r	n	æ	r r
	Wheat Flour	300	305	270	250	137	-	®	₽	P		Wheat Flour	300	275		3689	137	-	n n	n n	r r
	Food Basket	5068	5092	4567	4337	2383	-	·	r r	·		Food Basket	5388	4837	3795	3689	2383	P	P	帝	⊕
	Cooking Gas	3500	3275	3200	3000	1925	-		牵	牵		Cooking Gas	6000			3000		ŵ	Ŷ	命	帝
1	Diesel	725	656	385	380	150	P	· ·	·	r r		Diesel	595	594	_	350	150	_	P	r r	r r
eet	Oil (Vegetable)	675		500	489	341	· ·	n n	•	r r	city	Oil (Vegetable) Onion	775 375	544 288		495 300	341 217	企	P P	r r	e e
Mahweet Al Mahra Al Jawf Al Hodieda	Onion Petrol	350 700		238 370	300	217 158	4	命	命	<u>ቀ</u>	a c	Petrol	606	600		360	158	- PP	P P	TP TP	帝
Σ	Red Beans	663	600	500	425	313	•	•	*	- P	Sana'a	Red Beans	1000	813	713	700	313	帝	·	· P	•
₹	Sugar	400		270		214	P	· ·	r r	•	S	Sugar Wheat Flour	448 400	350 275			214 137	· •	n n	r r	<u> </u>
	Wheat Flour Food Basket	300 5067	275 4561	220 3730		137 2383	<u></u>	n n	中	r r	L	Food Basket	6747			4023		· · · · · · · · · · · · · · · · · · ·	中中	命	· · · · · · · · · · · · · · · · · · ·
	Cooking Gas	6000	5000			1925	•	· ·	r r	•		Cooking Gas	2313			2063				•	•
	Oil (Vegetable)	595 700		385 500	353 481	150 341	命	· •	命	中中		Oil (Vegetable)	506 588	434 563		308 443	150 341	<u>•</u>	n n	rPr	· · · · · · · · · · · · · · · · · · ·
Ę	Onion	463		238		217	nr P	rgs rgs	<u>ጥ</u>	Tr Tr	۸a	Onion	300	263		263	217	•	T P	n n	nr nr
Amran	Petrol	744		383	363	158	· ·	®	· P	P	Shabwa	Petrol	588	466		313	158	· Pr	P	P	企
₹	Red Beans	850 410			713	313	-	n n	•	n n	동	Red Beans Sugar	750 363	725 350		713 343	313 214	-	₽	-	⊕ ⊕
	Sugar Wheat Flour	333		280 220	255 225	214 137	命	•	中	命		Wheat Flour	313	300		250	137		₽	•	The state of the s
	Food Basket	5729	4981			2383	ar Ar	- An	T P	r P		Food Basket	5213			4324		-	P	r r	re re
	Cooking	****	F24-	200-	275	100						Continue	7000	(22	162-		100				
	Cooking Gas Diesel	9000 576	5200 556	3000 375	3750 371	1925 150	<u>•</u>	•	中中	命		Cooking Gas Diesel	7000 280	6250 230		200	1925 150	e e	e e	P P	e e
	Oil (Vegetable)	700		474	481	341	·	· · · · · · · · · · · · · · · · · · ·	Tr Tr	Tr Pr		Oil (Vegetable)	650	600		475	341		· · · · · · · · · · · · · · · · · · ·	nr nr	PP PP
nar	Onion	425	313	200	225	217	P	·	₽	P	tra	Onion	700	550	500	500	217	帝	ŵ	r r	r r
Dhamar	Petrol Ped Boons	576 850		375	364	158	-	e	ŵ.	r r	Soqatra	Petrol Ped Boons	248	230		230	158		-		·
	Red Beans Sugar	850 430		700 275	700 278	313 214	•	· •	命	命	××	Red Beans Sugar	750 420	335	318	600 295	313 214	命	÷	n n	<u> </u>
	Wheat Flour	328	293	220	220	137	ar Ar	- Ar	Tr Tr	Tr Pr		Wheat Flour	270	200	215	195	137	ar fir	T P	帝	Tr Tr
	Food Basket	5678	5102	3985	3997	2383	P	æ	·	P		Food Basket	4901	2975	3096	3625	2383	帝	P	P	帝
	Cooking Gas	2313	2025	1988	1963	1925	· ·	· fr	Ŷ	命		Cooking Gas	3675	4750	3500	5250	1925	4		4	
	Diesel	470		301	287	150	- N	· · · · · · · · · · · · · · · · · · ·	Tr Tr	Tr Pr		Diesel	639	563		331	150	· · · · · · · · · · · · · · · · · · ·	•	帝	企
Ħ	Oil (Vegetable)	594	516	445	443	341	P	· ·	r r	r r		Oil (Vegetable)	738	544	485	488	341	· ·	•	· •	⊕ ⊕
<u>ء</u>	Onion	338		206	169	217	ŵ	· ·	•	ŵ	. <u>Ľ</u>	Onion	400	288	225		217	· P	P	P	r r
Hadramout	Petrol Red Beans	491 806	_	308 681	290 625	158 313	0	P	ጥ ጥ	命	Taiz	Petrol Red Beans	613 1000	531 888		330 700	158 313	· · · · · · · · · · · · · · · · · · ·	n n	P P	e e
Η̈́	Sugar	448		328	338	214	·	· · · · · · · · · · · · · · · · · · ·	Tr Tr	Tr Pr		Sugar	420	375		350	214	帝	- 中	帝	帝
-	Wheat Flour	359	273	204	197	137	P	·	r r	r r		Wheat Flour	340	290	250	250	137	命	ŵ	ŵ	r
	Food Basket	5831	4688	3773	3615	2383	ŵ	÷	•	牵		Food Basket	6058	5125	4355	4362	2383	命	Ŷ	命	牵

Annex 4: Average retail prices by commodity during current month (October 2018) and previous months

pr	<u>evious</u>	mon	ths																		
		Current		Previou	s Period			Direction	of Chang				Current		Previou	s Period		ı	Direction		
Commodity	Governorate	Month	I M	3 M	6 M	Pre-Crisis	(+/- 5%)	(+/-10%)	+	, ,	Commodity	Governorate	Month	I M	3 M	6 M	Pre-Crisis	(+/- 5%)	, ,	(+/-10%)	,
	Abuses	2750	2500	2375	3125	1925	I M	3 M	6 M	Pre-Crisis		Abusan	569	444	339	291	150	I M	3 M	6 M	Pre-Crisis
	Abyan Addaleh	3000	2675	2200	2325	1925	n n	命	4	f f		Abyan Addaleh	544	450	339	309	150	P P	P	P P	P P
	Aden	3000	3000	3000	2500	1925	-	-	n	•		Aden	546	451	334	353	150	P	P	P	·
	Al Baidha	5300	3250	3000	3300	1925	•	•	•	•		Al Baidha	554	663	375	350	150	•	n n	n n	· ·
<u>ν</u>	Al Hodieda Al Jawf	7550	6088 2200	3500 2200	5000 2300	1925 1925	<u>•</u>	<u> </u>	<u>•</u>	r r		Al Hodieda Al Jawf	625	268	400	321 243	150 150		<u> </u>	P	· · · · · · · · · · · · · · · · · · ·
	Al Mahra	2250	2875	2300	2450	1925	•	-		- Tr		Al Mahra	416	390	300	260	150	P	n n	n n	P T
	Al Mahweet	3500	3275	3200	3000	1925	·	_	P	•		Al Mahweet	725	656	385	380	150	P	P	P	P
as	Amran	6000	5000	3300	3000	1925	•	· P	·	•		Amran	595	535	385	353	150	P	P	P	P
ooking Haj	Dhamar Hadramout	9000 2313	5200 2025	3000 1988	3750 1963	1925 1925	n n	•	n n	₽	<u> </u>	Dhamar Hadramout	576 470	556 439	375 301	371 287	150 150	•	n n	P P	P P
Ġ	Hajja	8750	6500	3650	3000	1925	Ŷ	命	n n	•	Diesel	Hajja	575	513	383	340	150	r r	r r	帝	帝
00	Ibb	4750	3000	3125	5875	1925	•	· P	4	•		Ibb	578	506	378	345	150	P	P	P	P
ŭ	Laheg	3500	3500	2700	3500	1925	-	P	-	r		Laheg	550	463	339	305	150	P	P	P	•
	Mareb Rayma	3000 5750	2063 5700	1750 3525	1750 6600	1925 1925	<u>•</u>	命	4	P P		Mareb Rayma	438 663	419 625	225	225 390	150 150	•	n n	中中	命
	Sa'ada	6000	4875	4000	3000	1925	•	T P	•	₽		Sa'ada	580	444	373	354	150	· ·	· ·	n n	n n
	Sana'a	3000	3250	3350	3200	1925	•	4	-	Ŷ		Sana'a	700	650	375	374	150	P	P	P	P
	Sana'a city	6000	5050	3000	3000	1925	•	命	•	•		Sana'a city	595	594	363	350	150	-	P	P	P
	Shabwa Soqatra	2313 7000	2175 6250	2188	2063 6125	1925 1925	n n	₽	n n	r r		Shabwa Soqatra	506 280	434	333 220	308	150 150	n n	n n	命	ጥ
	Taiz	3675	4750	3500	5250	1925	- T	- Tr	- P	r r		Taiz	639	563	364	331	150	n n	n n	n n	n n
l.									-4.Ch						<u> </u>				Dina selson	-4.Ch	
Commodity	Governorate	Current			s Period		(+/- 5%)		of Chang	(+/-10%)	Commodity	Governorate	Current			s Period			(+/-10%)		
		Month	I M	3 M	6 M	Pre-Crisis	I M	3 M	6 M	Pre-Crisis			Month	IM	3 M	6 M	Pre-Crisis	I M	3 M	6 M	Pre-Crisis
	Abyan	588	575	345	318	158	-	P	P	·		Abyan	1000	800	650	650	313	Ŷ	P	P	P
1	Addaleh	543	475	340	298	158	Ŷ	P	P	•	1	Addaleh	1000	938	763 725	700	313	•	•	•	P P
1	Aden Al Baidha	411 638	395 575	330 375	308 350	158 158	<u> </u>	命	r r	φ •	1	Aden Al Baidha	700	800 700	725 613	600	313 313	•	命	<u>ቀ</u>	n n
	Al Hodieda	688	606	380	358	158	r r	e	P	•		Al Hodieda	1000	800	713	563	313	·	· P	•	•
1	Al Jawf Al Mahra	214 416	268 390	185 300	225 250	158 158	U	n n		•	1	Al Jawf Al Mahra	800 800	750 800	613 750	600	313 313	P	Ŷ	P	n n
	Al Mahra Al Mahweet	700	390 513	370	380	158 158	<u> </u>	n n	P P	₽		Al Mahra Al Mahweet	663	600	750 500	425	313 313	•	•	•	P P
	Amran	744	575	383	363	158	r	e	•	•	v	Amran	850	775	600	713	313	·	· P	·	•
0	Dhamar	576	656	375	364	158	•	e	· P	•	an	Dhamar	850	850	700	700	313	-	· ·	n n	•
Petrol	Hadramout Hajja	491 744	488 586	308 383	290 365	158 158	<u></u>	- 中	命	₽	Red Beans	Hadramout Hajja	806 700	738 638	681	625 600	313 313	<u>₽</u>	命	命	P P
Pe	Ibb	578	620	374	355	158	<u>+</u>	•	•	•	bed	Ibb	788	700	600	625	313	4	•	*	•
	Laheg	554	498	328	290	158	Ŷ	e	P	•	~	Laheg	975	900	700	650	313	P	Ŷ	•	P
	Mareb Rayma	400	313	175 430	175 403	158 158	<u> </u>	@ @	e e	₽ ₽		Mareb Rayma	800 1000	800 700	800 600	600 550	313 313	<u></u>	<u></u>	e e	e e
	Sa'ada	675	563	380	358	158	<u> </u>	÷	T P	•		Sa'ada	988	750	600	600	313	n n	•	n n	₽
	Sana'a	575	625	375	358	158	÷	ŵ	•	•		Sana'a	850	775	700	625	313	ŵ	ŵ	Ŷ	•
	Sana'a city Shabwa	606 588	600 466	374 330	360 313	158 158	-	· ·	n n	P P		Sana'a city Shabwa	1000 750	813 725	713 650	700 713	313 313	P	<u> </u>	•	n n
	Soqatra	248	230	230	230	158	<u> </u>	<u>@</u>	₽	•		Soqatra	750	0	0	600	313		· P	·	P P
	Taiz																				
	Idiz	613	531	369	330	158	Ŷ	ŵ	P	•		Taiz	1000	888	713	700	313	Ŷ	f	P	•
	Talz		531		330 s Period	158	Ŷ	ŵ		Ŷ				888		700 us Period	313		Direction		
Commodity	Governorate	Current Month	531			158 Pre-Crisis	(+/- 5%)	Oirection (+/-10%)	of Chang (+/-10%)	ge (+/-10%)	Commodity		Current	888 I M			313	(+/- 5%)	Direction (+/-10%)	of Chang (+/-10%)	ge (+/-10%)
Commodity	Governorate	Current Month	I M	Previou 3 M	s Period 6 M	Pre-Crisis	(+/- 5%)	(+/-10%)	of Chang (+/-10%) 6 M	ge	Commodity	Taiz Governorate	Current Month	I M	Previou 3 M	s Period 6 M	Pre-Crisis	(+/- 5%)	(+/-10%)	of Chang (+/-10%) 6 M	ge
Commodity		Current		Previou	s Period		(+/- 5%)	Oirection (+/-10%)	of Chang (+/-10%)	ge (+/-10%)	Commodity	Taiz	Current		Previou	ıs Period		(+/- 5%)	Direction (+/-10%)	of Chang (+/-10%)	ge (+/-10%)
Commodity	Governorate Abyan Addaleh Aden	Current - Month 641 625 650	I M 600 535 538	3 M 433 434 475	6 M 445 448 430	Pre-Crisis 341 341 341	(+/- 5%) I M	(+/-10%) 3 M	of Chang (+/-10%) 6 M	ge (+/-10%) Pre-Crisis	Commodity	Governorate Abyan Addaleh Aden	Current Month 400 475 350	I M 355 400 338	3 M 300 350 280	300 340 280	Pre-Crisis 214 214 214	(+/- 5%) I M	(+/-10%) 3 M	of Chang (+/-10%) 6 M	ge (+/-10%) Pre-Crisis
Commodity	Governorate Abyan Addaleh Aden Al Baidha	Current - Month 641 625 650 688	I M 600 535	3 M 433 434	6 M 445 448 430 461	Pre-Crisis 341 341 341 341	(+/- 5%) I M 命 命	0irection (+/-10%) 3 M	of Chang (+/-10%) 6 M	ge (+/-10%) Pre-Crisis	Commodity	Governorate Abyan Addaleh Aden Al Baidha	Current Month 400 475 350 395	I M 355 400 338 350	3 M 300 350 280 265	6 M 300 340 280 270	Pre-Crisis 214 214 214 214 214	(+/- 5%) I M	Direction (+/-10%) 3 M	of Chang (+/-10%) 6 M	ge (+/-10%) Pre-Crisis
Commodity	Governorate Abyan Addaleh Aden	Current - Month 641 625 650	I M 600 535 538	3 M 433 434 475	6 M 445 448 430	Pre-Crisis 341 341 341	(+/- 5%) I M	(+/-10%) 3 M	of Chang (+/-10%) 6 M	ge (+/-10%) Pre-Crisis P	Commodity	Governorate Abyan Addaleh Aden Al Baidha Al Hodieda	Current Month 400 475 350	I M 355 400 338	3 M 300 350 280	300 340 280	Pre-Crisis 214 214 214	(+/- 5%) I M	Direction (+/-10%) 3 M	of Chang (+/-10%) 6 M	ge (+/-10%) Pre-Crisis
Commodity	Abyan Addaleh Aden Al Baidha Al Hodieda Al Jawf Al Mahra	Current - Month 641 625 650 688 713 631 500	I M 600 535 538 608 625 599 484	9 Previou 3 M 433 434 475 471 575 500 431	6 M 445 448 430 461 474 498 430	Pre-Crisis 341 341 341 341 341 341 341 34	(+/- 5%) I M	@ Direction (+/-10%) 3 M @ @ @ @ @	of Chang (+/-10%) 6 M @ @ @ @ @	ge (+/-10%) Pre-Crisis	Commodity	Abyan Addaleh Aden Al Baidha Al Hodieda Al Jawf Al Mahra	Current Month 400 475 350 395 405 448 350	I M 355 400 338 350 335 375 325	3 M 300 350 280 265 290 350 290	300 340 280 270 290 320 270	Pre-Crisis 214 214 214 214 214 214 214 21	(+/- 5%) I M	Direction (+/-10%) 3 M	of Chang (+/-10%) 6 M 	ge (+/-10%) Pre-Crisis
(a	Abyan Addaleh Aden Al Baidha Al Hodieda Al Jawf Al Mahra Al Mahweet	Current - Month 641 625 650 688 713 631 500 675	I M 600 535 538 608 625 599 484 544	9 Previou 3 M 433 434 475 471 575 500 431 500	6 M 445 448 430 461 474 498 430 489	Pre-Crisis 341 341 341 341 341 341 341 34	(+/- 5%) I M	@ Direction (+/-10%) 3 M @ @ @ @ @ @	of Chang (+/-10%) 6 M ቁ ቁ ቁ	(+/-10%) Pre-Crisis R R R R	Commodity	Abyan Addaleh Aden Al Baidha Al Hodieda Al Jawf Al Mahra Al Mahweet	Current Month 400 475 350 395 405 448 350 400	I M 355 400 338 350 335 375 325 350	3 M 300 350 280 265 290 350 290 270	300 340 280 270 290 320	214 214 214 214 214 214 214 214 214 214	(+/- 5%) I M	Direction (+/-10%) 3 M	of Chang (+/-10%) 6 M 	ge (+/-10%) Pre-Crisis
(a	Abyan Addaleh Aden Al Baidha Al Hodieda Al Jawf Al Mahra	Current - Month 641 625 650 688 713 631 500	I M 600 535 538 608 625 599 484	9 Previou 3 M 433 434 475 471 575 500 431	6 M 445 448 430 461 474 498 430	Pre-Crisis 341 341 341 341 341 341 341 34	(+/- 5%) I M	@ Direction (+/-10%) 3 M @ @ @ @ @	of Chang (+/-10%) 6 M @ @ @ @ @	ge (+/-10%) Pre-Crisis		Abyan Addaleh Aden Al Baidha Al Hodieda Al Jawf Al Mahra	Current Month 400 475 350 395 405 448 350	I M 355 400 338 350 335 375 325	3 M 300 350 280 265 290 350 290	300 340 280 270 290 320 270	Pre-Crisis 214 214 214 214 214 214 214 21	(+/- 5%) I M	Direction (+/-10%) 3 M	of Chang (+/-10%) 6 M 	ge (+/-10%) Pre-Crisis
(a	Governorate Abyan Addaleh Aden Al Baidha Al Hodieda Al Jawf Al Mahra Al Mahweet Amran Dhamar Hadramout	Current - Month 641 625 650 688 713 631 500 6750 700 700 594	600 535 538 608 625 539 484 544 550 553 516	3 M 433 434 475 471 575 500 431 500 500 474 445	6 M 445 448 430 461 474 498 430 489 481	Pre-Crisis 341 341 341 341 341 341 341 341 341 341	(+/- 5%) I M 中 中 中 中	(+/-10%) 3 M 9 9 9 9 9 9 9 9 9	@ of Chang (+/-10%) 6 M @ @ @ @ @ @ @ @ @ @ @ @ @ @ @ @ @ @ @	ge (+/-10%) Pre-Crisis		Abyan Addaleh Aden Al Baidha Al Hodieda Al Jawf Al Mahra Al Mahweet Amran Dhamar Hadramout	Current Month 400 475 350 395 405 448 350 400 410 430 448	I M 355 400 338 350 335 337 325 350 360 350 368	Previou 3 M 300 350 280 265 290 350 290 290 280 275 328	s Period 6 M 300 340 280 270 290 320 270 283 255 278 338	Pre-Crisis 214 214 214 214 214 214 214 214 214 214	(+/- 5%) I M	Direction (+/-10%) 3 M @ @ @ @ @ @ @ @ @ @ @ @ @ @ @ @ @ @	of Chang (+/-10%) 6 M 	ge) (+/-10%) Pre-Crisii
(a	Governorate Abyan Addaleh Aden Al Baidha Al Hodieda Al Jawf Al Mahra Al Mahweet Amran Dhamar Hadramout Hajja	Current Month 641 625 650 688 713 631 500 675 700 700 594 719	600 535 538 608 625 599 484 544 550 553 516	9 Previou 3 M 433 434 475 471 575 500 431 500 474 445 479	445 448 430 461 474 498 430 481 481 481	Pre-Crisis 341 341 341 341 341 341 341 34	(+/- 5%) I M 中 中 中 中	@ Direction (+/-10%) 3 M @ @ @ @ @ @ @ @ @ @ @ @ @ @ @ @ @ @ @	@ of Chang (+/-10%) 6 M @ @ @ @ @ @ @ @ @ @ @ @ @ @ @ @ @ @	ge (+/-10%) Pre-Crisis	Commodity	Abyan Addaleh Aden Al Baidha Al Hodieda Al Jawf Al Mahra Al Mahra Al Mahra Homar Hadramout Hajja	Current Month 400 475 350 395 405 448 350 400 410 430 448 390	I M 355 400 338 350 335 375 325 350 360 350 368 360	Previou 3 M 300 250 280 265 290 350 290 270 280 275 328 280	300 340 280 270 290 320 270 283 255 278 338 280	Pre-Crisis 214 214 214 214 214 214 214 214 214 21	(+/- 5%) I M	Direction (+/-10%) 3 M @ @ @ @ @ @ @ @ @ @ @ @ @ @ @ @ @ @	of Chang (+/-10%) 6 M 	ge (+/-10%) Pre-Crisis
(a	Governorate Abyan Addaleh Aden Al Baidha Al Hodieda Al Jawf Al Mahra Al Mahweet Amran Dhamar Hadramout	Current - Month 641 625 650 688 713 631 500 6750 700 700 594	600 535 538 608 625 539 484 544 550 553 516	3 M 433 434 475 471 575 500 431 500 500 474 445	6 M 445 448 430 461 474 498 430 489 481	Pre-Crisis 341 341 341 341 341 341 341 341 341 341	(+/- 5%) I M 中 中 中 中	(+/-10%) 3 M 9 9 9 9 9 9 9 9 9	@ of Chang (+/-10%) 6 M @ @ @ @ @ @ @ @ @ @ @ @ @ @ @ @ @ @ @	ge (+/-10%) Pre-Crisis		Abyan Addaleh Aden Al Baidha Al Hodieda Al Jawf Al Mahra Al Mahweet Amran Dhamar Hadramout	Current Month 400 475 350 395 405 448 350 400 410 430 448	I M 355 400 338 350 335 337 325 350 360 350 368	Previou 3 M 300 350 280 265 290 350 290 290 280 275 328	s Period 6 M 300 340 280 270 290 320 270 283 255 278 338	Pre-Crisis 214 214 214 214 214 214 214 214 214 214	(+/- 5%) I M	Direction (+/-10%) 3 M @ @ @ @ @ @ @ @ @ @ @ @ @ @ @ @ @ @	of Chang (+/-10%) 6 M 	ge) (+/-10%) Pre-Crisii
	Abyan Addaleh Addaleh Aden Al Baidha Al Hodieda Al Jawf Al Mahra Al Mahra Al Mahweet Amran Dhamar Hadramout Hajja libb Laheg Mareb	Current Month 641 625 650 688 713 631 800 675 700 700 700 7594 719 675	I M 600 535 538 608 625 599 484 544 550 553 516 575 585 558 594	Previou 3 M 433 434 475 471 575 500 431 500 474 445 479 460 435 463	6 M 445 448 430 461 474 498 430 489 481 481 443 500 466 439 461	Pre-Crisis 341 341 341 341 341 341 341 34	(+/- 5%) I M	@ Direction (+/-10%) 3 M @ @ @ @ @ @ @ @ @ @ @ @ @ @ @ @ @ @ @	@ of Chang (+/-10%) 6 M @ @ @ @ @ @ @ @ @ @ @ @ @ @ @ @ @ @	Pre-Crisis		Abyan Addaleh Aden Al Baidha Al Hodieda Al Jawf Al Mahra Al Mahweet Amran Dhamar Hadramout Hajja Ibb Laheg Mareb	Current Month 400 475 350 395 405 448 350 400 410 430 448 390 400 400 365	355 400 338 350 335 375 325 350 360 368 360 350	Previou 3 M 300 250 280 265 290 350 290 270 280 275 328 280	300 340 280 270 290 320 270 283 255 278 388 280 290	Pre-Crisis 214 214 214 214 214 214 214 214 214 21	(+/- 5%) I M	(+/-10%) (+/-10%) 3 M	of Chanş (+/-10%) 6 M	ge (+/-10%) Pre-Crisi n n n n n n n n n n n n n n n n n n
(a	Abyan Addaleh Aden Al Baidha Al Hodieda Al Jawf Al Mahweet Amran Dhamar Hadramout Hajja libb Laheg Mareb Rayma	Current Month 641 625 650 688 713 631 500 675 700 700 700 7594 719 675 608 663	600 535 538 608 625 599 484 544 550 516 575 585 585 594 614	Previou 3 M 433 434 475 471 575 500 431 500 500 474 445 479 460 435 463 499	6 M 445 448 430 461 474 498 430 489 481 481 443 500 466 439	Pre-Crisis 341 341 341 341 341 341 341 34	(+/- 5%) I M	@ Direction (+/-10%) 3 M @ @ @ @ @ @ @ @ @ @ @ @ @ @ @ @ @ @ @	@ of Chang (+/-10%) 6 M @ @ @ @ @ @ @ @ @ @ @ @ @ @ @ @ @ @ @	中 ge (+/-10%) Pre-Crisis 中 中 中 中 中 中 中 中 中 中 中 中 中 中 中 中 中 中		Abyan Addaleh Aden Al Baidha Al Hodleda Al Jawf Al Mahweet Amran Dhamar Hadramout Hajja libb Laheg Mareb Rayma	Current Month 400 475 350 395 405 448 350 410 430 448 390 400 400	I M 355 400 338 350 335 375 325 350 360 368 360 350 388 388 388 383	Previou 3 M 300 350 280 265 290 350 270 280 270 280 275 328 280 300 350	300 340 280 270 290 320 270 283 255 278 338 280 290 265 300	Pre-Crisis 214 214 214 214 214 214 214 214 214 21	(+/- 5%) I M @ @ @ @ @ @ @ @ @ @ @ @ @ @ @ @ @ @ @	Direction (4/-10%) 3 M 6 6 6 6 6 6 6 6 6 6 6 6 6 6 6 6 6 6 6	of Chang (+/-10%) 6 M 	ge (+/-10%) Pre-Crisii Pre-Crisii Pre-Crisii Pre-Crisii Pre-Crisii Pre-Pre-Pre-Pre-Pre-Pre-Pre-Pre-Pre-Pre-
(a	Abyan Addaleh Addaleh Aden Al Baidha Al Hodieda Al Jawf Al Mahra Al Mahra Al Mahra Hadramout Hajja libb Mareb Rayma Sa'ada Sana'a	Current Month 641 625 650 688 713 630 675 700 700 594 719 675 608 663 788 550 711	600 535 538 608 625 599 484 550 553 516 575 585 588 594 614 513 588	Previou 3 M 433 434 475 471 575 500 431 500 500 474 445 479 460 435 463 499 495 475	445 448 430 461 474 498 430 489 481 481 481 443 466 439 461 475 489 476	Pre-Crisis 341 341 341 341 341 341 341 34	(+/- 5%) I M	@ Direction (+/-10%) 3 M @ @ @ @ @ @ @ @ @ @ @ @ @ @ @ @ @ @ @	申 of Chang (+/-10%) 6 M 申 申 申 申 申 申 申 申 申 申 申 申 申 申 申 申 申 申	Pre-Crisis		Abyan Addaleh Aden Al Baidha Al Hodieda Al Jawf Al Mahra Al Mahra Al Mahra Hadramout Hajja libb Laheg Mareb Rayma Sa'ada Sana'a	Current Month 400 475 350 395 405 448 350 400 410 430 448 390 400 365 448 448 460	1 M 355 400 338 350 335 375 325 360 350 368 368 368 333 400 345 350	Previou 3 M 300 350 280 265 290 270 280 275 328 280 300 300 300	25 Period 6 M 300 340 280 270 290 320 270 283 255 278 338 280 290 265 300 300 300	Pre-Crisis 214 214 214 214 214 214 214 214 214 214	(+/- 5%) I M	Direction	of Chanş (+/-10%) 6 M	ge) (+/-10%) Pre-Crisii
(a	Abyan Addaleh Aden Al Baidha Al Hodieda Al Jawf Al Mahweet Amran Dhamar Hadramout Hajja libb Laheg Mareb Rayma Sa'ada Sana'a Sana'a	Current Month 641 625 650 688 713 601 700 700 700 594 719 675 608 663 788 550 711 775	600 535 538 608 625 599 484 544 550 553 516 575 585 554 614 513 588 588 588	Previou 3 M 433 434 475 471 575 500 431 500 500 474 445 479 460 435 463 499 495 475 468	6 M 445 448 430 461 474 498 489 481 481 443 500 466 475 489 476 495	Pre-Crisis 341 341 341 341 341 341 341 34	(+/- 5%) I M	@ Direction (+/-10%) 3 M @ @ @ @ @ @ @ @ @ @ @ @ @ @ @ @ @ @ @	申 of Chang (+/-10%) 6 M 申 申 申 申 申 申 申 申 申 申 申 申 申 申 申 申 申 申	@ ge (+/-10%) Pre-Crisis		Abyan Addaleh Aden Al Baidha Al Hodieda Al Jawf Al Mahweet Amran Dhamar Hadramout Hajja libb Laheg Mareb Rayma Sa'ada Sana'a Sana'a	Current Month 400 477 350 395 405 408 350 400 410 430 448 448 400 400 400 400 400 400 400 40	I M 355 400 338 350 335 375 360 360 350 368 360 350 350 368 360 350 350 350 350	Previous 3 M 300 350 280 280 265 290 350 270 280 275 328 280 300 250 300 350 300	280 280 300 300 300 300 280	Pre-Crisis 214 214 214 214 214 214 214 214 214 214	(+/- 5%) I M	Direction (+/-10%) 3 M @ @ @ @ @ @ @ @ @ @ @ @ @ @ @ @ @ @	of Chang (+/-10%) 6 M	ge) (4/-10%) Pre-Crisii
(a	Abyan Addaleh Aden Al Baidha Al Hodieda Al Jawf Al Mahra Al Mahra Al Mahweet Amran Dhamar Hadramout Hajja ibb Laheg Mareb Rayma Sa'ada Sana'a Sana'a City Shabwa	Current Month 641 625 650 688 713 630 675 700 700 594 719 675 608 663 788 550 711	600 535 538 608 625 599 484 550 553 516 575 585 588 594 614 513 588	Previou 3 M 433 434 475 471 575 500 431 500 500 474 445 479 460 435 463 499 495 475	445 448 430 461 474 498 430 489 481 481 481 443 466 439 461 475 489 476	Pre-Crisis 341 341 341 341 341 341 341 34	(+/- 5%) I M	@ Direction (+/-10%) 3 M @ @ @ @ @ @ @ @ @ @ @ @ @ @ @ @ @ @	申 of Chang (+/-10%) 6 M 申 申 申 申 申 申 申 申 申 申 申 申 申 申 申 申 申 申	Pre-Crisis		Abyan Addaleh Aden Al Baidha Al Hodieda Al Jawf Al Mahweet Amran Dhamar Hadramout Hajja tibb Laheg Mareb Rayma Sa'ada Sana'a Sana'a city Shabwa	Current Month 400 475 350 395 405 448 350 400 410 430 448 390 400 365 448 448 460	1 M 355 400 338 350 335 375 325 360 350 368 368 368 333 400 345 350	Previou 3 M 300 350 280 265 290 270 280 275 328 280 300 300 300	280 270 283 255 278 338 280 265 300 300 300 280 343	Pre-Crisis 214 214 214 214 214 214 214 214 214 214	(+/- 5%) I M	Direction	of Chang (+/-10%) 6 M	ge (+/-10%) Pre-Crisit Pr
(a	Abyan Addaleh Aden Al Baidha Al Hodieda Al Jawf Al Mahweet Amran Dhamar Hadramout Hajja libb Laheg Mareb Rayma Sa'ada Sana'a Sana'a	Current Month 641 625 650 688 713 631 500 700 700 700 794 719 675 608 663 733 550 711 775 588	600 535 538 608 625 599 484 544 550 550 553 516 575 585 588 594 614 513 588 544 554	Previou 3 M 433 434 475 471 575 500 431 500 500 474 445 479 460 435 463 499 495 475 468	5 Period 6 M 445 448 430 461 474 498 430 481 481 481 481 481 483 466 439 461 475 489 476 499 498	Pre-Crisis 341 341 341 341 341 341 341 34	(+/- 5%) I M	@ Direction (+/-10%) 3 M @ @ @ @ @ @ @ @ @ @ @ @ @ @ @ @ @ @ @	申 of Chang (+/-10%) 6 M 申 申 申 申 申 申 申 申 申 申 申 申 申 申 申 申 申 申	@ ge (+/-10%) Pre-Crisis		Abyan Addaleh Aden Al Baidha Al Hodieda Al Jawf Al Mahweet Amran Dhamar Hadramout Hajja libb Laheg Mareb Rayma Sa'ada Sana'a Sana'a	Current Month 400 473 350 395 405 448 350 400 410 430 448 390 400 400 365 448 448 460 448 363	I M 355 400 338 350 335 375 325 350 360 350 368 368 368 368 368 368 340 350 345 350 350	Previous 3 M 300 350 280 265 290 270 270 280 275 328 280 300 300 350 300 300 300 300 350	280 280 300 300 300 300 280	Pre-Crisis 214 214 214 214 214 214 214 214 214 21	(+/- 5%) I M	Direction (+/-10%) 3 M @ @ @ @ @ @ @ @ @ @ @ @ @ @ @ @ @ @	of Chang (+/-10%) 6 M	ge) (4/-10%) Pre-Crisii
(a	Abyan Addaleh Addaleh Aden Al Baidha Al Hodieda Al Jawf Al Mahra Al Mahra Al Mahra Al Mahra Hadramout Hajja libb Kayma Sa'ada Sana'a Sana'a Sana'a Soqatra	Current Month 641 625 650 688 713 631 500 675 700 700 594 719 675 608 663 788 550 711 775 588 650 738	600 535 538 608 622 599 484 544 550 553 516 575 585 585 594 614 513 588 544 563 600	Previou 3 M 433 434 475 471 575 500 431 500 500 500 474 445 479 460 435 463 499 495 475 468 575 485	s Period 6 M 445 448 430 461 474 498 481 481 481 483 461 475 488	Pre-Crisis 341 341 341 341 341 341 341 34	(*/-5%) I M	(+/-10%) 3 M 0 0 0 0 0 0 0 0 0 0 0 0 0 0 0 0 0 0 0	of Chang (+/-10%) 6 M e e e e e e e e e e e e e e e e e e	@e (*/-10%) Pre-Crisis		Abyan Addaleh Aden Al Baidha Al Hodieda Al Jawf Al Mahra Al Mahweet Amran Dhamar Hadramout Hajja ibb Laheg Mareb Rayma Sa'ada Sana'a Sana'a Sana'a Soqatra	Current Month 400 479 350 395 448 350 400 410 430 448 390 400 365 448 460 448 460 448 363 420	I M 355 400 338 350 335 375 325 350 360 368 360 368 360 388 333 400 345 350 350 350 350 3350	Previous 3 M 300 350 280 265 290 270 280 270 280 270 280 300 300 300 300 300 318 318	s Period 6 M 300 340 280 270 290 320 270 283 255 278 388 280 290 365 300 300 300 300 280 343 295	Pre-Crisis 214 214 214 214 214 214 214 214 214 21	(+/- 5%) I M	Direction (+/-10%) 3 M P P P P P P P P P P P P P P P P P P	of Chang (+/-10%) 6 M	ge (+/-10%) Pre-Crisi @
Oil (Vegetable)	Abyan Addaleh Addaleh Addaleh Al Baidha Al Hodieda Al Jawf Al Mahra Al Mahra Al Mahra Al Mahra Hadramout Hajja libb Caheg Mareb Rayma Sa'a'da Sana'a Sana'a city Shabwa Soqatra Taiz	Current Month 641 625 650 688 713 631 500 675 700 700 794 719 675 608 663 788 650 711 775 588 650 738	1 M 600 533 538 538 608 622 539 544 550 551 553 553 553 553 553 553 553 553 553	Previou 3 M 433 434 475 471 575 500 431 500 500 500 474 445 479 460 435 463 499 495 475 468 575 485	445 448 430 461 474 498 481 481 443 500 461 476 439 461 476	Pre-Crisis 341 341 341 341 341 341 341 34	** (*/-55) I M ** ** ** ** ** ** ** ** ** ** ** ** *	©	6 of Chang (+/-10%) 6 M	@ ge (+/-10%) Pre-Crisis @	Sugar	Abyan Addaleh Aden Al Baidha Al Hodieda Al Jawf Al Mahra Al Mahra Al Mahra Al Mahra Al Mahra Al Mahra Amran Dhamar Hadramout Hajja ibb Laheg Mareb Rayma Sa'ada Sana'a Sana'a Sana'a Sana'a Sana'a Sanata	Current Month 400 475 350 495 448 350 400 410 430 448 390 400 365 448 460 448 460 448 460 420 Current	1 M 355 400 338 350 335 375 325 350 360 368 360 368 360 350 388 333 400 345 350 350 350 335 350 360 360 360 360 360 360 360 360 360 36	Previous 3 M 300 350 280 265 290 270 280 270 280 270 280 300 300 300 300 300 318 318	280 270 283 255 278 338 280 265 300 300 300 280 343	Pre-Crisis 214 214 214 214 214 214 214 214 214 21	(*/- 5%) I M	Direction (+/-10%) (+/-10%) (+/-10%) 3 M	of Chang	ge (+/-10%) Pre-Crisii
Oil (Vegetable)	Abyan Addaleh Addaleh Aden Al Baidha Al Hodieda Al Jawf Al Mahra Al Mahra Al Mahra Al Mahra Hadramout Hajja libb Kayma Sa'ada Sana'a Sana'a Sana'a Soqatra	Current Month 641 625 650 688 713 631 500 675 700 700 794 719 675 608 663 788 650 711 775 588 650 738	600 535 538 608 622 599 484 544 550 553 516 575 585 585 594 614 513 588 544 563 600	Previou 3 M 433 434 475 471 575 500 431 500 500 500 474 445 479 460 435 463 499 495 475 468 575 485	s Period 6 M 445 448 430 461 474 498 481 481 481 483 461 475 488	Pre-Crisis 341 341 341 341 341 341 341 34	** (*/-55) I M ** ** ** ** ** ** ** ** ** ** ** ** *	©	of Chang (+/-10%) 6 M e e e e e e e e e e e e e e e e e e	8e (+/-10%) Pre-Crisis Pr	Sugar	Abyan Addaleh Aden Al Baidha Al Hodieda Al Jawf Al Mahra Al Mahweet Amran Dhamar Hadramout Hajja ibb Laheg Mareb Rayma Sa'ada Sana'a Sana'a Sana'a Soqatra	Current Month 400 475 350 495 448 350 400 410 430 448 390 400 365 448 460 448 460 448 460 420 Current	1 M 355 400 338 350 335 375 325 350 360 368 360 368 360 350 388 333 400 345 350 350 350 335 350 360 360 360 360 360 360 360 360 360 36	Previous 3 M 300 350 280 265 290 270 280 270 280 270 280 300 300 300 300 300 318 318	s Period 6 M 300 340 280 270 290 320 270 283 255 278 388 280 290 365 300 300 300 300 280 343 295	Pre-Crisis 214 214 214 214 214 214 214 214 214 21	(+/- 5%) I M	Direction (+/-10%) 3 M	of Change (+/-10%) 6 M P P P P P P P P P P P P P P P P P P	ge (+/-10%) Pre-Crisi Pr
Oil (Vegetable)	Abyan Addaleh Addaleh Addaleh Al Baidha Al Hodieda Al Jawf Al Mahra Al Mahra Al Mahra Al Mahra Hadramout Hajja libb Caheg Mareb Rayma Sa'a'da Sana'a Sana'a city Shabwa Soqatra Taiz	Current Month 641 625 659 688 713 631 690 675 700 700 594 719 675 608 663 788 550 711 775 588 650 738 Current	1 M 600 533 538 538 608 622 539 544 550 551 553 553 553 553 553 553 553 553 553	3 M 433 434 475 475 500 500 474 445 475 479 495 446 446 446 446 445 475 475 477 479 477 477 477 477 477 477 477 477	5 Period 6 M 445 445 448 440 461 474 498 481 481 483 461 473 489 481 475 489 475 489 475 489 475	Pre-Crisis 341 341 341 341 341 341 341 34	(+/-5%)	Direction (4/-10%) 3 M 0 0 0 0 0 0 0 0 0	6 of Chang (+/-10%) 6 M	@ ge (+/-10%) Pre-Crisis @	Sugar	Abyan Addaleh Aden Al Baidha Al Hodieda Al Jawf Al Mahra Al Mahra Al Mahra Al Mahra Al Mahra Al Mahra Amran Dhamar Hadramout Hajja ibb Laheg Mareb Rayma Sa'ada Sana'a Sana'a Sana'a Sana'a Sana'a Sanata	Current Month 400 475 350 395 405 448 350 400 410 430 448 390 400 400 365 448 460 448 460 420 420 Current	355 350 338 350 360 360 360 360 360 360 360 360 360 36	Previous 3 M 300 350 280 280 265 290 350 290 270 280 280 290 300 300 300 300 300 318 318 Previous	s Period 6 M 300 340 280 270 283 255 278 338 280 265 300 300 300 300 300 300 300 3	Pre-Crisis 214 214 214 214 214 214 214 214 214 21	(*/- 5%) I M	Direction (+/-10%) (+/-10%) (+/-10%) 3 M	of Chang	ge (+/-10%) Pre-Crisii
Oil (Vegetable)	Abyan Addaleh Aden Al Baidha Al Hodieda Al Jawf Al Mahweet Amran Dhamar Hadramout Hajja libb Laheg Mareb Rayma Sa'ada Sana'a Sana'a Soqatra Taiz	Current Month 641 625 650 688 713 631 500 700 700 700 7594 719 675 668 663 788 650 711 775 S88 650 738 Current Month 335	1 M 600 535 538 538 608 525 529 444 550 553 531 516 575 585 594 614 558 600 544 1 M	3 M 433 434 434 435 500 500 500 500 500 500 500 500 500 5	s Period 6 M 445 448 440 448 440 461 474 489 481 440 483 481 443 440 475 489 475 489 481 475 489 485 6 M	Pre-Crisis 341 341 341 341 341 341 341 34	(+/-5%)	© (4/-10%) 3 M (-10%)	of Chang (+/-10%) 6 M e e e e e e e e e e e e e e e e e e	Pre-Crisis (+/-10%) Pre-Crisis (-/-10%) Pre-Crisis (-/-10%) Pre-Crisis	Sugar	Abyan Addaleh Aden Al Baidha Al Hodieda Al Jawf Al Mahra Aran Dhamar Hadramout Hajja libb Laheg Mareb Rayma Sa'ada Sana'a Sana'a Sana'a Sana'a Sana'a	Current Month 400 475 350 395 405 448 350 410 410 430 448 390 400 400 365 448 448 460 418 460 400 Current Month	355 400 338 350 360 360 360 360 355 350 355 350 355 355 355 355 355 35	Previous 3 M 300 550 280 280 270 280 270 280 275 328 280 300 300 300 300 300 318 Previous	s Period 6 M 300 340 280 270 283 255 278 338 280 290 265 300 300 300 300 300 300 300 3	Pre-Crisis 214 214 214 214 214 214 214 214 214 21	(+/- 5%) I M	Direction (+/-10%) 3 M	of Change et al. (*/-10%)	ge (+/-10%) Pre-Crisi
Oil (Vegetable)	Abyan Addaleh Aden Al Baidha Al Hodieda Al Jawf Al Mahweet Amran Dhamar Hadramout Hajja libb Laheg Mareb Rayma Sa'ada Sana'a Sana'a Sana'a Governorate Abyan Addaleh Aden	Current Month 641 625 650 658 713 631 500 675 700 700 594 719 675 608 663 738 550 771 775 588 650 738 Current Month 335 300	I M 600 535 538 608 608 608 535 538 608 535 539 539 530 516 537 530 5316 537 538 544 543 543 544 543 544 543 544 544 543 544 544	3 M 433 434 475 485 485 485 485 485 485 485 485 485 48	s Period 6 M 445 448 448 440 448 440 448 450 489 481 441 475 489 461 477 488 489 461 478 489 461 475 488 488 488 488 488 488	Pre-Crisis 341 341 341 341 341 341 341 341 341 34	(4/-5%) I M	© (4/-10%) 3 M © © © © © © © © © © © © ©	of Chang (+/-10%) 6 M e e e e e e e e e e e e e e e e e e	ge (+/-10%) Pre-Crisis	Sugar	Abyan Addaleh Aden Al Baidha Al Hodieda Al Jawf Al Mahrea Al Mahrea Al Mahrea Al Mahrea Al Hadja Ibb Laheg Mareb Rayma Sa'ada Sana'a Sana'a Sana'a Covernorate Abyan Addaleh Aden	Current Month 400 475 350 405 448 350 400 410 430 448 390 400 400 365 448 448 363 420 420 Current Month	I M 355 4000 338 350 350 360 360 360 360 350 350 350 350 350 360 360 360 360 360 360 360 375 375 375 375 375 375 375 375 375 375	Previous 3 M 300 350 280 280 265 290 270 280 277 328 280 300 250 300 250 300 280 3518 318 318 Previous 400 225 238	s Period 6 M 300 340 280 270 290 320 270 283 255 278 338 280 290 265 300 300 280 343 295 350 368 378 389 380 380 380 380 380 380 38	Pre-Crisis 214 214 214 214 214 214 214 214 214 21	(+/- 5%) I M	Direction (+/-10%) 3 M	of Change (+/-10%) 6 M P P P P P P P P P P P P P P P P P P	ge (+/-10%) Pre-Crisi Pr
Oil (Vegetable)	Abyan Addaleh Aden Al Baidha Al Hodieda Al Jawf Al Mahweet Amran Dhamar Hadramout Hajja ibb Laheg Mareb Rayma Sa'ada Sana'a City Shabwa Soqatra Taiz Governorate Abyan Addaleh Aden Al Baidha	Current Month 641 625 659 688 713 631 590 675 700 700 594 719 675 608 663 788 550 711 775 588 650 738 Current Month 335 300 300	M 600 600 535 538 608 538 608 539 608 550 550 608 550 550 614 550 550 614 513 588 550 600 614	3 M 433 445 475 479 495 4785 478 478 479 479 479 479 479 479 479 479 479 479	5 Period 6 M 445 445 448 440 461 474 498 481 481 483 461 473 489 461 474 489 466 478 478 489 476 478 489 489 478 489 489 478 489 489 489 489 489 489 489 489 489 48	Pre-Crisis 341 341 341 341 341 341 341 341 341 34	(+/-5%) I M	(4/-10%) 3 M 9 9 9 9 9 9 9 9 9 9 9 9 9 9 9 9 9 9 9	of Chang (+/-10%) 6 M 0 0 0 0 0 0 0 0 0 0 0 0 0 0 0 0 0 0	ge (+/-10%) Pre-Crisis	Sugar	Abyan Addaleh Aden Al Baidha Al Hodieda Al Jawf Al Mahweet Amran Dhamar Hadramout Haija libb Laheg Mareb Rayma Sa'ada Sana'a Sana'a Sana'a Covernorate Abyan Addaleh Adden Al Baidha	Current Month 400 475 350 395 405 448 350 410 430 448 390 400 400 365 448 448 460 420 420 Current Month 400 300 3075 350	355 400 338 350 360 360 360 360 375 375 1 M 375 225 313 313 313	Previous 3 M 300 550 280 280 270 290 270 280 270 300 280 300 300 300 300 300 318 Previous 3 M 400 225	s Period 6 M 300 340 280 270 283 255 278 338 280 290 265 300 300 300 300 300 300 55 6 M 288 288 288 200 6 M 288 200 288 288 288 288 288 28	Pre-Crisis 214 214 214 214 214 214 214 214 214 21	(+/- 5%) I M	Direction (+/-10%) 3 M	of Change	ge (+/-10%) Pre-Crisis Pr
Oil (Vegetable)	Abyan Addaleh Aden Al Baidha Al Hodieda Al Jawf Al Mahra Al Mahra Al Mahweet Amran Dhamar Hadramout Hajja libb Laheg Mareb Rayma Sa'ada Sana'a City Shabwa Soqatra Taiz Governorate Abyan Addaleh Aden Al Baidha Al Hodieda	Current Month 641 625 650 658 713 631 500 675 700 700 594 719 675 608 663 738 550 771 775 588 650 738 Current Month 335 300	I M 600 535 538 538 608 622 539 444 550 553 553 554 555 555 555 558 554 614 614 614 600 544 600 544 600 300 300 275	3 M 433 434 475 485 485 485 485 485 485 485 485 485 48	s Period 6 M 445 448 448 440 448 440 448 450 489 481 441 475 489 461 477 488 489 461 478 489 461 475 488 488 488 488 488 488	Pre-Crisis 341 341 341 341 341 341 341 34	(4/-5%) I M A A A A A A A A A A A A A	© Oirection (4/-10%) 3 M	6 of Chang (+/-10%) 6 M e e e e e e e e e e e e e e e e e e	ge (+/-10%) Pre-Crisis	Sugar	Abyan Addaleh Aden Al Baidha Al Hodieda Al Jawf Al Mahra Al Mahra Al Mahra Al Mahra Hadramout Hajja Ibb Laheg Mareb Rayma Sa'ada Sana'a Sana'a City Shabwa Soqatra Taiz Governorate Abyan Addaleh Aden Al Baidha Al Hodieda Al Hodieda	Current Month 400 475 350 395 405 448 350 400 410 430 400 400 365 448 448 460 420 420 Current Month 400 300 375 350 400	355 360 338 350 360 360 360 360 360 360 360 360 360 36	Previous 3 M 300 280 280 280 290 290 270 280 270 280 270 300 280 300 300 300 300 300 30	s Period 6 M 300 340 280 270 320 270 320 270 283 255 278 338 280 290 265 300 300 300 300 300 343 295 350 350 36 M 288 200 288 200 238	Pre-Crisis 214 214 214 214 214 214 214 214 214 21	(+/- 5%) I M	Direction (+/-10%) 3 M	of Change (+/-10%) 6 M 9 9 9 9 9 9 9 9 9 9 9 9 9 9 9 9 9 9 9	ge (+/-10%) Pre-Crisi Pr
Oil (Vegetable)	Abyan Addaleh Aden Al Baidha Al Hodieda Al Jawf Al Mahweet Amran Dhamar Hadramout Hajja ibb Laheg Mareb Rayma Sa'ada Sana'a City Shabwa Soqatra Taiz Governorate Abyan Addaleh Aden Al Baidha	Current Month 641 625 650 688 7713 631 500 700 700 700 7594 719 675 608 663 788 550 711 775 588 650 780 Current Month 335 300 300 300 300 325	I M 600 535 538 608 622 539 444 550 551 551 553 551 555 554 555 554 511 513 588 588 600 544 1 M 300 300 300	3 M 433 434 435 435 436 446 446 446 446 446 446 446 446 446	5 Period 6 M 445 445 448 440 461 474 498 481 481 483 461 473 489 461 474 489 466 478 478 489 476 478 489 489 478 489 489 478 489 489 489 489 489 489 489 489 489 48	Pre-Crisis 341 341 341 341 341 341 341 341 341 34	(+/-5%) I M	(4/-10%) 3 M 9 9 9 9 9 9 9 9 9 9 9 9 9 9 9 9 9 9 9	of Chang (+/-10%) 6 M e e e e e e e e e e e e e e e e e e	ge (+/-10%) Pre-Crisis	Sugar	Abyan Addaleh Aden Al Baidha Al Hodieda Al Jawf Al Mahweet Amran Dhamar Hadramout Haija libb Laheg Mareb Rayma Sa'ada Sana'a Sana'a Sana'a Covernorate Abyan Addaleh Adden Al Baidha	Current Month 400 475 350 395 405 448 350 410 430 448 390 400 400 365 448 448 460 420 420 Current Month 400 300 3075 350	355 400 338 350 360 360 360 360 375 375 1 M 375 225 313 313 313	Previous 3 M 300 550 280 280 270 290 270 280 270 300 280 300 300 300 300 300 318 Previous 3 M 400 225	s Period 6 M 300 340 280 270 283 255 278 338 280 290 265 300 300 300 300 300 300 55 6 M 288 288 288 200 6 M 288 200 288 288 288 288 288 28	Pre-Crisis 214 214 214 214 214 214 214 214 214 21	(+/- 5%) I M	Direction (+/-10%) 3 M	of Change	ge (+/-10%) Pre-Crisis Pr
(oil (Vegetable)	Abyan Addaleh Aden Al Baidha Al Hodieda Al Jawf Al Mahweet Amran Dhamar Hadramout Hajja libb Laheg Mareb Rayma Sa'ada Sana'a Sana'a Sana'a Covernorate Abyan Addaleh Aden Al Baidha Al Hodieda Al Jawf	Current Month 641 625 650 658 713 631 500 675 700 700 594 719 675 608 663 783 785 550 711 775 588 650 738 Current Month 335 300 300 300 325	I M 600 535 538 608 608 638 538 544 544 550 551 558 558 558 558 614 614 600 544 600 544 600 544 600 544 600 544 600 544	3 M 433 434 445 475 500 500 500 474 445 479 485 485 485 485 485 485 485 485 485 485	s Period 6 M 445 448 449 441 449 489 481 440 489 481 441 443 480 481 443 481 443 485 486 6 M 6 M 220 220 200 195 300	Pre-Crisis 341 341 341 341 341 341 341 341 341 34	(+/-5%) I M (+/-5%) (-/-6%) (© Oirection (4/-10%) 3 M © © © © © © © © © © © © © © © © © ©	6 of Chang (+/-10%) 6 M e e e e e e e e e e e e e e e e e e	ge (+/-10%) Pre-Crisis	Sugar	Abyan Addaleh Aden Al Baidha Al Hodieda Al Jawf Al Mahrea Al Mahrea Al Mahrea Al Mahrea Al Hadieda Al Hadieda Al Hadieda Al Hadieda Al Jawf Al Mahrea Amran Dhamar Hadramout Halja Ibb Laheg Mareb Rayma Sa'ada Sana'a Sana'a Sana'a Sana'a Cana'a Cana'a Cana'a Cana'a Cana'a Al Sana'a Al Sana'a Al Sana'a Al Sana'a Al Sana'a Al Hadieda Al Hodieda Al Jawf	Current Month 400 475 350 405 448 350 400 410 430 448 390 400 400 365 448 448 363 420 420 Current Month 400 375 350 400 375 350 400 188	I M 355 4000 338 350 350 368 360 350 350 350 350 350 350 350 350 350 35	Previous 3 M 300 350 280 280 265 290 270 280 275 328 280 300 250 300 250 300 280 318 318 Previous 3 M 400 225 238 225 300 188	s Period 6 M 300 340 280 270 290 320 270 283 255 278 338 280 265 300 300 280 343 295 350 366 6 M 288 290 288 329 280 343 3295 350 360 383 385 386 387 387 388 388 389 380 380 380 380 380	Pre-Crisis 214 214 214 214 214 214 214 214 214 21	(+/- 5%) I M	Direction (+/-10%) 3 M	of Chang (+/-10%) 6 M 9 9 9 9 9 9 9 9 9 9 9 9 9 9 9 9 9 9 9	ge (+/-10%) Pre-Crisi Pr
(oil (Vegetable)	Abyan Addaleh Aden Al Baidha Al Hodieda Al Jawf Al Mahra Al Baidha Al Hodieda Al Jawf Al Mahra Al Mahra Al Mahra	Current Month 641 625 650 688 713 631 500 675 700 594 719 675 608 663 788 788 Current Month 335 300 300 325 350 300 300 333	I M 600 535 538 638 638 638 539 549 544 550 551 516 575 558 585 584 614 614 600 544 I M 300 300 275 290	7 Previous 433 M 434 435 437 437 437 437 445 457 447 457 468 448 457 457 457 457 457 457 457 457 457 457	s Period 445 448 449 441 449 449 449 449 449 441 449 449	Pre-Crisis 341 341 341 341 341 341 341 341 341 34	** (*/-5%) I M ** ** ** ** ** ** ** ** ** ** ** ** *	©irection ((+/-10%) 3 M © © © © © © © © © © © © © © © © © ©	6 M	ge (+/-10%) Pre-Crisis	Sugar	Abyan Addaleh Aden Al Baidha Al Hodieda Al Jawf Al Mahra Al Mahra Al Mahra Al Mahra Al Hadramout Hajja ibb Laheg Mareb Rayma Sana'a Sana'a Sana'a Caty Shabwa Soqatra Taiz Governorate Abyan Addaleh Aden Al Baidha Al Hodieda Al Jawf Al Mahra Al Hadradaleh Aden Al Baidha Al Hodieda Al Jawf Al Mahra Al Mahra Al Mahra Al Mahweet Amran	Current Month 400 475 350 405 448 350 400 410 430 448 363 400 400 400 400 400 400 400 400 400 40	355 4000 338 350 350 350 350 350 350 350 350 350 350	Previous 3 M 300 350 280 280 265 290 350 270 280 300 275 328 300 300 300 280 301 318 318 Previous 3 M 400 225 238 225 300 188 300 238 300 238 238	s Period 6 M 300 340 280 340 290 320 270 290 320 270 283 383 253 380 290 265 300 300 280 343 295 350 300 280 343 3295 350 350 350 350 350 350 350 350 350 35	Pre-Crisis 214 214 214 214 214 214 214 214 214 21	(+/- 5%) I M	Direction (+/-10%) 3 M	of Chang (+/-10%) 6 M 9 9 9 9 9 9 9 9 9 9 9 9 9 9 9 9 9 9 9	ge (+/-10%) Pre-Crisii
(oil (Vegetable)	Abyan Addaleh Aden Al Baidha Al Hodieda Al Jawf Al Mahweet Amran Dhamar Hadramout Hajja libb Laheg Mareb Rayma Sa'ada Sana'a city Shabwa Soqatra Taiz Governorate Abyan Addaleh Aden Al Baidha Al Hodieda Al Jawf Al Mahweet Amran	Current Month 641 625 650 688 713 631 500 675 700 700 700 594 719 675 608 663 738 550 771 775 588 650 738 Current Month 335 300 300 300 300 300 300 300 300 300	M 600 535 538 608 535 538 608 535 538 536 536 536 537 536 536 537 536 536 537 536 536 537 536 537 537 538	7 Previous 433 434 435 4375 445 457 479 495 495 495 495 495 495 495 495 495 49	s Period 6 M 445 448 440 441 448 440 449 481 440 489 481 441 443 480 481 481 483 481 483 481 484 485 487 488 488 488 488 488 488 488 488 488	Pre-Crisis 341 341 341 341 341 341 341 341 341 34	(4/-5%) I M	Direction	of Chang (+/-10%) 6 M e e e e e e e e e e e e e e e e e e	ge (+/-10%) Pre-Crisis	Commodity	Abyan Addaleh Aden Al Baidha Al Hodieda Al Jawf Al Mahrea As a'ada Sana'a Sana'a Sana'a Cana'a Cana'a Cana'a Cana'a Cana'a Cana'a Al Mahrea	Current Month 400 475 350 405 448 350 400 410 430 448 390 400 365 448 448 468 468 468 468 47 488 469 488 469 490 490 490 365 490 490 365 490 490 490 365 490 490 490 490 490 490 490 490 490 490	355 260 338 350 360 360 360 360 360 360 360 360 360 36	Previous 3 M 300 350 280 280 280 290 270 280 270 280 275 300 250 300 250 300 280 318 318 Previous 3 M 400 225 238 225 300 238 225 300 238 225	s Period 6 M 300 340 280 270 290 320 270 283 255 278 338 280 290 265 300 280 343 295 350 48 48 48 48 48 48 48 48 48 4	Pre-Crisis 214 214 214 214 214 214 214 214 214 21	(+/- 5%) I M	Direction (+/-10%) 3 M	of Change (+/-10%) 6 M P P P P P P P P P P P P P P P P P P	ge (+/-10%) Pre-Crisi @ @ @ @ @ @ @ @ @
(oil (Vegetable)	Abyan Addaleh Aden Al Baidha Al Hodieda Al Jawf Al Mahweet Amran Dhamar Hadramout Hajja libb Laheg Mareb Rayma Sa'ada Sana'a Sana'a City Shabwa Soqatra Taiz Governorate Abyan Addaleh Aden Al Baidha Al Hodieda Al Hadieda	Current Month 641 625 659 688 713 631 590 675 700 700 594 719 675 608 663 788 550 711 775 588 650 733 775 588 650 731 335 300 300 325 350 400 300 333 333 328 328	M 600 535 538 608 538 538 538 539 539 539 5316 553 554 550 554 550 554 550 544 550 544 550 544 550 544 550 544 550 544 550 544 550 544 550 544 550 544 550 545	Previou 3 M 433 434 435 437 471 500 500 500 474 445 479 499 495 495 475 466 435 463 479 485 487 499 495 495 495 477 200 200 200 200 200 220 220	s Period 6 M 445 446 447 448 440 448 450 489 481 440 489 481 441 443 450 466 439 461 477 475 489 481 475 200 200 200 250 200 2250 200 2250 200 2250	Pre-Crisis 341 341 341 341 341 341 341 341 341 34	(+/- 5%) I M	© 0 0 0 0 0 0 0 0 0 0 0 0 0 0 0 0 0 0 0	of Chang (+/-10%) 6 M e e e e e e e e e e e e e e e e e e	ge (+/-10%) Pre-Crisis	Commodity	Abyan Addaleh Aden Al Baidha Al Hodieda Al Jawf Hadramout Hajja libb Laheg Mareb Rayma Sa'ada Sana'a Sana'a Sana'a Sana'a Sana'a Hadramout Al Hajja Hadramout Hajja Laheg Mareb Rayma Al Mahreb Rayma Sa'ada Sana'a Sana'a Sana'a Sana'a Al Madaleh Aden Al Hadiada Al Hodieda Al Hodieda Al Hadiada Al Hadiada Al Hadiada Al Mahrea Al Mahrea Al Mahrea Al Mahrea Al Mahraa Hadramout	Current Month 400 475 350 395 405 448 350 400 410 430 400 400 365 448 448 460 400 400 363 420 Current Month 400 300 375 350 400 350 463 425 338	355 400 355 350 360 360 360 360 360 375 375 375 375 375 375 400 400 400 400 400 313 3269	Previous 3 M 300 250 300 300 225 300 188 225 300 288 238 200 206 206	s Period 6 M 300 340 280 270 283 255 278 338 280 290 265 300 300 300 300 280 443 295 359 300 359 360 343 295 359 360 370 280 380 381 383 383 383 383 385 380 380 380 380 380 380 380 380 380 380	Pre-Crisis 214 214 214 214 214 214 214 214 214 21	(+/- 5%) I M	Direction (+/-10%) 3 M	of Chang	ge (+/-10%) Pre-Crisi Ф Ф Ф Ф Ф Ф Ф Ф Ф
(oil (Vegetable)	Abyan Addaleh Aden Al Baidha Al Hodieda Al Jawf Al Mahweet Amran Dhamar Hadramout Hajja libb Laheg Mareb Rayma Sa'ada Sana'a city Shabwa Soqatra Taiz Governorate Abyan Addaleh Aden Al Baidha Al Hodieda Al Jawf Al Mahweet Amran	Current Month 641 625 650 688 713 631 500 675 700 700 700 594 719 675 608 663 738 550 771 775 588 650 738 Current Month 335 300 300 300 300 300 300 300 300 300	M 600 535 538 608 535 538 608 535 538 536 536 536 537 536 536 537 536 536 537 536 536 537 536 537 537 538	7 Previous 433 434 435 4375 445 457 479 495 495 495 495 495 495 495 495 495 49	s Period 6 M 445 448 440 441 448 440 449 481 440 489 481 441 443 480 481 481 483 481 483 481 484 485 487 488 488 488 488 488 488 488 488 488	Pre-Crisis 341 341 341 341 341 341 341 341 341 34	(4/-5%) I M	Direction	of Chang (+/-10%) 6 M e e e e e e e e e e e e e e e e e e	ge (+/-10%) Pre-Crisis	Sugar	Abyan Addaleh Aden Al Baidha Al Hodieda Al Jawf Al Mahra Hadramout Hajja Ibb Laheg Mareb Rayma Sa'ada Sana'a Sana'a Chayan Addaleh Aden Al Hadramout Al Mahra Al Mahree Al Mareb Rayma Sa'ada Sana'a Caty Shabwa Soqatra Taiz	Current Month 400 475 350 395 405 448 350 400 410 430 400 400 365 448 448 460 420 420 Current Month 400 300 375 350 400 188 400 400 350 463 420 438 363	355 260 338 350 360 360 360 360 360 360 360 360 360 36	Previous 3 M 300 350 280 280 280 290 270 280 270 280 275 300 250 300 250 300 280 318 318 Previous 3 M 400 225 238 225 300 238 225 300 238 225	s Period 6 M 300 340 280 270 290 320 270 283 255 278 338 280 290 265 300 280 343 295 350 48 48 48 48 48 48 48 48 48 4	Pre-Crisis 214 214 214 214 214 214 214 214 214 21	(+/- 5%) I M	Direction (+/-10%) 3 M P P P P P P P P P P P P P P P P P P	of Chang (+/-10%) 6 M 9 9 9 9 9 9 9 9 9 9 9 9 9 9 9 9 9 9 9	ge (+/-10%) Pre-Crisis Pr
Oil (Vegetable)	Abyan Addaleh Aden Al Baidha Al Hodieda Al Jawf Al Mahweet Amran Dhamar Hadramout Hajja ibb Laheg Mareb Rayma Sa'ada Sana'a City Shabwa Soqatra Taiz Governorate Abyan Addaleh Aden Al Hodieda Al Jawf Al Hodieda Al Jawf Al Hodieda Al Jawf Al Hodieda Al Jawf Al Mahweet Amran Dhamar Halfamout Hajja	Current Month 641 625 650 688 7713 631 500 700 700 700 7594 719 675 608 663 788 550 711 775 588 650 738 Current Month 335 300 300 300 300 300 300 300 300 300	1 M 600 535 538 608 538 608 539 444 550 550 553 5516 557 558 558 558 564 614 513 568 600 544 1 M 300 300 207 273 280	7 Previou 433 M 434 445 445 455 469 495 475 475 476 468 446 446 468 468 468 468 468 468 46	s Period 6 M 445 448 448 440 441 449 481 481 481 481 481 481 481 481 481 481	Pre-Crisis 341 341 341 341 341 341 341 341 341 34	(+/-5%) I M (+/-5%) I M (+/-5%) (+/-5%	©irection ((+/-10%) 3 M	6 M 6 P 9 P 9 P 9 P 9 P 9 P 9 P 9 P 9 P 9 P 9	ge (+/-10%) Pre-Crisis	Commodity	Abyan Addaleh Aden Al Baidha Al Hodieda Al Jawf Hadramout Hajja libb Laheg Mareb Rayma Sa'ada Sana'a Sana'a Sana'a Sana'a Sana'a Hadramout Al Hajja Hadramout Hajja Laheg Mareb Rayma Al Mahreb Rayma Sa'ada Sana'a Sana'a Sana'a Sana'a Al Madaleh Aden Al Hadiada Al Hodieda Al Hodieda Al Hadiada Al Hadiada Al Hadiada Al Mahrea Al Mahrea Al Mahrea Al Mahrea Al Mahraa Hadramout	Current Month 400 475 350 395 405 448 350 400 410 430 400 400 365 448 448 460 400 400 363 420 Current Month 400 300 375 350 400 350 463 425 338	359 368 350 350 350 350 350 350 350 350 350 350	Previous 3 M 300 280 280 280 290 270 280 270 280 290 350 280 250 300 300 300 300 318 318 318 Previous 3 M 400 225 300 188 238 200 238 238	s Period 6 M 300 340 280 270 320 270 320 270 320 270 383 285 280 290 265 300 300 300 300 300 485 288 290 46 M 288 200 238 325 213 150 300 300 205	Pre-Crisis 214 214 214 214 214 214 214 214 214 21	(+/- 5%) I M	Direction (+/-10%) 3 M	of Chang	ge (+/-10%) Pre-Crisi Ф Ф Ф Ф Ф Ф Ф Ф Ф
(oil (Vegetable)	Abyan Addaleh Aden Al Baidha Al Hodieda Al Jawf Al Mahweet Amran Dhamar Hadramout Hajja Sana'a Sana'a Sana'a Sana'a City Shabwa Soqatra Taiz Governorate Abyan Addaleh Aden Al Baidha Al Hodieda Al Jawf Al Mahweet Amran Dhamar Hadramout Hajja Baidha Al Hodieda Al Jawf Al Mahweet Amran Dhamar Hadramout Hajja Ibb Laheg Mareb	Current Month 641 625 659 688 713 631 500 675 700 700 700 594 719 675 608 663 788 550 711 775 588 650 733 300 300 325 330 300 300 325 330 300 300 325	1 M 600 535 538 608 538 608 539 444 550 550 551 553 558 558 558 558 5544 513 568 600 1 M 300 300 544 1 M 300 300 275	7 Previou 433 M 453 M 455 M 45	s Period 6 M 445 446 447 448 448 450 461 474 498 481 481 483 461 473 489 481 481 483 475 489 476 6 M 220 200 195 195 200 205 200 205 200 205 200 205 200 205 200 201 27 200 225 2200	Pre-Crisis 341 341 341 341 341 341 341 341 341 34	(+/-5%) I M (+/-5%) (+	© Oirection (4/-10%) 3 M © © © © © © © © © © © © © © © © © ©	6 of Chang (+/-10%) 6 M e e e e e e e e e e e e e e e e e e	ge (+/-10%) Pre-Crisis	Commodity	Abyan Addaleh Aden Al Baidha Al Hodieda Al Jawf Al Mahra Al Mahra Al Mahra Al Mahra Al Hadira Baidha Al Hodieda Al Jawf Al Mahra Al Mahra Al Mahra Al Mahra Al Mahra Baidha Al Hadja Al Hadira Al Mahra Al Mahra Al Mahra Al Mahra Al Mahra Al Mahra Al Hadieda Al Jawf Al Mahra Al Hadiramout	Current Month 400 475 350 405 448 350 400 410 430 448 363 448 448 463 420 Current Month 400 375 355 400 375 350 400 375 350 400 375 350 400 350 400 350 350 400 350 350 400 350 350 400 350 350 400 350 350 400 350 350 400 350 350 400 350	I M 355 4000 338 350 350 360 360 360 360 350 350 350 350 350 350 350 350 350 35	Previous 3 M 300 350 280 280 265 290 270 280 270 280 275 328 280 300 250 300 250 300 280 350 300 280 318 318 318 Previous 3 M 400 225 238 225 300 188 300 288 200 200 206	s Period 6 M 300 340 280 340 290 320 270 283 255 278 338 280 265 300 300 280 343 355 350 360 280 343 355 350 360 360 380 380 380 380 380 38	Pre-Crisis 214 214 214 214 214 214 214 214 214 21	(+/- 5%) I M	Direction (+/-10%) 3 M	of Chang (+/-10%) 6 M	ge (+/-10%) Pre-Crisi Ф Ф Ф Ф Ф Ф Ф Ф Ф
(oil (Vegetable)	Abyan Addaleh Aden Al Baidha Al Hodieda Al Jawf Al Mahra Al Hodieda Al Jawf Al Mahra	Current Month 641 625 650 658 713 631 500 675 700 700 700 700 704 719 675 608 663 711 775 588 650 738 Current Month 335 300 300 325 350 300 333 328 339 300 328 300 328 300 325 315	I M 600 535 538 600 535 538 600 535 539 599 544 544 550 551 558 558 544 614 513 300 300 275 290 305 305 293 305 305 293 305 305 293 305 305 293 293 273	7 Previou 3 M 433 434 435 437 437 437 437 437	s Period 6 M 445 448 440 447 448 449 449 449 441 441 441 441	Pre-Crisis 341 341 341 341 341 341 341 341 341 34	● (+/- 55%) I M ● ● ● ● ● ● ● ● ● ● ● ● ● ● ● ● ● ●	©irection ((+/-10%) 3 M © © © © © © © © © © © © © © © © © ©	6 M (+/-10%) 6 M e e e e e e e e e e e e e e e e e e	ge (+/-10%) Pre-Crisis	Commodity	Abyan Addaleh Aden Al Baidha Al Hodieda Al Jawf Al Mahra Al Mahra Al Mahra Al Mahra Al Hadramout Hajja ibb Laheg Mareb Rayma Sana'a city Shabwa Soqatra Taiz Governorate Abyan Addaleh Aden Al Baidha Al Hodieda Al Jawf Al Mahra Al Mahra Al Mahra Al Mahra Al Hadramout Hajja ibb Laheg Mareb Al Hadramout Al Baidha Al Hodieda Al Jawf Al Mahra Al Mahra Al Mahra Al Mahra Al Mahra Hadramout Hajja ibb Laheg Mareb Rayma	Current Month 400 475 350 405 448 350 400 410 430 448 363 400 400 400 365 448 448 363 420 420 Current Month 400 375 350 400 400 375 350 400 400 375 350 400 400 375 350 400 400 375 350 400 400 375 350 400 400 375 350 400 400 355 448 448 448 448 448 45 45 45 460 475 486 486 486 486 487 487 487 488 488 488 488 488 488 488	355 400 335 350 350 350 350 350 350 350 350 3	Previous 3 M 300 50 280 280 265 290 270 280 270 280 300 275 328 300 300 300 300 280 300 280 300 280 300 280 318 318 Previous 3 M 400 225 238 225 300 188 300 238 238 225 300 238 238 238 200 206 206 238 238 238 238 200 206 300 300 300 300 300 300	s Period 6 M 300 340 280 340 280 270 290 320 270 283 255 388 280 290 265 300 280 343 388 285 290 265 300 280 343 325 350 300 280 343 325 350 300 288 325 350 300 300 288 300 300 288 300 300 300 300 300 300 300 300 300 3	Pre-Crisis 214 214 214 214 214 214 214 214 214 21	(+/- 5%) I M	Direction (+/-10%) 3 M	of Chang (+/-10%) 6 M	ge (+/-10%) Pre-Crisi Pr
(oil (Vegetable)	Abyan Addaleh Aden Al Baidha Al Hodieda Al Jawf Al Mahweet Amran Dhamar Hadramout Hajja libb Laheg Mareb Rayma Sa'ada Sana'a city Shabwa Soqatra Taiz Governorate Abyan Addaleh Aden Al Baidha Al Hodieda Al Jawf Al Mahweet Amran Dhamar Hadramout Hajja libb Laheg Mareb Rayma Sa'ada Sana'a city Shabwa Soqatra Taiz	Current Month 641 625 650 688 713 631 500 675 700 700 700 594 719 675 608 663 778 588 650 738 Current Month 335 300 300 325 330 300 300 325 350 300 300 333 328 339 300 328 339 300 328 339 300 328	M 600 535 538 608 535 538 608 535 538 536 536 536 537 536 536 537 536 537 536 537 536 537	7 Previou 433 M 453 M 455 M 45	s Period 6 M 445 448 440 441 448 440 448 441 448 448 441 448 448 441 448 448	Pre-Crisis 341 341 341 341 341 341 341 341 341 34	(4/-5%) I M	Direction (#/-10%) 3 M	of Chang (+/-10%) 6 M e e e e e e e e e e e e e e e e e e	ge (+/-10%) Pre-Crisis	Commodity	Abyan Addaleh Aden Al Baidha Al Hodleda Al Jawf Al Mahra Al Mahra Al Mahra Al Mahra Al Hadira Al Mahra Asa'ad Sana'a Sana'a Cana'a Cana'	Current Month 400 475 350 405 448 350 400 410 430 448 390 400 400 365 448 448 363 420 420 Current Month 400 375 350 400 375 350 400 375 350 400 375 350 400 375 350 400 375 350 400 350 425 338 300 425 338 300	I M 355 4000 338 350 350 360 360 360 360 360 360 360 375 375 375 375 400 313 269 300 325 300 300 300 300 300 300 300 300 300 30	Previous 3 M 300 350 280 280 265 290 270 280 270 280 270 280 275 300 280 250 300 280 300 280 318 318 318 Previous 3 M 400 225 238 225 238 225 238 225 238 225 238 225 238 225 238 225 238 227 238 238 238 200 238 300 238 300 238 300 238 300 238 300 238 300 238 300 238 300 238 300 238 300 238 300 238 300 238 300 238	s Period 6 M 300 340 280 270 290 320 270 283 255 278 338 280 265 300 300 280 343 295 350 48 48 48 49 48 48 48 48 48 48	Pre-Crisis 214 214 214 214 214 214 214 214 214 21	(+/- 5%) I M	Direction (+/-10%) 3 M	of Change (+/-10%) 6 M P P P P P P P P P P P P P P P P P P	(4/-10%) Pre-Crisi
(oil (Vegetable)	Abyan Addaleh Aden Al Baidha Al Hodieda Al Jawf Al Mahra Al Hodieda Al Jawf Al Mahra	Current Month 641 625 650 658 713 631 500 675 700 700 700 700 704 719 675 608 663 711 775 588 650 738 Current Month 335 300 300 325 350 300 333 328 339 300 328 300 328 300 325 315	I M 600 535 538 600 535 538 600 535 539 599 544 544 550 551 558 558 544 614 513 300 300 275 290 305 305 293 305 305 293 305 305 293 305 305 293 293 273	3 M 455 465 465 465 465 465 465 465 465 465	s Period 6 M 445 448 440 447 448 449 449 449 441 441 441 441	Pre-Crisis 341 341 341 341 341 341 341 341 341 34	● (+/- 55%) I M ● ● ● ● ● ● ● ● ● ● ● ● ● ● ● ● ● ●	©irection ((+/-10%) 3 M © © © © © © © © © © © © © © © © © ©	6 M (+/-10%) 6 M e e e e e e e e e e e e e e e e e e	ge (+/-10%) Pre-Crisis	Commodity	Abyan Addaleh Aden AI Baidha AI Hodieda AI Jawf AI Mahra AI Mahweet Amran Dhamar Hadramout Hajja ibb Sa'ada Sana'a city Shabwa Soqatra Taiz Governorate Abyan Addaleh Aden AI Baidha AI Hodieda AI Jawf AI Mahra AI Mahweet Amran Dhamar Hadramout Hajja ibb Covernorate Abyan Addaleh Al Jawf AI Hadieda AI Jawf AI Mahweet Amran Dhamar Hadramout Hajja ibb Laheg Mareb Rayma Sa'ada Sana'a Sana'a	Current Month 400 475 350 395 405 448 350 400 410 430 400 400 365 448 448 460 400 400 365 448 468 460 420 Current Month 400 300 375 350 400 188 400 350 463 425 338 300 325 350 475 425 330	355 400 338 350 360 360 360 360 375 375 375 225 313 313 300 400 400 325 400 325 400 263 300 263 300 263	Previous 3 M 300 280 290 300 300 280 225 38 225 300 226 225 225 288 300 300 300 300 300 300 300 300 300 3	s Period 6 M 300 340 280 270 283 255 278 338 280 290 265 300 300 300 300 300 280 443 295 350 300 300 300 300 300 280 481 591 592 6 M 288 200 300 300 300 300 300 280 300 30	Pre-Crisis 214 214 214 214 214 214 214 214 214 21	(+/- 5%) I M	Direction (+/-10%) 3 M	of Chang (+/-10%) 6 M	ge (+/-10%) Pre-Crisi Ф Ф Ф Ф Ф Ф Ф Ф Ф
(oil (Vegetable)	Abyan Addaleh Aden Al Baidha Al Hodieda Al Jawf Al Mahweet Amran Dhamar Hadramout Hajja libb Laheg Mareb Rayma Sa'ada Sana'a City Shabwa Soqatra Taiz Governorate Abyan Addaleh Aden Al Baidha Al Hodieda Al Jawf Al Mahweet Amran Dhamar Hadramout Hajja libb Laheg Mareb Rayma Soqatra Taiz	Current Month 641 625 650 688 713 631 500 675 700 700 700 594 719 675 608 663 778 588 650 738 Current Month 335 300 300 325 330 300 300 325 350 300 300 333 328 339 300 328 339 300 328 339 300 328	M 600 535 538 608 535 538 608 535 539 539 535 536 535 536 536 536 537 536	Previou 3 M 433 434 435 437 437 437 437 438 439 439 439 439 439 439 439	s Period 6 M 445 448 440 448 440 448 450 489 481 440 489 481 441 443 489 461 474 475 489 461 475 489 476 6 M 220 200 135 135 135 135 135 135 200 200 225 197 200 200 225 220 200 225 220 200 225 220 200 225 220 200 225 220 200 225 220 200 225 220 200 225 200 225 220 200 225 220 200 225 220 200 225 220 200 225 220 200 225 200 200	Pre-Crisis 341 341 341 341 341 341 341 341 341 34	(+/-5%) I M	© 0 0 0 0 0 0 0 0 0 0 0 0 0 0 0 0 0 0 0	of Chang (+/-10%) 6 M e e e e e e e e e e e e e e e e e e	ge (+/-10%) Pre-Crisis	Commodity	Abyan Addaleh Aden Al Baidha Al Hodleda Al Jawf Al Mahra Al Mahra Al Mahra Al Mahra Al Hadira Al Mahra Asa'ad Sana'a Sana'a Cana'a Cana'	Current Month 400 475 350 405 448 350 400 410 430 448 390 400 400 365 448 448 363 420 420 Current Month 400 375 350 400 375 350 400 375 350 400 375 350 400 375 350 400 375 350 400 350 425 338 300 425 338 300	I M 355 4000 338 350 350 360 360 360 360 360 360 360 375 375 375 375 400 313 269 300 325 300 300 300 300 300 300 300 300 300 30	Previous 3 M 300 350 280 280 265 290 270 280 270 280 270 280 275 300 280 250 300 280 300 280 318 318 318 Previous 3 M 400 225 238 225 238 225 238 225 238 225 238 225 238 225 238 225 238 227 238 238 238 200 238 300 238 300 238 300 238 300 238 300 238 300 238 300 238 300 238 300 238 300 238 300 238 300 238 300 238	s Period 6 M 300 340 280 270 290 320 270 283 255 278 338 280 265 300 300 280 343 295 350 48 48 48 49 48 48 48 48 48 48	Pre-Crisis 214 214 214 214 214 214 214 214 214 21	(+/- 5%) I M	Direction (+/-10%) 3 M	of Change (+/-10%) 6 M P P P P P P P P P P P P P P P P P P	(4/-10%) Pre-Crisi

