Decentralized evaluation for evidence-based decision making

WFP Office of Evaluation





Evaluation Terms of Reference

Terms of Reference

Evaluation Series on Emergency School Feeding in the Democratic Republic of Congo, Lebanon, Niger and Syria (2015-2019)

WFP School Feeding Service

1.	Introduct	ion	1
2.	Reasons f	or the Evaluation	2
	2.2. Objec	naletivesholders and Users	2
3.	Context a	nd Subject of the Evaluation	6
		extct of the evaluation	
4.	Evaluatio	n Approach	10
	4.2 Evalu 4.3 Data	ation Criteria and Questions Availability odology	11 12
5.	Phases an	d Deliverables	16
6.	Quality As	ssurance and Quality Assessment	18
7•	Organizat	ion of the Evaluation	19
	7.2 Team 7.3 Secur	ation Conduct	19 20
8.	Roles and	Responsibilities of Stakeholders	21
5.	Communi	ication and budget	22
	, 0	nunicationet	
		ntial Questions Around the Role of School Feeding in	24
	_	al Evidence Base for School Feeding	
		untry Annexes	
	_	NNEX: DEMOCRATIC REPUBLIC OF CONGO	_
CO	UNTRY AI	NNEX: LEBANON	36
		NNEX: NIGER	
CO	UNTRY A	NNEX: SYRIA	48
An	nex 4 Eval	uation Schedule	56

Annex 5 WFP's Theory of Change for School Feeding58
Annex 6 Membership of the Evaluation Committee and Reference Group59
Annex 7 Acronyms

1. Introduction

- These Terms of Reference (TOR) are for a decentralised evaluation¹ series on WFP school feeding in emergencies and protracted crises (hereafter Emergency School Feeding, ESF) and is commissioned by the School Feeding Service (OSF) in WFP's headquarters.
- 2. The evaluation series encompasses four country-specific activity evaluations in the Democratic Republic of Congo (DRC), Lebanon, Niger and Syria and a global synthesis report developed based on the four country evaluations.
- 3. The four Country Offices (CO) have adopted interesting ESF approaches adapted to context as explained in the country-specific annexes. Core ESF programme features are summarised in Table 4. Collectively, in 2017, the ESF programmes in the four countries reached around 900,000 internally displaced, returnee, refugee and host community children, which represents a considerable share of WFP's total ESF beneficiaries.
- 4. The evaluation series is made possible as part of a multi-year Canadian operational contribution to WFP that supports ESF activities in the four countries, along with this evaluation series. The multi-year contribution provides a unique opportunity for WFP to invest in the quality of ESF programming while at the same time generating evidence that has a significance for WFP beyond these four countries.
- 5. The aim of the evaluation series and its timing is designed to inform an updated version of WFP's School Feeding (SF) policy that will be developed in 2020-21, along with technical guidance on ESF, as well as Country Strategic Plans (CSP) and ESF programme design and implementation in the four WFP Country Offices concerned. The evaluation should cover WFP ESF programming during 2015-2019 (with country-specific variation as outlined in respective section).
- 6. The evaluation series is intended to provide evidence that can inform WFP's strategy for scaling up and enhancing the quality of ESF programming. It is also intended to make a contribution to the global SF evidence base, where there is limited evidence from crisis settings. It will also meet a strategic information need for WFP, partners in the health and education sectors and donors with a growing interest in ESF as a way to address multiple vulnerabilities of children amidst protracted crises.
- 7. The selection of emergencies subject to this evaluation is purposive as the four countries benefit from the Canada contribution to WFP so this is not a sector or thematic evaluation but rather a series of case studies focusing on ESF.
- 8. The four countries face complex and protracted crisis including displacement, leading to a rise in food insecurity, and challenging humanitarian agencies to do more with increasingly limited resources. The countries represent different regions, use a range of meals, snacks and cash-based transfer modalities.
- 9. WFP's implementation of ESF is not limited to these four countries. During 2018, WFP implemented ESF activities in more than 50 percent of its active level 2 and level 3 emergencies including Sahel, South Sudan, and Yemen thanks to contributions from several donors including but not limited to (in alphabetical order) Bundesministerium für wirtschaftliche Zusammenarbeit und Entwicklung (BMZ), European Union (EU), Norway and USAID.

¹ WFP's Evaluation Policy (2016-2021) notes WFP commissions centralised and decentralised evaluations. The latter are defined as: "commissioned and managed by country offices, regional bureaux or Headquarters-based divisions other than OEV. They are not presented to the Board. They cover operations, activities, pilots, themes, transfer modalities or any other area of action at the sub-national, national or multi-country level. They follow OEV's guidance – including impartiality safeguards – and quality assurance system."

2. Reasons for the Evaluation

2.1. Rationale

- 10. WFP is the largest supporter of school feeding programmes worldwide, reaching around 18 million children each year directly. SF has been one of WFP's key tools aimed at providing a safety net for children and their families, but also building longer-term human capital through education, health and nutrition. SF is also subject to growing momentum as a key component of essential education and health investments are required throughout the first 8,000 days or 21 years of a person's life.
- 11. A key focus of WFP is to scale up quality ESF programmes in humanitarian crises. This represents a key WFP niche. Humanitarian needs, and hunger are on the rise, with conflict being one of the main drivers, and nearly a quarter of the world's children are estimated to live in conflict or disaster-affected areas. In these areas, children see their key rights violated, and basic services and community and family structures disrupted. Through the delivery of ESF, WFP seeks to address children's humanitarian needs, while contributing to resilience and development objectives. ESF offers a hope for a more peaceful future. Therefore, well-designed programs are increasingly part of the crisis response for normalizing communities and building peace.
- 12. Similarly, ESF is potentially an important base for shock-response offering flexibility to rapidly expand to include additional beneficiaries or additional support when there is a downturn, ensuring that food is targeted directly to the children who need it most, when they need it most.
- 13. At the same time, comprehensive evidence on ESF is very limited. This was highlighted in a recent review that also challenged WFP's Theory of Change of ESF and noted tensions around the intervention's contribution to humanitarian response, specific aspects of programme design and results measurement. The review called for investment in evidence on ESF.² Stakeholders note that evidence gaps on ESF as life-saving intervention prevented programmes from accessing certain funds such as Central Emergency Response Fund (CERF).
- 14. At the country level, the four country-specific evaluations are timed so that they can inform country-specific ESF operations and Country Strategic Plans (the DRC CSP 2021-, Lebanon CSP 2021-, Niger CSP 2020-, Syria CSP 2021-). The evaluations should be used to establish a multifaceted baseline for planned Country Portfolio Evaluations (CPE) to take place in Syria, Lebanon and DRC in late 2019 or 2020.
- 15. This evaluation series aim to provide an in-depth theory-based analysis of ESF operations in crises that are protracted and conflict-driven, as a contribution to wider organisational learning on ESF. The global Theory of Change is especially important as it will inform future WFP's SF policy and Corporate Results Framework (CRF). The Theory of Change shall be integrated as a key strategic document/tool within key corporate guidance for SF. It will be further used to foster discussion and improve synergies across programming areas. Lastly, it will be shared with partner organizations and research institutions. At the country level, the country-based Theory of Change will inform future programme design dialogue, strategic reviews, and quality reviews.

2.2. Objectives

16. Drawing on evidence from the four countries, the objectives of this evaluation series are the following:

Table 1: Objectives of the Evaluation Series

OVERALL GOAL OF EVALUATION SERIES

Inform WFP's global policy and strategic direction for ESF.

² FAFO (2017), "Rethinking Emergency School Feeding: A Child-Centred Approach", Fafo report 2017: 24 ³ WFP's operational structure is undergoing a transition from separate humanitarian and development operations to consolidated Country Strategic Plans incorporating the entire humanitarian and development portfolio.

Inform WFP efforts to strengthen its capacity to design and deliver high-quality ESF programmes, particularly in protracted crisis contexts, including conflict.

Strengthen the global SF evidence base through in-depth evidence on ESF programming in protracted crisis contexts.

OBJECTIVES OF SYNTHESIS REPORT

Synthesise findings on programme results in the four countries, situating the analysis within the existing literature and evidence base.

Synthesise the lessons learnt and operational best practices across the four country evaluations.

Synthesise the conclusions and recommendations of the four country evaluations and recommend improvements that WFP can make to its ESF policy, guidance and practice.

Present a global Theory of Change for ESF.

Make recommendations on how WFP should develop its ESF monitoring, indicators and measurement of results globally.

OBJECTIVES OF COUNTRY REPORTS

Establish a multi-faceted baseline for planned Country Portfolio Evaluations (CPE) and/or other evaluations.

Document best practices and generate evidence about ESF programme design and delivery and analyse results in the specific context: what works, what does not work, and why.

Generate context-specific recommendations for how programme design and delivery can be improved that can inform the Country Office's ESF/SF programming under the current/future Country Strategic Plan.

- 17. Evaluations in WFP serve the dual and mutually reinforcing objectives of accountability and learning.
 - Accountability The series will include an assessment of the results of WFP ESF activities
 funded by Global Affairs Canada, in this manner fostering accountability to donors
 contributing to WFP ESF in the four countries, as well as to the wider humanitarian
 community.
 - **Learning** The evaluation will help WFP better understand what works in ESF, identify possible improvements, and to derive good practices and lessons to inform operational and strategic decision-making. Findings will be actively disseminated within WFP and relevant external stakeholders and networks to foster learning.
 - Emphasis in this evaluation series is on learning for WFP at the strategic and operational levels, to inform global policy and guidance related to ESF programming.

2.3. Stakeholders and Users

- 18. Several stakeholders both inside and outside of WFP have interests in the results of the evaluation. Table 2 below provides a preliminary stakeholder analysis, which will be deepened by the evaluation team as part of the Inception phase.
- 19. Accountability to affected populations is tied to WFP's commitments to include beneficiaries as key stakeholders in WFP's work. WFP is committed to integrating gender and age in the

evaluation process and content, with participation and consultation in the evaluation by women, men, boys and girls, and review of results from the various groups.

Table 2: Preliminary Stakeholders' Analysis

Stakeholders	Interest in the evaluation and likely uses of evaluation report						
INTERNAL STAKE	INTERNAL STAKEHOLDERS						
WFP Headquarters (HQ): School Feeding Service (OSF)	The team is the commissioning unit responsible for managing and decision-making in this evaluation series. Overall, the unit oversees developing and overseeing the rollout of WFP's global SF policies, strategies and guidelines, WFP's global SF learning agenda, global SF partnerships, and supporting external relations, advocacy and communication related to SF. The evaluation series will inform future policy and technical guidance developed by the service.						
WFP Country Offices (CO)	Responsible for country-level planning and implementation of operations, the four COs have a direct stake in the evaluation and an interest in learning from experience to inform decision-making and country strategies. The evaluation can support the four COs to account internally as well as to beneficiaries and partners for ESF performance and results. The evaluations will inform the country-specific ESF programmes and CSPs. More broadly, the results will be of interest to other WFP COs engaged in ESF. The results may also be used by COs in policy dialogue for more shock-sensitive national SF strategies.						
WFP Regional Bureaux (RB) - Cairo, Dakar and Johannesburg	Responsible for both oversight of COs and strategic and technical guidance and support, the RBs have an interest in an impartial account of operational performance. The RBs may utilise the findings to provide technical advice to CO on programme design as well as inform their regional SF policy dialogue, learning agendas, communication and partnerships. The RB also provide technical advice and oversight over evaluation design and support CO follow-up on evaluation recommendations.						
WFP HQ Technical Units	WFP HQ technical units are responsible for issuing and overseeing the rollout of normative policies, strategies and guidance related to their specific thematic areas. They also have an interest in the lessons that emerge from evaluations. The relevant HQ units (e.g. Nutrition, Gender, Emergencies, VAM, Monitoring and Transitions) should be consulted to ensure that key policy, strategic and programmatic considerations are understood from the onset of the evaluation.						
Office of Evaluation (OEV)	OEV has a stake in ensuring that decentralized evaluations deliver quality, credible and useful evaluations respecting provisions for impartiality as well as roles and accountabilities of various decentralised evaluation stakeholders as identified in the evaluation policy. OEV is the primary provider of technical backstopping for this HQ-commissioned decentralised evaluation series.						
WFP Executive Board (EB)	The WFP governing body has an interest in being informed about the effectiveness of WFP operations. This evaluation will not be presented to the EB, but its findings may feed into annual syntheses and into corporate learning processes.						
EXTERNAL STAKI	EHOLDERS						

Beneficiaries School-Level	As the ultimate recipients of assistance, the programme beneficiaries – school-children and their households - have a stake in WFP determining whether its assistance is appropriate and effective. As such, the participation in the evaluation of women, men, boys and girls from different groups will be a priority. Also, WFP, together with partners, is expected to feed the findings back into the community. Headmasters, teachers, cooks, and parent-teacher associations have key
Stakeholders	responsibilities in ESF implementation and intimate knowledge about the programme and local context and impact of ESF. They will be key informants in this evaluation series.
Governments	The four relevant Governments, as well as relevant national and subnational institutions, have a direct interest in knowing whether WFP activities in the country are aligned with their priorities, harmonised with the actions of other partners and meet the expected results. Governments may learn from WFP experiences to inform their own SF programmes and national SF strategies. The Ministries of Education, including regional and local levels thereof, of the four countries will be engaged and consulted through the national-level reference groups for the evaluation.
Partner NGOs	International and national NGOs are WFP's key partners in the implementation and monitoring of ESF and have an intimate knowledge of needs and operational realities on the ground. The results of the evaluation may inform future ESF programming of NGOs. NGO partners in the four countries will be key informants, support the evaluation process, and play a key role in implementing and disseminating the findings of the evaluation with the communities.
UN Agencies	The UNCT's/UNHCT's harmonized action should contribute to the realisation of the humanitarian actions and developmental objectives. It has therefore an interest in ensuring that WFP operation is effective in contributing to the UN concerted efforts. Various UN agencies are also direct partners of WFP both at the strategic and operational levels in the four countries. Due to the topic of the evaluations, key UN agencies to be involved are UNICEF, and UNESCO. UN agencies are consulted as key informants and engaged in the evaluation reference groups.
Donors	WFP operations are voluntarily funded. Donors have an interest in whether WFP's work has been effective and contributed to their own strategies and programmes. Numerous donors contribute to WFP ESF operations or provide core contributions to WFP and have an interest in the findings of this evaluation. Donors will be consulted and engaged in this evaluation process through the global reference group and at country level. Canada is the donor for this evaluation series. Canada's primary interests are learning what works in ESF with regards to nutrition, education, and protection, and understanding gender- and age-specific dynamics, particularly how ESF interacts with girl's and women's empowerment. Canada may use the evaluations for its accountability, reporting and communication purposes and is engaged and consulted throughout the global reference group.

Clusters/Sectors (global and country-level)	Clusters/sectors are accountable for adequate and appropriate humanitarian assistance and coordination between humanitarian actors, national authorities, and civil society. They support information sharing, advocacy, resource mobilisation and provide technical support, build response capacity and develop policies and guidelines. The Education Cluster at the global and cluster/sector at country levels will be key stakeholders in this evaluation series as ESF forms part of this sector's coordination structures in most countries. The Education Cluster will be consulted in this evaluation and engaged in the reference groups. The Education cluster, the Child Protection Area of Responsibility of the Protection Cluster and the Food Security Cluster/Sector also key stakeholders at the country level.
Education in Emergencies actors	Education in emergencies platforms and entities have an interest in understanding how ESF contributes to education sector responses and results in different crisis contexts. These actors include the Global Partnership for Education and Education Cannot Wait, along with regional initiatives such as No Lost Generation. These entities may be consulted in the evaluation process. WFP adheres to the International Network for Education in Emergencies' Minimum Standards for Education in Emergencies and ensures the conduct of context analysis to minimize protection risks such as violence towards students, especially girls.
Global school feeding community	The SF community includes academics, philanthropic institutions, and individuals engaging in SF policy dialogue, advocacy and research. The evaluation series will involve key SF actors in the reference groups and as key informants, to ensure that the evaluations link to global expertise, policy discussions and the global SF evidence base.

3. Context and Subject of the Evaluation

3.1. Context

- 20. WFP's work in SF is guided by WFP's 2013 SF Policy. The current SF policy notes that WFP has a dual role in SF that comprises technical assistance to governments and direct delivery of programmes. WFP delivers SF directly where the government is unable to do so, particularly in fragile and crisis contexts. SF can contribute to the achievement of many SDGs particularly SDG 2 on hunger; but also, SDG 1 on poverty, SDG 4 on education, SDG 5 on gender equality, SDG 17 on partnerships and potentially SDG 16 on peace and justice through its multiple and mutually reinforcing benefits related to social protection, education, food security, nutrition, health, and social cohesion which materialise to a different extent in different contexts. 5
- 21. WFP school feeding has traditionally focused on access to education especially in context where there are large numbers of out-of-school children, gender disparities persist, and school feeding with other interventions can help to draw hard-to-reach children into the education system. Strong evidence shows that school feeding can act as an incentive to enhance enrolment and reduce absenteeism and drop out, especially for girls.
- 22. Existing guidance highlights the importance of partnerships to ensure that school feeding is provided alongside school health and nutrition interventions such as water and sanitation,

⁴ WFP (2013), "Revised School Feeding Policy: Promoting innovation to achieve national ownership".

⁵ According to the Policy, WFP's strategy is to provide SF as a safety net for food-insecure households and to support children's (especially girls') education; enhance the nutrition-sensitiveness of school meals; strengthen national capacities to implement SF; and to scale up local procurement for SF programmes.

- deworming, health and nutrition education, and periodic health screenings that contribute to an environment conducive to learning and protective of children's health.
- 23. Addressing gender-specific needs is key focus area for WFP school feeding programmes. While written guidance focus on take-home rations as an incentive for girls' participation, programmes are designed to address specific needs for girls and boys including, for example, the provision of packages of support for girls, particularly adolescent girls, to address their vulnerabilities. These packages could include crucial health, nutrition and protection service. Despite efforts, there are calls to design programmes more cognizant of the nutrition needs of girls and adolescents, risk of early marriage and, gender-based violence and protection concerns related to school environments.
- 24. WFP's Emergency School Feeding (ESF), the provision of SF specifically in emergency and protracted crisis contexts —reached 2.5 million children (48 percent girls and 52 percent boys) in level 2 and level 3 emergencies in 14 countries in 2017, out of the total of 18.3 million children reached through WFP SF programmes that year. This is a low estimate, as there are additional beneficiaries in crises not declared Level 2 or Level 3. Importantly, there is no official WFP definition of ESF, resulting in different alternative ways to estimate the total ESF beneficiaries.
- 25. ESF is in most crisis contexts integrated in education sector response plans. However, there is global alarm about the high needs in education in emergencies, which the sector is struggling to meet due to very constrained resources: an estimated 65 million children's schooling is impacted by crisis; and four of the five countries with the largest gender gap in education are conflict-affected, and yet, education appeals attract only 2% of humanitarian funding. More evidence is needed on how ESF can and does contribute to education response objectives and strategies in crises. As ESF activities are generally embedded within the education sector response, Ministries of Education and education in emergencies agencies represent key strategic partners.
- 26. ESF is seen as an intervention with great potential to address the triple (humanitarian-development-peace) nexus as it is also regularly deployed in humanitarian response, even though in these settings, its value-add, appropriateness and effectiveness are at times questioned, in relation to design factors including the relatively inflexible targeting, and the exclusion of out-of-school children and the weak evidence base⁷ as lifesaving intervention.
- 27. ESF programmes can also be supportive of the local market and/or provide livelihood opportunities to affected communities when programmes are designed with local economic actors involved in the food supply chain (such as the case in Syria and DRC).
- 28. Annex 1 provide an overview of potential questions and challenges around the role of ESF. Annex 2 provides overview of the global evidence base for school feeding.

3.2. Subject of the evaluation

- 29. This evaluation series will focus on ESF programming in four countries: The Democratic Republic of Congo (DRC), Lebanon, Niger (Diffa region) and Syria. The country selection was agreed with the donor (Canada), as the evaluations are linked to a Canadian multi-year contribution towards ESF in these countries.
- 30. To inform this TOR, extensive consultations have been carried out by the commissioning unit, including visits to the four countries by the Evaluation Manager with support from OEV and the Regional Bureaux. Systematic evaluability assessments have *not* been completed.

⁶ Nicolai, S., S. Hine and J. Wales (2015), "Education in Emergencies and Protracted Crises: Towards a Strengthened Response", London: ODI.

⁷ These arguments are cited in e.g.: FAFO (2017), "Rethinking Emergency School Feeding: A Child-Centred Approach", Fafo report 2017: 24; DG ECHO (2009) "Guidelines for Funding School Feeding", and various WFP evaluations. The weak evidence base is confirmed in Tull, K. & Plunkett, R. (2018). School feeding interventions in humanitarian responses. K4D Helpdesk Report 360. Brighton, UK: Institute of Development Studies.

31. Together, the four countries are low- and middle-income countries experiencing a protracted crisis classified as either level 2 or level 3 crisis by WFP.⁸ Key development indicators for the four countries are summarised in Table 3.

Table 3: Key Indicators for Countries in the Evaluation Series⁹

	GDP per capita, PP (constant 2011 int'l \$)	Human Development Index score	People in need of humanitarian assistance (million)	People in need of food assistance (million)	Gross enrolment rate primary school (%)	Out-of- school children (number)
DRC	808	0.435	13.1 (2018)	9.9 (2018)	Total: 108 Female: 107.6 Male: 108.4 (2015)	Official information is not available.
Lebanon	13,297	0.763	3·3 (2018)	1.1 (Syrian refugees)	Total: 89.1 Female: 85.1 Male: 93.2 (2016)	Total: 290, 000
Niger	915	0.353	2.3 (2018)	1.4 (2018)	Total: 73.7 Female: 68.1 Male: 79.1 (2016)	Total: 1,282,980 Female: 714,446 Male: 568,534
Syria	N/A	0.536	13.1 (2018)	6.5 (2018)	Total: 63.2 Female: 62.4 Male: 64 (2013)	Total: 1,750,000 Female: 889,000 Male 861,000

32. The four Country Offices (CO) have adopted interesting ESF approaches adapted to context as explained in the country-specific annexes. Core ESF programme features are summarised in Table 4. Collectively, in 2017, the ESF programmes in the four countries reached around 900,000 internally displaced, returnee, refugee and host community children. In DRC, the number of ESF beneficiaries has decreased over the past years, while in the three remaining countries, scale-up is planned or on-going, subject to resource availability.

Table 4: ESF Programme Overview for the Four Countries

⁸ While there is no one definition of protracted crisis, their characteristics include long duration, conflict, weak governance, unsustainable livelihood systems, poor food security outcomes and break-down of local institutions (see e.g. State of Food Insecurity in the World 2010).

⁹ Table 2 Sources: GDP per capita from the World Bank's World Development Indicators database: databank.worldbank.org; HDI from UNDP Human Development Report database: hdr.undp.org/en/countries; People in need of assistance figures from the respective Humanitarian Needs Overviews (Except: figures for Lebanon from LCRP and "Monitoring food security in countries with conflict situations: A joint FAO/WFP update for the United Nations Security Council (June 2017)"); GER and OOSC data from the UNESCO Institute of Statistics: http://uis.unesco.org except for Syria where OOSC is based on the 2018 HNO and for Lebanon based on a recent report by Save The Children for Syrian refugees in Lebanon: https://www.savethechildren.net/article/alarming-spike-number-syrian-refugee-children-out-school-exposing-thousands-child-marriage

Country	Year ESF programme introduced	Types of transfer in ESF	Age range covered through ESF (years, approx.)	Number of beneficiaries (actual, 2017)	WFP ESF beneficiaries as share of total school- aged population (%, national level)	WFP ESF beneficiaries as share of total enrolled population (%, national level)
DRC	2001	• In-kind: On-site meal	6-15	152,725	1%	1%
Lebanon	2016	In-kind: On-site SnackCBT: Cash	5-14	63,000	3%	3%
Niger	2015 (Diffa)	• In-kind: On-site meal	4-14	23,079	6% (national, not limited to ESF and Diffa region)	9%
Syria Note: CPT	2014	 In-kind: On-Site Snack In- Kind: On-Site Meal CBT: Voucher 	6-12	662,145	23%	43%

| Note: CBT = cash-based transfer

- 33. In an emergency, WFP can introduce an entirely new SF programme, or scale up an existing SF programme. Once the situation stabilises, ESF may transition to a longer-term SF programme. In DRC, the ESF programme has been running since 2001, while in the remaining three countries the programmes were launched in the period 2014-2016.
- 34. At the corporate level, under WFP's previous 2014-2017 Strategic Plan, ESF contributed to the Strategic Outcome 1 Save lives and protect livelihoods in emergencies, and under the current 2017-2021 Strategic Plan, to Strategic Objective 1 End hunger by protecting access to food. Across the four countries, outcome indicators for ESF currently measured focus on education (school enrolment, attendance and retention). The four countries have had logical frameworks in place for their ESF programme from the start of implementation. WFP's core programme guidance for ESF is contained within WFP's corporate Programme Guidance Manual, as well as in a set of ESF-specific guidelines.¹⁰
- 35. WFP's ESF modalities include food- and cash-based transfers, which are well represented in the four countries: in-kind on-site meals (DRC, Niger, Syria), in-kind on-site snacks (Lebanon, Syria), take-home rations provided in the form of cash-based transfers in Syria and cash-based transfers that monetize the value of the meal in Lebanon. Meals and snacks are provided to children every school day (except for Niger, where meals are provided on weekends in some schools) and take-home rations to the household monthly. WFP guidance allows COs to choose from a range of modalities and combinations thereof. Different ingredients, fortification and micronutrient supplementation methods are possible, as are various procurement models (including local procurement).

¹⁰ WFP (2004), "School Feeding in an Emergency Situation: Guidelines", Rome: WFP.

- 36. SF programmes regardless of context should contribute 30-45 percent of the recommended daily energy and micronutrients for half-day, 60-75 percent for full-day, and 85-90 percent in boarding school¹¹ but variation is common in emergencies, especially when snacks are used. In Lebanon, where snacks are utilised, the content does not meet the energy requirement as the focus is on dietary diversity, while the other three meet the minimum requirements. In contexts with significant micronutrient deficiencies, with anaemia prevalence of more than 40% among schoolage children, WFP SF programmes should include an explicit nutrition objective and have a nutrition-sensitive design, but such objectives are not used in any of the four countries.
- 37. For targeting, the four countries utilise a first layer of geographical targeting based on food security and education indicators, as is generally recommended in WFP SF programmes. Generally, WFP recommends targeting all schools within a geographical area, but in the four countries, the resourcing situation does not allow WFP to cover all schools in need, and WFP has prioritised specific schools within the target area, generally based on needs within the schools and opportunities for synergies to reach the most vulnerable (e.g. schools providing afternoon cycle for refugees, with a high concentration of IDPs or refugees, or with learning programmes provided by partners). Access also influences targeting outcomes.
- 38. The four ESF programmes mainly cover formal primary schools, but some pre-primary, non-governmental or faith-based (DRC) and informal schools (Niger), accelerated learning (Syria) and summer programmes (Lebanon) are also included. As access to education has been disrupted in the four contexts, the actual age range of children includes is wider than the official primary school age range.
- 39. WFP either directly implements the ESF activities in cooperation with the Ministry of Education (Niger, Syria, Lebanon), or works with NGO cooperating partners (DRC, Syria, Lebanon).
- 40. For example, in Niger, WFP leverages existing partnerships with UN agencies such as UNICEF, UNFPA, WHO, FAO and UNWOMEN to deliver an additional package of support including health, nutrition and protection services, geared to breaking the barriers to the education and wellbeing of children and adolescents.

4. Evaluation Approach

- 41. This evaluation series will be theory-based and focused on organisational learning. The contractor is expected to produce a coherent series of four activity evaluations and a meaningful global synthesis that uses the country studies as the principal evidence base but includes other relevant evidence on ESF globally to demonstrate how the evidence from the four countries fits with the global evidence base. Together, the series should tell a coherent story, answer the overarching evaluation questions, and address issues and evidence gaps outlined in the preceding section.
- 42. The evaluation series should build on and add to the existing evidence on WFP ESF programming in the four countries and globally. This can be accomplished through a thorough literature review, identifying gaps and adjusting evaluation questions based on gaps.

4.1 Scope

- 43. Canada's contributions have been allocated towards the country-specific ESF portfolio; however, the country evaluations are not constrained to looking only at activities funded through this Canadian contribution. The whole ESF portfolio in each country will be included as relevant.
- 44. The country evaluations will tentatively focus on the period and operations highlighted in blue in the below figure. This selection takes into consideration timing to inform CSP processes, previous evaluation scopes, and learning priorities. The final scope for each individual country will be confirmed in the inception phase.

 $^{^{11}}$ World Food Programme (2010), "Food Baskets and Ration Composition for School Feeding Programmes", Rome: WFP.

Figure 1: Scope of the Evaluation

	2015	2016	2017	2018	2019	2020
DRC	PRRO 200540 (Jan 2014 -	PRRO 200	0832	ICSP		
Lebanon		Reg- EMOP 200433	Reg-PRRO 200987	CSP		
Niger	Reg-EMOP 200777 (BR4 Jan 2015-)				T-ICSP	
Syria	EMOP 20033 Jan 2015-)	39 (BR12	PRRO 200988	T-ICSP	ICSP	

- 45. More specifically, this evaluation series will cover:
 - For DRC, the CO's full ESF portfolio as implemented under the Protracted Relief and Recovery Operations (PRRO) 200540 and 200832 and the Interim Country Strategic Plan (ICSP), in the overall period 2014 2019.
 - For Lebanon, the CO's full ESF portfolio under the Country Strategic Plan (CSP) in the period 2018 2019.
 - For Niger, the ESF activities implemented in Diffa Region under the Regional Emergency Operation (EMOP) 200777 (Budget Revision 4/2015 onwards), and the Transitional Interim Country Strategic Plan (T-ICSP), in the period 2015 2019.
 - For Syria, the whole ESF portfolio implemented under EMOP 200339 (Budget Revision 12/2015 onwards), PRRO 200988, the T-ICSP, and the ICSP, in the period 2015 2019.

4.2 Evaluation Criteria and Questions

- 46. The evaluation will apply the evaluation criteria of appropriateness, coherence, effectiveness, impact (contribution) coverage, efficiency and sustainability. Appropriateness, effectiveness, coverage and impact relate to clarifying the main contribution of SF to addressing humanitarian needs, which can inform WFP efforts to appropriately conceptualise, coordinate, communicate and measure the results of the programme. Coherence relates to ESF's linkages to the priorities in the relevant sectoral responses. Sustainability addresses how ESF can contribute to the building of longer-term systems to address development objectives, and avenues for addressing the humanitarian-development-peace nexus. Efficiency is central as humanitarian resources are increasingly overstretched in protracted crises and WFP seeks to enhance value for money for its programme.
- 47. The overarching evaluation questions are outlined in Table 5. They have been identified by the commissioning unit based on a review of key documents and in consultation with the COs and RBs, and other stakeholders.

Table 5: Criteria and Evaluation Questions¹³

Evaluation Questions	Criteria
1) To what extent school feeding is an appropriate intervention in crisis settings, and aligned with the needs of boys and girls and	Appropriateness

 $^{^{\}scriptscriptstyle{12}}$ For more detail see: http://www.oecd.org/dac/evaluation/daccriteria forevaluatingdevelopmentsssistance.htm and http://www.alnap.org/what-we-do/evaluation/eha

¹³ The questions will be explored for women, men, girls and boys

	adolescents in the four countries and the evolving crisis context ?	
2)	How does school feeding contribute to the overall humanitarian response of WFP and of partners in the relevant sector(s)?	Coherence
4)	To what extent the school feeding objectives were achieved and whether school feeding contributed to the education, safety net, and food and nutrition security of girls and boys in crisis and households' ability to cope with the crisis? Did school feeding have additional effects that are important in crisis but not foreseen in the corporate theory of change (e.g. on protection, psycho-social well-being, social cohesion, peace and stability)?	Effectiveness Impact (Contribution) Coverage
5)	Could the same outcomes be attained at lower costs, or higher outcomes be achieved with the same resources?	Efficiency
6) 7)	How likely are the interventions to be sustainable? How could WFP ensure the programmes support community and institutional coping and recovery (e.g. return to normalcy, social cohesion; local economy), and contribute to building long-term systems (national school feeding, social protection and education systems)?	Sustainability

- 48. The contractor is expected to update the evaluations questions, and formulate sub-questions, at inception. The questions will be adapted for each country, while ensuring that evidence useful for the global synthesis is generated. An evaluation matrix is expected to be used, with a clear methodology to address all the evaluation matrix elements.
- 49. The evaluation is expected to apply consistent gender analysis and assess in detail the extent to which the different needs, priorities, voices and vulnerabilities of women, men, boys and girls have been considered in the design, selection, implementation and monitoring of the ESF programmes.
- 50. The country-specific annexes bring out aspects important to consider for each country.

4.3 Data Availability

- 51. This evaluation series is likely to rely heavily on primary data collection, but the evaluation contractor should explore and assess the available data and utilise them to the extent possible.
- 52. At the global level, WFP has developed a Theory of Change¹⁴ for SF that is contained in the 2013 SF Policy (see Annex 5). However, this is not adequately adapted to humanitarian settings where additional impact pathways as noted in evaluation question 4- are relevant. At inception, the contractor should develop an ESF-specific Theory of Change to guide the evaluation series, and country-specific Theories of Change to inform the country-specific evaluations. The synthesis report should present a final global Theory of Change for ESF.
- 53. Each ESF operation has available a logical framework with targets. Objectives of programmes are measurable.
- 54. Baseline surveys are available but generally focus on education indicators (enrolment, retention), as well as food security indicators at the household level. They are therefore not comprehensive enough to meet all the needs of the evaluation series. Control/comparison groups are generally

¹⁴ WFP defines a Theory of Change as follows: "A theory of change explains how and why an intervention is expected to influence social change. It maps out the sequence of results that is expected to unfold (i.e. the results chain), makes explicit the various assumptions that underlay the processes of change (including causal mechanisms), and identifies risks and contextual factors that support or hinder the theory from being realized." (WFP (2017), "Guidance on Developing Theories of Change". Rome: WFP.

not included in the baseline surveys. The extent to which existing baselines can be used is to be confirmed in the inception stage.

- 55. Key sources of existing data for this evaluation series include the following (country-specific availability summarised in Table 6):
 - Primary data collected by the evaluation contractor
 - Existing baseline surveys for ESF
 - Food security/vulnerability assessments by WFP and partners
 - WFP Standard Project Reports/Annual Country Reports
 - WFP monitoring data that covers outputs, processes, and outcomes. At the level of outcomes, WFP indicators are generally limited to education access. Food security outcome monitoring is available and collected twice a year for WFP beneficiaries and a reference group, focusing on the household. Data on beneficiaries are generally disaggregated by sex. WFP has introduced remote monitoring through mVAM in DRC, Niger and Syria (see details in Table 7).
 - National administrative data on education
 - Humanitarian needs assessments
 - National datasets on living standards/poverty
 - Cluster/sector-specific data sources at country level, such as the Monitoring Reporting Mechanism of the Child Protection Area of Responsibility

Table 6: Data Availability Overview by Country

Data Sources	DRC	Niger	Lebanon	Syria
WFP BASELINE				N/A
SURVEYS				
WFP VAM				
mVAM			N/A	
WFP/THIRD PARTY	$\sqrt{}$	$\sqrt{}$		$\sqrt{}$
MONITORING				
NATIONAL CENSUS	N/A	$\sqrt{(2012)}$	N/A	N/A
NATIONAL EDUCATION			N/A	√ (partial)
DATA (EMIS)				
DATASETS/SURVEYS ON			√ (Syrian	$\sqrt{}$
FOOD SECURITY			refugees only)	
DATASETS/SURVEYS ON	√ (DHS 2014,	√ (DHS on-	N/A	√(SMART
NUTRITION, HEALTH	MICS on-	going, SMART		2016)
(E.G. DHS, SMART)	going)	2017)		
NATIONAL	$\sqrt{\text{(MICS on-})}$	$\sqrt{\text{(LSMS 2014)}}$	N/A (LSMS	N/A
DATASETS/SURVEYS ON	going, data	LSMS on-going)	planned,	
LIVING STANDARDS	collected)		MICS	
(E.G. LSMS, MICS)			planned for	
			2018)	
HUMANITARIAN NEEDS	$\sqrt{}$		$\sqrt{}$	
ASSESSMENTS				
ISSUES/CONSTRAINTS	Interruptions	Interruptions to	Government	Access
FOR DATA COLLECTION	to access due to	access due to	limitations on	constraints,
	security	security	nutrition data	government
	particularly for	particularly for	collection	clearance of
	international	international	possible	data collection
	staff	staff, seasonality		tools required,
		in access (rains		household
		July-August)		visits may not
				be possible.

^{56.} The evaluation contractor should explore the use of existing data collection systems. These include mVAM. It may be possible to make minor adjustments to the mVAM questionnaires or to sampling. For collecting larger amounts of additional data, additional data collection may be

possible using WFP's existing call centres in the country, making use of existing agreements and rates (costs should be included in the evaluation contractor's budget).

Table 7: Details on mVAM methodology in the countries

COUNTRY	MVAM METHODOLOGY				
DRC	Since February 2014, WFP collects mVAM data in DRC from about 4,000 displaced households in South Kivu, North Kivu, Tanganyika, and Ituri provinces. The scope of				
	indicators collected through mVAM include the food consumption score, coping				
	strategy index, household diversity score, minimum diversity diet for women and food				
	prices.				
Lebanon	N/A				
<u>Niger</u>	Since June 2016, Niger collects mVAM data in Diffa from an average of 500				
	respondents, including beneficiaries and non-beneficiaries. The information retrieved				
	includes population movement, food security, nutrition, coping strategies, community				
	assessments on distributions and market access.				

- 57. WFP experiences and best practices in hiring enumerators and defining sampling approaches in each country should also be consulted during inception.
- 58. Concerning the quality of data and information, the evaluation team should:
 - assess data availability and reliability as part of the inception phase expanding on the information provided in section 4.3. This includes assessing the existing baselines to ascertain the extent to which they can be used for the purposes of this evaluation. This assessment will inform the data collection.
 - systematically check accuracy, consistency and validity of collected data and information and acknowledge any limitations/caveats in drawing conclusions using the data.

4.4 Methodology

- 59. The contractor is encouraged to propose theory-based, adaptive and innovative methodologies, and will have real scope to influence and adapt the design during inception. WFP will work closely with the contractor in this process.
- 60. The evaluation proposal should contain a planned methodology for each of the country evaluations, with the most appropriate methods in view of the context. It should also contain a clear overall evaluation framework and plan for the global synthesis. The final methodology will be presented in an evaluation matrix in the inception report.
- 61. Overall, the methodology for the evaluation series should:
 - Use mixed methods (quantitative, qualitative, participatory etc.) to answer the different evaluation questions, to ensure triangulation of information through a variety of means. Methods should include interviews, focus group discussions and household surveys if needed and feasible.
 - Apply an evaluation matrix geared towards addressing the key evaluation questions, taking into account the data availability challenges, the budget and timing constraints.
 - Employ the relevant evaluation criteria.
 - Mainstream gender in process and examine gender equality in content and results.
 - Ensure that women, girls, men and boys including adolescents from different stakeholder groups participate, and that their different voices are heard and incorporated into the evaluation and analysis.
 - Demonstrate impartiality and lack of bias by relying on a cross-section of information sources (stakeholder groups, including beneficiaries, etc.) The selection of field visit sites will also need to demonstrate impartiality.
 - Give attention to humanitarian principles, protection and accountability to affected populations.
 - Ensure methods are ethical and that there are ethics safeguards in place throughout the evaluation.

- Remain as consistent as possible across the four countries, to enhance the rigour of the evaluation series and enable drawing lessons across the four countries.
- 62. The synthesis should use a mixture of synthesis methods, including literature review and synthesis of the country evaluations.
- 63. The following mechanisms for independence and impartiality will be employed:
 - Establishment of an Evaluation Committee in HQ as the decision-making body for this evaluation series; and the appointment of an Evaluation Manager in HQ, who has not participated in the design and delivery of the operations in question.
 - Establishment of a Global Evaluation Reference Group and a Country-Level Advisory Group in each of the four countries, all with WFP and external members.
 - Decentralised evaluation quality assurance system and quality review of deliverables.
 - Engagement of independent, external evaluation teams to carry out the evaluations. Potential conflicts of interest are assessed prior to hiring and all hired evaluators sign the code of conduct for evaluators in the United Nations systems.
 - Making all evaluations publicly available (not presented to the Executive Board in the case of decentralised evaluations).
- 64. The following potential risks to the methodology have been identified, and mitigation measures should be identified in the inception stage:

Table 8: Country-Specific Risks and Limitations for Methodology

Country	Specific Risks/Limitations
DRC	 Volatile access situation due to insecurity and ongoing Ebola crisis. Long distances and poor road infrastructure that may lead to delays. Volatile population movements may make tracing of same population at follow-up difficult. Staff turn-over. Lack of institutional data/records. Difficulties in retrieving information from NGO partners no longer working with WFP.
	Data collection in schools cannot be planned during school holidays.
Lebanon	 Volatile political and security situation. Lack of institutional data/records. Data collection in schools requires clearance from the Ministry of Education. Data collection in schools cannot be planned during school holidays.
Niger	 Volatile access and security situation affecting movement of particularly internationals. Staff turn-over. Lack of institutional data/records.

	Data collection in schools cannot be planned during school holidays.				
Syria	Access restrictions due to security context.				
	 Approx. 6-week lead time for visa; clearances required to access certain areas/sites. 				
	Clearance of data collection tools by Government required.				
	Staff turn-over.				
	Lack of institutional data/records.				
	 Household visits – some restrictions (school visits possible). 				
	Data collection in schools cannot be planned during school holidays.				

5. Phases and Deliverables

65. The evaluation will proceed through the following general phases:

- inception
- data collection
- · data analysis and reporting
- synthesis analysis and reporting
- dissemination and follow-up
- 66. The contractor should complete data collection for all country evaluations in 2019, and the synthesis work by the end of the first quarter of 2020, after completion of the country evaluations. The deliverables and key parameters for timing for each evaluation phase, subject to confirmation in the inception phase, are as follows:

Table 9: Evaluation Phases, Deliverables and Timing

Phases	Sub-phases	Deliverables	Timing
INCEPTION	 Desk review of existing documents, literature and secondary data Orientation for core team in Rome (including meetings with CO staff in global SF meeting in Rome) Inception mission 	Bibliography of literature reviewed Theory of Change for ESF (draft, global level) Debriefing at the end of inception mission for Syria Debriefing at the end of inception mission for Niger	March-2019
	for Syria 4. Preparation of the inception report	Global PPT and presentation of consolidated inception report in Rome. A draft and final inception report.	March-April 2019

DATA COLLECTION DATA	 Preparation of field work Fieldwork and preliminary analysis Field work debriefings Analysis of data Preparation of the 	comments matrix that record s all comments and how each has been addressed. country-specific PPTs for debriefing at the end of field work Draft and final evaluation	Scenario A: April-May 2019 Scenario B: October 2019 Scenario A:
ANALYSIS & REPORTING	report 3. Quality assurance, circulation and finalisation of the reports 4. ESF learning workshop in Rome with participation of WFP COs, RBs and global stakeholders (June 2019)	report for each of the countries Comments matrix for each report that records all comments and how each has been addressed. Evaluation brief for each country PPT and facilitation of ESF learning workshop	May-September 2019 Scenario B: November 2019 - February 2020
SYNTHESIS	 Agree on final synthesis approach and work plan A synthesis workshop in Rome (February 2020) Preparation of the report Quality assurance, circulation and finalisation of the report 	PPT of final synthesis approach and workplan PPT and facilitation of a synthesis workshop Draft and final synthesis report.	February – March 2020

- 67. A tentative evaluation schedule is found in Annex 4.
- 68. The evaluation reports should follow the standard WFP report formats, with the exception of the multi-country inception and synthesis reports for which no standard format exists. The existing formats will be shared with the contractor by the Evaluation Manager.
- 69. The inception report should be a consolidated multi-country inception report, containing the following elements:
 - Overarching design and approach for the evaluation series.
 - Overview of existing literature/evidence and how this evaluation series is situated therein.
 - Inception reports for each individual country that can also be used as stand-alone products (using WFP inception report template to the extent relevant)
 - Synthesis plan (with methodology and tentative synthesis report outline).
- 70. The format for this synthesis will be proposed by the contractor based on a review of the different formats available in WFP and agreed with WFP at inception.

- 71. The country-specific evaluation reports and the synthesis report are expected to provide clear conclusions and recommendations based on the evaluation findings and developed in dialogue with stakeholders.
- 72. The contractor is expected to produce deliverables that are concise and user-friendly in form and language. WFP encourages the contractors to propose reporting solutions that facilitate utilisation.

6. Quality Assurance and Quality Assessment

- 73. WFP's Decentralized Evaluation Quality Assurance System (DEQAS) defines the quality standards expected from this evaluation and sets out processes with in-built steps for Quality Assurance, Templates for evaluation products and Checklists for their review. DEQAS is closely aligned to the WFP's evaluation quality assurance system (EQAS) and is based on the UNEG norms and standards and good practice of the international evaluation community and aims to ensure that the evaluation process and products conform to best practice.
- 74. DEQAS will be systematically applied to this evaluation. The WFP Evaluation Manager will be responsible for ensuring that the evaluation progresses as per the DEQAS Process Guide and for conducting a rigorous quality control of the evaluation products ahead of their finalization.
- 75. WFP has developed a set of Quality Assurance Checklists for its decentralized evaluations. This includes Checklists for feedback on quality for each of the evaluation products. The relevant Checklist will be applied at each stage, to ensure the quality of the evaluation process and outputs.
- 76. To enhance the quality and credibility of this evaluation, an outsourced quality support (QS) service directly managed by WFP's Office of Evaluation in Headquarter provides review of the draft inception and evaluation report (in addition to the same provided on draft TOR), and provide:
 - systematic feedback from an evaluation perspective, on the quality of the draft inception and evaluation report;
 - recommendations on how to improve the quality of the final inception/evaluation report.
- 77. The Evaluation Manager will review the feedback and recommendations from QS and share with the team leader, who is expected to use them to finalise the inception/ evaluation report. To ensure transparency and credibility of the process in line with the UNEG norms and standards, ¹⁵ a rationale should be provided for any recommendations that the team does not take into account when finalising the report.
- 78. This quality assurance process as outlined above does not interfere with the views and independence of the evaluation team, but ensures the report provides the necessary evidence in a clear and convincing way and draws its conclusions on that basis.
- 79. The evaluation team will be required to ensure the quality of data (validity, consistency and accuracy) throughout the analytical and reporting phases. The evaluation team should be assured of the accessibility of all relevant documentation within the provisions of the directive on disclosure of information. This is available in WFP's Directive CP 2010/001 on Information Disclosure.
- 80. All final evaluation reports will be subjected to a post hoc quality assessment by an independent entity through a process that is managed by OEV. The overall rating category of the reports will be made public alongside the evaluation reports.

 $^{^{15}}$ UNEG Norm #7 states "that transparency is an essential element that establishes trust and builds confidence, enhances stakeholder ownership and increases public accountability"

7. Organization of the Evaluation

7.1 Evaluation Conduct

- 81. The evaluation team will be hired following agreement with WFP on its composition.
- 82. The evaluation team will not have been involved in the design or implementation of the subject of evaluation or have any other conflicts of interest. Further, they will act impartially and respect the code of conduct of the evaluation profession.

7.2 Team Composition and Competencies

83. The structure of the evaluation team should be such that:

- An overall project director is appointed by the evaluation contractor to be responsible for the delivery of the whole series. The director will provide leadership and maintain overall quality, consistency and coordination across the evaluation series. He/she may be one of the country-specific team leaders. His/her responsibilities will be i) defining the overall evaluation approach and methodology; ii) guiding and managing the team leaders; iii) communicating on all matters relating to the evaluation series with the commissioning unit and the Evaluation Manager, reporting regularly to the Evaluation Manager on project progress and any challenges; iv) representing the team in meetings relating to the overall evaluation series; v) drafting and revising the reports as required.
 - **An evaluation team** should be established for each country (specific evaluators may participate in more than one country team if feasible), with one member with the appropriate team leadership skills and experience acting as **the team leader**. Her/his primary responsibilities will be: i) defining the country-specific evaluation approach and methodology; ii) guiding and managing the team; iii) leading the evaluation mission and representing the evaluation team; iv) drafting and revising, as required, the inception report, the end of field work (i.e. exit) debriefing presentation and evaluation report.
 - **Evaluation team members** will i) contribute to the design of the evaluation methodology in their area of expertise; iii) conduct field work; iv) participate in team meetings and meetings with stakeholders; v) contribute to the drafting and revision of the evaluation products in their technical area(s).
 - **A specific synthesis leader** should be appointed to plan and develop the synthesis. The overall project director can assume this role if appropriate.
- 84. The project director will be a highly experienced evaluator with demonstrated experience in leading large-scale, complex and multi-country evaluations. He/she will have extensive technical/thematic expertise of relevance, and experience of humanitarian evaluation. The director should have excellent leadership, analytical and communication skills, and excellent English writing and presentation skills. French language skills are an asset.
- 85. The country-specific evaluation team leaders will have extensive technical/thematic expertise of relevance, in-depth knowledge of the country context and extensive expertise in designing methodology and data collection tools, and strong experience in leading complex evaluations, along with strong leadership, analytical and communication skills. The team leader should have excellent English writing and presentation skills (Lebanon and Syria), and excellent French writing and presentation skills (Niger and DRC).
- 86. It is expected that the teams will be multi-disciplinary, gender-balanced and include members who collectively include an appropriate balance of expertise and practical knowledge in the following areas:
 - Skills and experience in mixed methods evaluation, including qualitative evaluation and consulting with local communities, preferably in humanitarian contexts
 - Experience in evaluating school feeding, social protection, education and/or food and nutrition security programming

- Gender expertise/good knowledge of gender issues in humanitarian contexts
- All team members should have strong analytical and communication skills, evaluation experience and familiarity with the region or country in question
- Experience in evaluating peacebuilding programming and conflict sensitivity
- 87. The team members will bring together a complementary combination of the technical expertise required and have a track record of written work on similar assignments.
- 88. The inclusion of regional and/or national consultants is strongly encouraged. To the extent possible, the evaluation team should be gender-balanced.
- 89. The person/team carrying out the synthesis analysis and report drafting should have the required expertise for carrying out synthesis assignments.
- 90. The language requirements are summarised below:

Table 10: Country-Specific Language Requirements

Country	Language of deliverables	Team leader minimum language skills
DRC	French & English	French
Lebanon	English & Arabic	English
Niger	French & English	French
Syria	English & Arabic	English

7.3 Security Considerations

- 91. WFP acknowledges the security constraints involved in carrying out evaluations in these four specific country contexts and will share information and provide support to the contractor in making travel and visit arrangements (including liaison with authorities for field and school visits). WFP expects visits by international evaluators to be possible at least to the capital cities of the countries. Should the contractor foresee specific travel restrictions, these should be indicated in the proposal. The contractor should also explain in the proposal how remote management would be successfully carried out.
- 92. Security clearance where required is to be obtained from relevant duty station.
 - As an 'independent supplier' of evaluation services to WFP, the evaluation company is responsible for ensuring the security of all persons contracted, including adequate arrangements for evacuation for medical or situational reasons. The consultants contracted by the evaluation company do not fall under the UN Department of Safety & Security (UNDSS) system for UN personnel.
- 93. To avoid security incidents, the Evaluation Manager is requested to ensure that:
 - The WFP CO registers the team members with the Security Officer on arrival in country and arranges a security briefing for them to gain an understanding of the security situation on the ground.
 - The team members observe applicable UN security rules and regulations e.g. curfews etc.

7.4 Ethical Considerations

94. WFP evaluations must conform to WFP and UNEG ethical standards and norms in all parts of the evaluation series process and all levels concerned. The contractors are responsible for ensuring ethics at all stages of the evaluation (planning, design, implementation, reporting and dissemination). This should include, but is not limited to, ensuring informed consent, protecting

privacy, confidentiality and anonymity of participants, ensuring cultural sensitivity, respecting the autonomy of participants, ensuring fair recruitment of participants (including women and socially excluded groups) and ensuring that the evaluation results in no harm to participants or their communities.

95. Contractors are responsible for managing any potential risks to ethics and must put in place processes and systems to identify, report and resolve any ethical issues that might arise during the implementation of the evaluation. Ethical approvals and reviews by relevant national and institutional review boards must be sought where required.

8. Roles and Responsibilities of Stakeholders

- 96. **The Director of the Commissioning Unit** (School Feeding Service, OSF) will take responsibility to: 16
 - Assign an Evaluation Manager for the evaluation.
 - Approve the final TOR, inception and evaluation reports.
 - Ensure the independence and impartiality of the evaluation at all stages, including establishment of an Evaluation Committee and of a Reference Group (see below).
 - Participate in discussions with the evaluation team on the evaluation design and the
 evaluation subject, its performance and results with the Evaluation Manager and the
 evaluation team
 - Organise and participate in debriefings at the global level.
 - Oversee dissemination and follow-up, including the preparation of a Management Response to the evaluation recommendations

97. The Evaluation Manager will:

- Manage the evaluation process through all phases including drafting this TOR
- Ensure quality assurance mechanisms are operational
- Consolidate and share comments on draft TOR, inception and evaluation reports with the evaluation team
- Ensure use of quality assurance mechanisms (checklists, quality support)
- Ensure that the team has access to all documentation and information necessary to the evaluation; facilitates the team's contacts with stakeholders; sets up meetings, field visits; provides logistic support during the fieldwork; and arranges for interpretation, if required.
- Organise security briefings for the evaluation team and provides any materials required.
- Prepare a communication and learning plan with the support of relevant stakeholders.
- 98. An internal **Evaluation Committee** has been formed as part of ensuring the independence and impartiality of the evaluation series. This Evaluation Committee includes staff of the commissioning unit, the three regional bureaux and OEV. The Committee's key roles are:
 - Making decisions on and providing strategic guidance for the evaluation process,
 - Advising the Evaluation Manager
 - Providing inputs and comments on evaluation products (Annex 6 contains the list of members).
- 99. **A Global Evaluation Reference Group** has been formed, with representation from WFP and external partners. Its roles are:
 - Providing advice, maintaining an overview of the evaluation series and synthesis
 - Reviewing and commenting on the draft evaluation products
 - Acting as key informants to further safeguard against bias and influence (Annex 6 contains the list of members).

¹⁶ Until July 2018, this role was assumed by the Chief of the Safety Nets and Social Protection Unit (OSZIS). The School Feeding Services (OSF) is created in July 2018.

- 100. **Country-Specific Advisory Groups** will also be formed to provide country-specific advice on the evaluation, and review and comment on the country-specific draft evaluation products. The members will also act as key informants.
- 101. The **Country Office** will be responsible to:
 - Assign a focal point to help coordinate the evaluation.
 - Assign a chair and members to the Country-Specific Advisory Group.
 - Provide administrative and logistical support during inception mission and data collection.
 - Participate in consultations and discussions on the evaluation subject and design.
 - Advice the team on the context, WFP operations and systems to facilitate planning.
 - Support the team in establishing contact and organising meetings with in-country stakeholders.
 - Participate in and help organise in-country meetings and debriefings.
 - Make available the necessary data and information to the evaluation team.
 - Comment on the draft TOR, Inception and Evaluation reports.
 - Provide inputs and follow-up for the Management Response to the evaluation.
- 102. **The Regional Bureau** (The Regional SF Focal Point and Regional Evaluation Officer) will take responsibility to:
 - Provide oversight to the evaluation process and advice the evaluation manager
 - Liaise with the country level evaluation reference group.
 - Provide support to the evaluation process where appropriate.
 - Participate in discussions with the evaluation team on the evaluation design and on the evaluation subject.
 - Provide comments on the draft TOR, Inception and Evaluation reports.
 - Support the Management Response to the evaluation and track the implementation of the recommendations as recommendations will be part of the regional accountability framework.
- 103. **Relevant WFP Headquarters divisions** will take responsibility to:
 - Discuss WFP strategies, policies or systems in their area of responsibility and subject of evaluation.
 - Comment on the evaluation TOR, inception and evaluation reports, as required.
- 104. **Other Stakeholders (Government, NGOs, UN agencies)** will be invited to participate in the Reference Group and Advisory Groups as appropriate and may act as key informants.
- 105. **The Office of Evaluation (OEV)** will advise the Evaluation Manager and provide support to the evaluation process when required. It is responsible for providing access to the outsourced quality support service reviewing draft TOR, inception and evaluation reports from an evaluation perspective. It also ensures a help desk function upon request.

5. Communication and budget

7.5 Communication

- 106. The Evaluation Manager will ensure consultation with stakeholders on each of the key outputs, respecting the evaluation team's independence. All stakeholders' role is advisory.
- 107. The Evaluation Manager will develop a Communication and Learning Plan in consultation with stakeholders. Following the approval of the final evaluation report, the commissioning unit will take the lead in the dissemination of findings. WFP welcomes dialogue with the contractor on creative evaluation dissemination and communication ideas to facilitate uptake of the findings.
- 108. The overall Project Director will be expected to be the primary focal point for all communication related to the evaluation series and channel communication between the

- evaluation teams and the commissioning unit and Evaluation Manager. There will be regular communication between the Project Director and the Evaluation Manager.
- 109. The evaluation team should place emphasis on transparent and open communication with key stakeholders. These will be achieved by ensuring a clear agreement on channels and frequency of communication with and between key stakeholders.
- 110. As part of the international standards for evaluation, WFP requires that all evaluations are made publicly available.
- 111. The required language of the deliverables is detailed in Table 10.

7.6 Budget

- 112.For the purpose of this evaluation, WFP will procure the services of an evaluation contractor through WFP's existing Long-Term Agreement established for this purpose.
- 113. The budget will be proposed by the evaluation contractor in a separate financial proposal submitted with the technical proposal. The budget should be based on the agreed LTA rates and the type and level of experts that are proposed to be included in the project, and the level of effort required.
- 114. The budget should include all costs incurred by the evaluation contractor, including all survey costs, workshop facilitation and participation by the evaluation team, travel and subsistence costs, translation and graphic design costs.

Annex 1 Potential Questions Around the Role of School Feeding in Emergencies

- 115. ESF is seen as an intervention with great potential to address the triple (humanitarian-development-peace) nexus and hence contributes to SDG 16. The intervention is commonly used in development contexts, and in these contexts, the evidence around SF's multiple benefits is strong. However, ESF is also regularly deployed in humanitarian response, even though in these settings, its value-add, appropriateness and effectiveness are at times questioned, in relation to design factors including the relatively inflexible targeting, and the exclusion of out-of-school children and the weak evidence base¹⁷ as lifesaving intervention. In other words, SF is still seen as a predominantly development intervention, for which reason a learning priority for WFP is how ESF contributes to humanitarian response and potentially bridges the humanitarian-development nexus, including how it can contribute to peace outcomes. This latter issue of peace linkages is also subject to a separate on-going WFP research partnership.¹⁸
- 116.SF is globally one of the largest safety net programmes, and WFP supports national social protection policy debates in most countries where it works. The social protection function of ESF stands out in crisis settings. It is thus interesting to understand ESF's relevance in this sphere. This also relates to the relevance of food-based safety nets in the context of the predominant use of cash-based transfers in humanitarian response and social protection. It is pertinent to review the rationale for snacks and meals in crises, and where and to what extent cash-based transfers are a suitable alternative.
- 117.SF is recognized as an educational intervention to support attendance, increase enrolment, strengthen children's learning capacity and achieve gender equity in education. WFP has promoted ESF in terms of its multiple benefits and role as a safety net, but it has increasingly emphasised ESF as an educational intervention to supporting educational benefits (enhanced learning capacity and improved access). Performance measurement systems in WFP are designed to show results related to education access. ESF is in most crisis contexts integrated in education sector response plans. Despite this, a recent review noted tensions around WFP's promotion of school feeding as covering an educational need and the global educational sector's view of school feeding as a food security and nutritional implementation tool. The review called for the need to build more evidence.¹⁹
- 118. In the food-security sphere, ESF has at times been argued to be redundant due to food assistance provided at household level. It is crucial for WFP to understand how, in food insecure and conflict-affected and crisis contexts, children's dietary intake is affected and, in turn, how ESF does and could best safeguard it. ²⁰ Furthermore, ESF could become more relevant through nutrition linkages, as WFP's Nutrition Policy²¹ emphasises nutrition throughout the lifecycle and seeks to make WFP programmes increasingly nutrition-sensitive. While nutrition actors have highlighted the importance of the first 1,000 days, there is growing recognition that investments are necessary throughout the first 8,000 days. ²² More evidence is needed on the contribution of ESF to food and nutrition status of children in crisis settings and on how to maximise the contribution.

¹⁷ These arguments are cited in e.g.: FAFO (2017), "Rethinking Emergency School Feeding: A Child-Centred Approach", Fafo report 2017: 24; DG ECHO (2009) "Guidelines for Funding School Feeding", and various WFP evaluations. The weak evidence base is confirmed in Tull, K. & Plunkett, R. (2018). School feeding interventions in humanitarian responses. K4D Helpdesk Report 360. Brighton, UK: Institute of Development Studies.

¹⁸ A multi-year research partnership has been launched between WFP and the Stockholm International Peace Research Institute to develop the evidence base for understanding how WFP contributes to strengthening impact within the triple nexus and supports peace outcomes through food security. See details: https://www.sipri.org/news/2018/sipriagrees-cooperation-world-food-programme; and

https://docs.wfp.org/api/documents/a5b1585dbfod46389741508fe2997888/download/

¹⁹ FAFO (2017), "Rethinking Emergency School Feeding: A Child-Centred Approach", Fafo report 2017: 24

²⁰ Same as above

²¹ WFP (2017), "Nutrition Policy", WFP/EB.1/2017/4-C.

 $^{^{22}}$ Bundy et al. (2017), "Investment in child and adolescent health and development: key messages from Disease Control Priorities".

- 119.Importantly, WFP has not evaluated some of the indirect impacts of ESF that are anecdotally referred to and seen as important contributions that the programme can make in crisis settings. These relate to child protection and psycho-social benefits, namely whether ESF contributes to protecting children against child labour, early marriage, unsafe migration or recruitment into armed groups and other child protection risks, or helps to give children a sense of normalcy, structure and routine through access to school. These represent a gap in the global evidence base, and an examination of how these factors should be incorporated into ESF programming and what programmes can feasibly do.
- 120. ESF can interact with household- and community-level coping and resilience in different ways but these require more careful assessment. The programme acts as an income transfer to households that can reduce negative coping strategies. At the community level, it can act as an institutional market that can be harnessed to boost local production through local procurement, or as a force that brings community member of different backgrounds together through community involvement in school committees, or by bringing children from different backgrounds together to build social capital, cohesion and trust.²³ At the same time, some impacts may be negative, such as increased community tensions through targeting, burdening parents through material or labour contributions, or straining the school system and teachers.²⁴ These themes are subject to limited evidence but are highly relevant in emergencies, representing potentially key considerations for ESF programming.
- 121.SF is generally found to be a sustainable programme that governments are interested and invest in. Supporting governments to design and implement national SF programmes is a priority for WFP and it has been observed that long-term SF programmes are frequently used to respond to emergencies. However, building links from ESF to longer-term SF programmes can be challenging in fragile contexts and more needs to be learned about how to build sustainability without compromising respect for the humanitarian principles.
- 122. WFP seeks to enhance SF monitoring and evaluation systems. ²⁶ Clarifying the differences in the Theory of Change and delivery between SF and ESF would enable more systematic results measurement going forward. The monitoring and evaluation of SF in general is demanding due to the programme's multiple potential benefits and these challenges become accentuated in humanitarian contexts. ESF monitoring is generally education- and household-focused, undermining WFP's ability to tell the full story of the many benefits of the programme.²⁷
- 123. This evaluation series is intended to provide evidence that can help WFP to address some of these global questions and challenges.

²³ Brinkman, H.J., and Hendrix, C.S. 2011. Food Insecurity and Violent Conflict: Causes, Consequences, and Addressing the Challenges. Occasional Paper 24. Rome: World Food Programme.

²⁴ Mentioned in e.g. WFP's 2004 ESF guidance; WFP's Humanitarian Protection Policy WFP/EB.1/2012/5-B/Rev.1; Steinmeyer et al. (2007), "Thematic Evaluation of WFP School Feeding in Emergencies", Rome: WFP.

²⁵ Bundy, D. et al. (2009), *Rethinking School Feeding. Social Safety Nets, Child Development and the Educational Sector.* Washington, D.C., World Bank;

²⁶ WFP (2017), "Monitoring and Evaluation Framework for School Feeding" complements the Corporate Results Framework to enable Country Offices to capture results related to school feeding.

Annex 2 Global Evidence Base for School Feeding

- 124. Over the last ten years, WFP has documented the scale, benefits and coverage of school feeding programmes around the world in partnership with the World Bank, UNICEF, the Partnership for Child Development, the Institute for Food Policy and Research and others. The findings of this research were published earlier this year in a new book by the World Bank, in partnership with WFP called "Re-imagining School Feeding: a high return investment in human capital and local economies".
- 125. Globally, there is a strong evidence base on the multiple benefits of SF. The evidence shows that SF has an impact on education and social protection, while the evidence on nutritional benefits is emerging.²⁸ This established evidence-base mainly stems from stable contexts, and evidence on ESF from crisis settings is limited.
- school participation and learning and academic achievement. ²⁹ Evidence on access (enrolment, attendance and retention) is relatively strong and positive. ³⁰ Meta-reviews have found that improved attendance linked to SF constitutes four to eight more days of schooling in a year. ³¹ One of the few pieces of evidence from crisis settings comes from a recent impact evaluation of SF in conflict-affected areas in Mali that showed that children who received school meals were 10% more likely to be enrolled in school and be less absent than those not receiving school meals. ³² Generally, there is some evidence that girls' attendance can improve in particular. ³³ The relationship between SF and learning, which depends on the broader quality of education, is less well document, but positive. ³⁴ This includes a slight positive impact in mathematics skills and cognitive tasks. ³⁵
- 127. As regards food intake and nutritional status, evidence suggests that SF generally alleviates short-term hunger, contributes to the energy intake and micronutrient status of children, and

_

²⁸ Drake, L. et al. (2017), "School Feeding Programs in Middle Childhood and Adolescence", Chapter 12 in: Bundy, D. et al. (eds.), Child and Adolescent Health and Development Disease Control Priorities (third edition), Vol. 8. Washington, D.C.: World Bank.

²⁹ Snilsveit, B. et al. (2016) "The impact of education programmes on learning and school participation in low- and middle-income countries", 3ie Systematic Review Summary 7

³⁰³⁰ Jomaa, L.H., E. McDonnell, and C. Probart, (2011) "School Feeding Programmes in Developing Countries: Impacts on Children's Health and Educational Outcomes", Nutrition Reviews 69(2): 83-98; Dr Drake, L. et al. (2017), "School Feeding Programs in Middle Childhood and Adolescence", Chapter 12 in: Bundy, D. et al. (eds.), Child and Adolescent Health and Development Disease Control Priorities (third edition), Vol. 8. Washington, D.C.: World Bank.

³¹ Kristjansson, B., M. Petticrew, B. MacDonald, J. Krasevec, L. Janzen, and others, 2009. "School feeding for Improving the Physical and Psychosocial Health of Disadvantaged Students". Cochrane Database of Systemic Reviews 7(1).; Snilsveit, B. et al. (2016) "The impact of education programmes on learning and school participation in low- and middle-income countries", 3ie Systematic Review Summary 7

³² Aurino, E., J.-P. Tranchant, A.S. Diallo, A. Gelli (2018), 'School Feeding or General Food Distribution? Quasi-experimental evidence on the education impacts of emergency food assistance during conflict in Mali', Innocenti Working Paper 2018-04.

³³ E.g. Kazianga, H., D. de Walque, and H. Alderman, 2009. "Educational and Health Impacts of Two School Feeding Schemes. Evidence from a Randomized Trial in Burkina Faso". Policy Research Working Paper 4976, World Bank, Washington D.C.

³⁴ Drake, L. et al. (2017), "School Feeding Programs in Middle Childhood and Adolescence", Chapter 12 in: Bundy, D. et al. (eds.), Child and Adolescent Health and Development Disease Control Priorities (third edition), Vol. 8. Washington, D.C.: World Bank.

³⁵ Kristjansson, B., M. Petticrew, B. MacDonald, J. Krasevec, L. Janzen, and others, 2009. "School feeding for Improving the Physical and Psychosocial Health of Disadvantaged Students". Cochrane Database of Systemic Reviews 7(1).; Snilsveit, B. et al. (2016) "The impact of education programmes on learning and school participation in low- and middle-income countries", 3ie Systematic Review Summary 7

reduces susceptibility to illnesses. Younger siblings' food intake may also benefit.³⁶ A significant effect on anthropometry, i.e. weight and height gain, has been found to exist in some contexts.³⁷

- 128. As a safety net, there is practical evidence that the programme has been scaled up by governments to respond to shocks, and that the programme delivers an income transfer to households that help relieve the food situation, freeing up time and income from food towards other basic needs, and stabilise the income of the household.³⁸ WFP evaluations have confirmed that snacks tend to provide the smallest transfer, meals slightly larger, and THRs the largest income transfer.³⁹ The effectiveness of SF as a safety net is supported by the generally pro-poor targeting of the programme in low- and middle-income countries.⁴⁰
- 129. Overall, numerous factors have been found to mediate the impact of SF: namely, the age, gender, levels of disadvantage at the individual level (e.g. nutrition status); the school environment and the education system; the household environment and response to SF particularly in terms of food allocation, and whether the food given at school increases the child's net food consumption or is deducted from food provided to the child at home. Design factors under WFP control are also crucial, including as the regularity and duration of the programme, timing, ration size and composition, and coordination with partners for complementary interventions.⁴¹
- 130. Several SF evaluations have been commissioned by WFP over the years but ESF has not been an explicit focus of these exercises. This includes the centralised evaluation of WFP's 2009 SF Policy that explicitly excluded ESF⁴², and the centralised impact evaluation series on SF which was finalised in 2012. ⁴³ The approaches, methodological lessons, and findings are of relevance for this evaluation series. The only specifically ESF-focused WFP evaluation has been a 2007 centralised thematic evaluation on ESF⁴⁴ that was based on field visits (DRC, Pakistan, Sudan), desk research and a staff survey, and focused on relevance, efficiency and effectiveness, particularly the operational context and constraints, and organisational capacity. The evaluation did not discuss the theory of change, or measure in detail the effectiveness or impact of specific ESF programmes. The recommendations focused on context-specific design and implementation,

³⁶ Jomaa, L.H., E. McDonnell, and C. Probart, 2011. "School Feeding Programes in Developing Countries: Impacts on Children's Health and Educational Outcomes", Nutrition Reviews 69(2): 83-98.

³⁷ Kristjansson, B., M. Petticrew, B. MacDonald, J. Krasevec, L. Janzen, and others, 2009. "School feeding for Improving the Physical and Psychosocial Health of Disadvantaged Students". Cochrane Database of Systemic Reviews 7(1).; Snilsveit, B. et al. (2016) "The impact of education programmes on learning and school participation in low- and middle-income countries", 3ie Systematic Review Summary 7; Watkins, K., A. Gelli, S. Hamdami, E. Masset, C. Mersch, and others, (2015), "Sensitive to Nutrition? A Literature Review of School Feeding Effects in the Child Development Lifecycle". Working Paper Series No. 16, www.hgsf-global.org

³⁸ Bundy, D. et al. (2009), *Rethinking School Feeding*. *Social Safety Nets, Child Development and the Educational Sector*. Washington, D.C., World Bank; Drake, L. et al. (2017), "School Feeding Programs in Middle Childhood and Adolescence", Chapter 12 in: Bundy, D. et al. (eds.), Child and Adolescent Health and Development Disease Control Priorities (third edition), Vol. 8. Washington, D.C.: World Bank.; Gordon, Ross and Lister, 2012

³⁹ Gordon, A., D. Ross, S. Lister, 2012, "Learning from Evaluations of School Feeding: A Synthesis of Impact Evaluations", Vol. I of Annex I to the report 'School Feeding Policy: a Policy Evaluation', OE/2012/002. WFP.

⁴⁰ Drake, L. et al. (2017), "School Feeding Programs in Middle Childhood and Adolescence", Chapter 12 in: Bundy, D. et al. (eds.), Child and Adolescent Health and Development Disease Control Priorities (third edition), Vol. 8. Washington, D.C.: World Bank.

⁴¹ Kristjansson, B., M. Petticrew, B. MacDonald, J. Krasevec, L. Janzen, and others, 2009. "School feeding for Improving the Physical and Psychosocial Health of Disadvantaged Students". Cochrane Database of Systemic Reviews 7(1).; Snilsveit, B. et al. (2016) "The impact of education programmes on learning and school participation in low- and middle-income countries", 3ie Systematic Review Summary 7; Bundy, D. et al. (2009), Rethinking School Feeding. Social Safety Nets, Child Development and the Educational Sector. Washington, D.C., World Bank; Drake, L. et al. (2017), "School Feeding Programs in Middle Childhood and Adolescence", Chapter 12 in: Bundy, D. et al. (eds.), Child and Adolescent Health and Development Disease Control Priorities (third edition), Vol. 8. Washington, D.C.: World Bank.; Gordon, A., D. Ross, S. Lister, 2012, "Learning from Evaluations of School Feeding: A Synthesis of Impact Evaluations", Vol. I of Annex I to the report 'School Feeding Policy: a Policy Evaluation', OE/2012/002. WFP.

⁴² Lister, et al. (2011), "WFP's School Feeding Policy: A Policy Evaluation", Report number OE/2012/002.

⁴³ The SF impact evaluation series included Bangladesh, Cambodia, Cote D'Ivoire, Gambia, and Kenya and can be retrieved at: https://www.wfp.org/category/publication-type/impact-evaluations

⁴⁴ Steinmeyer et al. (2007), "Thematic Evaluation of WFP School Feeding in Emergencies", Rome: WFP.

partnerships, and nutrition-education linkages. The evaluation also preceded key developments in WFP's ESF portfolio (such as cash-based transfers), in humanitarian standards, and in the humanitarian landscape. A centralised Strategic Evaluation of SF is being planned by WFP for 2019, and complementarities between this series and the Strategic Evaluation will be sought.				

Annex 3 Country Annexes

Country Annexes: Contents

COUNTRY ANNEX: DEMOCRATIC REPUBLIC OF CONGO	30
COUNTRY ANNEX: LEBANON	33
COUNTRY ANNEX: NIGER	41
COUNTRY ANNEX: SYRIA	47

COUNTRY ANNEX: DEMOCRATIC REPUBLIC OF CONGO

Context

- 131.DRC is a low-income, fragile state, with a GDP per capita of US\$ 808, a poverty headcount 77 percent, an HDI of 0.435 (rank 176/188), and a GDI of 0.832.⁴⁵ The total population is estimated at 94 million people.⁴⁶ The country has experienced economic collapse since the 1980s and successive waves of conflict since the 1990s. The current fragile situation is characterised by regional and internal conflicts, massive displacement, volatile politics, economic stagnation, natural disasters and epidemics. At least 70 armed groups remain active in the country. Political and inter-community tensions and conflicts, and consequently humanitarian needs, have been increasing.⁴⁷
- 132. The DRC crisis is protracted and volatile. He is in October 2017, the United Nations activated a Level 3 response in the Kasai Region, Tanganyika, and South Kivu Provinces. The 2017 Humanitarian Needs Overview (HNO) estimated the number of people in humanitarian need at 6.9 million people, including 4.2 million children. For 2018, this number had risen to 13.1 million. DRC has been noted to constitute the largest displacement crisis in Africa, and displacement has affected such a large share of the population, particularly in the east of the country, that the situation has been characterised as a "culture of displacement". The HNO estimates that, in 2018, IDPs number 6.8 million, returnees 660,000, and refugees 550,000 people. 60 percent of these groups are children. As regards the IDPs, people generally move to nearby communities and 70-80 percent live with host families while displaced. Conflict forces people to abandon their houses, fields and livelihoods, and disrupts access to basic services, such as schools, and places an additional burden on girls and women whose workload increases as the household situation worsens.
- 133. Aid agencies have been faced with the challenge to respond in an agile manner to the needs of the recently displaced with longer-term assistance, while boosting the resilience and autonomy of those in protracted displacement or living in chronic poverty. The work takes place over a massive territory with poor infrastructure, and widespread insecurity. Inadequate resourcing is a challenge, as humanitarian funding for DRC has consistently declined.⁵¹ The 2016 DRC humanitarian response plan was 60percent funded, and the 2017 plan was 57 percent funded.⁵²
- 134. While in 2016, 5.9 million people were food-insecure, in mid-2017, the number was 7.7 million. Chronic and acute food insecurity persists in most parts of the country. Severe food insecurity affects populations particularly in the Kivu region and Tanganyika province. In 2017, 850 000 people were in phase 4 of the IPC scale, concentrated in conflict zones, zones affected by natural hazards, areas receiving refugees and areas with chronic food insecurity. The average energy intake per person is 1,500 kcal, and only 9.3 percent of the population consume a minimum acceptable diet nationwide. A 2016 Cost of Hunger study revealed that women, female-

⁴⁵ GDP per capita (constant 2011 international \$) from the World Bank's World Development Indicators database; other indicators from UNDP Human Development Report data: http://hdr.undp.org/en/countries/profiles/COD

⁴⁶ DRC Humanitarian Needs Overview 2017

⁴⁷ DRC Humanitarian Needs Overview 2017

⁴⁸ Under-SG for Humanitarian Affairs and Emergency Relief Coordinator Mark Lowcock – Remarks at the Member States Briefing on the DRC, 16 November 2017: https://reliefweb.int/report/democratic-republic-congo/under-secretary-general-humanitarian-affairs-and-emergency-relief-0

⁴⁹ White, S. (2014), Now What? The International Response to the Internal Displacement in the DRC. Brookings Institution.

⁵⁰ DRC Humanitarian Needs Overview 2017

⁵¹ White, S. (2014)," Now What? The International Response to the Internal Displacement in the DRC". Brookings Institution.

⁵² OCHA Financial Tracking Service: https://fts.unocha.org/appeals/587/summary

⁵³ DRC Humanitarian Needs Overview 2017

headed households, pregnant and lactating women, and girls and boys are the most vulnerable to malnutrition.54

- Considerable advances have been made in expanding access to education in DRC. Compulsory 135. primary education lasts 6 years (age 6 – 11 years). The school system comprises a mix of public ('public' including government and church-run schools, with the latter forming the majority), private and NGO schools. The administration of the education system is partially decentralised. GER is 4 percent at pre-primary, 107 percent at primary and 44 percent at secondary level. Despite the high primary school enrolment, the primary school dropout rate is 45 percent. The mean years of schooling are 6.1 years.⁵⁵ Regional and gender disparities in enrolment persist – girls are slightly less well represented than boys in enrolment at the primary level, but at the secondary level the gap widens. Barriers to education include financial ones: households bear a disproportionate share of the cost of education and school fees are in practice still charged despite the Constitution containing the right to free primary education. ⁵⁶ Girls - subject to do community and household labour and care activities - tend to be the first to be pulled out of school after a shock.⁵⁷ Conflict-affected areas have the highest numbers of out-of-school children and lowest completion rates. In these areas, the delivery of support by development partners is also the most difficult.⁵⁸ Even through access has improved, quality of education remains poor: it has been estimated that nearly half of those completing primary schools cannot be considered literate.⁵⁹ The Education Sector Plan 2016-2025 seeks to develop access supported by a free primary education policy, improve quality of education, and improve governance of the education system.
- WFP has been implementing ESF in DRC since 2001 under various EMOP and PRRO operations, and currently operates under an Interim Country Strategic Plan (I-CSP) (January 2018 – December 2020). WFP has been the biggest implementer of SF, but NGOs such as Norwegian Refugee Council have experience in implementing ESF on a smaller scale. The SF programme has not yet been firmly integrated within the national policy and budgetary frameworks, but the National Social Protection Policy acknowledges the role of SF as a key safety net in the country, and the Education Sector Plan envisions expanding SF as a tool for expansion of access to schooling. The Humanitarian Response Plan (HRP) refers to ESF as s cross-sectoral intervention contributing to the sectoral strategies under food security, education and nutrition, and WFP coordinate the programme with the Education Cluster.

Subject of the evaluation

- The DRC-specific evaluation will focus on ESF activities implemented during 2014 2019 under the PRROs 200540 and 200832, and the ICSP.60
- WFP has implemented ESF in DRC since the year 2001. During the past five years, the number of beneficiaries has gradually decreased due to funding reasons.
- WFP ESF targets specific schools with a high number of IDPs located in geographical areas with high food insecurity. WFP targets public schools (including some faith-based schools). As of early 2018, WFP is currently reaching 26,000 children in 43 schools in the North Kivu Province. The schools include host community and IDP children. The modality – on-site meals – has largely remained unchanged over the years. Children are provided a daily cooked meal comprising cereals, legumes, oil and salt (628 kcal), every school day. WFP cooperating partner NGO World Vision currently supports the implementation and monitoring of the programme on the ground.

⁵⁴ DRC ICSP document

⁵⁵ UNDP Human Development Report data: http://hdr.undp.org/en/countries/profiles/COD

⁵⁶ UNICEF, UNESCO (2014), République démocratique du Congo, Rapport d'état du système éducatif national, Pour une éducation au service de la croissance et de la paix.

⁵⁷ Slegh et al, (2014), cited in DRC Humanitarian Needs Overview 2017 ⁵⁸ République démocratique du Congo (2015), Stratégie sectorielle de l'éducation et de la formation 2016-2025.

⁵⁹ Groleau (2017), 'Improved Management and Accountability: Conditions for Better Access and Quality of Primary Education in the Democratic Republic of Congo?' International Rescue Committee Policy & Practice Discussion Paper. 60 All school feeding implemented by WFP in DRC is in this ToR referred to as ESF, even though in DRC there have been discussions about the need to and efforts to distinguish between ESF and more development-focused SF.

- 140. A defining feature of the currently implemented model is that, while under previous operations WFP purchased food internationally, it now purchases the bulk of the school ingredients (cereals and legumes) locally, from Farmer Organisations whose capacity WFP and partners support through the P4P initiative. While the main objective remains supporting access to education and catering for the food needs of children, this model is designed to harness local purchase to build community resilience, cohesion and capacity to receive IDPs. The model was introduced in September 2017 for the school year 2017/18.
- 141.Complementary interventions exist in the North Kivu schools currently covered by ESF but are not uniform across all the schools. These include school gardens implemented together with FAO aimed at diversifying the food basket and educational purposes.
- 142. A considerable overlap can be expected to exist between different types of WFP food assistance: the households of school children that are IDPs are entitled to general food distribution or food-for-assets activities.
- 143. While currently, WFP reaches 43 schools in North Kivu, During the ICSP (2018-2020), WFP has plans to scale up the programme and reach a total of around 186,000 children, subject to the availability of resources. The areas that WFP plans to cover are: North Kivu, South Kivu, Ituri, Haute Katanga and Kasai Provinces. The CO plans to test different ESF approaches during the ICSP. In addition to locally sourced meals, the CO is interested in testing the use of micronutrient powders particularly targeted to adolescent girls, snacks, and cash-based approaches.
- 144. No complete theory of change exists for the programme. A logical framework has been in place, embedded within the relevant operational project document. Under the current ICSP, ESF contributes to:
 - Strategic Outcome 1 targeted food-insecure population affected by shocks can meet their basic food requirements in times of crisis
 - The outcome indicators for ESF are: enrolment rate, attendance rate, and retention rate in the assisted schools.
- 145. A baseline survey for the ICSP, including ESF, will be carried out during the ICSP, however limited to education access indicators for ESF.
- 146. Key strategic partners for ESF include: The Ministry of Primary, Secondary and Professional Education, the Ministry of Employment and Social Security, FAO, and Education Cluster agencies, and the main cooperating partners (in 2017-18, World Vision International).
- 147. Other evaluations of relevance for this exercise are:
 - WFP Portfolio Evaluation 2009-2013 commissioned by the OEV and completed in 2014. This evaluation highlighted the role of WFP as the main provider of school meals in the country but brought attention to the tension of using humanitarian funding for ESF (which is perceived to address structural poverty rather than the most acute humanitarian needs). The evaluation made specific recommendations regarding ESF and encouraged a more in-depth evaluation based on a strategic reflection and the development of a theory of change.
 - A planned joint WFP-FAO impact evaluation of the P4P activities in DRC (coordinated with WFP and FAO headquarters), to be completed by 2021. Baseline data collection has been completed. The evaluation is covering the areas of Rutshuru and Masisi in North Kivu. The evaluation may produce data and findings of relevance to this evaluation as ESF now acts as a structured market for P4P Farmers Groups. The P4P evaluation will

⁶¹ Spaak, M. Et al. (2014), "Évaluation du Portefeuille de Pays: La République Démocratique du Congo (2009-2013)", available at:

 $https://documents.wfp.org/stellent/groups/public/documents/reports/wfp269179.pdf?_ga=2.48110951.1914148580.1529908733-2056168618.1508178223$

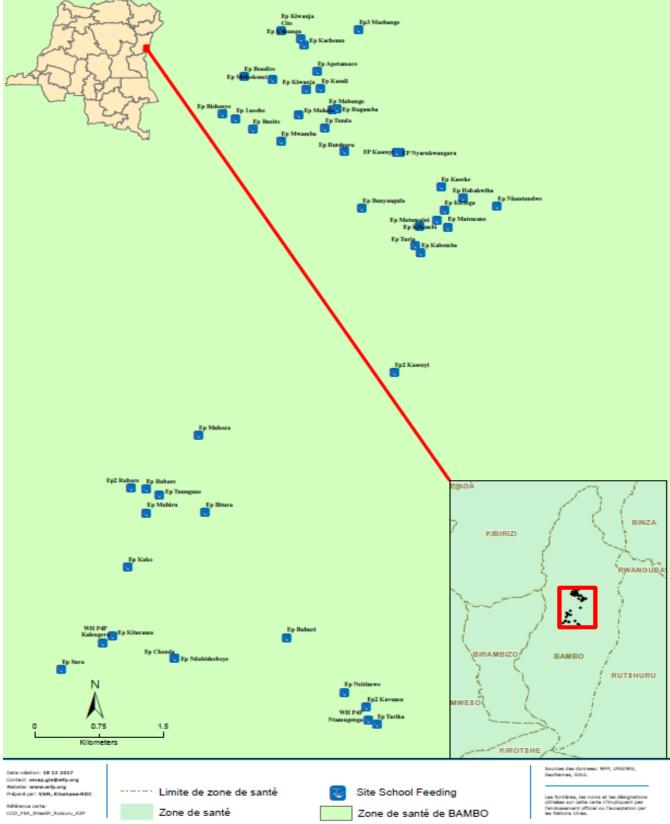
- focus on the impact of the structured market on farmer households, for which reason this thematic does not have to be included in this evaluation, to avoid duplication.
- **OEV-led CPE** will take place during 2020. This evaluation can complement this wider portfolio examination and establish a baseline where relevant.
- 148. This evaluation replaces the planned review of ESF included in the ICSP work plan. This evaluation can inform the development of the CSP (2021-). For this reason, at least preliminary findings should be available by the third quarter of 2019, which is when the CSP is drafted. The findings can eventually inform programme design and delivery by the CO, as well as advocacy and policy dialogue related to SF.
- 149. In this evaluation, issues of interest for the CO are:
 - Exploring the humanitarian relevance of ESF and how the programme can contribute to addressing acute and/or protracted displacement in DRC.
 - The effect of school feeding on children's food security.
 - The effect on access to education and retention in school.
 - The effect on gender and protection-related outcomes, such as child recruitment into armed groups, child marriage, child labour.
 - The effects/impact of the P4P modality that is linked to the emergency school feeding programme
- 150. More information about the programme can be found in the factsheet below.

FACTHSEET: DRC	FACTHSEET: DRC				
School year	6 September – 2 July				
Type of transfer	In-kind: On-site meals				
Type of schools	Pre-primary if attached to primary schools; primary schools (select schools in a geographical area) Formal public schools and faith-based schools				
Beneficiary population	Refugee/IDP	Refugee/IDP/host/returnees			
Age range	6-15 years				
Targeting approach	Specific schools are targeted in highly food insecure areas receiving IDP, refugees or returnees, each school must have at least 40 percent IDPs.				
Number of meals / days	1 meal a day				
Ration composition	 120 g cereal (rice/maize flour) 30 g pulses (beans/peas) 10g fortified oil 5 g fortified salt 				
Local sourcing of food	Yes				
Feeding days	5 days/week, 220 days/year				
Complementary interventions in schools	UNICEF, UNESCO and Government provide school materials, furniture, school rehabilitation, WASH interventions including school toilets, and FAO supports school gardens				
Key partners	MoE; MoSP; UNICEF, FAO, World Vision International				
Key donors to SF	USAID, Belgium, Brazil, Japan, Canada, private donors				
	2014	2015	2016	2017	2018
	PRRO 200540 PRRO 200832 ICS				ICSP

Planned beneficiaries	Total: 897,048 M: 457,495 F: 439,553	Total: 342,923 M: 168,032 F: 174,891		Total: 182,760 M: 91,360 F: 91,380	189,280		186,000	
Actual beneficiaries	Total: 621,507 M: 316,968 F: 304,539	Total: 224,371 M: 109,942 F: 114,429		Total: 169,500 M: 86,445 F: 83,055	152,725		26,000 (as of Feb 2018)	
Planned schools	1,120	499		494	510		TBC	
Actual schools	1,088	390		438	382		43 (as of Feb 2018)	
Provinces	North Kivu, Katanga, Orientale	North Kivu, South Kivu, Katanga		North Kivu, South Kivu, Ituri, Tanganyika, Haute Katanga	North Kivu, South Kivu, Ituri, Haute Katanga		North Kivu (actual)	
DETAILS: OPERA	ΓΙΟΝ							
	PRRO 2005	40	PR	RRO 200832		_	ICSP	
Name of operation	Targeted Foo Assistance to of Armed Conflict and C Vulnerable G	Victims Other	Vict	Targeted Food Assistance to Victims of Armed Conflicts and Other Vulnerable Groups		Re Co Co	emocratic epublic of the ongo Interim ountry Strategic an (2018–2020)	
Start date	1 July 2013		1 Ja	January 2016			anuary 2018	
End date	31 December	2015	31 I	31 December 2017			December 2020	
Revisions	05/2015 - 06 01/2014 - 11/	/2014 - No		Vone		No	one	
Budget	458,650,623	, -		242,709,344			2,646,604	
Total Beneficiaries		, ,		3,233,000			-65 404	
(planned) ESF share of total	4,221,000		3,23	33,000		U 5	565 434	



République Démocratique du Congo Sites School Feeding Décembre 2017



COUNTRY ANNEX: LEBANON

Context

- 151.Lebanon is an upper-middle-income country, with a GDP per capita of \$13,297, HDI value of 0.763 (rank 76/188 countries) and a GDI of 0.893. Before the onset of the Syria crisis, Lebanon had a population of approximately 5 million, and a poverty rate of 27 percent, with high income inequality and political instability. During the Syria crisis, an additional 200,000 people have slid into poverty in the country. The refugee influx has fuelled tensions and put a strain on public services, particularly the education system.
- 152. WFP activated a regional Level 3 response to the Syria crisis at the end of 2012. Lebanon hosts the second-largest population of Syrian refugees in the region (and the highest per capita number of refugees in the world): 1.5 million refugees, of whom 1 million are registered. Refugees have mainly settled in poor and vulnerable communities around Lebanon, with a small share living in informal tented settlements. The humanitarian response in the country is guided by the Lebanon Crisis Response Plan (LCRP, 2017-2020) that has remained underfunded, challenging humanitarian agencies to deliver aid in a manner that does not further fuel social tensions. WFP has led the food security response to the crisis. Using increasingly harmonised delivery systems, WFP's country portfolio has been cash-based since the onset of the crisis. The Syria regional response was 61 percent funded in 2016, and 55 percent funded in 2017.
- 153. The ability of both the Lebanese and the refugees to meet their basic needs has deteriorated over the years. Among the Lebanese, 39 percent have reported difficulty in sourcing enough food for their family.⁶⁷ Despite assistance, food security among the refugees has been deteriorating. 91 percent of refugees were food insecure to some degree in 2017, with female-headed households more vulnerable to food insecurity.⁶⁸
- 154. Traditionally, Lebanon has had a low prevalence of undernourishment in comparison to the rest of the region, and it has been undergoing a nutrition transition towards diets high in energy, sugar and fat.⁶⁹ Currently, among both the Lebanese and the Syrian children, the double burden of overweight and undernutrition is observed. In the past five years, a key issue among refugees has been the declining number of meals and dietary diversity (particularly due to a lack of fresh fruits, vegetables and animal-source protein), which have led to concerns about micronutrient deficiencies.⁷⁰ The minimum acceptable diet for children 6-23 months was 3 percent in 2016, and 1.8 percent in 2017, signalling that children are entering school deprived of an adequate diet. Data on the nutrition and food security of school-aged children is generally lacking.
- 155. In this context of crisis, education has become seen as a key way to protect children against negative coping strategies and to combat radicalisation and social tension. Before the crisis, Lebanon had a positive education outlook, with high enrolment, and compulsory education of 9 years (ages 6-15). Public schools have been small in reach compared to private schools.⁷¹ Education indicators gradually improved leading up to the crisis but have declined.⁷² The latest

⁶² GDP per capita (constant 2011 international \$) from the World Bank's World Development Indicators database: databank.worldbank.org; the other data from UNDP Human Development Report:

http://hdr.undp.org/en/countries/profiles/LBN

⁶³ World Bank 2012 data cited in CSP

⁶⁴ Government of Lebanon and the United Nations (2018), "Lebanon Crisis Response Plan 2017-2020: 2018 update"

⁶⁵ UNHCR 2017. Annual Global Trends Report.

⁶⁶ OCHA financial tracking service: https://fts.unocha.org/appeals/552/summary

⁶⁷ Ministry of Agriculture, FAO, REACH (2015), Food Security and Livelihoods Assessment of Lebanese Host Communities: Assessment Report, Lebanon.

^{68 68} https://reliefweb.int/sites/reliefweb.int/files/resources/OCHA-HumanitarianBulletin-Issue29-31october2017-EN.pdf

⁶⁹ Lebanon CSP 2018-2020

⁷⁰ UNHCR, UNICEF and WFP (2016), "Vulnerability Assessment of Syrian Refugees in Lebanon 2016."

⁷¹ Ministry of Education and Higher Education, National Policy for Alternative Education Pathways.

 $^{{\}it 7^2~UNESCO~Institute~of~Statistics:~http://uis.unesco.org/en/country/lb?theme=education-and-literacy}$

GER figures are 78 percent at pre-primary, 92 percent at primary, and 61 percent at secondary level, with a primary school dropout rate of 6.7 percent.⁷³ The high number of refugee children has strained the public-school system. As many as 49 percent of Syrian children were not in school according to the 2017 Vulnerability Assessment of Syrian Refugees in Lebanon (VASYR).⁷⁴ Particularly girls have face challenges in this regard. Child labour and early marriage have been highlighted as obstacles.

- 156. The Ministry of Education and Higher Education (MEHE) and partners have made major efforts to respond to the educational needs. The Reaching All Children with Education Strategy (RACE 2014-2016, RACE II 2017-2021) has aligned the refugee response with the Government's Education Sector Development Plan (2014-2017), and streamlined efforts to support the access to school and learning by Syrian refugee and vulnerable Lebanese children. 75 Through RACE, MEHE and partners have invested in second shifts in the afternoon to expand capacity (the number of which has gradually increased), teachers and materials. School fees have been waived and administrative requirements for Syrians have been eased. 76 The No Lost Generation initiative has further mobilized support to address the needs of children and youth in the region, and there is an annual Back to School Campaign run in Lebanon. The Education Sector Working Group is led by UNICEF and UNHCR (the Education Cluster is not active in the country). UNICEF has provided school material and reconstruction, non-formal education services, psychosocial support, school supplies, and other support to ensure particularly refugee children can enrol in school. UNHCR has focused on community mobilisation to identify out-of-school children and youth, awareness raising and community-based solutions for those at risk of dropping out, among other things.
- 157. ESF was introduced in Lebanon in 2016, as part of WFP's regional response under Regional EMOP 200433. The aim of ESF in the region has been to build human capital, reduce child labour and exploitation, and improve food security and nutrition for children. Across the region, ESF has targeted formal and informal primary schools, refugee and host-community children, using food and cash-based modalities. Before the crisis, there was no SF programme in Lebanon. As the programme is new, the dialogue on long-term integration of the programme into the national policy and budgetary framework is being launched. SF was not specifically mentioned within the RACE but WFP works under pillar 1 related to access to educational opportunities, with the nutrition education falling under pillar 3.

Subject of the evaluation

- 158. The Lebanon-specific evaluation focuses on SF implemented by WFP in Lebanon during the CSP period January 2018 December 2020.
- 159. The ESF portfolio in Lebanon has included two models: WFP first introduced snacks in the school year 2015/16, and in 2016/17, it joined forces with UNICEF to deliver a cash-for-education model in the framework of the No Lost Generation initiative (entitled Min Ila). Both have targeted primary school children aged 5-14 years. The former targets specific schools around the country and both Lebanese and Syrian school children, and the latter targets Syrian households in specific Governorates. The Min Ila programme was stopped at the end of the scholastic year 2017-2018 due to failure in showing effects on education outcomes and securing support from MEHE to seek further funding. At the request of MEHE, WFP is piloting early in 2019 school kitchens aimed at serving cold snacks to students in 6 additional schools that follow the double shift system. The design is as follows:
- 160. Snacks: WFP works with a cooperating partner that locally purchases snacks composed of 125ml UHT milk or 30g peanuts and 160 g fresh fruit i.e. apple or banana (approximately 250 kcal/day) and delivers these to vulnerable Lebanese children during the morning and Syrian refugee children during the afternoon shift, in select public primary schools in areas with high

⁷³ UNESCO Institute of Statistics

⁷⁴ WFP, UNICEF, UNHCR (2017), VASYR 2017: Vulnerability Assessment of Syrian Refugees in Lebanon

⁷⁵ ODI (2014)

⁷⁶ ODI (2014)

poverty and refugee density. The composition of the snack was modified starting in 2018 (substituting some of the milk for peanuts). The programme has grown from 10,000 children in school year 2016/17 to 17,000 in 2017/18 to 24,000 in 2018/19. 39 schools reached as of late 2018, and they are evenly distributed across the governorates of the country. The snacks were contained in LCRP 2018 food security response and will move to education response in the LCRP 2019 response. An additional 10,000 students will be reached through the 6 school kitchens in early 2019 as well.

- 161.School Kitchens: Starting summer 2018, WFP jointly with MEHE started exploring a new modality "school kitchens" as a way to diversify snacks, ensure linkages with the school communities and potentially improve the programme's sustainability. Accordingly, around 20 schools suggested by MEHE and spread around the country were assessed to select 6 that could accommodate cold kitchens for the preparation of sandwiches and fruits/vegetables. These school kitchens will be functional in early 2019 and will reach around 10,000 additional children. In the meantime, the equipment and refurbishment needs of each kitchen were identified by the unit with support from the engineers of the livelihoods team.
- 162. In terms of complementary activities, WFP provides nutrition education in schools with the snacks. A nutrition syllabus tailored to different age groups (from KG 1 to Grade 9), was developed in collaboration with the school meals cooperating partner, IOCC. As an initial step the materials/lessons and related educational tools were validated by MEHE's school health educators from the WFP-assisted schools during 2 workshops (December 2017 and April 2018). The final content was refined accordingly and complemented with illustrations for activities. This nutrition syllabus will be submitted to MEHE in December 2018 for compilation within the overall Health Manual that is being developed by UNICEF/MEHE. In 2019, the WFP-developed nutrition lessons will be piloted in 25 schools and the health educators of these schools will be gradually trained on the 5 different nutrition themes.
- 163. While there is no major overlap in beneficiaries of the snack programme and those of wider WFP food assistance to the household, for the Syrian students in the second shift, an overlap may exist with household cash transfers.
- 164. Under the CSP, SF in Lebanon is linked to the following outcomes:
 - Strategic outcome 1: Food-insecure refugees including school-age children and crisis-affected host populations have access to life-saving, nutritious and affordable food throughout the year.
 - The outcome indicators for SF include: enrolment, attendance, retention.
- 165. The snacks are driven by a desire to provide an incentive for school access, to diversify diets, and to create a positive learning environment and cohesion among refugees and Lebanese communities. The core programme logic is captured in CSP logical framework.
- 166. A baseline food security survey was carried out of the beneficiaries of the snack model for school year 2017-2018 prior the start of the school year. This included both Lebanese and Syrian students.. Together with UNICEF, extensive baseline and follow-up data has been collected for Min Ila beneficiaries (See below details on completed Min Ila impact evaluation).
- 167. The key strategic partners for SF are: Ministry of Education and Higher Education, UNESCO, UNHCR and UNICEF. The snacks programme engages IOCC as the cooperating partner NGO.
- 168. Relevant evaluations include:
 - **An impact evaluation of the Min Ila**⁷⁷ model was done by UNICEF's Innocenti centre in 2016-17. The purpose of this study was to measure the impact of the program on children's education outcomes and their broader well-being. The evaluation could not demonstrate an

⁷⁷ Hoop, et al.(2018), "Evaluation of No Lost Generation/"Min Ila," a UNICEF and WFP Cash Transfer Program for Displaced Syrian Children in Lebanon Impact Evaluation Report Endline", available at: https://www.air.org/sites/default/files/downloads/report/Evaluation-of-No-Lost-Generation-Min-Ila-Final-Report-July-2018.pdf

impact on enrolment or attendance, it did demonstrate however positive impact on household work, subjective well-being and select food-related coping strategies. These results mirror expected results from multi-purpose cash, and therefore the links with education were not justified.

- An Evaluation of WFP's Regional Response to the Syrian Crisis (2015-2017)⁷⁸ took place earlier in 2018, commissioned by OEV.⁷⁹ It focused on the entirety of WFP's emergency response in the Syria+5 countries in, including strategic positioning and alignment with needs, factors driving strategic decision making, and the achievement of objectives.
- A previous Evaluation of WFP's Regional Response to the Syrian Crisis (2011-2014)⁸⁰ was commissioned by OEV and finalised in 2015, focusing on the entirety of WFP's response in the region. The evaluation preceded the introduction of ESF in Lebanon. The evaluation can, however, provide pertinent background information on the response.
- **OEV-led CPE** will take place in late 2019 or during 2020. This evaluation can complement this wider portfolio examination and establish a baseline where relevant.
- 169. This evaluation is expected to inform the future CSP (2021 -) for Lebanon, as well as policy engagement for a national strategy for SF.
- 170. Areas of interest for the CO are:
 - The contribution of school feeding to child well-being in terms of education access to education (solving the issue of out-of-school children) but also in terms of readiness for learning and continuation of schooling (preventing drop-out)
 - The food and dietary adequacy of the child i.e. the contribution of the school snack to filling a gap in children's food consumption and dietary diversity
 - Contribution of the school snack to alleviating the cost of education and total families' expenditures

171. More information about the programme can be found in the factsheet below.

FACTHSEET: LEBANON							
School year	October - May						
Type of transfer	In-Kind: Snacks	In-kind: Kitchens					
Type of schools	Pre-primary and primary; formal (morning & afternoon shift)	Pre-primary and primary; formal (afternoon shift)					
Beneficiary population	Refugee/host community	Refugee/host-community					
Age range	5-14 years	5-14 years					
Targeting approach	Specific public primary schools are targeted in areas with high poverty and refugee density. All Syrian and Lebanese children in the school (morning and afternoon shift) receive snacks	Specific public primary schools are targeted in areas with high poverty and refugee density. All Syrian and Lebanese children in the school (morning and afternoon shift) receive					

⁷⁸Betts, et al. (2018), "Corporate Emergency Evaluation of the WFP Regional Response to the Syrian Crisis, January 2015-March 2018", available at: https://www.w fp.org/content/evaluation-wfps-regional-response-syrian-crisis-2015-2017

⁷⁹ TOR available at: https://www.wfp.org/content/evaluation-wfps-regional-response-syrian-crisis-2015-2017

⁸⁰ Drummond, et al. (2015), "An Evaluation of WFP's Regional Response to the Syrian Crisis, 2011-2014", available at: https://www.wfp.org/content/evaluation-wfp%E2%80%99s-regional-response-syrian-crisis-terms-reference

				the sna kitche	acks prepared in n.	the school		
Number of meals (per day)	1			1				
Ration composition	 Apple/Banana + UHT Milk 160g Apple/Banana + 125m Milk/30 g Peanuts Feb. 201 kcal) 	ıl UH	T		ut generally a sar fruit or a vegetab			
Local sourcing of food	Yes – whole food basket			Yes -	whole food baske	t		
Feeding days	5 days/week, 130 days/year			5 days	/week, 130 days/	year		
Complementary interventions in schools	Nutrition education			Nutrit	ion education			
Key partners	MEHE, UNICEF, UNHCR, IOC	C						
Key donors	Canada, Italy, private donors							
SNACKS: INPUTS AND OUTPUTS		201	6 (fall)	2017 (Mar- Dec)	2018		
		Reg	-EMOF	20043	3	CSP		
	Planned beneficiaries	10,0	000		17,000	17,000		
	Actual beneficiaries	10,0	000	14,500				
	Planned schools	22			38			
	Actual schools	22			36			
	Governorates	All 8	8 ernorates		All 8 gov.	All 8 gov.		
MIN ILA: INPUTS		201	2016-17		2017-18	2018		
AND OUTPUTS	Planned beneficiaries	50,0	000		48,500	133,000		
	Actual beneficiaries	50,0	000		48,500			
	Planned schools	442			699			
	Actual schools	442	2		699			
	Governorates				Akkar, Mount Lebanon			
DETAILS: OPERAT	TON							
	Regional EMOP 200433		CSP					
Name of operation	0			anon Country Strategic Plan (2018–2020)				
Start date	1 July 2012			nuary 2018				
End date	31 December 2016			December 2020				
Revisions	10/2016, 02/2016 (introduces ESF in Lebanon), 05/2015, 01/2015, 12/2014, 07/2014, 01/2014, 08/2013, 03/2013, 01/2013, 12/2012, 11/2012, 10/2012, 08/2012		None					
Budget	3,213,209,658		889,6	15,681				
Total Beneficiaries (planned)	971,648 (Lebanon only)		622,33					

ESF share of total	6 percent (Lebanon only)	25 percent	
beneficiaries			
(planned)			



Figure 2 Lebanon: Map Schools in the Snacks Programme, 2018

COUNTRY ANNEX: NIGER

Context

- Niger is a land-locked and food-deficit Sahelian country with a population of 20 million. Niger ranks last of 189 countries according to the UNDP Human Development Index (UNDP 2018). With a population of 21.5 million that is predominantly rural; 44 percent of the population live on less than USD 1.25 per day, and 80 percent are in a situation of extreme poverty. including four since 2000. On average, 5.6 million people are food insecure because of insufficient food availability associated with inadequate production, security constraints, demographic growth and other factors. Of these, about 2.65 million are affected each year, constituting the most vulnerable people. In case of shocks, up to 48 percent of the country's population can become food insecure, highlighting the chronic nature of Niger's vulnerability to food insecurity. Evidence from the 2009/10 food crisis shows that it can take three or more years for the poorest households to recover and return to pre-crisis livelihood situation, stressing the importance of investing in resilience building activities to withstand climatic shocks and changes
- 173. According to the HNO, 1.9 million people required humanitarian assistance in Niger in 2017, and 2.3 million people in 2018. These national humanitarian needs are driven by structural poverty and food insecurity, malnutrition, epidemics, floods and displacement. Violent conflict in particularly Mali and, most recently, Nigeria have accentuated humanitarian needs, as well insecurity. The overall Niger humanitarian response plan was 53 percent funded in 2016, and 80 percent funded in 2018.⁸¹
- 174. WFP launched a regional EMOP to respond to crisis in North-Eastern Nigeria in January 2015 and activated a Level 3 emergency in August 2016. The response encompasses the Diffa region of Niger.
- 175. Diffa, which was already poor and food insecure prior to the current crisis, has since 2015 suffered Boko Haram cross border raids, suicide and other attacks particularly targeting schools, aid workers, and IDP camps, and population displacement waves. ⁸² Displacement has been both spontaneous and government-coordinated (i.e. the government has organised population movements from insecure to safer areas). The displacement is protracted, as there are limited hopes of returning, as the insurgency continues. The 2017 HNO noted that with a total population of 704 000, Diffa had 340 000 people in need of humanitarian assistance; in 2018, the HNO estimated the figure at 419 000. As of 2018, Diffa hosted around 110 000 Nigerian refugees, 130 000 IDPs, and 15 000 returnees, mostly living within the host community. ⁸³
- 176. As of early 2018, Diffa was mostly under IPC phase 2, with a risk of sliding into phase 3. Food needs in Diffa are driven by adverse climatic conditions that are undermining food production, disruptions to agriculture and livelihoods caused by the state of emergency, very limited livelihood opportunities for the displaced, and trade, movement and market constraints due to insecurity.⁸⁴
- 177.Six years of primary education (ages 7-13 years) are mandatory in Niger, with a large share of education provided by the Government. The country remains far from achieving universal primary education: access and completion remain limited, even though the gross enrolment ratio (GER) has more than more than doubled from 35 percent in 2001 to 71 percent currently. Disparities are marked, with rural areas, children or poor households and girls being particularly disadvantaged. Primary school dropout rate is 36 percent, and the expected years of schooling are 5.4 years. ⁸⁵ Learning outcomes are generally weak. ⁸⁶ The national Sector Programme for Education and

⁸¹ OCHA financial tracking service: https://fts.unocha.org/appeals/530/summary

⁸² https://www.acaps.org/country/niger/crisis-analysis

⁸³ Niger Humanitarian Needs Overview 2018

⁸⁴ http://www.fews.net/west-africa/niger; Niger Humanitarian Needs Overview 2018

⁸⁵ UNDP HDR data, http://www.hdr.undp.org/en/countries/profiles/NER

⁸⁶ World Bank (2014), Project Appraisal Document on a Proposed Global Partnership for Education Fund Grant in the Amount of US\$84.2 million to the Republic of Niger for a Support to Quality Education Project. World Bank Report PAD444.

Training (PSEF, 2014-2024) prioritises the quality of education at all levels, equitable access to basic education accompanied by a reduction in regional disparities, and overall capacity development in in the sector.

- 178. The education scenario in Diffa is alarming: As many as 55 percent of children in the region have been estimated to be out of school. There are supply side constraints; school have been destroyed, numerous schools have closed, and materials and teachers are scarce.⁸⁷ On the demand side, access is hindered by factors such as fear as Boko Haram attacks and abductions targeting schools, hunger, trauma that makes it hard for children to integrate back into school life, language barriers for Nigerian refugees, cultural beliefs (affecting girls' schooling), pressure to engage in child labour and household chores, early marriage, and inadequacy of school infrastructure and facilities. 88 The Education Cluster and the technical working group in Diffa have sought to provide a multisector response to ensure inclusive access to learning in a safe environment and to the protection and well-being of children.
- WFP has implemented SF in Niger since the 1970s and remains the largest provider of SF in 179. the country, under a single-country PRRO and a Regional EMOP operation, before transition to a CSP in mid-2019. WFP SF models have been to suit the varying local contexts and crisis dynamics around the country, including recurrent food insecurity, conflict and displacement. SF is well integrated into the national policy framework and there is an emergent commitment to SF in the budgetary framework. 89 PSEF includes SF as a tool supporting the universalisation of primary education, by boosting demand among the most vulnerable and contributing to the quality of education. The national SF Strategy (launched in 2015) focuses on SF supporting education access, progression and learning, particularly for girls, while seeing the programme as entry point to build safety nets that help to ensure that every child has access to education, health and nutrition. The SF strategy includes some principles for programme design and delivery in emergencies. SF has been systematically featured in the HRPs in 2015-2018 as part of the wider education response strategy, and WFP coordinates this work with the Education Cluster.

Subject of the evaluation

- WFP expects an activity evaluation covering ESF activities implemented by WFP in Diffa under the regional EMOP 200777 Providing Life-Saving Support to Households in Cameroon, Chad, and Niger Directly Affected by Insecurity in Northern Nigeria from the onset of ESF activities in 2015 to the time of the evaluation.
- 181. The EMOP originally began in January 2015, but the SF component in Diffa was launched in late 2015, through BR4 of the regional EMOP 200777. The scope of the evaluation is from this point forward to the time of evaluation. The scope excludes SF activities carried out under the PRRO 200961. Under the latest Budget Revision, the EMOP 200777 was extended until the end of 2018. In 2019, the ESF activities in Diffa is planned under the emergency response component of the Transitional Interim Country Strategic Plan (TICSP), January 2019-December 2019.
- WFP has been implemented SF in Diffa under different operations over the past decade. The 182. SF operation in question commenced in response to the Government's request to partners to respond to the urgent situation of out-of-school children generated by the Boko Haram insurgency. Coverage of SF has gradually expanded in line with the rising education and food needs in Diffa, from 6,000 children in the school year 2015/16, to 23,000 in 68 schools in 2017/18.

⁸⁸ Global Partnership for Education (2017), Education for protection and development in the Lake Chad Basin crisis (blog entry): https://www.globalpartnership.org/blog/education-protection-and-development-lake-chad-basin-crisis; REACH (2017), Evaluation de la situation en termes de protection des personnes deplacees a Diffa:

http://www.reachresourcecentre.info/system/files/resource-

documents/reach_ner_report_evaluation_protection_dans_la_region_de_diffa_mai_2017.pdf

⁸⁹ WFP & World Bank (2017): Rapport pays SABER Niger TOR WFP Emergency School Feeding Evaluation Series

- 183. WFP provides on-site cooked meals comprising porridge and one or two cooked meals a day, in two types of schools in Diffa. The school populations comprise host community, IDP, refugee and returnee children. The number of meals is adapted to two contexts or types of schools. The two types of schools covered are:
 - **écoles d'urgence:** These are primary schools, either existing or newly established, that cater to children of IDP families in spontaneous displacement sites. WFP offers 2 meals a day to children (morning porridge, and lunch of cereals and pulses), with the assumption that the children receive some food at home. In 2017/18, WFP covers 40 such schools.
 - **écoles d'accueil:** These are primary schools that cater to cater for children whose schools have been closed due to insecurity and the children have been moved by the government to more secure schools to continue their education. WFP provides 3 meals a day (morning porridge, and lunch and dinner of cereals and pulses). WFP covers the full daily nutritional needs of the child, based on the assumption that the children not live with their parents but with host families or other similar arrangements. In 2017/18, WFP covers 28 such schools.
- 184. SF under the two WFP operations present in Diffa the EMOP and PRRO 200582 adopted a streamlined model and ration starting in the school year 2016/2017.
- 185. Complementary activities in the schools include school construction/rehabilitation, materials, teacher training, and WASH interventions provided by the Education Cluster and other humanitarian partners.
- 186. Under the EMOP operation, WFP provides other types of food assistance unconditional and conditional food assistance, and nutrition activities to some of the SF beneficiary households. WFP also implements SF in Diffa under the PRRO 200961, but the operations target different areas and beneficiaries. SF under the PRRO in Diffa is outside of the scope of this evaluation as it has been subject to a separate evaluation.
- 187. In the volatile situation, needs are constantly revised and the response is adapted.

 Adjustments to the caseload are possible mid-2018. Over 140 sites have been identified as in need of SF in Diffa, indicating that need exceed WFP ability to cover them.
- 188. There is no separate theory of change available, but it is expected that the evaluation team facilitate the development of a theory of change at the inception phase. The objectives of the ESF component are captured under the EMOP logical framework, as follows:
 - Strategic Objective 1: Save lives and protect livelihoods in emergencies
 - Outcome: Restored or stabilised access to basic services and/or community assets
 - Retention rate (boys) in WFP-assisted primary schools
 - Retention rate (girls) in WFP-assisted secondary schools
 - Retention rate (girls) in WFP-assisted primary schools
 - Retention rate in WFP-assisted primary schools
 - Enrolment (girls): Average annual rate of change in number of girls enrolled in WFP-assisted primary schools
 - Enrolment: Average annual rate of change in number of children enrolled in WFP-assisted primary schools
 - Enrolment (boys): average annual rate of change in number of boys enrolled in WFP-assisted primary schools.
- 189. A nationwide baseline survey of SF (encompassing the PRRO and the EMOP) was carried out by the CO in early 2018. This covered 10 schools with EMOP ESF in Diffa. The evaluation team is expected to examine evaluate its quality to identify whether it can be made use of for this evaluation.

- Strategic partners include the Ministry of Education, the Diffa-level education cluster working group led by UNICEF and with participation other partners as well as the Government, and the Education Cluster at the national level. In the context of refugee and IDP interventions, UNHCR represents a key partner. WFP implements SF directly, without NGO cooperating partners.
- 191. This evaluation is the first time that ESF is evaluated systematically and in depth in Niger. Other relevant evaluations that touch upon SF or Diffa are:
- the Regional EMOP 200777 Operation Evaluation⁹⁰ commissioned by OEV covering the 192. entirety of the operation from January 2015 - December 2016. The evaluation did not discuss SF activities in Niger in detail as the activities had just started.
- A decentralised mid-term evaluation of PRRO 200961 commissioned by the Niger CO in 2018. 193. This evaluation includes the Diffa region but only SF activities under the PRRO, excluding ESF under the EMOP.
- The CO is currently starting the preparation of a CSP, with the concept note scheduled for September 2018, and the final document for late 2018. It is expected that the inception and baseline phase of this evaluation contribute to the planning of the CSP. Furthermore, there is an opportunity for the evaluation to feed into a future update of the national SF Strategy as regards the use of SF to respond to emergencies.
- Areas of interest for the CO include: 195.
 - Effectiveness of the ration approach and programme model
 - Programme alignment with children's most urgent needs
 - How complementary activities such as WASH, rehabilitation and reconstruction have contributed to increase the efficiency and effectiveness of the programme?
 - Cost-effectiveness
 - Strong qualitative analysis
- More information about the programme can be found in the factsheet below. 196.

	2 0
FACTHSEET NIGER	
School year	October – June
Type of transfer	In-kind: On-site meals
Type of schools	Primary (including pre-primary if contained within the same school);
	formal; public schools.
Beneficiary population	Refugee/IDP/host/returnees
Age range	4-14 years
Targeting approach	Specific schools are targeted based on humanitarian needs, and
	agreement with government and education partners
Number of meals per day	- ecoles d'urgence: 2 meals per day (breakfast, lunch)
	- ecoles d'accueil: 3 meals per day (breakfast, lunch, dinner)
	- (In 2015-16 all schools received 3 meals per day)
Daily ration content	- Ecoles d'urgence: cereals 175 g, Super cereal 80 g, pulses 40g, oil
	25 g, salt 4 g
	- Ecoles d'accueil: cereals 295 g, Super Cereal 80 g, pulses 70 g, oil
	40 g, salt 7 g
Local sourcing of food	No

^{90 &}quot;West Africa Regional EMOP 200777: Providing life saving support to households in Cameroon, Chad, and Niger directly affected by insecurity in northern Niger: An Operation Evaluation", Available at: https://www.wfp.org/content/west-africa-regional-emop-200777-providing-life-saving-support-householdscameroon-chad-an-o

Feeding days		Ecoles d'urgence: 5 days, 180 days per year; Ecoles d'accueil: 7 days a						
_		end), 270 days pe						
Complementary			ivities, but not unifo	orm across the				
interventions in schools	targeted schools							
Key partners	MoE, UNICEF, U							
Key donors	ECHO, DFID, USAID, Canada							
INPUTS AND OUTPUTS	2015 2016 2017							
	Reg-EMOP 200777							
	Planned	EU: o	EU: 4,000	EU: 11,086				
	beneficiaries	EA: 8,000	EA: 4,000	EA: 11,993				
		Total: 8,000 Total: 8						
	F: 3,600 F: 3,600							
		M: 4,400 M: 4,400						
	Actual	, , , ,						
	beneficiaries	eneficiaries						
	Total: 6,061 Total: 21,57							
		F: 2,727 F: 9,708						
		M: 3,334 M: 11,865						
	Planned	13	16	68				
	schools	_	_	_				
	Actual schools	Total: 13	Total: 16	Total: 68				
		EU:o	EU:4	EU:40				
		EA:13	EA:12	EA:28				
DETAILS: OPERATION								
	Regional EMO							
Name of operation			ouseholds in Camer					
		fected by insecuri	ty in northern Nige	ria				
Start date	1 January 2015							
End date	31 December 20							
Revisions			016, 01/2016 (intro	duces ESF in				
		04/2015, 02/201	5					
Total Budget	1,163,382,009							
(as per final revision)								
Total beneficiaries	355,400 (Niger/	Diffa only)						
(planned)								
ESF share of total	6 percent (Niger	/Diffa only)						
beneficiaries (planned)								

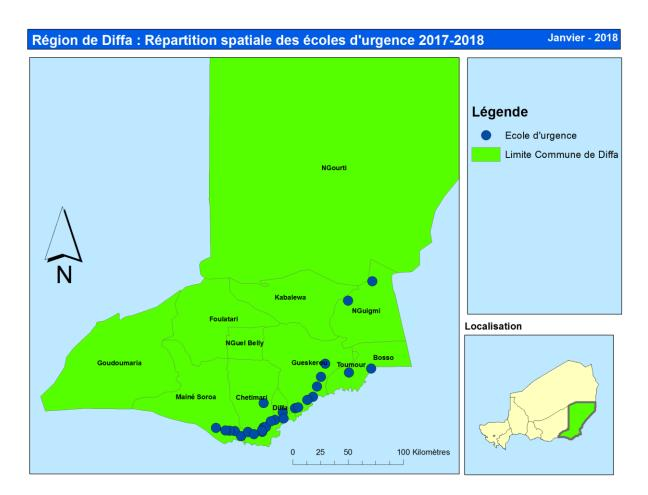


Figure 3 Niger: Map of ESF Schools in Diffa Region, 2017-2018

COUNTRY ANNEX: SYRIA

Context

- 197. Once a middle-income country, the Syrian Arab Republic has faced a prolonged crisis in recent years, which has been detrimental to development gains achieved before 2011. The human toll is substantial: 10.5 million people, including 4.4 million children, need food assistance. While acute malnutrition is not widespread, high stunting rates indicate a serious chronic malnutrition problem. Aggravating factors include population displacement, high levels of food insecurity, soaring unemployment rates and weakened infrastructure for health services. Compounded by the fact that a staggering 1.75 million children are currently not attending school; this systemic crisis is likely to have an impact on future generations.
- 198. The Syrian Arab Republic is now in the low human development category, ranked 149th of 188 countries in the 2016 Human Development Index and 133rd of 159 countries on the Gender Inequality Index, with a score of 0.554. Before the crisis, the country had achieved many of the Millennium Development Goals, including those related to primary education and gender parity in secondary education, and had made progress in decreasing malnutrition and infant mortality rates and increasing access to improved sanitation.
- 199. The country's social security and protection programmes have significantly diminished over the course of the crisis, and subsidized bread and medicines are now the Government's primary contribution to a social safety net.
- 200. More than 10 million people (5.2 million men and boys and 5.3 million women and girls) need various forms of food assistance, including 6.5 million acutely food-insecure people and 4 million who are at risk of becoming food-insecure, the latter figure having doubled since 2016. Internally displaced persons and returnees are among the most food-insecure population groups, along with woman-headed households (an estimated 14 percent of all households), children, persons living with disabilities or chronic illness, poor rural households with limited or no access to markets and agricultural land and households living in hard-to-reach areas.
- 201. High levels of food insecurity persist because of a loss of livelihoods, extremely high unemployment rates, especially among women and young people, and households' reduced purchasing power. Food prices have increased eightfold since the beginning of the crisis and remain volatile, with substantial geographical variations. Prices were at their peak at the end of 2016. Since then, they have stabilized or decreased as market access improved. The inflation rate was last officially recorded in October 2016, when it was 50.4 percent (up from 4.4 percent in 2010).
- 202. The crisis has reduced the cumulative gross domestic product of the Syrian Arab Republic by an estimated USD 254 billion and pushed the unemployment rate up to 50 percent, reaching 75 percent among young people and even higher among women. The proportion of Syrians living in extreme poverty with less than USD 2 per day increased from 34 percent before the crisis to 69 percent in 2017.
- 203. In 2010, before the onset of the crisis, agriculture contributed significantly to the national economy, accounting for 18 percent of gross domestic product and 23 percent of exports and employing 17 percent of the labour force. In 2017, the Food and Agriculture Organization of the United Nations (FAO) estimated that USD 16 billion had been lost as a result of decreased production and damage to and destruction of assets and infrastructure in the agriculture sector. Food production in the Syrian Arab Republic has deteriorated since the onset of the crisis owing to a lack of agricultural inputs such as irrigation and seeds, damage to crops and unexploded ordnance. The livestock sector has also seen substantial reductions, with herd and flock sizes falling by between 47 and 57 percent as a result of high fodder prices, inadequate veterinary services and insufficient access to grazing lands.
- 204. After more than seven years of crisis, both physical infrastructure and systems for providing public services are severely affected. Public services such as education, health and utilities have all deteriorated, resulting in a high number of children being out of school, a lack of adequate health

facilities even for basic care, including sexual and reproductive health services, and higher prices for utilities such as water and electricity.

- 205. The education system is overstretched as many teachers have left and more than one in three schools have been damaged, destroyed or used as shelters. The education sector estimates that one in three school-aged children 1.75 million children are not in school and an additional 1.35 million children are at risk of dropping out. Many girls and boys are engaged in various forms of child labour, with boys facing the additional risk of recruitment by armed groups while girls may be married at an early age.
- 206. Several aggravating factors play a role in the overall nutrition status, including population displacement, high levels of food insecurity, deteriorating livelihoods, limited access to good-quality water and sub-optimum infant and young child feeding practices contributing to outbreaks of diarrhoea and other childhood diseases. These factors are exacerbated by systemic gender inequalities that pre-date the current crisis, particularly in hard-to-reach locations.
- 207. Under the coordination of the Ministry of Education, education partners have focused on addressing the crisis of out of school children through investment in formal, informal and accelerated learning opportunities, quality of education (e.g. teacher training and incentives), systems strengthening and policy development. Access has improved thanks to initiatives such as Curriculum B a fast-tracked alternative curriculum for out-of-school children, self-learning programmes, and back-to-learning campaigns.
- 208. WFP has been operating in Syria since 1964. The Syria Level 3 crisis was declared in 2011 and has continued since. The country currently operates under an Interim Country Strategic Plan (ICSP, January 2019-December 2020). This contains general food assistance, ESF, food assistance for assets, and nutrition activities, among others. WFP first introduced ESF inside the country in 2014 in response to education sector reports of children being too hungry to concentrate in class, and requests by authorities and partners for WFP to introduce ESF. ESF is integrated within the education sector response plan in the HRP, as a tool to promote access to formal and informal learning.

Subject of the evaluation

- 209. This evaluation will be an activity evaluation of WFP's full portfolio of ESF activities in Syria, from January 2015 to the time of evaluation.
- 210. WFP introduced ESF in Syria for the first time in the school year 2014/15 in the form of snacks, through BR12 of the Syria EMOP 200339 Emergency Food Assistance to People Affected by Unrest in Syria. As access has improved and the CO has sought to test more diversified models that can contribute to wider sustainability, a food voucher model was introduced in 2017, and meals prepared in a central kitchen and delivered to schools started to be piloted in 2017 (both introduced under the PRRO 200988 Food, Nutrition and Livelihood Assistance to the People Affected by the Crisis in the Syrian Arab Republic). The CO currently continues to implement SF under the ICSP.
- 211. These efforts to encourage and protect enrolment and attendance while improving the food intake and nutrition of school children are anchored within WFP's Vision 2020 document for the Syria crisis⁹³ that reaffirms WFP's role in addressing urgent food and nutrition needs, but also emphasises the need for increasing investments in people through education, and in livelihoods and economic opportunities.
- 212. The details of the three models are as follows:
- **Snacks:** The major share of WFP SF in Syria is in the form of the snacks that WFP delivers directly in partnership with the MoE. The snack comprises a fortified date bar. WFP targets

 $^{^{91}}$ No Lost Generation (2016), "Syria Crisis Education Strategic Paper: London Progress Report", available at: $http://wos-education.org/uploads/reports/London_Education_Progress_Report_Sept2016.pdf$

 ⁹² Syria Humanitarian Response Plan 2018
 93 WFP (2016), "Syria +5 Vision 2020: Laying the Foundation for Syria's Future", available at: http://documents.wfp.org/stellent/groups/public/documents/op_reports/wfp285730.pdf

formal primary schools within districts selected based on the high number of IDPs, low food insecurity and educational indicators. Originally, WFP introduced only the date bars (currently produced within Syria), and milk was added in December 2016 thanks to an in-kind contribution for two years. The coverage of the programme has expanded from four governorates and 90 000 children in 2014 to ten governorates and 625,000 children in twelve governorates in 2018.

- Out-of-School Children / Fresh food vouchers: WFP started piloting an electronic fresh food voucher, aligned with its wider strategy to scale up cash-based transfers in place since 2014. The voucher is given to households whose children regularly attend the UNICEF-supported accelerated learning programme "Curriculum B". Curriculum B which is designed to facilitate reentry into mainstream education. 94 The voucher value is approximately US\$ 20 per month and it is redeemable with WFP-contracted retailers. WFP's aim is to fully roll out the model in all schools with the Curriculum B programme in the governorates of Homs and Latakia. Scale-up to the planned target schools is on-going: In 2016, 376 children were reached, and in 2017, the number rose to 2,500 children. Two NGO partners work with WFP to help distribute the vouchers.
- **Meals:** In the school year 2016/17, WFP started piloting locally procured meals consisting of a sandwich and a fruit/vegetable with 5 different menu options providing up to 500 kcals) in 3 schools in Aleppo. WFP works with two cooperating partner NGOs that purchases ingredients locally (including bread baked locally with fortified flour provided by WFP) and employs local women to prepare the meals. The fresh meals programme has so far reached five schools in Aleppo, with a total of 15,000 pupils.
- 2015, WFP began supporting local manufacturers to increase their capacity to produce date bars, to cover the programme's requirement through local procurement. In 2016, the transition towards locally produced fortified date bars was progressively scaled up, contributing to enhanced local capacity and improved food value chain. In 2016, WFP bought almost half of its fortified date bars through two local suppliers, reducing the lead time and ensuring consistency with local taste preference. This enabled WFP to establish a more reliable supply and contributed to the livelihoods of 241 people employed by the two suppliers, about 70 percent of whom are women. Starting 2017, WFP was able to locally source 100 percent of its date bar requirements for the school feeding programme.
- 214. There have been important gaps between planned and actual beneficiaries due to the following reasons: In 2014, delayed approvals, funding constraints, delayed arrival of commodities and transportation bottlenecks; in 2015 and 2016, supply chain issues, and access issues were present; in 2016, in introducing the cash-based modality, delays in expanding the network for implementation were observed; and in 2017, access restrictions and clearances.
- 215. The three models target primary school aged children, with the exception that the voucher programme reaches a wider age range of children in accelerated learning.
- 216. Complementary activities for all models include the education cluster partners' interventions that include e.g. school materials and supplies, remedial classes, teacher training, and classroom rehabilitation. These are not consistently present in all the WFP-targeted schools. WFP also provides capacity strengthening particularly to MoE, local school administrators and teachers to contribute to effective implementation and sustainability.
- 217. There is partial overlap between SF beneficiaries and beneficiaries of other types of food assistance from WFP, and complete overlap between those receiving vouchers under the SF programme and general food assistance.
- 218. Expansion plans are in place for the three models for the duration of the ICSP, (2019-2020): WFP plans to deliver snacks to 1.1 million students, fresh meals to 50,000 students and vouchers

⁹⁴ See more information on Curriculum B in UNICEF (2016), "Annual Report for Syria 2016": https://www.unicef.org/about/annualreport/files/Syrian_Arab_Republic_2016_COAR.pdf

- to 100,000 pupils. The expansion is subject to the availability of resources, access and agreement with the MoE.
- 219. A logical framework for SF has been in place since the onset of the programme (revised in 2017/18). Under the ICSP, the SF programme contributes to:
- 220. Strategic Outcome 1: Food-insecure populations affected by the crisis, including host communities, internally displaced persons and returnees, in all governorates, have access to life-saving food to meet their basic food needs all year round.
- 221. The outcome indicators for SF are: enrolment rate, attendance rate and retention rate in assistance schools.
- 222. No baseline survey has so far been carried out.
- 223. WFP's strategic partners for SF are the MoE and UNICEF. NGO partners are key in the implementation of the voucher and meal models.
- 224. The ESF programme in Syria has not yet been subject to an in-depth evaluation by WFP or other partners. This evaluation is an opportunity for the CO to review the three models in a context of a gradual shift from relief to interventions focused on resilience and recovery.
- 225. The evaluation replaces a review of school feeding contained in the T-ICSP work plan. The findings are expected to complement the Syria Zero Hunger Review (which will the basis for the development of the CSP), and eventually inform the SF strategy contained in the upcoming Syria CSP.
- 226. Other evaluations of relevance for this exercise include:
- 227. An Evaluation of WFP's Regional Response to the Syrian Crisis (2015-2017) taking place in 2018, commissioned by OEV. 95 This evaluation focused on the entirety of WFP's emergency response in the Syria+5 countries in, including strategic positioning and alignment with needs, factors driving WFP's strategic decision making, and the achievement of portfolio objectives. The evaluation did not focus on individual activities, reducing the risk of overlap.
- 228. The previous WFP evaluation of the Regional Response to the Syrian Crisis (2011-2014)⁹⁶ commissioned by OEV also focused on the entirety of WFP's response. The evaluation touched upon school snacks in Syria but did not delve in-depth into the activity. The evaluation can, however, provide pertinent background information on the response.
- 229. A Country Portfolio Evaluation (CPE) for the ICSP (2019-2020) planned to take place in 2020. This evaluation should establish a baseline for the Syria CPE.
- 230. In addition, in the ICSP, the CO has included plans for assessments, such as updated food security assessments, and a protection analysis.
- 231. Due to the complex context, this evaluation is expected to adopt operating principles similar to those outlined in the TOR of the Evaluation of WFP's Regional Response to the Syrian Crisis (2015-2017). The evaluation will have to remain flexible, maximise use of available evidence and build on information collected for this regional evaluation. Additional conceptual constraints are outlined in the section Data Availability.
- 232. In this evaluation, issues of interest to the CO are:
 - The contribution of the programme to child well-being including but not limited to education access and role in return to school and continuation of schooling.

⁹⁵ TOR available at: https://www.wfp.org/content/evaluation-wfps-regional-response-syrian-crisis-2015-2017

⁹⁶ Drummond, et al. (2015), "An Evaluation of WFP's Regional Response to the Syrian Crisis, 2011-2014", available at: https://www.wfp.org/content/evaluation-wfp%E2%80%99s-regional-response-syrian-crisis-terms-reference

- The effectiveness of targeting both schools with a regular curriculum and those implementing a catch-up programme (curriculum B).
- Analysis of vouchers' impact on the household economy.
- Obtaining findings that can help enhance the programme models of the newer modalities: fresh food vouchers and on-site meals with linkages to local economy revival and livelihood generation for disadvantaged groups.

233. More information about the programme can be found in the factsheet below.

FACTHSEET: SYR	FACTHSEET: SYRIA							
School year	Mid-September to Mi	id-May						
Type of transfer	In-Kind: Snacks	Cash-based: Vouchers	In-Kind: Meals					
Type of schools covered (pre/primary/seco ndary; formal/non- formal)	Primary; formal	Primary formal schools with accelerated "curriculum B" programme	Primary; formal					
Beneficiary population type (refugee/IDP/host /etc.)	IDP/host community	IDP/host	IDP/host					
Age range	6-12 years	6 - years	6-12 years					
Targeting approach	All schools in specific subdistricts with low enrolment, high food insecurity, high number of IDPs	All children in UNICEF curriculum B programme in specific locations with CBT feasibility	Select schools in Aleppo					
Number of meals per day	1	-	1					
Daily ration content	- Date bars- 80g	Fresh food voucher, \$20/month (four food groups: meat, dairy, fruits, vegetables)	- Sandwic h made from fortified bread and fresh fillings 120-240g - Fruit-120g					
Local sourcing of food	Yes – date bars	N/A	Yes - all					
Feeding days	5 days/week, 141 days							
Complementary interventions in schools		d learning material, school su remedial classes and classro						

Key partners	MoE, UNICEF, national NGO partners, UNESCO, ILO							
Key donors	Japan, ECH				nors			_
INPUTS AND OUTPUTS:		2014	2015	2016		201 7	2018	2019- 2020
SNACKS		EMOP 2	00339		PR 200	,	T-ICSP	ICSP
	Planned beneficiar ies	Total: 350,00 0 F: 171,50 0 M: 178,50 0	Total: 500,000 F: 245,000 M: 255,000	Total: 500,000 F: 245,0 M: 255,0	00	Tota l: 800, 000 F: 408, 000 M: 392, 000	Total: 1,000,0 00 F: 510,00 0 M: 490,00	Total: 1,100,000 F: 539,000 M: 561,000
	Actual beneficiar ies Planned	Total: 90,055 F: 44,126 M: 45,928	Total: 315,651 F: 154,669 M: 160,982	Total: 485,45 0 F: 237,87 1 M: 247,57 9	M: 336 F:	al: 0,611 6,912 8,699	Total: 625,00 0* M: 318,750 F: 306,25 0	2,200
	schools Actual schools	285	483	883	1,59)1	1,050	
	Governor ates	Tartous , Aleppo, Al- Hasake h, Rural Damasc us	Homs, Rural Damascu s, Aleppo, Tartous, Hama, Hasakeh, Damascu s	Aleppo, Tartou s, Hama, Homs, Al- Hasake h, Damas cus, Rural Damas cus, Dar'a, Quneit ra, Lattaki a, Deir Ezzor	s, Tar Lata Hor Har Ale As Swe Qur	nascu tous, akia, ms,	Aleppo, Ar- Raqqa, As- Sweida, Damasc us, Dar'a, Deir Ezzor, Hama, Homs, Lattakia , Quneitr a, Rural Damasc us, Tartous	Aleppo, Ar-Raqqa, As-Sweida, Damascus, Dar'a, Deir Ezzor, Hama, Homs, Lattakia, Quneitra, Rural Damascus, Tartous
INPUTS AND OUTPUTS:		2014	2015	2016	20	17	2018	2019- 2020
VOUCHERS	Planned beneficiar ies	0	0	50,00 0	50,	000	50,000	100,000

					ı	,,	-
	Actual	0	0	376	1,534	2,500*	
	beneficiar						
	ies						
	Planned	0	0	15	74	TBD	TBD
	schools						
	Actual	0	0	15	74	TBD	TBD
	schools						
	Governor	-	-	Homs,	Homs,	Aleppo,	Aleppo, Al-
	ates			Latakia	Latakia	Al-	Hassakeh,
						Hassake	Damascus,
						h,	Hama,
						As-	Homs,
						Sweida,	Lattakia,
						Damasc	Rural
						us, Hama,	Damascus, Tartous
						Homs,	Tartous
						Lattakia	
						Lattakia	
						Quneitr	
						a,	
						Rural	
						Damasc	
						us,	
						Tartous	
INPUTS AND OUTPUTS:		2014	2015	2016	2017	2018	2019- 2020
FRESH MEALS	Planned	0	0	0	N/A	10,000	50,000
	beneficiar				11/11	10,000	30,000
	ies						
		0	0	0	10 210	15.000*	
	Actual	0	0	0	10,210	15,000*	
	Actual beneficiar	0	0	0	10,210	15,000*	
	Actual beneficiar ies				·		
	Actual beneficiar ies Planned	0	0	0	10,210	15,000*	
	Actual beneficiar ies Planned schools	0	0	0	3	5	
	Actual beneficiar ies Planned schools Actual				·		
	Actual beneficiar ies Planned schools Actual schools	0	0	0	3	5 5	Aleppo
	Actual beneficiar ies Planned schools Actual	0	0	0	3	5	Aleppo
DETAILS: OPERA	Actual beneficiar ies Planned schools Actual schools Governor ates	0	0	0	3	5 5	Aleppo
	Actual beneficiar ies Planned schools Actual schools Governor ates TION EMOP 200	0 0 -	0 0 - PRRO 20	0 0 Aleppo	3 Aleppo	5 5 Aleppo	ICSP
DETAILS: OPERA Name of operation	Actual beneficiar ies Planned schools Actual schools Governor ates TION EMOP 200 Emergency	0 0 - 0 339 Food	0 0 - PRRO 20 Food, Nut	O O Aleppo Oo988 rition and	3 Aleppo T-ICS Syrian	5 5 Aleppo P Arab	ICSP Syrian
	Actual beneficiar ies Planned schools Actual schools Governor ates TION EMOP 200 Emergency Assistance	O O O O O O O O O O O O O O O O O O O	O O - PRRO 20 Food, Nut Livelihood	O O Aleppo Oog88 rition and	3 Aleppo T-ICS Syrian Repub	5 5 Aleppo Arab ic	ICSP Syrian Arab
	Actual beneficiar ies Planned schools Actual schools Governor ates TION EMOP 200 Emergency Assistance of Affected by	O O O O O O O O O O O O O O O O O O O	O O Food, Nut Livelihood Assistance	O Aleppo Oog88 rition and let to the	3 Aleppo T-ICS Syrian Republic Transit	5 5 Aleppo P Arab ic ional	ICSP Syrian Arab Republic
	Actual beneficiar ies Planned schools Actual schools Governor ates TION EMOP 200 Emergency Assistance	O O O O O O O O O O O O O O O O O O O	O O Food, Nut Livelihood Assistance People Aff	O Aleppo Oog88 rition and a to the fected by	3 Aleppo T-ICS Syrian Republic Transit Interim	5 Aleppo Arab ic cional n Country	ICSP Syrian Arab Republic Interim
	Actual beneficiar ies Planned schools Actual schools Governor ates TION EMOP 200 Emergency Assistance of Affected by	O O O O O O O O O O O O O O O O O O O	PRRO 20 Food, Nut Livelihood Assistance People Aff the Crisis	O O Aleppo Pog88 rition and let to the fected by in the	3 Aleppo T-ICS Syrian Republication Transit Interin Strateg	5 Aleppo Arab ic cional n Country	ICSP Syrian Arab Republic Interim Country
	Actual beneficiar ies Planned schools Actual schools Governor ates TION EMOP 200 Emergency Assistance of Affected by	O O O O O O O O O O O O O O O O O O O	O O Food, Nut Livelihood Assistance People Aff	O O Aleppo Pog88 rition and let to the fected by in the	3 Aleppo T-ICS Syrian Republication Transit Interin Strateg	5 Aleppo Arab ic cional n Country	ICSP Syrian Arab Republic Interim Country Strategic
Name of operation	Actual beneficiar ies Planned schools Actual schools Governor ates TION EMOP 200 Emergency Assistance Affected by in Syria	o o o o o o o o o o o o o o o o o o o	PRRO 20 Food, Nut Livelihood Assistance People Aff the Crisis Syrian Ara	o O Aleppo Oog88 rition and let to the fected by in the lab Republic	3 Aleppo T-ICS Syrian Republic Transit Interin Strateg	5 Aleppo Arab ic cional n Country ic Plan	ICSP Syrian Arab Republic Interim Country Strategic Plan
	Actual beneficiar ies Planned schools Actual schools Governor ates TION EMOP 200 Emergency Assistance of Affected by	o o o o o o o o o o o o o o o o o o o	PRRO 20 Food, Nut Livelihood Assistance People Aff the Crisis	o O Aleppo Oog88 rition and let to the fected by in the lab Republic	3 Aleppo T-ICS Syrian Republic Transit Interin Strateg	5 Aleppo Arab ic cional n Country	ICSP Syrian Arab Republic Interim Country Strategic Plan 1 January
Name of operation Start date	Actual beneficiar ies Planned schools Actual schools Governor ates TION EMOP 200 Emergency Assistance to Affected by in Syria	o o o o o o o o o o o o o o o o o o o	PRRO 20 Food, Nut Livelihood Assistance People Aff the Crisis Syrian Ara	Aleppo Oog88 rition and let to the fected by in the lab Republication and let to the fected by in the lab Republication and let to the lab Republication and let the lab Rep	3 Aleppo T-ICS Syrian Republic Transit Interin Strateg ic	Arabic ic ional in Country ic Plan	ICSP Syrian Arab Republic Interim Country Strategic Plan 1 January 2019
Name of operation	Actual beneficiar ies Planned schools Actual schools Governor ates TION EMOP 200 Emergency Assistance Affected by in Syria	o o o o o o o o o o o o o o o o o o o	PRRO 20 Food, Nut Livelihood Assistance People Aff the Crisis Syrian Ara	Aleppo Oog88 rition and let to the fected by in the lab Republication and let to the fected by in the lab Republication and let to the lab Republication and let the lab Rep	3 Aleppo T-ICS Syrian Republic Transit Interin Strateg ic 1 Janua 31 Dece	Arabic ic ional in Country ic Plan	ICSP Syrian Arab Republic Interim Country Strategic Plan 1 January 2019 31
Name of operation Start date	Actual beneficiar ies Planned schools Actual schools Governor ates TION EMOP 200 Emergency Assistance to Affected by in Syria	o o o o o o o o o o o o o o o o o o o	PRRO 20 Food, Nut Livelihood Assistance People Aff the Crisis Syrian Ara	Aleppo Oog88 rition and let to the fected by in the lab Republication and let to the fected by in the lab Republication and let to the lab Republication and let the lab Rep	3 Aleppo T-ICS Syrian Republic Transit Interin Strateg ic	Arabic ic ional in Country ic Plan	ICSP Syrian Arab Republic Interim Country Strategic Plan 1 January 2019 31 December
Name of operation Start date End date	Actual beneficiar ies Planned schools Actual schools Governor ates TION EMOP 200 Emergency Assistance of Affected by in Syria	o o o o o o o o o o o o o o o o o o o	PRRO 20 Food, Nut Livelihood Assistance People Aff the Crisis Syrian Ara 1 January 31 December	o O O Aleppo O O O O O O O O O O O O O O O O O O	3 Aleppo T-ICS Syrian Republ Transit Interin Strateg ic 1 Janua 31 Dece 2018	Arabic ic ional in Country ic Plan	ICSP Syrian Arab Republic Interim Country Strategic Plan 1 January 2019 31 December 2020
Name of operation Start date	Actual beneficiar ies Planned schools Actual schools Governor ates TION EMOP 200 Emergency Assistance of Affected by in Syria 1 October 2 31 December 2	o o o o o o o o o o o o o o o o o o o	PRRO 20 Food, Nut Livelihood Assistance People Aff the Crisis Syrian Ara 1 January 31 December 108/2017, 6	o O O Aleppo Oog88 rition and I e to the Fected by in the ab Republication and I control of the I control	3 Aleppo T-ICS Syrian Republic Transit Interin Strateg ic 1 Janua 31 Dece	Arabic ic ional in Country ic Plan	ICSP Syrian Arab Republic Interim Country Strategic Plan 1 January 2019 31 December
Name of operation Start date End date	Actual beneficiar ies Planned schools Actual schools Governor ates TION EMOP 200 Emergency Assistance Affected by in Syria 1 October 2 31 December 2 02/2016, 12 01/2015	0 0 0 - 0339 Food to People Unrest	PRRO 20 Food, Nut Livelihood Assistance People Aff the Crisis Syrian Ara 1 January 31 December	o O O Aleppo Oog88 rition and I e to the Fected by in the ab Republication and I control of the I control	3 Aleppo T-ICS Syrian Republ Transit Interin Strateg ic 1 Janua 31 Dece 2018	Arabic ic ional in Country ic Plan	ICSP Syrian Arab Republic Interim Country Strategic Plan 1 January 2019 31 December 2020
Name of operation Start date End date	Actual beneficiar ies Planned schools Actual schools Governor ates TION EMOP 200 Emergency Assistance of Affected by in Syria 1 October 2 31 December 2	0 0 - 0339 Food to People Unrest	PRRO 20 Food, Nut Livelihood Assistance People Aff the Crisis Syrian Ara 1 January 31 December 108/2017, 6	o O O Aleppo Oog88 rition and I e to the Fected by in the ab Republication and I control of the I control	3 Aleppo T-ICS Syrian Republ Transit Interin Strateg ic 1 Janua 31 Dece 2018	Arabic ic ional in Country ic Plan	ICSP Syrian Arab Republic Interim Country Strategic Plan 1 January 2019 31 December 2020

	08/2013, 02/2013, 01/2013, 10/2012, 08/2012, 06/2012, 05/2012, 03/2012, 01/2012			
Total Budget US\$ (as per final revision)	2,842,072,220	1,678,245,360	795,882,366	1,386,306, 865
Total beneficiaries (planned)	4,500,000	5,740,000	4 877 500	5,055,000
ESF share of total beneficiaries (planned)	11 percent	14 percent	22 percent	25 percent

 $^{* \} Pending \ final \ reconciliations.$

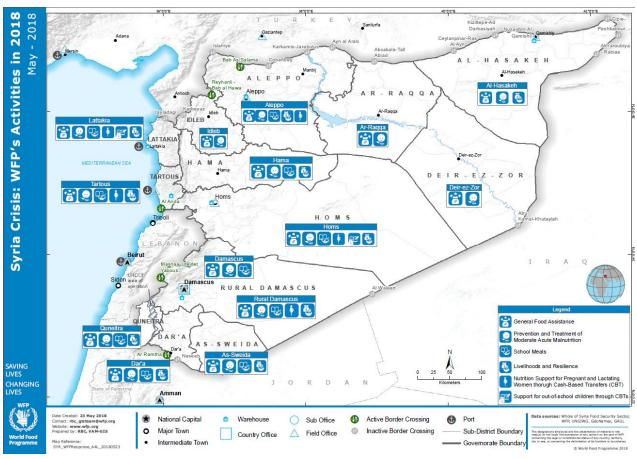


Figure 4 Syria: Map of Operations Including School feeding, 2018

Annex 4 Evaluation Schedule

Phases, Deliverables and Timeline (subject to	Key Dates
confirmation) Phase 1 - Preparation	Oct 2018 – Jan 2019
Draft of TOR and quality assurance (QA) using TOR QC	Oct- Nov-Dec 2018
Sharing of draft TOR with outsourced quality support service (DE QS)	By 14 Dec 2018
Review draft TOR based on QA	By 22 Jan 2019
Submits the final TOR to the ERG	By 22 Jan 2019
Submits the final TOR to the evaluation committee for approval	By 11 Jan 2019
Sharing final TOR with key stakeholders	14 Jan 2019
Selection and recruitment of evaluation team	12 Feb 2019
Phase 2 - Inception	Feb – Mar 2019
Desk review of key documents, literature and secondary data	13-18 Feb 2019
Orientation for evaluation team in Rome	19-21 Feb 2019
Inception mission for Syria	25 Feb 2019
Inception mission for Niger	25 Feb 2019
Organize remote inception meetings for Lebanon and DRC as applicable	25 Feb 2019
Submission of draft inception report (IR) to EM	15 March 2019
Sharing of draft IR with outsourced quality support service (DE QS) and quality assurance of draft IR by EM using the QC	15 March 2019
Revise draft IR based on feedback received by DE QS and EM	20-25 March 2019
Submission of revised IR based on DE QS and EM QA	25 March 2019
Circulate draft IR for review and comments to ERG, RB and other stakeholders	25 March 2019
Consolidate comments	27 Mar 2019
Revise draft IR based on stakeholder comments received	7 Apr 2019
Submission of final revised IR	10 Apr 2019
Submits the final IR to the internal evaluation committee for approval	10 Apr 2019
Sharing of final inception report with key stakeholders for information	10 Apr 2019
Phase 3 – Data collection – All four countries (Scenario A)	Apr-May 2019
Briefing evaluation team at CO	15 Apr 2019
Presentation of preliminary findings at CO	3 May 2019
Data collection	15 Apr – 3 May 2019
In-country Debriefing (s)	3 May 2019
Phase 4 – Data Analysis and Reporting – All four countries (Scenario A)	May-Sept 2019
Draft evaluation report	29 May – 19 Jun 2019
Learning workshop in Rome	24 -27 Jun 2019
Sharing of draft ER with outsourced quality support service (DE QS) and quality assurance of draft ER by EM using the QC	12 Jul 2019
Revise draft ER based on feedback received by DE QS and EM	22 – 25 Jul 2019
Submission of revised ER based on DE QS and EM QA	25 Jul 2019
Circulate draft ER for review and comments to ERG, RB and other stakeholders	25 Jul 2019
Consolidate comments	19 Aug 2019
Revise draft ER based on stakeholder comments received	20 – 23 Aug 2019
Submission of final revised ER	28 Aug 2019
Submission of evaluation brief	28 Aug 2019

Submits the final ER to the internal evaluation committee for	29 Aug 2019	
approval		
Sharing of final evaluation reports with key stakeholders for information	2 Sept 2019	
Phase 3 – Data collection – All four countries (Scenario B)	Oct 2019	
Briefing evaluation team at CO	25 Oct 2019	
Presentation of preliminary findings at CO	20 Nov 2019	
Data collection	25 Oct -10 Nov 2019	
In-country Debriefing (s)	11 Nov 2019	
Phase 4 – Data Analysis and Reporting – All four countries (Scenario B)	Nov 2019 – Feb 2020	
Draft evaluation report	21 Nov – 12 Dec 2019	
Sharing of draft ER with outsourced quality support service (DE QS) and quality assurance of draft ER by EM using the QC	16 Dec 2019	
Revise draft ER based on feedback received by DE QS and EM	25-28 Dec 2019	
Submission of revised ER based on DE QS and EM QA	28 Dec 2019	
Circulate draft ER for review and comments to ERG, RB and other	28 Dec 2019 – 30	
stakeholders	Jan 2020	
Consolidate comments	30 Jan 2020	
Revise draft ER based on stakeholder comments received	Feb 2020	
Submission of final revised ER	Feb 2020	
Submission of evaluation brief	Feb 2020	
Submits the final ER to the internal evaluation committee for approval	Feb 2020	
Sharing of final evaluation reports with key stakeholders for information	Feb 2020	
Synthesis phase	Mar 2020	
Draft synthesis report	Mar 2020	
Hold synthesis workshop	Mar 2020	
Circulate draft SR for review and comments to ERG, RB and other stakeholders	Mar 2020	
Submission of final revised SR	Mar 2020	
Submits the final SR to the internal Evaluation Committee for approval	Mar 2020	
Sharing of final synthesis report with key stakeholders for information	Mar 2020	
Phase 5 Dissemination and follow-up	Q1-2 2020	
Prepare management response	Q2 2020	
Share final evaluation reports and management response with OEV for publication	Q2 2020	

Annex 5 WFP's Theory of Change for School Feeding

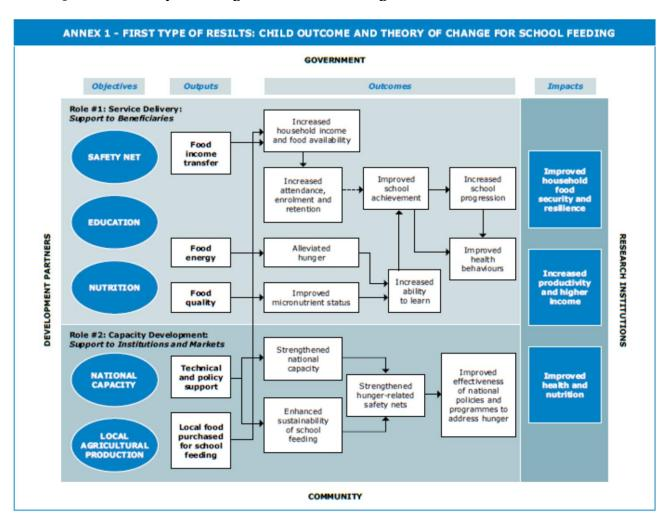


Figure 5 WFP 2013 School Feeding Policy: Theory of Change for School Feeding

Annex 6 Membership of the Evaluation Committee and Reference Group

Membership of the Evaluation Committee

Carmen Burbano, Director, School Feeding Service (chair of EC)

Emilie Sidaner, Programme Policy Officer, School Feeding Service

Luca Molinas, Regional Evaluation Officer, RBC

Maria Tsvetkova, Regional School Feeding Officer, RBC

Abdi Farah, Regional School Feeding Officer, RBD

Filippo Pompili, Regional Evaluation Officer, RBD

Grace Igweta, Regional Evaluation Officer, RBJ

Soha Moussa, Programme Policy Officer, Lebanon, RBC

Dorte Jessen, Monitoring and Evaluation Officer, Syria, RBC

Mona Shaikh, Programme Policy Officer, Syria, RBC

Fatema Fouda, Evaluation Manager (secretary to ERG)

Membership of the Evaluation Reference Group

World Food Programme:

- Kathryn Ogden, Programme Officer, Nutrition Division
- Geraldine Lecuziat, Nutrition Officer, Nutrition Division
- Jacqueline Paul, Senior Gender Adviser, Gender Office
- Francesca Decegile, Programme Policy Officer, Emergencies and Transitions Unit
- Rachel Goldwyn, Programme Policy Officer, Emergencies and Transitions Unit
- Koffi Akakbo, Senior Programme Policy Officer, Niger, RBD
- Kountcheboubacar Idrissa, Programme Policy Officer, Niger, RBD
- TrixieBelle Nicolle, Programme Policy Officer, RBJ
- Taban Lokonga, Programme Policy Officer, DRC, RBJ
- Fidele Nzabandora, Programme Policy Officer, DRC, RBJ
- Sophia Dunn, Evaluation Officer, Office of Evaluation
- Representatives from WFP VAM and Monitoring units
- Representatives of the four WFP Country Offices

Partners:

- Arlene Mitchell, Executive Director, Global Child Nutrition Foundation
- Elizabeth Kristjansson, Professor, Centre for Research on Educational and Community Services and The School of Psychology, University of Ottawa

- Maria Agnese Giordano, Global Education Cluster Coordinator, UNICEF
- Ragen Lane Halley, Senior Programme Officer, International Humanitarian Assistance, Global Affairs Canada/Government of Canada
- Representative from UNESCO
- Randi Gramshaug, Senior Advisor, Education Section, Norad/Norway
- Zeinab Adam, Senior Advisor on Coordination, Development and Strategic Planning, Education Cannot Wait (ECW) | A Fund for Education in Emergencies
- Suyoun Jang, Researcher, Stockholm International Peace Research Institute

Annex 7 Acronyms

AAP: Accountability to Affected Populations

CO: Country Office

CBT: Cash-Based Transfer

CERF: Central Emergency Response Fund

CPE: Country Portfolio Evaluation

CSP: Country Strategic Plan

DEQAS: Decentralized Evaluation Quality Assurance System

DRC: Democratic Republic of Congo

EC: Evaluation Committee

EM: Evaluation Manager

EMOP: Emergency Operation

ERG: Evaluation Reference Group

ESF: Emergency School Feeding

DHS: Demographic and Health Surveys

GDI: Gender Development Index

GDP: Gross Domestic Product

GNI: Gross Domestic Income

HQ: Headquarters

HDI: Human Development Index

HNO: Humanitarian Needs Overview

HRP: Humanitarian Response Plan

IDP: Internally Displaced People

ICSP: Interim Country Strategic Plan

IPC: Integrated Food Security Phase Classification

mVAM: mobile Vulnerability Analysis and Mapping

MICS: Multiple Indicator Cluster Survey (MICS)

NGO: Non-Governmental Organisation

OEV: Office of Evaluation

PRRO: Protracted Relief and Recovery Operation

QS: Quality Service

RB: Regional Bureau

SF: School Feeding

THR: Take-home rations

T-ICSP: Transitional Interim Country Strategic Plan

TOR: Terms of Reference

UNCT: UN Country Team

UNHCR: United Nations High Commissioner for Refugees

UNHCT: United Nations Humanitarian Country Team

UNICEF: United Nations Children's Fund

UNEG: United Nations Executive Group

VAM: Vulnerability Analysis and Mapping

WFP: World Food Programme