YEMEN MARKET WATCH REPORT

March 2019 - Issue No. 34







KEY HIGHLIGHTS

- The Yemeni Riyal (YER) appreciated slightly by 1 percent against the US dollar (USD) compared to February 2019. While it gained significant value towards the end of March (YER 547/USD 1 in week 4), it still lost 61 percent compared to pre-crisis times.
- Retail prices of staple food commodities increased slightly in March 2019. The cost of the minimum food basket rose on average 1 percent compared to February 2019. It remains 103 percent higher than before the crisis.
- On average, energy prices for all three commodities of cooking gas, diesel and petrol remain significantly higher in the north than in the south; the differences range between 13 percent for petrol and 37 percent for diesel. While national average prices relaxed for cooking gas by -8 percent compared to February, diesel and petrol prices are up by 9 and 6 percent, respectively.
- The Alert for Price Spikes (ALPS) indicator remains at *crisis* levels in March 2019 for all basic food items and the cost of the minimum food basket.

Wheat flour



Feb: YER 285 Mar: YER 281 -1%

Beans



Feb: YER 769 Mar: YER 813 +6%

Oil

Feb: YER 460 Mar: YER 465 +1%



Cooking Gas



Feb: YER 3,886 Mar: YER 3,585 -8%



Petrol



Feb: YER 294 Mar: YER 317



Diesel



Feb: YER 326 Mar: YER 361



Contacts

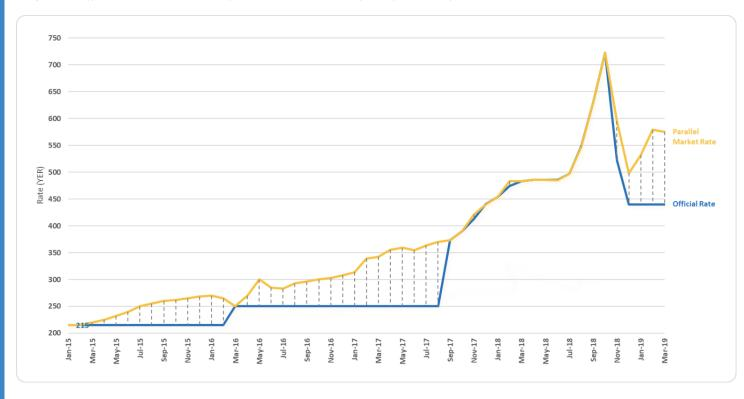
MACROECONOMIC HIGHLIGHTS

Economic prospects remain bleak in Yemen. The violent conflict continues to heavily affect economic activities. Since the beginning of the conflict, informal and formal sectors have downsized the labour force; business costs have increased given the constraints to the flow of supply and inputs; and insecurity has led to increased risk premiums. The World Bank estimates¹, based on anecdotal evidence, that GDP has contracted by 39 percent since the end of 2014. Eighty percent of the population is believed to live below the poverty line of USD 3.20 Purchasing Power Parity (PPP) a day, while half of the population survives on less than USD 1.90 PPP a day. The debt remains very high at two thirds of GDP. Without humanitarian assistance and peace, reconstruction of the economy, the private sector and basic services will constitute a significant challenge.

The Central Bank of Yemen (CBY) announced the withdrawal of "Installment No.19" of USD 95 million from the Saudi deposit. This amount is allocated to purchase basic food staples through credit documents provided by several Yemeni banks in all governorates.

The exchange rate for the credit documents is fixed at the official rate of YER 440 for USD 1. However, the parallel market rate of the Yemeni Rial continued to fluctuate against the US dollar and other foreign currencies in March 2019. The monthly average exchange rate stood at YER 575 per USD, equal to an almost 1 percent appreciation of the YER compared to February 2019. Towards the end of March, the local currency gained significantly and was traded at YER 547 per USD in the fourth week, a trend that appears to be continuing in early April. Local exchange companies attribute this improvement to the above mentioned recent Saudi Arabia grant deposited into the Yemen Central Bank of Yemen (CBY) of the Internationally Recognized Government (IRG) in Aden city. Also, salaries for soldiers in IRG controlled areas are now reportedly distributed via CBY, which enables the bank to have greater control over the market exchange rate. Weekly national averages ranged between YER 587 and YER 547 per one USD.

Figure 1: Official and market rate of the Yemeni rial (YER) from pre-crisis period to March 2019





Y/Y change of YER relative to USD

-16 %

1 % 📤

M/M change of YER relative to USD

SUPPLY AND AVAILABILITY

According to enumerators based in all governorates, the availability of staple foods has marginally improved in March 2019 compared to the previous month. For fuel commodities, however, the availability has slightly shrunk. Hudaydah sea port receives both humanitarian and commercial cargo; yet, this is mostly food items which are imported in bulk given the limitations to handle containerized cargo.

WFP food stocks at the end of March amounted to 169k mt. These include 107k mt of wheat flour, expected to last for slightly over one and a half months based on WFP operational requirements. More than 50,000 mt of wheat remain inaccessible in the silos of Red Sea Mills in Hudaydah. Following the initial assessment in February, WFP has so far not been granted further access to treat and manage the stocks. As such, it is likely that the quantity available for human consumption will go down.

Figure 2: WFP stock data at the end of March 2019

Stock per Commodity In Country (excl. Salalah) - Months Cover 4.0 3.5 2.9 2.3 2.2 1.6 14 Wheat Flour Pulses Veg. Oil Sugar Salt WSB+ RUSF Plumpy Doz

In Country and Overland Stocks (MT)

Mostly Not Available

Not Available

Status	Destination	Wheat Flour	Pulses	Veg. Oil	Sugar	Salt	WSB+	RUSF	Plumpy Doz	Grand Total
Port	Aden		2,266	4,689			2,505	756	213	10,429
	Hodeidah	22,000								22,000
In Silos	Aden	21,213								21,213
	Hodeidah	0								0
	Salalah	17,470								17,470
In	Aden	28,740	7,948	6,290	1,428	954	3,144	1,557	400	50,461
Warehouse	Hodeidah	7,833	2,676	3,707	1,753	9	9	771	28	16,784
	lbb	1,000	632	1,773	3			206		3,615
	Sana'a	9,642	3,706	9,626	2,020	1,216	43	87	279	26,619
Grand Total		107,898	17,228	26,085	5,204	2,178	5,701	3,377	919	168,590

Table 1: Availability of basic commodities during current month (March 2019) and previous months

Current Month										Prev	ious	Mont	h					3 Months Ago								
Commodity / Govenorate	Wheat Flour	Oil (Vegetable)	Onion	Red Beans	Sugar	Cooking Gas	Diesel	Petrol	Commodity / Govenorate	Wheat Flour	Oil (Vegetable)	Onion	Red Beans	Sugar	Cooking Gas	Diesel	Petrol	Commodity / Govenorate	Wheat Flour	Oil (Vegetable)	Onion	Red Beans	Sugar	Cooking Gas	Diesel	Petrol
Abyan	AV	AV	AV	AV	AV	AV	WAD	SAV	Abyan	AV	AV	AV	AV	AV	AV	AV	AV	Abyan	AV	AV	AV	AV	AV	AV	WAD	WAD
Addaleh	AV	AV	AV	AV	AV	AV	WAD	WAD	Addaleh	AV	AV	AV	AV	AV	AV	WAD	WAD	Addaleh	AV	AV	AV	AV	AV	AV	WAD	WAD
Aden	AV	AV	AV	AV	AV	AV	WAD	WAD	Aden	AV	AV	AV	AV	AV	AV	AV	AV	Aden	AV	AV	AV	AV	AV	AV	WAD	WAD
Al Baidha	AV	AV	AV	AV	AV	SAV	SAV	SAV	Al Baidha	AV	AV	AV	AV	AV	SAV	SAV	SAV	Al Baidha	AV	AV	AV	AV	AV	WAD	SAV	SAV
Al Hodieda	AV	AV	AV	SAV	AV	SAV	SAV	SAV	Al Hodieda	AV	WAD	AV	SAV	WAD	SAV	SAV	SAV	Al Hodieda	WAD	WAD	AV	SAV	WAD	SAV	SAV	SAV
Al Jawf	AV	AV	AV	AV	AV	AV	AV	AV	Al Jawf	AV	AV	AV	AV	AV	AV	AV	AV	Al Jawf	AV	AV	AV	AV	AV	AV	WAD	WAD
Al Mahra	AV	AV	AV	AV	AV	AV	WAD	WAD	Al Mahra	AV	AV	AV	AV	AV	AV	AV	AV	Al Mahra	AV	AV	AV	AV	AV	AV	AV	AV
Al Mahweet	AV	AV	AV	AV	AV	SAV	SAV	SAV	Al Mahweet	AV	AV	AV	AV	AV	SAV	SAV	SAV	Al Mahweet	AV	AV	AV	AV	AV	SAV	SAV	SAV
Amran	AV	AV	AV	AV	AV	SAV	SAV	SAV	Amran	AV	AV	AV	AV	AV	SAV	SAV	SAV	Amran	AV	AV	AV	AV	AV	SAV	SAV	SAV
Dhamar	AV	AV	AV	AV	AV	SAV	SAV	SAV	Dhamar	AV	AV	AV	AV	AV	SAV	SAV	SAV	Dhamar	AV	AV	AV	AV	AV	SAV	SAV	SAV
Hadramout	AV	AV	AV	AV	AV	WAD	AV	AV	Hadramout	AV	AV	AV	AV	AV	AV	WAD	WAD	Hadramout	AV	AV	AV	AV	AV	AV	WAD	WAD
Hajja	AV	AV	AV	AV	AV	SAV	SAV	SAV	Hajja	AV	AV	AV	AV	AV	SAV	SAV	SAV	Hajja	AV	AV	AV	AV	AV	SAV	SAV	SAV
ІЬЬ	AV	AV	AV	AV	AV	SAV	SAV	SAV	ІЬЬ	AV	AV	AV	AV	AV	SAV	SAV	SAV	Ibb	AV	AV	AV	AV	AV	SAV	SAV	SAV
Laheg	AV	AV	AV	AV	AV	AV	WAD	WAD	Laheg	AV	AV	AV	AV	AV	AV	AV	AV	Laheg	AV	AV	AV	AV	AV	AV	WAD	WAD
Mareb	AV	AV	AV	AV	AV	AV	AV	AV	Mareb	AV	AV	AV	AV	AV	AV	AV	AV	Mareb	AV	AV	AV	AV	AV	AV	SAV	WAD
Rayma	AV	AV	AV	AV	AV	SAV	SAV	SAV	Rayma	AV	AV	AV	AV	AV	SAV	SAV	SAV	Rayma	AV	AV	AV	AV	AV	MNA	SAV	SAV
Sa'ada	AV	AV	AV	AV	AV	SAV	SAV	SAV	Sa'ada	AV	AV	AV	AV	AV	SAV	SAV	SAV	Sa'ada	AV	AV	AV	AV	AV	SAV	SAV	SAV
Sana'a	AV	AV	AV	AV	AV	SAV	SAV	SAV	Sana'a	AV	AV	AV	AV	AV	SAV	SAV	SAV	Sana'a	AV	AV	AV	AV	AV	SAV	SAV	SAV
Sana'a city	AV	AV	AV	AV	AV	SAV	SAV	SAV	Sana'a city	AV	AV	AV	AV	AV	SAV	SAV	SAV	Sana'a city	AV	AV	AV	AV	AV	SAV	SAV	SAV
Shabwa	AV	AV	AV	AV	AV	AV	WAD	WAD	Shabwa	AV	AV	AV	AV	AV	AV	AV	AV	Shabwa	AV	AV	AV	AV	AV	AV	SAV	SAV
Soqatra	AV	AV	AV	WAD	AV	SAV	WAD	WAD	Soqatra	SAV	AV	AV	AV	AV	SAV	WAD	WAD	Soqatra	SAV	AV	AV	SAV	AV	SAV	WAD	WAD
Taiz	AV	AV	AV	AV	AV	SAV	WAD	WAD	Taiz	AV	AV	AV	AV	AV	SAV	WAD	WAD	Taiz	AV	AV	AV	AV	AV	SAV	SAV	SAV
AV	Availal	ble							AV	Availa	ble							AV	Availabl	e						
WAD	Widely	Availa	ble						WAD	Widel	y Availa	ble						WAD	Widely	Availab	le					
SAV	Sparse	rly Ava	ilable						SAV	Sparse	erly Ava	ilable						SAV	Sparser	y Avail	able					

Mostly Not Available



Mostly Not Available

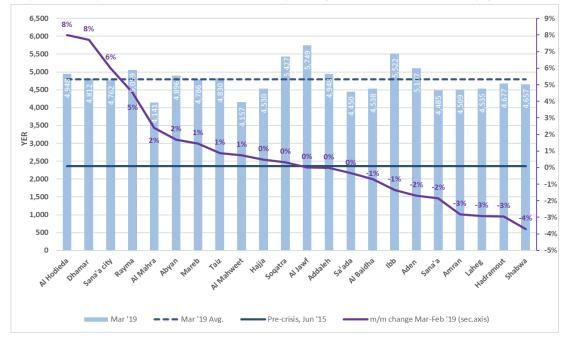
Not Available

RETAIL PRICES OF FOOD COMMODITIES AND MINIMUM FOOD BASKET

In March, the national average cost of the minimum food basket composed of wheat flour, oil, beans, and salt was YER 4,797. This is double compared to pre-crisis levels and one percent up from February 2019 (YER 4,766). The baskets in Al Jawf (YER 5,749), Ibb (YER 5,522) and Soqatra (YER 5,427) were significantly above the average, which is partly related to the remoteness.

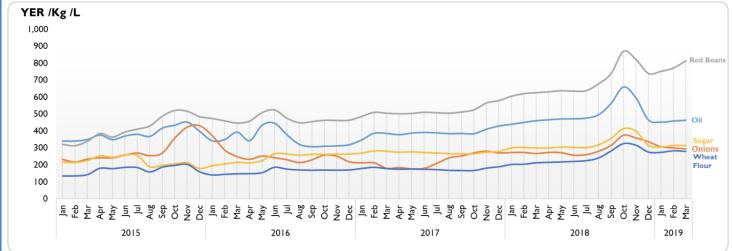
In four governorates, the basket costs rose significantly from last month; these are Al Hodiedah and Dhamar with an increase of 8 percent for each and mainly due to an increase in hostilities; in Sana'a city and Rayma the increase was 6 and 5 percent respectively. In the four governorates of Amran, Laheg, Hadramout and Shabwa, the cost reduced by 3 to 4 percent.

Figure 3: Cost of minimum food basket (in YER) and monthly change (in %) in March 2019, by governorate



Breaking the above costs down into the commodities wheat flour, beans, vegetable oil, sugar and onions, the national monthly average retail prices were rather stable. Monthly changes ranged from -1 to +1 percent, except for red beans. The prices for beans increased by five percent in March and cost YER 848 per kg on average in the last week. Regarding governorate-specific prices, in Abyan, enumerators reported a significant increase in wheat prices by 30 percent in the last week of March, which was not yet reflected in the prices of wheat flour. However, Ibb and Shabwa have seen drastic a reduction in wheat flour prices. They spiked in Ibb in the first week of March around YER 400/kg and subsequently fell to YER 300/kg during the last week; in Shabwa wheat flour prices dropped by 17 percent during the last week of March. Since the beginning of the crisis, the prices of the basic food items increased between 36-165 percent, i.e. red beans (165%), wheat flour (105%), sugar (45%), and vegetable oil (36%).

Figure 4: Price trend analysis of key food commodities since pre-crisis period to now (YER)



PRICES OF FUEL

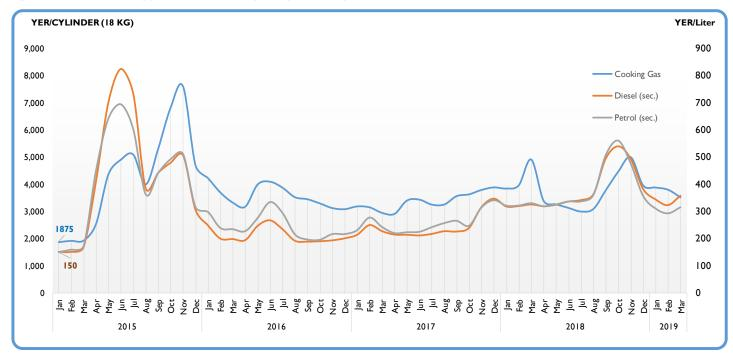
From WFP's monitoring of prices for diesel, petrol and cooking gas, two phenomena are striking: i) On average, energy prices for all three commodities are significantly higher in the north than in the south; the differences range between 13 percent for petrol and 37 percent for diesel; ii) While national average prices relaxed for cooking gas by -8 percent compared to February, diesel and petrol prices are up by 9 and 6 percent, respectively.

The **cooking gas** crisis in the north continued as illustrated by large price differentials between governorates and significant weekly price volatility. For example, in Sa'ada prices jumped from YER 5,000 to YER 8,000/18kg cylinder during the last week. While in Hajja, prices reportedly fluctuated between YER 2,500 and YER 5,000. Reasons for the price fluctuation are seasonal and increased demand from the gas company and reduced quotas of governorates in March 2019. In the IRG controlled southern region, the average price was YER 3,085 per 18kg cylinder, while in the de-facto authority controlled north, the March average price was significantly higher at YER 3,967.

The **diesel** price in the north was YER 405/liter while it was YER 355 in the south. During March, most governorates saw a significant price increase, particularly in the north. Al Hudaydah experienced a price jump from YER 350 to YER 430 which clearly indicates supply issues because of the heightened tensions in the city. Also in the South, the steep jump in prices in Abyan (from YER 285/liter to YER 375) or Al Mahra (YER 350/liter up from YER 275) underline the current issues in the energy supply. The national average price for diesel in March was YER 355/liter which is countering the improvements in the value of the local currency.

For **petrol**, the picture looks very similar to the situation for diesel. YER 356/liter in the northern governorates compare to YER 264/liter in the southern governorates, with significant price increases during March for many districts. This applies, for example, to Abyan (YER 375/liter in week 4 and up from YER 275 at the end of February) or Rayma (YER 430/liter up from YER 375 during the same reference period).

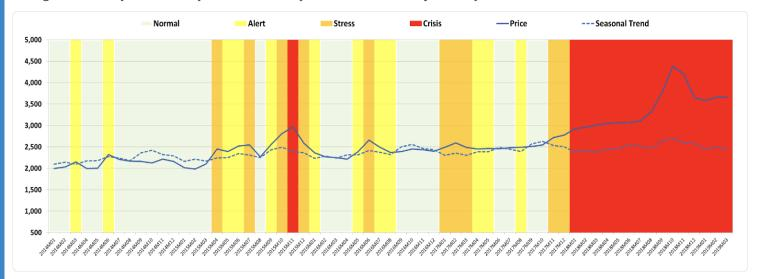




ALERT FOR PRICE SPIKES (ALPS)

The Alert for Price Spikes (ALPS) indicator was developed for each of the basic food commodities in Yemen and compares historical market data with the monthly national averages from January 2011 to now. The results of the ALPS analysis reflect the changes in the price and availability of essential food commodities as well as the cost of the minimum food basket. The analysis for the month of March 2019 shows that the ALPS indicators for all the basic food commodities (wheat flour, vegetable oil, red beans, and sugar) continued to be in *crisis* levels since the beginning of the year. Due to months of cumulative impact of the worsening market situation, the ALPS indicator for the monthly cost of minimum food basket has remained at *crisis* levels for 14 months since January 2018 (Figure 6). More commodity-specific ALPS for Yemen markets are available on <u>VAM's economic exlorer</u>.

Figure 6: ALPS for the cost of minimum basic food basket – monthly trends from 2011 to March 2019



MARKET DATA COLLECTION METHODOLOGY

WFP collects market information remotely on a weekly basis from all 22 governorates of Yemen through key informants located at capitals of all governorates as well as from partners operating throughout Yemen. Map 1 shows the locations of markets where we collect information from. Data are cleaned and consolidated mostly into monthly averages for the Yemen Monthly Watch Report. Food and fuel prices are analyzed against previous periods, including key baselines, such as the pre-crisis values of February 2015.

Field monitors and key informants collect also information about the availability. The classification of availability is based on monthly averages. A commodity is classified as Available when it is found available at every visit in all markets of a specific governorate; Widely Available when for only one visit the availability is not full; Sparsely Available



Map 1: Locations of markets monitored by WFP

when in at least half of the visits, the commodity is recorded as rare in the market; a commodity is Mostly Not Available when it was found only in rare cases in a governorate during the reporting month; finally a commodity is classified as Not Available when it is not found in any market of a governorate at any time.

The minimum food basket monitored by WFP contains five main food commodities: wheat flour, sugar, red beans, vegetable oil and salt. The quantities are adjusted against the survival caloric intake needs.

The Alert for Price Spikes (ALPS) is a WFP- Developed indicator calculated as follows:

ALPS =(Price_{it} – Season_{it})/ σ_{ϵ} . It is computed for each month (t) by dividing the difference between the observed and estimated seasonal price (automatically derived from historical data and constantly updated) of a specific commodity (i) by the standard deviation of the error term (σ_{ϵ}). The results of the analysis are presented in the form of charts using four categories based on the ALPS thresholds describing the market situation either as normal, alert, stress, or crisis.

Situation on a given market	ALPS thresholds
Normal	ALPS < 0.25
Alert	0.25 ≤ ALPS < 1
Stress	1 ≤ ALPS < 2
Crisis	ALPS ≥ 2

Annex 1: Average retail prices of basic commodities by governorate – March 2019 and previous months

n	nonths	;																				
	Sovernorate	Commodity	Current	Р	revi	ous P	eriod		Direction	n of Chang	ge	Governorate	Commodity	Current	F	Previo	us P	eriod		Direction	n of Chan	ge
_	sovernorace		Month	\vdash			Pre-Crisis	` ′	` '	(+/-10%)	(+/-10%)	Governorace		Month		3 M			(+/- 5%)	(+/-10%)	(+/-10%)	(+/-10%)
		Cooking Gas Diesel	2500 308	2500	2500 320	2500 444	1925	-	-	-	<u>ዋ</u>		Cooking Gas Diesel	3250 405	369	8000 460	513	1925 150	-	÷	÷	P P
	_	Oil (Vegetable) Onion	425 313	421 400	506 425	600 375	341 217	-	-	-	4	-	Oil (Vegetable) Onion	488 200	468 200	481 275	575 300	341 217	-	-	÷	4
	Abyan	Petrol	308	275	323	575	158	4	-	- 0	Ф Ф	Hajja	Petrol	355	319	415	586	158	÷	ψ	÷	P
	₹	Red Beans Sugar	950 285	938 268	800 288	800 355	313 214	-	P	ф Ф	Ф Ф	_	Red Beans Sugar	700 300	700 300	638 300	638 360	313 214	-	-	÷	Ф Ф
		Wheat Flour	278	273	268	300	137	-	-	-	4		Wheat Flour	270	270	270	280	137	-	-	-	÷
_		Food Basket	4926	4857	4708	5172	2383	-	-	-	ф		Food Basket	4544	4523	4459	4690	2383	-			P
		Cooking Gas	2500	2500		-	1925	-	-	-	÷		Cooking Gas	3000 375	3000 375	3500	3000 506	1925	-	÷	-	•
		Oil (Vegetable)	370 430	306 431	325 400	450 535	150 341	<u>+</u>	₽	- 0	Ф Ф		Oil (Vegetable)	468	450	460 459	585	150 341	-	-	÷	P P
	leh	Onion	300	300	375	225	217	-	4	· P	P	٩	Onion	200	200	275	250	217	-		9	-
	Addaleh	Petrol Red Beans	300 800	275 800	321 800	475 938	158 313	-	-	- 0	Ф Ф	월	Petrol Red Beans	325 900	900	415 825	700	158 313		-	4	Ф Ф
	4	Sugar	350	350	300	400	214	-	ቀ	÷	· P		Sugar Wheat Flour	313 338	350 345	338	350 263	214 137	÷	-	ψ	· P
		Wheat Flour Food Basket	300 4980	300 4981	300 4941	300 5294	137 2383	-	0	-	ф Ф		Food Basket	5536	-	5172			-	0	ф ф	•
			4000				1005						Cooking Gas	3500	3500	3500	3500	1925	_	_	-	
		Cooking Gas Diesel	4000 375	318	325	451	1925	中中	P P	Ф Ф	Ф Ф		Diesel	363	310	328	463	150	Ŷ	Ŷ	÷	P
		Oil (Vegetable) Onion	419 263	400 225	409	538 313	341 217	-	-	-	· P	50	Oil (Vegetable) Onion	423 275	416 263	391 450	558 300	341 217	-	÷	÷	P
	Aden	Petrol	283	-	300 280	395	158	<u>•</u>	-	- 0	Ф Ф	Laheg	Petrol	301	275	296	498	158	-	-	÷	÷
	⋖	Red Beans Sugar	1000 300	300	800 283	800 338	313 214	-	P	Ф Ф	<u>ዋ</u>	_	Red Beans Sugar	900 300	850 300	300	900 388	313 214	-	№	÷	P
		Wheat Flour	290	-	265	275	137	-	-	-	4		Wheat Flour	250	270	300	300	137	_		9	÷
_		Food Basket	5123	5205	4558	4823	2383	-	P	-	÷		Food Basket	4557	1092	4942	32/1	2383		0	÷	P
		Cooking Gas	5425			3250	1925	-	-	ф	4		Cooking Gas	1750	1750	2063		1925	_	÷	9	-
		Diesel Oil (Vegetable)	413 458	374 454	454 500	663	150 341	₽	-		Ф Ф		Oil (Vegetable)	181 464	450	413	419 594	150 341		-	9	•
	AI Baidha	Onion	325	325	338	313	217	-	-	-	÷	Mareb	Onion Petrol	375 175	425 175	325 238	325 313	217 158	÷	4	4	÷
	Ba	Petrol Red Beans	355 713	321 625	415 750	575 700	158 313	中中	-	-	P P	\mathbf{z}	Red Beans	650	613	625	800	313	-	-	÷	P
	¥	Sugar	295	-	254	350	214	-	ŵ	ψ	4		Sugar Wheat Flour	380 300	380	380	333 275	214 137	0 0	0	•	· P
		Wheat Flour Food Basket	273 4573	288 4605	270 4632	290 4919	137 2383	-	-	-	P P		Food Basket	4822	_	4764			-	-	-	4
		Cooking Gas	3150	2025	47E0	6088	1925	-III-	+		^		Cooking Gas	6250	6000	2000	5700	1925	-	•		÷
		Diesel	410		401	663	150	4	-	- 4	<u>ቀ</u>		Diesel	448	400	525	625	150	Ŷ	ψ	÷	4
	eda	Oil (Vegetable) Onion	456 275	480 275	440 275	625 300	341 217	0	0	-	Ф Ф	g	Oil (Vegetable) Onion	543 313	544 350	531 388	400	341 217	÷	-	÷	P P
	Al Hodieda	Petrol	355	-	409	606	158	-	-	-	4	Rayma	Petrol	415	375	500	669	158	÷	÷	÷	÷
	Ξ	Red Beans Sugar	1100 265		825 295	800 335	313 214	<u>+</u>	÷	· P·	<u>ቀ</u>	~	Red Beans Sugar	950 300	300	600 300	700 400	313 214	•	P	÷	P
	4	Wheat Flour	260	250	273	335	137	-	-	4	•		Wheat Flour	280	280	_	283	137	-	*	-	ŵ
-		Food Basket	4973	4607	4708	5555	2383	-	-	Ф	中		Food Basket	5082	4875	4260	4876	2383		中	0	Ф
		Cooking Gas	2000	-		2200	1925	-	-	-	-		Cooking Gas	5850	_	7125	_	1925	÷	ψ	Ф	· ·
		Oil (Vegetable)	180 550		550	268 599	150 341	-	-	-	<u>ዋ</u>		Oil (Vegetable)	408 425	380 444	420 550	513	150 341	-		÷	P
	¥	Onion	213	200	200	175	217	-	-	· P		Sa'ada	Onion	425 355	313		300 563	217 158	÷	4	4	4
	Al Jawf	Petrol Red Beans	180 500	500	500	750	158 313	-	-		P P	Sa's	Petrol Red Beans	550	550	424 600	750	313		-	÷	P
		Sugar	400	400	400	375	214	-	-	-	4		Sugar Wheat Flour	350 288	338 288	400 300	345 270	214 137	-		-	· P
		Wheat Flour Food Basket	400 5755	400 5753	400 5753	305 5131	137 2383	-	-	r r	<u>ዋ</u>		Food Basket	4501	_	4835		2383	-	-	-	4
		Cashina Cas	2500	2500	2500	2075	1925				•		Cooking Gas	3200	6000	3000	3250	1925	÷	-	-	•
		Cooking Gas Diesel	313	275	281	390	150	牵	Φ	4	Ф Ф		Diesel	413	375	465	650	150	÷	÷	÷	÷
	<u>ra</u>	Oil (Vegetable) Onion	391 313	350 413	350 438	484 375	341 217	4	Ф Ф	- U	P	_e	Oil (Vegetable) Onion	479 263	300	435 300	588 263	341 217	÷	÷	-	P
	Al Mahra	Petrol	325	285	301	390	158	4	-	ψ	4	Sana'	Petrol	355	325	421	625	158	-	÷	÷	ŵ
	¥	Red Beans Sugar	1000 250	250	900 263	800 325	313 214	-	•	Ф Ф	Ф Ф	O)	Red Beans Sugar	825 300	775 300	800 295	775 350	313 214		-	- U	Ф Ф
		Wheat Flour	205	200	250	305	137	-	-	Ф	ŵ		Wheat Flour Food Basket	250 4508	263	288 483 I	275	137 2383			0 0	•
		Food Basket	4173	4090	4491	5092	2383	-	-	÷	· ·											0
		Cooking Gas Diesel	3200 418	3200 395	3450 461	3275 656	1925 150		-	-	P P		Cooking Gas Diesel	3200 394	3100 375	3000 438	5050 594	1925 150	0 0	0 0	÷	ę.
	j	Oil (Vegetable)	450	444	488	544	341	-	-	- 4	P P	ξ	Oil (Vegetable)	471	461	431	544	341	-	-	÷	÷
	hwe	Onion Petrol	300 355	300	300 425	400 513	217 158	-	-	4	φ φ	-a	Onion Petrol	325 355	313	338 399	288 600	217 158	-	□	ф Ф	· •
	Al Mahweet	Red Beans	600	600	600	600	313	-	-	-	4	Sana'a city	Red Beans	800	713	775	813	313	4	-	-	÷
	\blacksquare	Sugar Wheat Flour	300 253	300 250	300 253	350 275	137	-	-	-	Ф Ф	0,	Sugar Wheat Flour	300 280	300 268	290 250	350 275	137	-	•	9	P P
		Food Basket	4188	4155		-	2383	-	-	-	•		Food Basket	4795	4523	4393	4848	2383	_		0	÷
		Cooking Gas	3000	3375	4375	5000	1925	-	ψ	ψ	· P		Cooking Gas	2375		2250		1925	-	-	-	•
		Diesel Oil (Vegetable)	405 506	330 500	455 534	535 550	150 341	4	-	9	4		Oil (Vegetable)	345 434	300 443	306 463	434 563	150 341	4	P	÷	P.
	an an	Onion	338	325	275	400	217	-	P	Ф	P	Wa	Onion	275	300	400	263	217		÷	-	÷
	Amran	Petrol Red Beans	355 575		405 550	575 775	158 313		-		P P	Shabwa	Petrol Red Beans	308 775	265 700	356 713	466 725	158 313		#	8	· •
	4	Sugar	313	323	273	360	214	-	P	- 0	P	V)	Sugar	325	350	368	350	214	-	÷	-	÷
		Wheat Flour Food Basket	283 4543	305 4672	263 4299	290 4981	137 2383	-	-	-	Ф Ф		Wheat Flour Food Basket	275 4667	300 4850	280 4695	300 5007	137 2383	-	-	-	P
		Cooking Gas Diesel	3300 426	4225 375	### 468	5200 556	1925	4	-	- 0	<u>ቀ</u>		Cooking Gas Diesel	7750 314	7250 315	7000 345	6250 230	1925 150	-	•	P P	÷
	⊑	Oil (Vegetable)	474	465	466	553	341	-	-	4	P	ia.	Oil (Vegetable) Onion	600 500	550 500	575	600 550	341 217	-	-	-	÷
	Dhamar	Onion Petrol	288 363	275 325	325 424	313 656	158	•	- 0	•	Ф Ф	Soqatra	Onion Petrol	200	225	225	230	158	÷	+	÷	P P
	占	Red Beans	913 300	825	725	850 350	313 214	P	P	-	Ŧ	Š	Red Beans Sugar	1000 370	1000		0 335	313 214	-	-	-	· P
		Sugar Wheat Flour	300 270	250	275 245	350 293	137	-	•	-	<u>ዋ</u>		Wheat Flour	295	300	300	200	137	n	-	· P	ф Ф
		Food Basket	4845	4495			2383	-	÷	-	P		Food Basket	5427	5409	5481	2975	2383	-	-	· P	•
		Cooking Gas	2213	2050			1925	-	-	-	4		Cooking Gas	4950		3500			÷	•	-	•
	=	Diesel Oil (Vegetable)	280 440	-	265 434	439 516	150 341	-	-	- 0	Ф Ф		Oil (Vegetable)	404 440	350 475	400 438	563 544	150 341	A	0 0	÷	· · · · · · · · · · · · · · · · · · ·
	mor	Onion	214	206	288	269	217	-	4	Ф	-	.2	Onion	263	300	350	288	217	÷	4	-	P
	Hadramout	Petrol Red Beans	285 828	265 821	309 838	488 738	158 313	-	-	中	Ф Ф	Taiz	Petrol Red Beans	358 863	320 800	388 700	531 888	158 313	•	•	÷	Ф Ф
	프	Sugar	313	306	306	368	214	-	-	Ф	ŵ		Sugar	313	343	300	375	214	-	-	ψ	÷
		Wheat Flour Food Basket	270 4682	285 4823	250 4484	273 4688	137 2383	-	-	-	<u>ዋ</u>		Wheat Flour Food Basket	280 4846	280 4810	238 4164	290 5125	137 2383	-	中中	-	P
				_		_									_	_						

	UA 2.	AVEI	aye	1616	ין יוי	1062	by co	אווווונ	Juity	during	g iviai c	11 2013	anc	Pic	VIO	us II	iOiiti	13			
		Current		Previo	us Period			Direction					Current		Previou	us Period			Direction		
Commodity	Governorate	Month	I M	3 M	6 M	Pre-Crisis	(+/- 5%)	(+/-10%) 3 M	(+/-10%) 6 M	(+/-10%) Pre-Crisis	Commodity	Governorate	Month	I M	3 M	6 M	Pre-Crisis	(+/- 5%) I M	(+/-10%) 3 M	(+/-10%) 6 M	(+/-10%) Pre-Crisis
	Abyan	425	421	506	600	341	-	#	#	n n		Abyan	950	938	800	800	313	-	n n	•	n n
	Addaleh	430	431	400	535	341	-	-	- U	•		Addaleh	800	800	800	938	313	0	-	ě	•
	Aden Al Baidha	419 458	400 454	409 500	538	341 341	-		- U	命		Aden Al Baidha	1000 713	1000 625	800 750	800 700	313 313	•	•	•	₽
	Al Hodieda	456	480	440	625	341	-		-	T P		Al Hodieda	1100	900	825	800	313	T T	÷	P	•
	Al Jawf	550	550	550	599	341	-	-	-	•		Al Jawf	500	500	500	750	313	0	-	÷	•
	Al Mahra Al Mahweet	391 450	350 444	350 488	484 544	341 341	•	•	- U	n n		Al Mahra Al Mahweet	1000 600	1000 600	900 600	800 600	313 313	0	•	P	P
Oil (Vegetable)	Amran	506	500	534	550	341	-	-		- T	L V	Amran	575	500	550	775	313	·	-	ě	•
tak	Dhamar	474	465	466	553	341	-	0	÷	Ŷ	Red Beans	Dhamar	913	825	725	850	313	Ŷ	Ŷ	0	•
980	Hadramout Hajja	440 488	432 468	434 481	516 575	341 341	0	0 0	4		Be	Hadramout Hajja	828 700	821 700	838 638	738 638	313 313	0 0	0	<u>•</u>	⊕
ڪّ	Ibb	468	450	459	585	341	-	-	•	n n	eq	Ibb	900	900	825	700	313	- 0		P	•
ō	Laheg	423	416	391	558	341	-	-	-	•	~	Laheg	900	850	800	900	313	Ŷ	P	-	•
	Mareb Rayma	464 543	450 544	449 531	594 614	341 341	-	0	- U	n n		Mareb Rayma	650 950	613 800	625 600	800 700	313 313	P P	•	4	P
	Sa'ada	425	444	550	513	341	-	ě	- U	•		Sa'ada	550	550	600	750	313	- T	-	4	T ↑
	Sana'a	479	500	435	588	341	-	Ŷ	•	•		Sana'a	825	775	800	775	313	P	0	0	•
	Sana'a city Shabwa	471 434	461 443	431 463	544 563	341 341	-					Sana'a city Shabwa	800 775	713 700	775 713	813 725	313 313	P P	0	0 0	₽
	Soqatra	600	550	575	600	341	÷	0	0	•		Soqatra	1000	1000	1000	0	313	-	-		•
	Taiz	440	475	438	544	341	4		÷	f		Taiz	863	800	700	888	313	Ŷ	P	-	P
		Current		Previo	us Period			Direction					Current		Previou	us Period			Direction		
Commodity	Governorate	Month	I M	3 M	6 M	Pre-Crisis	(+/- 5%)	(+/-10%)	(+/-10%)	(+/-10%)	Commodity	Governorate	Month	I M	3 M	6 M	Pre-Crisis	(+/- 5%)	(+/-10%)	(+/-10%)	(+/-10%)
	Abyan	308	285	320	444	150	I M	3 M	6 M	Pre-Crisis		Abyan	308	275	323	575	158	I M	3 M	6 M	Pre-Crisis
	Addaleh	370	306	325	450	150	÷ ·	P	•	•		Addaleh	300	275	321	475	158	P	-	ě	•
	Aden	375	318	325	451	150	n n	Ŷ	-	•		Aden	283	289	280	395	158		-	-	•
	Al Baidha Al Hodieda	413 410	374 315	454 401	663	150 150	P P	0	÷	n n		Al Baidha Al Hodieda	355 355	321 325	415 409	575 606	158 158	P P	4	- U	ф ф
	Al Jawf	180	180	210	268	150	-	•	÷	•		Al Jawf	180	180	210	268	158	0	-	- U	•
	Al Mahra Al Mahweet	313	275 395	281	390 656	150 150	n n	•	4	•		Al Mahra Al Mahweet	325 355	285 330	301 425	390 513	158 158	P P	-	ě	⊕
	Al Manweet Amran	418 405	395	461 455	535	150	P P	•	- U	中		Amran	355	335	405	575	158	T P	4	9	₩ ₩
<u>a</u>	Dhamar	426	375	468	556	150	Ŷ	0	÷	•	<u>-</u>	Dhamar	363	325	424	656	158	P	•		•
Diesel	Hadramout Hajja	280 405	260 369	265 460	439 513	150 150	P P	-	9	命	Petrol	Hadramout Hajja	285 355	265 319	309 415	488 586	158 158	P P	•	÷	φ φ
	Ibb	375	375	460	506	150	- T	4	9	⊕ ⊕	۵	Ibb	325	325	415	620	158	-	· ·	- U	•
	Laheg	363	310	328	463	150	Ŷ	Ŷ	•	•		Laheg Mareb	301	275	296 238	498 313	158 158	•	-	-	•
	Mareb Rayma	181 448	200 400	413 525	419 625	150 150	4	9	9	- 中		Rayma	175 415	175 375	500	669	158	P	- U	9	⊕
	Sa'ada	408	380	420	444	150	P			•		Sa'ada	355	330	424	563	158	Ŷ	4	÷	•
	Sana'a	413	375	465	650	150	· ·	4		•		Sana'a Sana'a city	355 355	325 325	421 399	625 600	158 158	r r	4	9	₽
	Sana'a city Shabwa	394 345	375 300	438 306	594 434	150 150	•	•	- U	n n		Shabwa	308	265	356	466	158	n n	ų.	ě	•
	Soqatra	314	315	345	230	150	-	-	P	•		Soqatra	200	225	225	230	158	•	÷	·	•
	Taiz	404	350	400	563	150	÷	0	÷	f		Taiz	358	320	388	531	158	fr	-	÷	P
C		Current		Previo	us Period			Direction			C	C	Current		Previou	us Period		414 ==40	Direction		444.000
Commodity	Governorate	Month	I M	3 M	6 M	Pre-Crisis	(+/- 5%)	(+/-10%) 3 M	(+/-10%) 6 M	(+/-10%) Pre-Crisis	Commodity	Governorate	Month	I M	3 M	6 M	Pre-Crisis	(+/- 5%) I M	(+/-10%) 3 M	(+/-10%) 6 M	(+/-10%) Pre-Crisis
							I M	3 M	0 M	Pre-Crisis								1 19	2 14	0 11	Pre-Crisis
	Abvan	313	400	425	375	217	slle	slie	alle	<u>@</u>		Abyan	2500	2500	2500	2500	1925				
	Abyan Addaleh	313 300	400 300	425 375	375 225	217 217	⊎ □	4	4	P P		Abyan Addaleh	2500 2500	2500 2500	2500 2275	2500 2675	1925 1925	0 0	0	0 0	P
	Addaleh Aden	300 263	300 225	375 300	225 313	217 217	- P	4	4	P		Addaleh Aden	2500 4000	2500 2500	2275 2875	2675 3000	1925 1925	•	- P	•	P
	Addaleh Aden Al Baidha	300 263 325	300 225 325	375 300 338	225 313 313	217 217 217	•	₩	0	•		Addaleh Aden Al Baidha	2500 4000 5425	2500 2500 5500	2275 2875 5325	2675 3000 3250	1925 1925 1925			-	•
	Addaleh Aden	300 263	300 225	375 300	225 313	217 217	•	4	> 0 0	P		Addaleh Aden	2500 4000	2500 2500	2275 2875	2675 3000	1925 1925	•	- P	•	P
	Addaleh Aden Al Baidha Al Hodieda Al Jawf Al Mahra	300 263 325 275 213 313	300 225 325 275 200 413	375 300 338 275 200 438	225 313 313 300 175 375	217 217 217 217 217 217 217	•	•	**************************************	**************************************		Addaleh Aden Al Baidha Al Hodieda Al Jawf Al Mahra	2500 4000 5425 3150 2000 2500	2500 2500 5500 3925 2000 2500	2275 2875 5325 6750 2050 2500	2675 3000 3250 6088 2200 2875	1925 1925 1925 1925 1925 1925	-	₽ •		• • • • • • • • • • • • • • • • • • •
	Addaleh Aden Al Baidha Al Hodieda Al Jawf Al Mahra Al Mahweet	300 263 325 275 213 313 300	300 225 325 275 200 413 300	375 300 338 275 200 438 300	225 313 313 300 175 375 400	217 217 217 217 217 217 217 217	• • • • • • • • • • • • • • • • • • •	•	**************************************	**************************************	V	Addaleh Aden Al Baidha Al Hodieda Al Jawf Al Mahra Al Mahweet	2500 4000 5425 3150 2000 2500 3200	2500 2500 5500 3925 2000 2500 3200	2275 2875 5325 6750 2050 2500 3450	2675 3000 3250 6088 2200 2875 3275	1925 1925 1925 1925 1925 1925 1925 1925	•	*	*	• • • • • • • • • • • • • • • • • • •
	Addaleh Aden Al Baidha Al Hodieda Al Jawf Al Mahra Al Mahweet Amran	300 263 325 275 213 313 300 338	300 225 325 275 200 413 300 325	375 300 338 275 200 438 300 275	225 313 313 300 175 375 400 400	217 217 217 217 217 217 217 217 217	•	•	**************************************	**************************************	Gas	Addaleh Aden Al Baidha Al Hodieda Al Jawf Al Mahra Al Mahweet Amran	2500 4000 5425 3150 2000 2500 3200 3000	2500 2500 5500 3925 2000 2500 3200 3375	2275 2875 5325 6750 2050 2500 3450 4375	2675 3000 3250 6088 2200 2875 3275 5000	1925 1925 1925 1925 1925 1925 1925 1925	•	•	÷	• • • • • • • • • • • • • • • • • • •
ion	Addaleh Aden Al Baidha Al Hodieda Al Jawf Al Mahra Al Mahweet	300 263 325 275 213 313 300	300 225 325 275 200 413 300	375 300 338 275 200 438 300	225 313 313 300 175 375 400	217 217 217 217 217 217 217 217	• • • • • • • • • • • • • • • • • • •	•	**************************************	**************************************	ng Gas	Addaleh Aden Al Baidha Al Hodieda Al Jawf Al Mahra Al Mahweet	2500 4000 5425 3150 2000 2500 3200	2500 2500 5500 3925 2000 2500 3200	2275 2875 5325 6750 2050 2500 3450	2675 3000 3250 6088 2200 2875 3275	1925 1925 1925 1925 1925 1925 1925 1925	•	*	*	• • • • • • • • • • • • • • • • • • •
Onion	Addaleh Aden Al Baidha Al Hodieda Al Jawf Al Mahra Al Mahweet Amran Dhamar Hadramout Haija	300 263 325 275 213 313 300 338 288 214	300 225 325 275 200 413 300 325 275 206	375 300 338 275 200 438 300 275 325 288 275	225 313 313 300 175 375 400 400 313 269 300	217 217 217 217 217 217 217 217 217 217	•	**************************************	**************************************	*** *** *** *** *** *** *** *** *** *** *** *** ** *** *	oking Gas	Addaleh Aden Al Baidha Al Hodieda Al Jawf Al Mahra Al Mahweet Amran Dhamar Hadramout Hajja	2500 4000 5425 3150 2000 2500 3200 3000 3300 2213 3250	2500 2500 5500 3925 2000 2500 3200 3375 4225 2050 5875	2275 2875 5325 6750 2050 2500 3450 4375 10000 2063 8000	2675 3000 3250 6088 2200 2875 3275 5000 5200 2025 6500	1925 1925 1925 1925 1925 1925 1925 1925	*	* * * * * * * * * * * * * * * * * * *	**************************************	
Onion	Addaleh Aden Al Baidha Al Hodieda Al Jawf Al Mahra Al Mahweet Amran Dhamar Hadramout Haija Ibb	300 263 325 275 213 313 300 338 288 214 200	300 225 325 275 200 413 300 325 275 206 200	375 300 338 275 200 438 300 275 325 288 275 275	225 313 313 300 175 375 400 400 313 269 300 250	217 217 217 217 217 217 217 217 217 217	•	**************************************	**************************************	• • • • • • • • • • • • • • • • • • •	Cooking Gas	Addaleh Aden Al Baidha Al Hodieda Al Jawf Al Mahra Al Mahweet Amran Dhamar Hadramout Hajja	2500 4000 5425 3150 2000 2500 3200 3300 2213 3250 3000	2500 2500 5500 3925 2000 2500 3200 3375 4225 2050 5875 3000	2275 2875 5325 6750 2050 2500 3450 4375 10000 2063 8000 3500	2675 3000 3250 6088 2200 2875 3275 5000 5200 2025 6500 3000	1925 1925 1925 1925 1925 1925 1925 1925	**************************************	•	÷	
Onion	Addaleh Aden Al Baidha Al Hodieda Al Jawf Al Mahra Al Mahweet Amran Dhamar Hadramout Haija	300 263 325 275 213 313 300 338 288 214	300 225 325 275 200 413 300 325 275 206	375 300 338 275 200 438 300 275 325 288 275	225 313 313 300 175 375 400 400 313 269 300	217 217 217 217 217 217 217 217 217 217	•	**************************************	**************************************	*** *** *** *** *** *** *** *** *** *** *** *** ** *** *	Cooking Gas	Addaleh Aden Al Baidha Al Hodieda Al Jawf Al Mahra Al Mahweet Amran Dhamar Hadramout Hajja	2500 4000 5425 3150 2000 2500 3200 3000 3300 2213 3250	2500 2500 5500 3925 2000 2500 3200 3375 4225 2050 5875	2275 2875 5325 6750 2050 2500 3450 4375 10000 2063 8000	2675 3000 3250 6088 2200 2875 3275 5000 5200 2025 6500	1925 1925 1925 1925 1925 1925 1925 1925	•	**************************************	* * * * * * * * * * * * * * * * * * *	
Onion	Addaleh Aden Al Baidha Al Hodieda Al Jawf Al Mahra Al Mahweet Amran Dhamar Hadramout Hajja libb Mareb Rayma	300 263 325 275 213 313 300 338 288 214 200 200 275 375 313	300 225 325 275 200 413 300 325 275 206 200 263 425 350	375 300 338 275 200 438 300 275 325 288 275 275 450 325 388	225 313 313 300 175 375 400 400 313 269 300 250 300 325 400	217 217 217 217 217 217 217 217 217 217	•	* * * * * * * * * * * * * * * * * * *	* * * * * * * * * * * * * * * * * * *	• • • • • • • • • • • • • • • • • • •	Cooking Gas	Addaleh Aden Al Baidha Al Hodieda Al Jawf Al Mahra Al Mahweet Amran Dhamar Hadramout Hajja libb Laheg Mareb Rayma	2500 4000 5425 3150 2000 2500 3200 3000 3300 2213 3250 3000 3500 1750 6250	2500 2500 5500 3925 2000 2500 3200 3375 4225 2050 5875 3000 3500 1750 6000	2275 2875 5325 6750 2050 2500 3450 4375 10000 2063 8000 3500 2063 2000	2675 3000 3250 6088 2200 2875 3275 5000 5200 2025 6500 3000 3500 2063 5700	1925 1925 1925 1925 1925 1925 1925 1925	**************************************	•		
Onion	Addaleh Aden Al Baidha Al Hodieda Al Jawf Al Mahra Al Mahreet Amran Dhamar Hadramout Haija libb Laheg Mareb Rayma Sa'ada	300 263 325 275 213 313 300 338 288 214 200 200 207 375 313 425	300 225 325 275 200 413 300 325 275 206 200 263 425 350 313	375 300 338 275 200 438 300 275 325 288 275 275 450 325 388 275	225 313 313 300 175 375 400 400 313 269 300 250 300 325 400 300	217 217 217 217 217 217 217 217 217 217		\$ \$ \$ \$ \$ \$ \$ \$ \$ \$ \$ \$ \$ \$ \$ \$ \$ \$ \$		• • • • • • • • • • • • • • • • • • •	Cooking Gas	Addaleh Aden Al Baidha Al Hodieda Al Jawf Al Mahra Al Mahweet Amran Dhamar Hadramout Hajja libb Laheg Mareb Rayma Sa'ada	2500 4000 5425 3150 2000 2500 3200 3000 3300 2213 3250 3000 3500 1750 6250 5850	2500 2500 5500 3925 2000 2500 3200 3375 4225 2050 5875 3000 3500 1750 6000 6625	2275 2875 5325 6750 2050 2500 3450 4375 10000 2063 8000 3500 2063 2000 7125	2675 3000 3250 6088 2200 2875 3275 5000 5200 2025 6500 3000 3500 2063 5700 4875	1925 1925 1925 1925 1925 1925 1925 1925	**************************************	• • • • • • • • • • • • • • • • • • •	**************************************	• • • • • • • • • • • • • • • • • • •
Onion	Addaleh Aden Al Baidha Al Hodieda Al Jawf Al Mahra Al Mahweet Amran Dhamar Hadramout Hajja libb Mareb Rayma	300 263 325 275 213 313 300 338 288 214 200 200 275 375 313 425 263 325	300 225 325 275 200 413 300 325 275 206 200 263 425 350 313 300 313	375 300 338 275 200 438 300 275 325 288 275 275 450 325 388 275 300 338	225 313 313 300 175 375 400 400 313 269 300 250 300 325 400	217 217 217 217 217 217 217 217 217 217	•	* * * * * * * * * * * * * * * * * * *	* * * * * * * * * * * * * * * * * * *	• • • • • • • • • • • • • • • • • • •	Cooking Gas	Addaleh Aden Al Baidha Al Hodieda Al Jawf Al Mahra Al Mahweet Amran Dhamar Hadramout Hajja libb Laheg Mareb Rayma	2500 4000 5425 3150 2000 2500 3200 3000 3300 2213 3250 3000 3500 1750 6250	2500 2500 5500 3925 2000 2500 3200 3375 4225 2050 5875 3000 3500 1750 6000	2275 2875 5325 6750 2050 2500 3450 4375 10000 2063 8000 3500 2063 2000	2675 3000 3250 6088 2200 2875 3275 5000 5200 2025 6500 3000 3500 2063 5700	1925 1925 1925 1925 1925 1925 1925 1925	**************************************	•		
Onion	Addaleh Aden Al Baidha Al Hodieda Al Jawf Al Mahra Al Mahweet Amran Dhamar Hadramout Hajja libb Laheg Mareb Rayma Sa'ada Sana'a Sana'a Sana'a	300 263 325 275 213 313 300 338 288 214 200 205 275 375 313 425 263 325 275	300 225 325 275 200 413 300 325 275 206 200 263 425 350 313 300 313 300	375 300 338 275 200 438 300 275 325 288 275 275 450 325 325 450 325 325 450 325 450 325 450 325 450 325 450 325 450 325 450 325 450 325 450 325 450 325 450 325 450 325 450 325 450 325 450 325 325 325 325 325 325 325 325 325 325	225 313 313 300 175 375 400 400 313 269 300 250 300 325 400 400 300 263 288 263	217 217 217 217 217 217 217 217 217 217			**************************************	• • • • • • • • • • • • • • • • • • •	Cooking Gas	Addaleh Aden Al Baidha Al Hodieda Al Jawf Al Mahra Al Mahra Al Mahra Al Mahra Hadramout Hajja libb Rayma Sa'ada Sana'a city Shabwa	2500 4000 5425 3150 2000 2500 3200 3300 2213 3250 3000 3500 1750 6250 5850 3200 3200 3200 2375	2500 2500 2500 3925 2000 2500 3200 3375 4225 2050 5875 3000 3500 1750 6000 6625 6000 3100 2250	2275 2875 5325 6750 2050 3450 4375 10000 2063 8000 3500 2063 2000 7125 3000 3000 2050	2675 3000 3250 6088 2200 2875 3275 5000 5200 2025 6500 3000 3500 2063 5700 4875 3250 5050 2175	1925 1925 1925 1925 1925 1925 1925 1925				
Onion	Addaleh Aden Al Baidha Al Hodieda Al Jawf Al Mahra Al Mahweet Amran Dhamar Hadramout Hajja iibb Laheg Mareb Rayma Sa'ada Sana'a Sana'a	300 263 325 275 213 313 300 338 228 214 200 200 275 3375 313 425 263 275 500	300 225 325 275 200 413 300 325 275 206 200 263 425 350 313 300 500	375 300 338 275 200 438 300 275 325 288 275 450 325 388 275 325 388 275 325 325 450 325 325 450 325 325 450 325 325 450 325 325 325 325 325 325 325 325 325 325	225 313 313 300 175 400 400 313 269 300 250 300 325 400 300 325 400 300 325 400 305 325 400 305 305 305 305 305 305 305 305 305 3	217 217 217 217 217 217 217 217 217 217		\$ \$ \$ \$ \$ \$ \$ \$ \$ \$ \$ \$ \$ \$ \$ \$ \$ \$ \$	\$ \$ \$ \$ \$ \$ \$ \$ \$ \$ \$ \$ \$ \$ \$ \$ \$ \$ \$	• • • • • • • • • • • • • • • • • • •	Cooking Gas	Addaleh Aden Al Baidha Al Hodieda Al Jawf Al Mahra Al Mahra Al Mahra Al Mahra Hadramout Hajja Ibb Laheg Mareb Rayma Sa'ada Sana'a Sana'a	2500 4000 5425 3150 2000 2500 3200 3200 3300 2213 3250 3000 3500 6250 5850 3200 3200 3200 3200 3200	2500 2500 2500 3925 2000 3200 3375 4225 2050 3500 3500 1750 6000 6625 6600 3100 2250	2275 2875 5325 6750 2050 3450 4375 10000 2063 8000 3500 3500 2063 2000 7125 3000 2250 7000	2675 3000 3250 6088 2200 2875 5000 5200 2025 6500 3500 263 5700 4875 3250 2175 6250	1925 1925 1925 1925 1925 1925 1925 1925			**************************************	
Onion	Addaleh Aden Aden Al Baidha Al Hodieda Al Jawf Al Mahra Al Mahweet Amran Dhamar Hadramout Haija libb Laheg Mareb Rayma Sa'ada Sana'a city Shabwa Soqatra	300 263 325 275 213 313 300 338 288 214 200 205 275 375 313 425 263 325 275	300 225 325 275 200 413 300 325 275 206 200 263 425 350 313 300 313 300	375 300 338 275 200 438 300 275 325 275 450 325 388 275 275 450 325 388 275 325 388 275 325 385 275 325 325 325 325 325 325 325 325 325 32	225 313 313 300 175 400 400 313 300 250 300 250 300 325 400 263 288 263 550 288	217 217 217 217 217 217 217 217 217 217		* * * * * * * * * * * * * * * * * * *		• • • • • • • • • • • • • • • • • • •	Cooking Gas	Addaleh Aden Aden Al Baidha Al Hodieda Al Jawf Al Mahra Al Mahweet Amran Dhamar Hadramout Hadjia libb Laheg Mareb Rayma Sa'ada Sana'a Sana'a city Sana'uty Sanabuty Sanabuty Sanabuty Sanabuty Sanabuty Sanabuty Sanabuty	2500 4000 5425 3150 2000 2500 3200 3300 2213 3250 3000 3500 1750 6250 5850 3200 3200 3200 2375	2500 2500 2500 3925 2000 2500 3200 3375 4225 2050 5875 3000 3500 1750 6000 6625 6000 3100 2250	2275 2875 5325 2875 5325 2050 2500 3450 4375 10000 2063 8000 3500 2063 2000 7125 3000 2250 7000 3500	2675 3000 3250 6088 2200 2875 3275 5000 5200 2025 65500 3000 3500 2063 5700 4875 3250 5050 2175 6250 4750	1925 1925 1925 1925 1925 1925 1925 1925				
	Addaleh Aden Aden Al Baidha Al Hodieda Al Jawf Al Mahra Al Mahweet Amran Dhamar Hadramout Haija libb Laheg Mareb Rayma Sa'ada Sana'a Sana'a city Shabwa Soqatra Taiz	300 263 325 275 213 313 300 338 288 214 200 200 275 375 373 313 425 263 325 275 500 263	300 225 325 275 200 413 300 325 275 206 200 263 425 350 313 300 500	375 300 338 275 200 438 300 275 325 275 450 325 388 275 275 450 325 388 275 325 388 275 325 385 275 325 325 325 325 325 325 325 325 325 32	225 313 313 300 175 400 400 313 269 300 250 300 325 400 300 325 400 300 325 400 305 325 400 305 305 305 305 305 305 305 305 305 3	217 217 217 217 217 217 217 217 217 217		\$ \$ \$ \$ \$ \$ \$ \$ \$ \$ \$ \$ \$ \$ \$ \$ \$ \$ \$	\$ \$ \$ \$ \$ \$ \$ \$ \$ \$ \$ \$ \$ \$ \$ \$ \$ \$ \$		Cooking	Addaleh Aden Aden Al Baidha Al Hodieda Al Jawf Al Mahra Al Mahweet Amran Dhamar Hadramout Haljja Iibb Laheg Mareb Rayma Sa'ada Sana'a Sana'a Ssana'a Ssana'a Ssana'a Ssana'a Ssana'a Ssana'a Ssana'a Taiz	2500 4000 5425 3150 2000 2500 3200 3300 2213 3250 3000 1750 6250 5850 3200 2375 7750 4950	2500 2500 2500 3925 2000 3200 3375 4225 2050 3500 3500 1750 6000 6625 6600 3100 2250	2275 2875 5325 2875 5325 2050 2500 3450 4375 10000 2063 8000 3500 2063 2000 7125 3000 2250 7000 3500	2675 3000 3250 6088 2200 2875 5000 5200 2025 6500 3500 263 5700 4875 3250 2175 6250	1925 1925 1925 1925 1925 1925 1925 1925				
	Addaleh Aden Aden Al Baidha Al Hodieda Al Jawf Al Mahra Al Mahweet Amran Dhamar Hadramout Haija libb Laheg Mareb Rayma Sa'ada Sana'a city Shabwa Soqatra	300 263 325 275 213 313 300 338 288 214 200 200 275 375 373 313 425 263 325 275 500 263	300 225 325 275 200 413 300 325 275 206 200 263 425 350 313 300 500	375 300 338 275 200 438 300 275 325 275 450 325 388 275 275 450 325 388 275 325 388 275 325 385 275 325 325 325 325 325 325 325 325 325 32	225 313 313 300 175 400 400 313 300 250 300 250 300 325 400 263 288 263 550 288	217 217 217 217 217 217 217 217 217 217	(+/- 5%)	\$ \$ \$ \$ \$ \$ \$ \$ \$ \$ \$ \$ \$ \$ \$ \$ \$ \$ \$	\$\\\\\\\\\\\\\\\\\\\\\\\\\\\\\\\\\\\\\	+ + + + + + + + + + + + + + + + + + +	Cooking	Addaleh Aden Aden Al Baidha Al Hodieda Al Jawf Al Mahra Al Mahweet Amran Dhamar Hadramout Hadjia libb Laheg Mareb Rayma Sa'ada Sana'a Sana'a city Sana'uty Sanabuty Sanabuty Sanabuty Sanabuty Sanabuty Sanabuty Sanabuty	2500 4000 5425 3150 2000 2500 3200 3300 2213 3250 3000 1750 6250 5850 3200 2375 7750 4950	2500 2500 2500 3925 2000 3200 3375 4225 2050 3500 3500 1750 6000 6625 6600 3100 2250	2275 2875 5325 2875 5325 2050 2500 3450 4375 10000 2063 8000 3500 2063 2000 7125 3000 2250 7000 3500	2675 3000 3250 6088 2200 2875 3275 5000 5200 2025 65500 3000 3500 2063 5700 4875 3250 5050 2175 6250 4750	1925 1925 1925 1925 1925 1925 1925 1925	\$\\\\\\\\\\\\\\\\\\\\\\\\\\\\\\\\\\\\\	\$\\\\\\\\\\\\\\\\\\\\\\\\\\\\\\\\\\\\\	### ##################################	申 申 申 申 申 申 申 申 申 申 申 申 申 申 申 申 申 申 申
	Addaleh Aden Al Baidha Al Hodieda Al Jawf Al Mahra Al Mahweet Amran Dhamar Hadramout Hajja libb Laheg Mareb Rayma Sa'ada Sana'a Sana'a city Shabwa Soqatra Taiz	300 263 325 275 213 313 300 388 288 214 200 200 275 375 313 425 263 325 500 263 Current Month	300 225 325 275 200 413 300 202 202 203 263 425 350 350 300 500 300	375 300 338 275 200 438 300 275 325 288 275 275 450 325 325 325 340 450 350 450 350 350 350 350 350 350 350 350 350 3	225 313 313 313 300 175 375 375 400 400 313 269 300 325 300 325 288 288 us Period 6 M	217 217 217 217 217 217 217 217 217 217	(+/- 5%)	### ##################################	# # # # # # # # # # # # # # # # # # #	0 0 0 0 0 0 0 0 0 0 0 0 0 0 0 0 0 0 0	Cooking	Addaleh Aden Al Baidha Al Hodieda Al Jawf Al Mahra Al Mahweet Amran Dhamar Hadramout Hadjja libb Laheg Mareb Laheg Mareb Sa'ada Sana'a Sana'a citya Soqatra Taiz	2500 4000 5425 3150 2000 2500 3200 3300 2213 3250 3000 3500 1750 65850 3200 3200 2200 2275 7750 4950 Current Month	2500 2500 5500 3925 2000 2500 3200 3200 3200 3375 4225 2050 5875 6000 6625 6000 3100 2250 2250 5875	2275 2875 5325 5325 6750 2050 2500 3450 2063 3450 3500 3500 3500 7125 3000 3000 7125 7000 3500 Previou	2675 3000 3250 6088 2200 2875 3275 5000 5200 2023 3275 3275 5000 4875 3250 4750 4750 4750 48 M	1925 1925 1925 1925 1925 1925 1925 1925	(+/- 5%)	\$\\\\\\\\\\\\\\\\\\\\\\\\\\\\\\\\\\\\\	### ##################################	(+/-10%)
	Addaleh Aden Aden Al Baidha Al Hodieda Al Jawf Al Mahra Al Mahweet Amran Dhamar Hadramout Haija libb Laheg Mareb Rayma Sa'ada Sana'a Sana'a city Shabwa Soqatra Taiz	300 263 325 275 213 313 300 288 214 200 275 375 313 325 263 325 275 500 263	300 225 325 275 200 413 300 325 275 206 200 200 200 203 313 300 313 300 313 300 300 300 300 3	375 300 338 275 200 438 300 275 283 275 275 450 302 325 325 325 325 3275 300 338 275 300 338 275 300 300 300 300 300 300 300 300 300 30	225 313 313 313 300 175 375 400 313 269 300 250 300 325 400 263 288 263 550 588	217 217 217 217 217 217 217 217 217 217	(+/- 5%)	\$ \$ \$ \$ \$ \$ \$ \$ \$ \$ \$ \$ \$ \$ \$ \$ \$ \$ \$	\$\\\\\\\\\\\\\\\\\\\\\\\\\\\\\\\\\\\\\	+ + + + + + + + + + + + + + + + + + +	Cooking	Addaleh Aden Aden Al Baidha Al Hodieda Al Jawf Al Mahra Al Mahweet Amran Dhamar Hadramout Haljja Iibb Laheg Mareb Rayma Sa'ada Sana'a Sana'a Ssana'a Ssana'a Ssana'a Ssana'a Ssana'a Ssana'a Ssana'a Taiz	2500 4000 5425 2000 2500 3200 3200 3300 2213 3250 3300 3500 1750 6250 5850 3200 3200 2375 7750 4950	2500 2500 2500 2500 3925 2000 2500 3200 3375 4225 2050 3500 1750 6000 6625 6625 6000 3100 2250 7250 5875	2275 2875 5325 6750 2050 2500 3450 2063 8000 3500 2063 2000 7125 3000 3000 2250 7000 Previou	2675 3000 3250 6088 2200 2875 3275 5000 5200 2025 6500 3500 2063 5700 4875 3250 5050 2175 6250 4750 us Period	1925 1925 1925 1925 1925 1925 1925 1925	\$\\\\\\\\\\\\\\\\\\\\\\\\\\\\\\\\\\\\\	\$\\\\\\\\\\\\\\\\\\\\\\\\\\\\\\\\\\\\\	### ##################################	申 申 申 申 申 申 申 申 申 申 申 申 申 申 申 申 申 申 申
	Addaleh Aden Al Baidha Al Hodieda Al Jawf Al Mahra Al Mahweet Amran Dhamar Hadramout Haijia libb Laheg Mareb Rayma Sana'a Sana'a Sana'a Sana'a Taiz Governorate Abyan	300 263 325 275 213 313 300 388 288 214 200 275 375 313 425 263 325 275 500 263 Current Month 278	300 225 325 275 200 413 300 205 206 200 263 425 350 300 313 300 300 300	375 300 338 275 200 438 300 275 225 288 207 325 288 275 300 338 400 Previo	225 313 313 310 310 175 375 400 313 269 300 325 400 263 288 263 288 263 288 us Period	217 217 217 217 217 217 217 217 217 217	\$\\\\\\\\\\\\\\\\\\\\\\\\\\\\\\\\\\\\\	\$ \$ \$ \$ \$ \$ \$ \$ \$ \$ \$ \$ \$ \$ \$ \$ \$ \$ \$	# # # # # # # # # # # # # # # # # # #	• • • • • • • • • • • • • • • • • • •	Cooking	Addaleh Aden Al Baidha Al Hodieda Al Jawf Al Hodieda Al Jawf Al Mahra Al Mahra Al Mahra Hadramout Haljia Iibb Laheg Mareb Rayma Sana'a Sana'a Sana'a Taiz Governorate Abyan	2500 4000 5425 3150 2000 2500 3200 3300 2213 3250 3000 3500 1750 6250 3200 2375 7750 4950 Current Month	2500 2500 5500 5500 3925 2000 2500 3200 3200 3200 3375 4225 2050 5875 6000 3100 2250 6000 3100 2250 6000 3100 3100 3100 3100 3100 3100 310	2275 2875 5325 6750 2050 2500 3450 2063 8000 3500 2063 2000 3500 3000 2250 7000 3500 Previous	2675 3000 3250 6088 2200 2875 3275 5000 5200 2025 6500 3500 2063 5700 4875 3250 5050 4750 4750 4886 6 M 355	1925 1925 1925 1925 1925 1925 1925 1925	*** *** *** *** ** ** ** ** **	\$\\\\\\\\\\\\\\\\\\\\\\\\\\\\\\\\\\\\\	*** *** *** ** ** ** ** ** **	(+/-10%) Pre-Crisis
	Addaleh Aden Aden Al Baidha Al Hodieda Al Jawf Al Mahra Al Mahweet Amran Dhamar Hadramout Haija libb Laheg Mareb Rayma Sa'ada Sana'a Sana'a city Shabwa Soqatra Taiz Governorate Abyan Addaleh Aden Al Baidha	300 263 325 275 213 313 300 338 288 214 200 200 275 375 375 313 425 263 325 500 263 Current Month 278 378 379 290 273	300 225 325 200 413 300 206 200 200 200 200 350 350 313 300 500 300 1 M	375 300 338 275 200 438 300 438 300 275 275 325 288 275 325 288 275 325 388 400 300 3 3 M 268 300 265 270	225 313 313 310 3175 375 400 313 269 300 250 300 325 400 300 300 263 288 263 550 288 288 263 300 300 275 290	217 217 217 217 217 217 217 217 217 217	(4/- 5%) I M	### ##################################	# # # # # # # # # # # # # # # # # # #	(+/-10%)	Cooking	Addaleh Aden Al Baidha Al Hodieda Al Jawf Al Mahra Al Mahra Al Mahra Al Mahra Hadramout Hadramout Haijia Iibb Laheg Mareb Sa'ada Sana'a Sana'a tsana'a Sana'a tsana'a Sana'a tsana'a Addaleh Addaleh Addaleh Aden Al Baidha	2500 4000 5425 2000 2500 3200 3200 3300 2213 3250 3300 1750 6250 5850 3200 3200 2375 7750 4950 Current Month 285 350 300 295	2500 2500 2500 2500 2500 2500 2500 2500	2275 2875 5325 2875 5325 2000 2500 3450 2063 8000 2063 8000 3500 2063 2000 7125 3000 2250 7000 3500 2250 7000 3500 2250 7000 3500 2250 7000 3500 2250 7000 3500 2250 7000 3500	2675 3000 3250 6088 2200 2875 3275 5000 5000 5000 2025 6500 2063 5700 2063 4875 6250 4750 4750 355 400 3550 400 3550	1925 1925 1925 1925 1925 1925 1925 1925	(+i-5%)	© 0 0 0 0 0 0 0 0 0 0 0 0 0 0 0 0 0 0 0	### ##################################	(+/-10%) Pre-Crisis
	Addaleh Aden Al Baidha Al Hodieda Al Jawf Al Mahra Al Mahweet Amran Dhamar Hadramout Hajja libb Laheg Mareb Rayma Sa'ada Sana'a City Shabwa Soqatra Taiz Governorate Abyan Addaleh Aden Al Baidha Al Hodieda	300 263 325 275 213 313 300 388 288 214 200 200 275 375 375 313 425 263 325 275 500 263 Current Month 278 300 290 273 260	300 225 325 275 200 413 325 275 200 200 263 425 200 263 313 300 300 IMM 273 300 288 250	375 300 338 275 200 438 300 275 325 288 327 275 275 275 275 300 338 275 300 338 275 300 338 275 300 338 275 300 300 275 300 300 300 275 300 300 275 275 275 275 275 275 275 277 277 277	225 313 313 313 300 175 375 375 375 326 400 400 313 269 300 325 300 3263 288 us Period 6 M 300 300 300 300 300 300 300 300 300 30	217 217 217 217 217 217 217 217 217 217	(+/- 5%) I M	# # # # # # # # # # # # # # # # # # #	# # # # # # # # # # # # # # # # # # #	(*/-10%) Pre-Crisis	Cooking	Addaleh Aden Al Baidha Al Hodieda Al Jawf Al Mahra Al Mahweet Amran Dhamar Hadramout Haljja Iibb Laheg Mareb Sa'ada Sana'a citya Sana'a citya Sana'a citya Sana'a citya Abyan Addaleh Addaleh Al Baidha Al Hodieda	2500 4000 5425 3150 2000 2500 3200 3300 2213 3250 3000 3500 1750 6250 5850 3200 3200 2275 7780 4950 Current Month 285 350 300 295	2500 2500 2500 5500 5500 3925 2000 2500 3200 3200 3200 3375 4225 2050 5875 6000 6625 6000 3100 6625 7250 1 M 1 M 268 350 295	2275 2875 5325 5325 5325 6750 2050 2500 3450 2063 3450 3500 3500 7125 3000 7125 3000 3500 7000 3500 Previous 288 300 283 3254 295	2675 3000 3250 6088 2200 2875 3275 5000 5200 2025 5200 3500 4075 3250 6250 4750 4750 4750 4750 4750 4750 4750 47	1925 1925 1925 1925 1925 1925 1925 1925	(+/- 5%)	### ##################################	### ##################################	(+/-10%) Pre-Crisis
	Addaleh Aden Al Baidha Al Hodieda Al Jawf Al Mahra Al Mahweet Amran Dhamar Hadramout Haija libb Laheg Mareb Rayma Sa'ada Sana'a Sana'a Cana'a	300 263 325 275 213 313 300 388 288 214 200 275 375 313 425 263 325 275 500 263 Current Month 278 300 290 297 360 400	300 225 325 275 200 413 300 325 275 206 200 263 325 275 350 300 300 I M 273 300 300 288 288	375 300 338 275 200 438 300 275 325 288 275 325 288 275 300 338 400 268 300 265 270 273 400	225 313 313 313 300 175 375 400 313 269 300 325 400 263 288 263 300 288 400 6 M 300 300 275 290 335	217 217 217 217 217 217 217 217 217 217	(+/- 5%)	\$ \$ \$ \$ \$ \$ \$ \$ \$ \$ \$ \$ \$ \$ \$ \$ \$ \$ \$	# # # # # # # # # # # # # # # # # # #	(+/-10%) Pre-Crisis	Cooking	Addaleh Aden Al Baidha Al Hodieda Al Jawf Al Mahra Al Mahweet Amran Dhamar Hadramout Hajja libb Laheg Mareb Rayma Sana'a city Shabwa Soqatra Taiz Governorate Abyan Addaleh Aden Al Baidha Al Hodieda Al Jawf	2500 4000 5425 3150 2000 2500 3200 3300 2213 3250 3000 3500 1750 6250 3200 2375 4950 Current Month 285 350 300 295 400	2500 2500 2500 5500 5500 5500 3025 2000 3200 32	2275 2875 5325 5325 6750 2050 2050 3450 2063 8000 3500 2063 3000 2063 3000 2250 7000 3500 Previou 3 M 288 300 288 300 288 300 288 300 288 400	2675 3000 3250 6088 2200 2875 3275 5000 5200 2025 6500 2063 5700 2063 275 3250 6500 4750 4750 4875 3250 4750 4750 3350 400 3388 3350 3355	1925 1925 1925 1925 1925 1925 1925 1925	(+i-5%)	### ##################################	### ##################################	(+/-10%) Pre-Crisis
	Addaleh Aden Al Baidha Al Hodieda Al Jawf Al Mahra Al Mahweet Amran Dhamar Hadramout Hajja libb Laheg Mareb Rayma Sa'ada Sana'a City Shabwa Soqatra Taiz Governorate Abyan Addaleh Aden Al Baidha Al Hodieda	300 263 325 275 213 313 300 388 288 214 200 200 275 375 375 313 425 263 325 275 500 263 Current Month 278 300 290 273 260	300 225 325 275 200 413 325 275 200 200 263 425 200 263 313 300 300 IMM 273 300 288 250	375 300 338 275 200 438 300 275 325 288 327 275 275 275 275 300 338 275 300 338 275 300 338 275 300 300 275 300 300 300 275 300 300 300 275 275 300 300 300 275 275 300 300 300 277 273	225 313 313 313 300 175 375 375 375 326 400 400 313 269 300 325 300 3263 288 us Period 6 M 300 300 300 300 300 300 300 300 300 30	217 217 217 217 217 217 217 217 217 217	(+/- 5%) I M	# # # # # # # # # # # # # # # # # # #	# # # # # # # # # # # # # # # # # # #	(*/-10%) Pre-Crisis	Cooking	Addaleh Aden Al Baidha Al Hodieda Al Jawf Al Mahra Al Mahweet Amran Dhamar Hadramout Haljja Iibb Laheg Mareb Sa'ada Sana'a citya Sana'a citya Sana'a citya Sana'a citya Abyan Addaleh Addaleh Al Baidha Al Hodieda	2500 4000 5425 3150 2000 2500 3200 3300 2213 3250 3000 3500 1750 6250 5850 3200 3200 2275 7780 4950 Current Month 285 350 300 295	2500 2500 2500 5500 5500 3925 2000 2500 3200 3200 3200 3375 4225 2050 5875 6000 6625 6000 3100 6625 7250 1 M 1 M 268 350 295	2275 2875 5325 5325 5325 6750 2050 2500 3450 2063 3450 3500 3500 7125 3000 7125 3000 3500 7000 3500 Previous 288 300 283 3254 295	2675 3000 3250 6088 2200 2875 3275 5000 5200 2025 5200 3500 4075 3250 6250 4750 4750 4750 4750 4750 4750 4750 47	1925 1925 1925 1925 1925 1925 1925 1925	(+/- 5%)	### ##################################	### ##################################	(4/-10%) Pre-Crisis (4/-10%) Pre-Crisis
Commodity	Addaleh Aden Al Baidha Al Hodieda Al Jawf Al Mahra Al Mahweet Amran Dhamar Hadramout Hajja libb Laheg Mareb Rayma Sana'a Sana'a Sana'a Sana'a Taiz Governorate Abyan Addaleh Aden Al Baidha Al Hodieda Al Jawf Al Mahra	300 263 325 275 213 313 300 288 214 200 275 375 313 425 263 325 275 500 263 Current Month 278 300 290 279 279 290 275	300 225 325 275 200 413 300 205 206 200 263 425 350 300 300 300 273 300 300 273 300 300 273 300 300 300 300 300 300 300 300 300 3	375 300 338 275 200 438 300 275 228 2275 288 275 325 288 275 300 338 400 Previo 3 M 268 300 265 270 273 400 250	225 313 313 313 300 175 375 400 313 269 300 325 400 263 288 263 300 288 263 300 275 288 300 300 300 300 300 300 300 300 300 3	217 217 217 217 217 217 217 217 217 217	\$\\\\\\\\\\\\\\\\\\\\\\\\\\\\\\\\\\\\\	# # # # # # # # # # # # # # # # # # #	# # # # # # # # # # # # # # # # # # #	(+/-10%) Pre-Crisis	Cooking	Addaleh Aden Al Baidha Al Hodieda Al Jawf Al Mahra Al Mahra Al Mahra Al Mahra Al Mahra Hadramout Haljia Iibb Laheg Mareb Rayma Sana'a city Shabwa Soogatra Taiz Governorate Abyan Addaleh Aden Al Baidha Al Hodieda Al Jawf Al Hodieda Al Jawf Al Mahra	2500 4000 5425 2000 2500 3200 3300 3300 2213 3250 3000 3500 1750 6250 3200 2375 4950 Current Month 285 350 300 295 400	2500 2500 2500 5500 5500 5500 5500 3025 2000 3200 32	2275 2875 5325 5325 6750 2050 2500 3450 2063 3450 2063 3500 3500 2063 2000 3500 7125 3000 3500 7125 3000 3500 7125 3000 3200 3200 3200 3200 3200 3200 32	2675 3000 3250 6088 2200 2875 3275 5000 5200 2025 6500 3500 2063 3500 2063 3500 2075 3250 4750 4750 355 400 338 355 355 375 325	1925 1925 1925 1925 1925 1925 1925 1925	# # # # # # # # # # # # # # # # # # #	### ##################################	### ##################################	(+/-10%) Pre-Crisis
Commodity	Addaleh Aden Al Baidha Al Hodieda Al Jawf Al Mahra Al Mahweet Amran Dhamar Hadramout Haijja libb Laheg Mareb Rayma Sana'a city Shabwa Soqatra Taiz Governorate Abyan Addaleh Aden Al Baidha Al Hodieda Al Jawf Al Mahra Al Mahweet	300 263 325 275 213 313 300 263 328 288 214 200 275 375 313 325 263 325 275 500 263 Current Month 278 300 290 273 260 400 205 253	300 225 325 275 200 413 300 252 275 206 200 263 425 330 313 300 313 300 1 M 273 300 300 288 280 200 200 250	375 300 338 275 200 438 300 275 325 288 275 325 450 325 388 400 338 400 400 265 270 273 400 253	225 313 313 313 300 175 375 400 313 269 300 325 400 263 288 263 288 263 300 275 300 300 275 300 300 300 275 300 300 300 275 290 305	217 217 217 217 217 217 217 217 217 217	(*/- 5%)	# # # # # # # # # # # # # # # # # # #	# # # # # # # # # # # # # # # # # # #	(*/-10%) Pre-Crisis	Commodity	Addaleh Aden Al Baidha Al Hodieda Al Jawf Al Mehra Al Mehra Al Mehra Al Mehra Al Mehra Al Mehra Hadramout Haljia libb Laheg Mareb Rayma Sana'a Sana'a Casa'a Talz Governorate Abyan Addaleh Aden Al Baidha Al Hodieda Al Hodieda Al Hadra	2500 4000 5425 2000 2500 3200 3300 2213 3250 3300 3500 1750 6250 5850 3200 3200 2375 7750 4950 Current Month 285 350 300 295 400 250	2500 2500 2500 2500 2500 2500 2500 2500	2275 2875 5325 5325 6750 2050 2500 3450 4375 10000 2063 8000 3500 2063 2000 7125 3000 3500 2250 7000 3500 Previous 3 M 288 300 283 283 254 295 400 263 300	2675 3000 3250 3250 6088 2200 2875 3275 5000 5200 2025 6500 3000 3500 2063 5700 2063 4875 6250 44750 44750 335 400 338 330 335 335 335	1925 1925 1925 1925 1925 1925 1925 1925	(+/- 5%)	© 0 0 0 0 0 0 0 0 0 0 0 0 0 0 0 0 0 0 0	### ##################################	(+/-10%) Pre-Crisis
Commodity	Addaleh Aden Al Baidha Al Hodieda Al Jawf Al Mahra Al Mahweet Amran Dhamar Hadramout Hajja libb Laheg Mareb Rayma Sa'ada Sana'a Sana'a Sana'a Caty Shabwa Soqatra Taiz Governorate Abyan Addaleh Aden Al Baidha Al Hodieda Al Jawf Al Mahra Al Mahweet Amran Dhamar Hadramout	300 263 325 275 213 313 300 338 288 214 200 275 375 313 425 263 325 500 263 Current Month 278 300 290 273 260 400 205 253 283 270 270	300 225 325 275 200 413 300 225 275 206 200 283 425 235 350 300 500 300 I M 273 300 300 288 250 400 200 250 250 250 285	375 300 338 275 200 438 300 275 325 288 275 325 288 328 327 35 300 338 400 268 300 273 3 M 268 300 275 273 400 250 253 263 245 250	225 313 313 313 300 175 375 400 313 269 300 325 300 263 288 263 300 263 288 400 400 263 288 263 300 263 300 275 305 305 275 290 293	217 217 217 217 217 217 217 217 217 217	(+/-5%) I M	# # # # # # # # # # # # # # # # # # #	# # # # # # # # # # # # # # # # # # #	(+/-10%) Pre-Crisis	Commodity	Addaleh Aden Al Baidha Al Hodieda Al Jawf Al Mahra Al Mahweet Amran Dhamar Hadramout Hajja Iibb Laheg Mareb Sa'ada Sana'a city Shabwa Soqatra Taiz Governorate Abyan Addaleh Aden Al Baidha Al Hodieda Al Jawf Al Mahweet Al Mahra Al Mahweet Al Mahra Hadramout Hadramout Hadramout	2500 4000 5425 3150 2000 2500 3200 3300 2213 3250 3000 3500 1750 6250 3200 3200 2375 4950 Current Month 285 350 300 295 265 400 250 300 313 300 313	2500 2500 2500 5500 5500 5500 3020 2500 3200 32	2275 2875 2875 5325 5325 6750 2050 2500 3450 2063 8000 3500 2063 3000 7125 3000 3500 7000 3500 Previou 3 M 288 300 283 3254 295 400 263 300 263 300	2675 3000 3250 6088 2200 2875 3275 5000 5200 2025 6500 3500 2063 5700 6 M 3550 4750 4750 4750 3338 3350 3350 3350 3350 3350 3350 33	1925 1925 1925 1925 1925 1925 1925 1925	(+/-5%)	### ##################################	### ##################################	(+/-10%) Pre-Crisis
Commodity	Addaleh Aden Al Baidha Al Hodieda Al Jawf Al Mahra Al Mahweet Amran Dhamar Hadramout Hajja libb Laheg Mareb Rayma Sana'a Sana'a city Shabwa Soqatra Taiz Governorate Abyan Addaleh Aden Al Hadiada Al Hadieda Al Jawf Al Mahweet Amran Dhamar Hadramout Hajja	300 263 325 275 213 313 300 288 214 200 275 375 313 425 263 325 275 300 263 Current Month 278 300 290 275 300 290 275 300 290 275 300 290 277 270 270	300 225 325 275 200 413 300 413 300 205 206 206 203 205 263 313 300 313 300 300 1 M 273 300 288 285 200 200 200 208 285 270	375 300 338 275 200 438 300 275 325 288 275 325 288 325 388 400 3 M 268 300 265 270 273 400 250 253 263	225 313 313 313 300 175 375 400 313 269 300 325 400 263 288 263 300 263 288 263 300 275 300 305 275 290 305 273 280	217 217 217 217 217 217 217 217 217 217	(+/-5%) I M	# # # # # # # # # # # # # # # # # # #	# # # # # # # # # # # # # # # # # # #	(+/-10%) Pre-Crisis	Cooking	Addaleh Aden Al Baidha Al Hodieda Al Jawf Al Mahra Al Mahra Al Mahra Al Mahra Hadramout Haljia lib Laheg Mareb Rayma Sana'a city Shabwa Soogatra Taiz Governorate Abyan Addaleh Aden Al Baidha Al Hodieda Al Jawf Al Mahra Al Mahra Al Mahra Al Mahra Al Mahra Hadramout Haljia	2500 4000 5425 2500 3200 2500 3200 3300 2213 3250 3000 3500 1750 6250 3200 2375 4950 Current Month 285 350 300 295 400 295 400 250 300 3113 300	2500 2500 2500 2500 3002 2500 3000 3200 32	2275 2875 2875 5325 6750 2050 2500 3450 2063 8000 3500 2063 2000 3500 3500 2250 3000 3500 2250 3000 3500 2250 400 288 300 283 204 205 300 283 205 300 283 207 300 3000 273 3000 3500	2675 3000 3250 6088 2200 2875 3275 5000 5200 2025 6500 3500 2063 3500 2063 3500 2063 3500 4750 4750 4750 355 400 3355 3350 3350 3350 360 360	1925 1925 1925 1925 1925 1925 1925 1925	# # # # # # # # # # # # # # # # # # #	### ##################################	### ##################################	(+/-10%) Pre-Crisis
Commodity	Addaleh Aden Al Baidha Al Hodieda Al Jawf Al Mahra Al Mahweet Amran Dhamar Hadramout Hajja libb Laheg Mareb Rayma Sana'a Sana'a Sana'a Sana'a Taiz Governorate Abyan Addaleh Aden Al Baidha Al Hodieda Al Jawf Al Mahra Al Mahweet Amran Dhamar Hadramout Hajja	300 263 325 275 213 313 300 263 328 288 214 200 275 375 313 325 263 325 275 263 325 277 300 263 Current Month 278 300 290 273 260 400 205 253 283 270 270 270 270	300 225 325 275 200 413 300 413 300 205 206 206 207 208 425 350 300 1 M 273 300 300 288 300 200 200 200 200 200 305 250 305 305 300 300 300 300 300 300 300 3	375 300 338 275 200 438 300 275 228 2275 228 2275 325 288 2075 300 338 400 265 270 250 253 263 263 225 263 225 263 225 260 270 313	225 313 313 313 300 175 375 400 313 269 300 325 400 263 300 263 288 263 300 275 290 293 305 275 290 293 288	217 217 217 217 217 217 217 217 217 217	(4/- 5%) I M	# # # # # # # # # # # # # # # # # # #	# # # # # # # # # # # # # # # # # # #	(+/-10%) Pre-Crisis	Commodity	Addaleh Aden Al Baidha Al Hodieda Al Jawf Al Mahra Al Mahra Al Mahra Al Mahra Al Mahra Al Mahra Hadramout Hajjia libb Laheg Mareb Rayma Sana'a city Shabwa Soogatra Taiz Governorate Abyan Addaleh Aden Al Baidha Adl Hodieda Al Jawf Al Mahra Al Mahra Al Mahra Al Mahra Al Mahra Al Mahra Hadramout Hajjia libb	2500 4000 5425 2500 3200 3300 3300 2213 3250 3500 3500 3500 3500 3500 3500 350	2500 2500 2500 2500 3002 2500 3000 3200 32	2275 2875 2875 5325 6750 2050 2500 3450 2063 8000 3500 2063 8000 3500 2063 3000 2250 3000 3500 Previou 3 M 288 300 283 264 295 400 263 3000 273 275 306 300 338	2675 3000 3250 6088 2200 2875 3275 5000 5200 2025 6500 3500 3500 2063 3770 3250 400 338 350 350 350 350 350 350 350 350 350 350	1925 1925 1925 1925 1925 1925 1925 1925	(+/- 5%)		### ##################################	(+/-10%) Pre-Crisis
	Addaleh Aden Al Baidha Al Hodieda Al Jawf Al Mahra Al Mahweet Amran Dhamar Hadramout Hajja libb Laheg Mareb Rayma Sa'ada Sana'a Sana'a city Shabwa Soqatra Taiz Governorate Abyan Addaleh Aden Al Baidha Al Hodieda Al Hadieda Al Jawf Al Mahra Al Mahweet Amran Dhamar Hadramout Hajja libb Laheg	300 263 325 275 213 313 300 263 325 275 213 313 300 200 275 375 313 325 263 325 275 500 263 Current Month 278 300 290 273 260 270 270 338 250	300 225 325 275 200 413 300 250 260 260 260 263 313 300 313 300 273 300 300 288 250 305 250 305 250 305 250 345 270	375 300 338 275 200 438 300 275 228 2275 325 288 275 325 288 275 300 338 400 250 275 300 265 270 273 263 263 263 245 250 313 300	225 313 313 313 300 175 375 400 313 269 300 325 400 263 288 263 500 300 275 290 3355 275 290 233 277 280 263 300	217 217 217 217 217 217 217 217 217 217	(*/- 5%) I M	# # # # # # # # # # # # # # # # # # #	# # # # # # # # # # # # # # # # # # #	(*/-10%) Pre-Crisis	Commodity	Addaleh Aden Al Baidha Al Hodieda Al Jawf Al Mahreat Al	2500 4000 5425 2000 2500 3200 3300 2213 3250 3300 3500 1750 6250 5850 3200 2375 750 4950 4950 205 300 205 300 205 300 300 313 300 313 300	2500 2500 2500 2500 2500 2500 2500 2500	2275 2875 2875 5325 2050 2050 2050 2050 2063 8000 3500 2063 2000 7125 3000 3500 2250 7000 3500 283 283 254 295 400 263 300 273 275 306 300 338 300	2675 3000 3250 3250 6088 2200 2875 3275 5000 5200 2025 6500 3000 3500 2063 5700 3000 4875 6250 44750 44750 338 350 3350 360 350 360 350 368 350 368 350 368	1925 1925 1925 1925 1925 1925 1925 1925	(+/- 5%) I M	© 0 0 0 0 0 0 0 0 0 0 0 0 0 0 0 0 0 0 0	### ##################################	(+/-10%) Pre-Crisis
Commodity	Addaleh Aden Al Baidha Al Hodieda Al Jawf Al Mahra Al Mahweet Amran Dhamar Hadramout Hajja libb Laheg Mareb Rayma Sana'a Sana'a Sana'a Sana'a Taiz Governorate Abyan Addaleh Aden Al Baidha Al Hodieda Al Jawf Al Mahra Al Mahweet Amran Dhamar Hadramout Hajja	300 263 325 275 213 313 300 263 328 288 214 200 275 375 313 325 263 325 275 263 325 277 300 263 Current Month 278 300 290 273 260 400 205 253 283 270 270 270 270	300 225 325 275 200 413 300 413 300 205 206 206 207 208 425 350 300 1 M 273 300 300 288 300 200 200 200 200 200 305 250 305 305 300 300 300 300 300 300 300 3	375 300 338 275 200 438 300 275 228 2275 228 2275 325 288 2075 300 338 400 265 270 250 253 263 263 225 263 225 263 225 260 270 313	225 313 313 313 300 175 375 400 313 269 300 325 400 263 300 263 288 263 300 275 290 293 305 275 290 293 288	217 217 217 217 217 217 217 217 217 217	(4/- 5%) I M	# # # # # # # # # # # # # # # # # # #	# # # # # # # # # # # # # # # # # # #	(+/-10%) Pre-Crisis	Commodity	Addaleh Aden Al Baidha Al Hodieda Al Jawf Al Mahra Al Mahra Al Mahra Al Mahra Al Mahra Al Mahra Hadramout Hajjia libb Laheg Mareb Rayma Sana'a city Shabwa Soogatra Taiz Governorate Abyan Addaleh Aden Al Baidha Adl Hodieda Al Jawf Al Mahra Al Mahra Al Mahra Al Mahra Al Mahra Al Mahra Hadramout Hajjia libb	2500 4000 5425 2500 3200 3300 3300 2213 3250 3500 3500 3500 3500 3500 3500 350	2500 2500 2500 2500 3002 2500 3000 3200 32	2275 2875 2875 5325 6750 2050 2500 3450 2063 8000 3500 2063 8000 3500 2063 3000 2250 3000 3500 Previou 3 M 288 300 283 264 295 400 263 3000 273 275 306 300 338	2675 3000 3250 6088 2200 2875 3275 5000 5200 2025 6500 3500 3500 2063 3770 3250 400 338 350 350 350 350 350 350 350 350 350 350	1925 1925 1925 1925 1925 1925 1925 1925	(+/- 5%)		### ##################################	(+/-10%) Pre-Crisis
Commodity	Addaleh Aden Aden Al Baidha Al Hodieda Al Jawf Al Mahra Al Mahweet Amran Dhamar Hadramout Hajja libb Laheg Mareb Sana'a city Shabwa Soqatra Taiz Governorate Abyan Addaleh Aden Al Baidha Al Hodieda Al Jawf Al Mahra Al Mahweet Amran Dhamar Hadramout Hajja libb Laheg Mareb	300 263 325 275 213 313 300 308 288 214 200 200 275 375 375 313 425 263 325 275 500 263 Current Month 278 300 273 260 400 275 270 270 270 270 270 270 270 270 270 270	300 225 325 275 200 413 325 275 200 200 263 3425 275 200 633 300 500 300 I M 273 300 288 250 400 200 200 200 288 250 250 250 250 250 250 250 250 250 250	375 300 275 200 438 338 275 200 275 325 288 275 275 275 300 352 275 300 350 Previo 3 M 268 300 265 270 273 400 250 253 263 245 250 270 273 300 300 300	225 313 313 313 300 175 375 375 375 390 300 250 300 263 300 263 288 288 6 M 300 275 290 335 275 290 293 273 280 300 275	217 217 217 217 217 217 217 217 217 217	(+/- 5%) I M	# # # # # # # # # # # # # # # # # # #	# # # # # # # # # # # # # # # # # # #	(*/-10%) Pre-Crisis	Commodity	Addaleh Aden Al Baidha Al Hodieda Al Jawf Al Mahra Al Mahweet Amran Dhamar Hadramout Hadjia Iibb Laheg Mareb Sana'a city Sana'a city Sana'a city Sana'a city Abyan Abyan Al Baidha Al Hodieda Al Jawf Addaleh Addaleh Al Mahweet Al Mahra Al Mahra Al Mahra Hadramout Hajjia Iibb Laheg Mareb	2500 4000 5425 2000 2500 3200 2500 3300 2213 3300 3300 3500 1750 6250 5850 3200 3200 3207 4950 Current Month 285 350 300 295 265 400 250 300 313 300 313 300 313 300 313 300 380	2500 2500 2500 5500 5500 5500 3925 2000 2500 3200 3200 3375 4225 2050 6000 3500 1780 6625 6000 3100 2550 7250 5875 I M 268 350 205 270 400 300 303 306 300 300 380	2275 2875 5325 5325 5325 6750 2050 2500 3450 2063 3800 3500 3500 3500 7125 3000 3000 7125 3000 3000 3500 2250 7000 3500 2250 7000 3500 2250 7000 3500 273 275 306 300 273 378	2675 3000 3250 6088 2200 2875 3275 5000 5200 3200 3500 3500 4875 3255 6250 4750 4750 4750 4750 335 3350 3350 3360 3360 3500 3500 350	1925 1925 1925 1925 1925 1925 1925 1925	(+/- 5%) I M	### ##################################	### ##################################	(+/-10%) Pre-Crisis
Commodity	Addaleh Aden Al Baidha Al Hodieda Al Jawf Al Mahra Al Mahweet Amran Dhamar Hadramout Hajja libb Laheg Mareb Rayma Sa'ada Sana'a city Shabwa Soqatra Taiz Governorate Abyan Addaleh Aden Al Baidha Al Hodieda Al Jawf Al Mahra Al Mahweet Amran Dhamar Hadramout Hajja libb Laheg Mareb Rayma	300 263 325 275 213 313 300 288 214 200 275 375 313 425 263 325 275 263 325 275 263 325 275 263 325 275 263 325 270 270 270 270 233 280 288 250	300 225 325 275 200 413 300 225 275 206 200 263 325 275 350 350 300 300 1 M 273 300 288 250 250 250 250 263 300 263 300 273 300 288	375 300 338 275 200 438 300 275 288 275 288 275 325 288 275 300 338 400 265 270 273 400 250 253 263 300 265 270 273 300 250 273 300 250 275 275 275 275 275 275 275 275 275 275	225 313 313 313 300 175 375 400 313 269 300 325 400 263 288 263 300 275 300 300 275 290 283 275 280 263 300 275 290 275 280 275	217 217 217 217 217 217 217 217 217 217	(+/-5%) I M	# # # # # # # # # # # # # # # # # # #	# # # # # # # # # # # # # # # # # # #	(4/-10%) Pre-Crisis	Commodity	Addaleh Aden Al Baidha Al Hodieda Al Jawf Al Mahra Al Mahweet Amran Dhamar Hadramout Hajja libb Laheg Mareb Asa'ada Sana'a city Shabwa Soqatra Taiz Governorate Abyan Addaleh Al Baidha Al Hodieda Al Jawf Al Baidha Al Hodieda Al Jawf Al Mahweet Amran Dhamar Hadramout Hajja libb Laheg Mareb Rayma	2500 4000 5425 3150 2000 2500 3200 3300 2213 3250 3000 3500 1750 65850 3200 3200 227 37750 4950 Current Month 285 350 300 295 265 400 250 300 313 300 313 300 313 300 380 300	2500 2500 2500 2500 3002 2000 3200 3200	2275 2875 2875 5325 6750 2050 2500 3450 2063 8000 3500 2063 3000 2250 3000 3500 Previous 3 M 288 300 283 254 400 263 3000 273 275 306 300 338 300 380 3800 3800 3800 3800	2675 3000 3250 6088 2200 2875 3275 5000 5200 2025 6500 3500 2063 3500 2063 3500 2063 3500 2075 3250 3250 3250 3250 3250 3250 3250 325	1925 1925 1925 1925 1925 1925 1925 1925	(+/-5%) I M	### ##################################	### ##################################	(+/-10%) Pre-Crisis
Commodity	Addaleh Aden Al Baidha Al Hodieda Al Jawf Al Mahra Al Mahweet Amran Dhamar Hadramout Hajja libb Laheg Mareb Rayma Sana'a city Shabwa Soqatra Taiz Governorate Abyan Addaleh Aden Al Baidha Al Hodieda Al Jawf Al Mahra Al Mahweet Amran Dhamar Hadramout Hajja libb Laheg Al Baidha Al Hodieda Al Jawf Al Mahra Al Mahweet Amran Dhamar Hadramout Hajja libb Laheg Mareb Rayma Sa'ada Sana'a Sana'a Sana'a	300 263 325 275 213 313 300 263 325 275 213 313 300 275 375 313 325 263 325 275 300 263 Current Month 278 300 290 273 260 270 270 270 270 338 250 300 280 288	300 225 325 275 200 413 300 226 2275 206 200 206 203 313 300 313 300 313 300 314 273 300 300 288 250 250 200 250 305 250 305 270 345 270 300 300 288 285 270 345 270 300 288	375 300 338 275 200 438 300 275 228 325 288 275 300 325 388 400 300 265 270 273 340 268 300 265 270 273 360 265 270 373 373 375 375 375 375 375 375 375 375	225 313 313 313 300 175 375 400 313 269 300 250 300 263 288 263 300 275 290 293 305 275 290 293 300 275 273 280 263 300 275 275 275	217 217 217 217 217 217 217 217 217 217	(*/-5%) I M	# # # # # # # # # # # # # # # # # # #	# # # # # # # # # # # # # # # # # # #	(+/-10%) Pre-Crisis	Commodity	Addaleh Aden Al Baidha Al Hodieda Al Jawf Al Hodieda Al Jawf Al Mahra Al Mahra Al Mahra Hadramout Hajja libb Laheg Mareb Sana'a city Shabwa Soogatra Taiz Governorate Al Mahra Al Baidha Al Hodieda Al Jawf Al Mahra	2500 4000 5425 2500 3200 3200 3300 2213 3250 3300 3500 1750 6250 3200 3200 3200 3500 4950 4950 Current Month 285 350 300 295 400 250 300 313 300 313 300 313 300 380 300 350 300	2500 2500 2500 2500 2500 2500 2500 2500	2275 2875 5325 5325 5325 56750 2050 2500 3450 2063 8000 3500 3500 3500 2063 2000 7125 3000 3000 2250 7125 3000 3000 2250 70250 400 263 300 273 275 300 300 3380 300 380 300 380 300 295	2675 3000 3250 3250 6088 2200 2875 3275 5000 5200 2025 5500 3500 2063 3770 2053 275 3255 3000 3500 3500 3500 3500 3500 350	1925 1925 1925 1925 1925 1925 1925 1925	(+/- 5%) I M	Page Page	### ##################################	(+/-10%) Pre-Crisis
Commodity	Addaleh Aden Al Baidha Al Hodieda Al Jawf Al Mahra Al Mahweet Amran Dhamar Hadramout Hajja libb Laheg Mareb Rayma Sa'ada Sana'a city Shabwa Soqatra Taiz Governorate Abyan Addaleh Aden Al Baidha Al Hodieda Al Jawf Al Mahweet Amran Dhamar Hadramout Hajja libb Laheg Mareb Rayma Sa'ada Sana'a city Shabwa Soqatra Taiz	300 263 325 275 213 313 300 338 288 214 200 200 275 375 375 313 425 263 325 275 500 263 277 270 270 270 270 270 270 270 270 270	300 225 325 275 200 413 325 275 200 200 263 3425 275 200 633 300 800 800 800 800 800 800 800 800 8	375 300 275 200 438 338 275 200 275 300 275 325 275 275 275 300 350 350 Previor 3 M 268 300 265 270 273 400 250 250 263 245 250 270 273 300 300 250 300 300 250 300	225 313 313 313 317 300 175 375 375 375 390 300 220 300 325 288 288 263 250 288 6 M 300 275 290 335 275 290 293 273 280 200 275 283 300 275 283 300 275 283	217 217 217 217 217 217 217 217 217 217	(*/- 5%) I M	# # # # # # # # # # # # # # # # # # #	# # # # # # # # # # # # # # # # # # #	(*/-10%) Pre-Crisis	Commodity	Addaleh Aden Al Baidha Al Hodieda Al Jawf Al Mahra Al Mahweet Amran Dhamar Hadramout Hadjia Iibb Laheg Mareb Sana'a cys Soqatra Taiz Governorate Abyan Al Mahweet Addaleh Aden Al Baidha Al Hodieda Al Jawf Addaleh Adal Mahra Al Mahra Al Mahra Al Mahra Al Mahra Dhamar Hadramout Hajjia Iibb Laheg Arana Al Mahra Al Mahra Dhamar Hadramout Hajjia Iibb Laheg Mareb Rayma Sana'a cys Soqatra Al Mahra Al Mahra Al Mahra Dhamar Hadramout Hajjia Iibb Laheg Mareb Rayma Sana'a Sana'a Sana'a Sana'a Sana'a Sana'a	2500 4000 5425 4000 5425 3150 2000 2500 3200 3300 2213 3300 3500 1750 6250 5850 3200 3200 3200 3207 4950 Current Month 285 350 300 295 265 400 250 300 313 300 313 300 313 300 313 300 313 300 313 300 313 300 310 300 30	2500 2500 2500 2500 3002 2500 3200 3200	2275 2875 5325 5325 5325 56750 2050 2500 3450 2063 3450 3500 3500 3500 7125 3000 3000 7125 3000 3200 7825 7000 3500 Previous 3 M 288 300 283 254 295 400 263 300 273 275 306 300 300 380 300 400 400 295 290 368	2675 3000 3250 6088 2200 2875 3275 5000 5200 5200 3500 3500 3500 4750 6475 4250 4750 4750 4750 4750 338 350 360 360 350 368 360 360 360 368 360 360 368 360 360 360 368 360 360 360 360 360 360 360 360 360 360	1925 1925 1925 1925 1925 1925 1925 1925	(+/- 5%) I M	Page Page	## ## ## ## ## ## ## ## ## ## ## ## ##	(+/-10%) Pre-Crisis
Commodity	Addaleh Aden Al Baidha Al Hodieda Al Jawf Al Mahra Al Mahweet Amran Dhamar Hadramout Hajja libb Laheg Mareb Rayma Sana'a city Shabwa Soqatra Taiz Governorate Abyan Addaleh Aden Al Baidha Al Hodieda Al Jawf Al Mahra Al Mahweet Amran Dhamar Hadramout Hajja libb Laheg Al Baidha Al Hodieda Al Jawf Al Mahra Al Mahweet Amran Dhamar Hadramout Hajja libb Laheg Mareb Rayma Sa'ada Sana'a Sana'a Sana'a	300 263 325 275 213 313 300 263 325 275 213 313 300 275 375 313 325 263 325 275 300 263 Current Month 278 300 290 273 260 270 270 270 270 338 250 300 280 288	300 225 325 275 200 413 300 226 2275 206 200 206 203 313 300 313 300 313 300 314 273 300 300 288 250 250 200 250 305 250 305 270 345 270 300 300 288 285 270 345 270 300 288	375 300 338 275 200 438 300 275 228 325 288 275 300 325 388 400 300 265 270 273 340 268 300 265 270 273 360 265 270 373 373 375 375 375 375 375 375 375 375	225 313 313 313 300 175 375 400 313 269 300 250 300 263 288 263 300 275 290 293 305 275 290 293 300 275 273 280 263 300 275 275 275	217 217 217 217 217 217 217 217 217 217	(*/-5%) I M	# # # # # # # # # # # # # # # # # # #	# # # # # # # # # # # # # # # # # # #	(+/-10%) Pre-Crisis	Commodity	Addaleh Aden Al Baidha Al Hodieda Al Jawf Al Hodieda Al Jawf Al Mahra Al Mahra Al Mahra Hadramout Hajja libb Laheg Mareb Sana'a city Shabwa Soogatra Taiz Governorate Al Mahra Al Baidha Al Hodieda Al Jawf Al Mahra	2500 4000 5425 2500 3200 3200 3300 2213 3250 3300 3500 1750 6250 3200 3200 3200 3500 4950 4950 Current Month 285 350 300 295 400 250 300 313 300 313 300 313 300 380 300 350 300	2500 2500 2500 2500 2500 2500 2500 2500	2275 2875 5325 5325 5325 56750 2050 2500 3450 2063 8000 3500 3500 3500 2063 2000 7125 3000 3000 2250 7125 3000 3000 2250 70250 400 263 300 273 275 300 300 3380 300 380 300 380 300 295	2675 3000 3250 3250 6088 2200 2875 3275 5000 5200 2025 5500 3500 2063 3770 2053 275 3255 3000 3500 3500 3500 3500 3500 350	1925 1925 1925 1925 1925 1925 1925 1925	(+/- 5%) I M	Page Page	### ##################################	(+/-10%) Pre-Crisis