YEMEN MARKET WATCH REPORT

May 2019 - Issue No. 36



KEY HIGHLIGHTS

Food markets have been generally stable throughout May 2019 compared to the previous month. However, the underlying risks of supply side shocks warn of further depreciation of the Yemeni riyal in 2019 and a pickup in consumer prices.

The average cost of the minimum food basket remains relatively stable (YER 4,692 per person per month) since its steep decrease in November 2018. Nevertheless, the Alert for Price Spikes (ALPS) indicator for the national food basket remains at crisis levels in May 2019. This is mainly due to the low base effect during the first half of 2018. A few governorates (from both the Northern and Southern regions) witnessed notable increases during the month of May.

The Yemeni riyal (YER) partly reversed the short term gains and depreciated by 4.5 percent against the US dollar to USD/YER 533, compared to an appreciation of 12.9 percent in the previous month. This trend started in the third week of April and continued until the end of May 2019. The YER still retained a loss of 61 percent when compared to pre-crisis levels (February 2015). The monthly depreciation of the YER was slightly higher in the South than in the North, and highest in the governorate of Al-Mahra (6.5 percent). This is probably because of fewer restrictions on the parallel exchange market in the South.

All northern governorates and a few of the southern governorates (Abyan, Addaleh and Aden) in Yemen continued to face fuel availability constraints during May. In spite of availability constraints **fuel prices decreased** rapidly in May after having seen a spike during the previous month.

Wheat Flour

-0.7%



Apr: YER 277 May: YER 275

May: YER 4,023



Red Beans



Apr: YER 811 May: YER 788



Vegetable Oil

Apr: YER 463 May: YER 462



Cooking Gas

Apr: YER 4,065



Petrol

May: YER 342

-18.9% Apr: YER 421



Diesel







Contacts

Stephen Anderson

Representative and Country Director WFP stephen.anderson@wfp.org

Tobias Flämig Head of VAM, Country Office WFP

tobias.flaemig@wfp.org http://dataviz.vam.wfp.org/

1. MACROECONOMIC HIGHLIGHTS

GDP growth: According to the Economist Intelligence Unit (EIU) report for May 2019, real GDP growth is expected to slow down further by 4.3 percent* in 2019, driven by slower private consumption (-4.3 percent) and the steep decline in gross fixed investments to 5.0 percent. From a sectoral perspective, agriculture is forecasted to slowdown by 4.0 percent, manufacturing by 3.0 percent and services by 5.0 percent.

*World Economic Outlook data have a drastically more optimistic forecast for GDP growth of 2.05 percent for 2019.

Fiscal stance: Fiscal pressures are rising and the budget deficit is expected to reach -6.6 percent of GDP in 2019 while public debt is expected to round to 97 percent of GDP. EIU sovereign risk rating for Yemen is D-Level.

International reserves and exchange rates: International reserves are thinning and expected to reach USD 524 million in 2019 for Yemen. Reserves are estimated to cover merely 1.2 months of imports on average throughout the year. This is critically low compared to the minimum threshold of 3 months of imports.

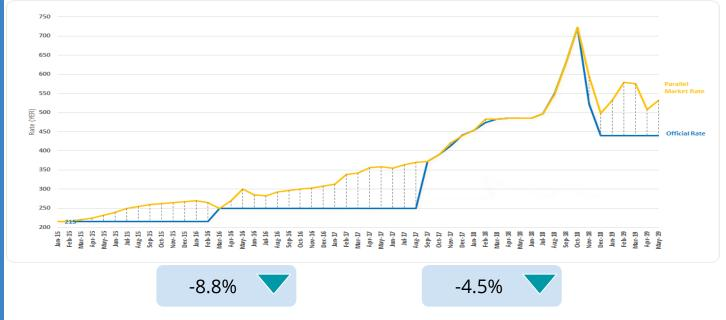
In May, the exchange rate for credit documents remains fixed at the official rate of YER 440 per USD. Meanwhile, the parallel market rate for YER reversed its trend and depreciated by 4.5 percent against the US dollar to YER/USD 533, compared to an appreciation of 12.9 percent in the previous month. This trend started in the third week of April and persisted until the end of May 2019. At the end of May, the YER still retained a loss of 61 percent when compared to pre-crisis levels in March 2015. The depreciation was slightly higher in the South than in the North and highest in the governorate of Al Mahra (6.5 percent), this is probably due to less restrictions on the parallel exchange market in the South. The EIU forecasts a steep deterioration in the Riyal during 2019, averaging YER/USD 750.

Incomes and livelihoods: Government staff in areas under control of de-facto authorities received 50 percent of one month salary in mid-May 2019 which had a positive impact on their purchasing power during the month of May. The average monthly wage level for skilled labour stabilized at YER 7,856 during May, compared to YER 4,016 for unskilled labour.

Regarding direct assistance from civil society, field observations confirmed that numerous Zakat1 events during Ramadhan were directed towards the most needy.

Inflation rate: Food prices were largely stable during May. The cost of the minimum food basket increased by merely 1 percent compared to April 2019. On the other hand fuel prices notably declined, for both diesel (-11.4 percent) and petrol (-18.9 percent), more details in the following sections.





Y/Y change of YER relative to USD

M/M change of YER relative to USD

2. FOOD SUPPLY AND AVAILABILITY

Food availability in central city markets: Despite worsened macroeconomic conditions and the ongoing conflict in Addaleh, Al Hodieda, Sa'ada and Hajja zones, WFP enumerators observed the availability of staple foods in central city markets across all the governorates of Yemen. This is largely consistent with April 2019 (Table 1).

Key market routes: Because of the deteriorating security situation in Addaleh at the end of April 2019, one of the key roads linking Sana'a to Aden (Addaleh road) was blocked during the month of May. Like for all blocked roads servicing markets in conflict areas this had lead to impedances. The

restricted access at the main road between Sana'a and Aden has also proven costly as transporters of goods are forced to resort to alternate and more costly routes.

WFP food supply overview (including purchase requisition and dispatched amounts) at the end of May amounted to 655,545 MT. This included 454,782 MT of wheat flour, equivalent to slightly over four and a half months based on WFP operational requirements, yet not necessarily consecutive months. In country stocks including amounts in Salalah amounted to 277,907 MT (42.4 percent of total supply).

Figure 2: WFP food supply at the end of May 2019

Food Supply Overview (MT)



Commodity Category	Purchase Requisition	Supplier	High Sea	Salalah	In Country	Dispatched	Grand Total
Wheat Flour	63,715	84,690		30,880	182,876	92,621	454,782
Pulses		16,459	6,209		38,915	7,311	68,894
Veg. Oil	10,000	22,897	4,257		28,355	8,801	74,309
Sugar	5,215	3,618			2,866	2,842	14,541
Salt	229	1,271			1,339	291	3,130
WSB+		7,833	5,707		15,917		29,457
RUSF		806	1,584		5,267		7,658
Plumpy Doz		0	403		2,370		2,773
Grand Total	79.158	137.573	18.159	30.880	277.907	111.866	655.545

Table 1: Availability of basic commodities during current month (May 2019) and previous months

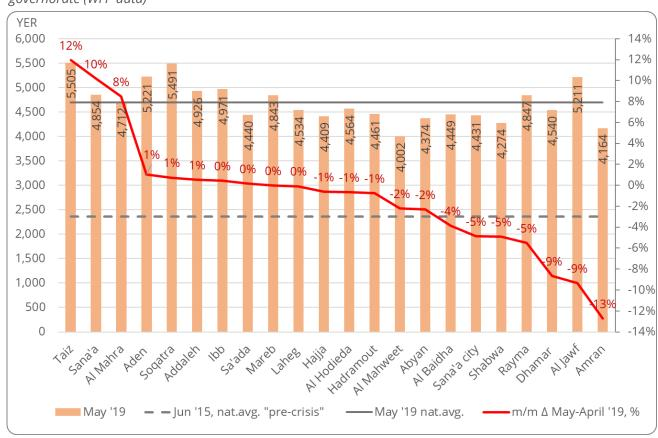
		Cur	rent	Month	١ .						Prev	ious	Month							3 Moi	nths	Ago				
Commodity / Govenorate	Wheat Flour	Oil (Vegetable)	Onion	Red Beans	Sugar	Cooking Gas	Diesel	Petrol	Commodity / Govenorate	Wheat Flour	Oil (Vegetable)	Onion	Red Beans	Sugar	Cooking Gas	Diesel	Petrol	Commodity / Govenorate	Wheat Flour	Oil (Vegetable)	Onion	Red Beans	Sugar	Cooking Gas	Diesel	Petrol
Abyan	AV	AV	AV	AV	AV	AV	SAV	SAV	Abyan	AV	AV	AV	AV	ΑV	AV	SAV	SAV	Abyan	AV	AV	ΑV	AV	AV	AV	AV	A۷
Addaleh	AV	AV	AV	AV	AV	AV	SAV	SAV	Addaleh	AV	AV	AV	AV	AV	AV	SAV	SAV	Addaleh	AV	AV	AV	AV	AV	AV	WAD	WA
Aden	AV	AV	AV	AV	AV	AV	SAV	SAV	Aden	AV	AV	AV	AV	AV	AV	SAV	SAV	Aden	AV	AV	AV	AV	AV	AV	AV	A۱
Al Baidha	AV	AV	AV	AV	AV	SAV	SAV	SAV	Al Baidha	AV	AV	AV	AV	AV	SAV	SAV	SAV	Al Baidha	AV	AV	AV	AV	AV	SAV	SAV	SA
Al Hodieda	AV	AV	AV	SAV	AV	SAV	SAV	SAV	Al Hodieda	AV	AV	AV	SAV	AV	SAV	SAV	SAV	Al Hodieda	AV	WAD	AV	SAV	WAD	SAV	SAV	SA
Al Jawf	AV	AV	AV	AV	AV	AV	AV	AV	Al Jawf	AV	AV	AV	AV	AV	AV	AV	AV	Al Jawf	AV	AV	AV	AV	AV	AV	AV	A'
Al Mahra	AV	AV	AV	AV	AV	AV	AV	AV	Al Mahra	AV	AV	AV	AV	AV	AV	WAD	WAD	Al Mahra	AV	AV	AV	AV	AV	AV	AV	Α
Al Mahweet	AV	AV	AV	AV	AV	SAV	SAV	SAV	Al Mahweet	AV	AV	AV	AV	AV	SAV	SAV	SAV	Al Mahweet	AV	AV	AV	AV	ΑV	SAV	SAV	SA
Amran	AV	AV	AV	AV	AV	SAV	SAV	SAV	Amran	AV	AV	AV	AV	AV	SAV	SAV	SAV	Amran	AV	AV	AV	AV	ΑV	SAV	SAV	SA
Dhamar	AV	AV	AV	AV	AV	SAV	SAV	SAV	Dhamar	AV	AV	AV	AV	ΑV	SAV	SAV	SAV	Dhamar	AV	AV	ΑV	AV	AV	SAV	SAV	SA
Hadramout	AV	AV	AV	AV	AV	AV	AV	AV	Hadramout	AV	AV	AV	AV	AV	SAV	AV	AV	Hadramout	AV	AV	ΑV	AV	AV	AV	WAD	W
lajja	AV	AV	AV	AV	AV	SAV	SAV	SAV	Hajja	AV	AV	AV	AV	AV	SAV	SAV	SAV	Hajja	AV	AV	AV	AV	AV	SAV	SAV	SA
lbb	AV	AV	AV	AV	AV	SAV	SAV	SAV	Ibb	AV	AV	AV	AV	AV	SAV	SAV	SAV	lbb	AV	AV	ΑV	AV	AV	SAV	SAV	SA
Laheg	AV	AV	AV	AV	AV	AV	AV	AV	Laheg	AV	AV	AV	AV	ΑV	AV	AV	AV	Laheg	AV	AV	ΑV	AV	ΑV	ΑV	AV	A
Mareb	AV	AV	AV	AV	AV	AV	AV	AV	Mareb	AV	AV	AV	AV	ΑV	AV	WAD	AV	Mareb	AV	AV	ΑV	AV	AV	ΑV	AV	A
Rayma	AV	AV	AV	SAV	AV	SAV	SAV	SAV	Rayma	AV	AV	AV	AV	ΑV	SAV	SAV	SAV	Rayma	AV	AV	ΑV	AV	AV	SAV	SAV	SA
Sa'ada	AV	AV	AV	AV	AV	SAV	SAV	SAV	Sa'ada	AV	AV	AV	AV	AV	SAV	SAV	SAV	Sa'ada	AV	AV	ΑV	AV	AV	SAV	SAV	SA
Sana'a	AV	AV	AV	AV	AV	SAV	SAV	SAV	Sana'a	AV	AV	AV	AV	AV	SAV	SAV	SAV	Sana'a	AV	AV	AV	AV	AV	SAV	SAV	SA
Sana'a city	AV	AV	AV	AV	AV	SAV	SAV	SAV	Sana'a city	AV	AV	AV	AV	AV	SAV	SAV	SAV	Sana'a city	AV	AV	ΑV	AV	AV	SAV	SAV	SA
Shabwa	AV	AV	AV	AV	AV	AV	AV	AV	Shabwa	AV	AV	AV	AV	AV	AV	WAD	WAD	Shabwa	AV	AV	ΑV	AV	AV	AV	AV	Α
oqatra	AV	AV	AV	SAV	AV	SAV	AV	AV	Soqatra	AV	AV	AV	SAV	AV	SAV	WAD	WAD	Soqatra	SAV	AV	ΑV	AV	AV	SAV	WAD	W
aiz	AV	AV	AV	AV	AV	SAV	SAV	SAV	Taiz	AV	AV	AV	AV	AV	SAV	SAV	SAV	Taiz	AV	AV	AV	AV	AV	SAV	WAD	W
AV	Availal	ole							AV	Availab	ole							AV	Availab	le						
WAD	Widely	Availab	ole						WAD	Widely	Availab	le						WAD	Widely	Available	•					
SAV	Sparse	rly Avail	lable						SAV	Sparse	rly Avail	able						SAV		ly Availal						
MNA	Mostly	Not Av	ailable						MNA	Mostly	Not Av	ailable						MNA	Mostly	, Not Avail	able					

3. RETAIL PRICES OF FOOD COMMODITIES AND THE ESTIMATED COST OF THE MINIMUM FOOD BASKET

Cost of the minimum food basket: In spite of the recent monthly depreciation of the YER versus the USD (4.5 percent), food prices were largely stable at the national level during May. Furthermore, the average cost of the minimum food basket per person per month - which is composed of wheat flour, vegetable oil, red beans, sugar and salt - slightly decreased by 1 percent, reaching YER 4,692 compared to YER 4,747 in April 2019 (double than pre-crisis levels).

A few governorates from both the Northern and Southern regions have seen a steep monthly increase though, including Taiz (12 percent), Sana'a (10 percent) and Al Mahra (8 percent), see figure 3 below. On the other hand, selected governorates have seen a notable decrease in the cost of the minimum food basket, including Amran (-13 percent), Al Jawf and Dhamar (-9 percent), Sana'a city, Shabwa and Rayma (-5 percent).

Figure 3: Cost of minimum food basket per person per month and its monthly change in May 2019, by governorate (WFP data)



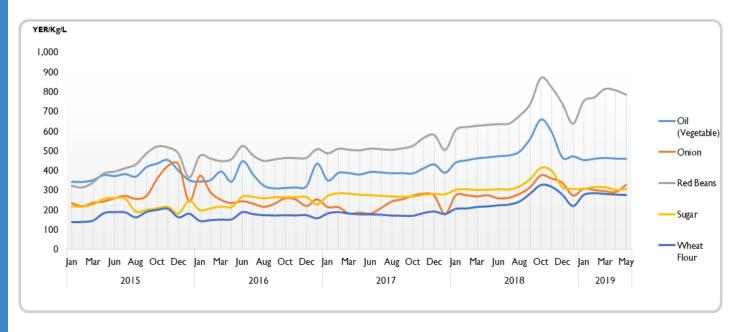
Monthly inflation rates for essential food items:

Similar to the above, monthly prices of essential food items (wheat flour, red beans, vegetable oil, sugar and rice) either stabilized or decreased in most of the governorates, with the exception of red beans in Sa'ada (up by 18 percent), sugar in Al Mahra (up by 4 percent) and rice in some of the northern governorates (up by 3 percent).

Current price levels of these essential food items are still much higher than pre-crisis levels. Inflation rates compared to pre-crisis levels range from a minimum of 36 percent to a maximum of 152 percent. Compared to February 2015, the price of red beans increased by 152 percent, wheat flour increased by 101 percent, sugar increased by 42 percent and vegetable oil increased by 36 percent.



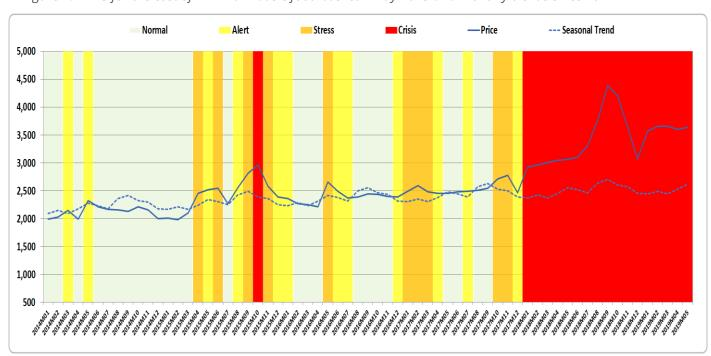
Figure 4: Price trend analysis of key food commodities from January 2015 to May (YER) – WFP data



ALERT FOR PRICE SPIKES (ALPS):

The Alert for Price Spikes (ALPS) indicator was developed for each of the basic food commodities in Yemen and compares historical market data with the monthly national averages from January 2011 to May 2019. The results of the ALPS analysis reflect the changes in market prices of essential food commodities as well as the cost of the minimum food basket. The analysis for the month of May 2019 shows that the ALPS for all the essential food commodities (wheat flour, vegetable oil, red beans, salt and sugar) continued to be in crisis levels since the beginning of 2018 which reflects the cumulative impact of the worsening market situation on the cost of the minimum food basket (see Figure 4). More commodity-specific ALPS for Yemen markets are available on VAM's Economic Explorer.

Figure 4: ALPS for the cost of minimum basic food basket - May 2019 and monthly trends since 2011





4. FUEL MARKET

Policy Measures: As stated in the previous bulletin, Northern Yemen experienced a fuel and diesel crisis during most of April leading to widespread shortages and a sudden increase in prices. In an attempt to control the market, the Yemen Oil and Gas Corporation (YOGC) issued a circular to its provincial branches on 2nd of May 2019, with a list of reduced prices following an agreement with the Council of Ministers. The YOGC released a statement in hope of assuring citizens that there is no intention to raise the prices petroleum products at the current stage.

Availability: YOGC also confirmed that the stock of petroleum materials in Al Hodieda facilities is sufficient to cover all local needs for as long as possible Indicating that the vessel Sea Hart is being unloaded at Hodieda facilities. Nevertheless, the northern governorates and a few of the southern governorates (Abyan, Addaleh and Aden) continued to experience shortages in availability of fuel and diesel during May 2019.

As for cooking gas, authorities distributed cooking gas cylinders for targeted families in selected areas in the north (field observations).

<u>Prices:</u> The average price of diesel decreased by 11.4 percent to YER 384 in May. For petrol it went down by 18.9 percent to YER 343. As can be seen from figures 6 & 7, the overall decline in fuel prices was driven by the significant drop in a few governorates, mainly Sana'a, Rayma, Dhamar, Al Hodieda and Amran in the North.

Although fuel prices decreased rapidly in the North during May, they remained significantly higher than those in the South. The average price of diesel reached YER 434 in the North compared to YER 324 in the South, while petrol averaged YER 386 in the North compared to YER 290 in the South.

Prices for cooking gas continued to demonstrate high volatility in some governorates, including in Dhamar, Sa'ada, Taiz and Soqatra. The price per an 18kg cylinder ranged between YER 5,000 to YER 8,500. Overall, the national average price decreased by 1 percent (month-on-month) compared to April and was YER 4,023/18kg).

Figure 5: Average prices of diesel, petrol and cooking gas

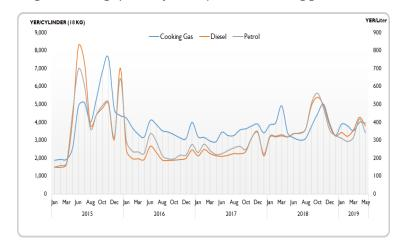


Figure 6: Month-on-month change of diesel prices during May 2019

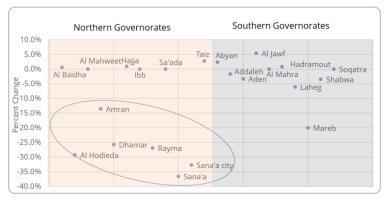
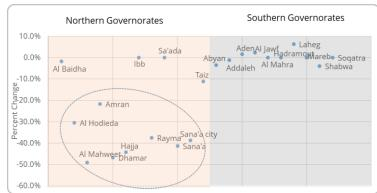


Figure 7: Month-on-month change of petrol prices during May 2019



KEY CHALLENGES AND RISKS AFFECTING AVAILABILITY AND ACCESS TO FOOD MARKETS IN 2019:

Continued speculations on the riyal in the black market, shortages in foreign currency reserves and further depreciation of the Yemeni riyal vis-à-vis the USD are likely to induce persistently high inflation rates.

Increasing monetization of the fiscal debt (money printing), is also expected to increase inflationary pressures in 2019. This will further erode the purchasing capacity of households, especially that real GDP is expected to slowdown by 4.3 percent for the whole year.

Shortages in banking sector liquidity and the increase in non-performing loans could result in a banking crisis

Persistent and increasing conflict in hotspot areas, e.g. Addaleh, Al Hodieda or Hajja continue to adversely affect trade flows and supply chains of food and non-food commodities.

MARKET DATA COLLECTION METHODOLOGY

WFP collects market information remotely on a weekly basis from all 22 governorates of Yemen through key informants located at capitals of all governorates as well as from partners operating throughout Yemen. Map 1 shows the locations of markets where we collect information from. Data are cleaned and consolidated mostly into monthly averages for the Yemen Monthly Watch Report. Food and fuel prices are analysed against previous periods, including key baselines, such as the pre-crisis values of February 2015.

Field monitors and key informants collect also information about the availability. The classification of availability is based on monthly averages. A commodity is classified as Available when it is found available at every visit in all markets of a specific governorate; Widely Available when for only one visit the availability is not full; Sparsely Available

Map 1: Locations of markets monitored by WFP



when in at least half of the visits, the commodity is recorded as rare in the market; a commodity is Mostly Not Available when it was found only in rare cases in a governorate during the reporting month; finally a commodity is classified as Not Available when it is not found in any market of a governorate at any time.

The minimum food basket monitored by WFP contains five main food commodities: wheat flour, sugar, red beans, vegetable oil and salt. The quantities are adjusted against the survival caloric intake needs.

The Alert for Price Spikes (ALPS) is a WFP- Developed indicator calculated as follows:

ALPS = $(Price_{it} - Season_{it})/\sigma_{\varepsilon}$. It is computed for each month (t) by dividing the difference between the observed and estimated seasonal price (automatically derived from historical data and constantly updated) of a specific commodity (i) by the standard deviation of the error term (σ_{ε}). The results of the analysis are presented in the form of charts using four categories based on the ALPS thresholds describing the market situation either as normal, alert, stress, or crisis.

Situation on a given market	ALPS thresholds
Normal	ALPS < 0.25
Alert	0.25 ≤ ALPS < 1
Stress	1 ≤ ALPS < 2
Crisis	ALPS ≥ 2



		8	
		PIZ	
		š	
	7		-
ş	ä	1	ļ

Annex 1: Average retail prices of basic commodities by governorate - May 2019 and previous months Previous Period Direction of Change Previous Period Current Month Governorate Commodity Governorate Commodity I M 3 M 6 M Pre-Crisis (+/- 5%) (+/-10%) (+/-10%) I M 3 M 6 M Pre-Crisis (+/- 5%) (+/-10%) (+/-10%) 5000 5875 9750 1925 426 369 564 150 465 468 681 341 Cooking Gas Diesel Oil (Vegetable 2500 2500 2875 1925 361 285 506 150 416 421 553 341 5500 2500 Cooking Gas

	Oil (Vegetable)	415	416 42	I 553	341			4	•		Oil (Vegetable)	475	465	468 68	341		_	4	•
⊑ .	Onion	300	300 400		217		ψ	4	•	ro	Onion	300		200 30		•	•		•
Abyan	Petrol	360	329 275		158		•	4	•	Hajja	Petrol	365	654	319 55	158	4	4	4	•
A P	Red Beans	800	875 938		313		Ψ		•	エ	Red Beans	700	688	700 72	313				•
	Sugar	280	263 268		214			4	•		Sugar	300	300	300 37	214			4	•
	Wheat Flour	250	250 273		137			4	•		Wheat Flour	260	265	270 29	137			4	•
	Food Basket	4403	4505 485		2383			4	<u>↑</u>		Food Basket	4438	4452	4523 509	3 2383			4	•
	Tood Dustice	1100	1505 105		2505			-	T										-
	Cooking Gas	2500	2625 250	0 2150	1925						Cooking Gas	2500	4000	3000 500	0 1925	4	- J	Ш	命
	Diesel	360	366 306		150		_	- 中	•		Diesel	430	\rightarrow	375 55			•	4	•
		421	401 43		341		•	4	•		Oil (Vegetable)	466	445	450 59	_		-	4	•
-5:	Oil (Vegetable)	375	300 300		217	_		4	•		Onion	250	\rightarrow	200 30	_	•	•	- U	•
Addaleh	Onion Petrol	325	348 275		158	•	•		•	qq	Petrol	365	366	325 54			•	4	•
무		800		_	313		•	4	•	=	Red Beans	800	800	900 87			*	Ť	•
₹	Red Beans	315	300 350		214			4	•		Sugar	300	\rightarrow	350 37	_			4	•
	Sugar Wheat Flour	300	300 300		137			4	•		Wheat Flour	300		345 32			Ψ.		•
	Food Basket	4969	4931 498	_	2383				•		Food Basket	4993	4956				4		•
	rood basket	4707	4731 470	3203	2303				•										
	Carliina Car	4500	4500 250	0 3250	1925		_	_			Cooking Gas	3500	3500	3500 375	0 1925				•
	Cooking Gas Diesel	360	373 318	_	150		<u>•</u>	np.	^		Diesel	353		310 46	150		•	4	•
					341		•	4	•		Oil (Vegetable)	421	_	416 52	_		-	4	·
	Oil (Vegetable)	425 275	425 400 238 225		217		_	4	•	0.0	Onion	225		263 37				4	
<u>e</u>	Onion Petrol	315	304 289		158	<u>•</u>	<u>•</u>	4	•	Laheg	Petrol	315	290	275 44	_		4	- 4	•
Aden	Red Beans	1000	1000 100	_	313			4	•	۳	Red Beans	900	900	850 90	313				•
	Sugar	300	300 300		214			4	<u>↑</u>		Sugar	300	300	300 39	214			4	•
	Wheat Flour	300	295 300		137				T		Wheat Flour	250	250	270 30	137	_	_	4	•
	Food Basket	5239	5180 520		2383				<u> </u>		Food Basket	4549	4553	4692 524	7 2383		_	4	•
	1000 Dasket	3237	3100 320	3 3371	2505				T										
	Cooking Gas	5750	5775 550	0 5500	1925	_			•		Cooking Gas	1750	1750	1750 300	0 1925			4	
	Diesel	430	428 374		150		•	4	•		Diesel	175	219	200 41	150	4	ψ.	4	•
e-	Oil (Vegetable)	468	468 454	_	341	-		4	•		Oil (Vegetable)	450	450	450 59	341	_	-	Ф	•
Baidha	Onion	275	275 325		217		Ψ	4	•	e q	Onion	500	375	425 33	3 217	•	•	•	•
ajc	Petrol	365	371 32		158	-	4	4	•	Mareb	Petrol	175	175	175 23	158			4	牵
8	Red Beans	625	750 625		313	Ψ.	-	4	•	Σ	Red Beans	700	700	613 66	_	_	•		•
₹	Sugar	283	288 295		214		_	ψ.	•		Sugar	380	380	380 38	_	_	_	-	•
	Wheat Flour	275	275 288	8 283	137	-	_	-	•		Wheat Flour	300	300	300 30					•
	Food Basket	4474	4654 460		2383	-	-	-	•		Food Basket	4897	4879	4761 497	2 2383	_			牵
	Cooking Gas	3775	4150 392		1925		-	4	•		Cooking Gas	4000	5000			•	÷	ψ	•
	Diesel	450	636 315		150	Ψ	4	4	•		Diesel	475	650	400 60	_	Ψ.	4	ψ	•
d a	Oil (Vegetable)	400	413 480	0 614	341		ψ	4	•	_	Oil (Vegetable)	528	540	544 67				- 4	4
<u>ē</u>	Onion	275	300 275	350	217	0		4	•	Rayma	Onion	375	\rightarrow	350 37				-	•
8	Petrol	374	516 325	5 531	158	Ψ	•	4	•	a y l	Petrol	469	\rightarrow	375 61		4	中	Ψ	牵
Al Hodieda	Red Beans	950	963 900	888	313				•	až	Red Beans	1000		800 90		_	•	•	•
₹	Sugar	260	253 270	405	214			4	牵		Sugar	300	300	300 45				-	牵
	Wheat Flour	250	250 250		137			4	•		Wheat Flour	255	280	280 33	_			4	牵
	Food Basket	4591	4623 460	7 5513	2383		_	Ψ	•		Food Basket	4879	5160	4875 574	5 2383	_	_	- 4	•
																_			-
	Cooking Gas	2150	2000 200		1925	_		-	•		Cooking Gas	7700	7550		_		•	-	•
	Diesel	243	230 180		150		•	4	•		Diesel	430	430	380 58			•	4	•
	Oil (Vegetable)	550	550 550		341			4	•	_	Oil (Vegetable)	425	425	444 55				4	•
≥	Onion	300	275 200		217	_	•	4	•	9	Onion	375		313 27		_	•	4	•
Al Jawf	Petrol	220	213 180		158	_	•	-	•	Sa'ada	Petrol	365	365	330 57			•	4	•
₹	Red Beans	500	500 500		313			4	牵	S	Red Beans	613	550	550 60		•	•		•
	Sugar	400	400 400		214			-	牵		Sugar	305	\rightarrow	338 413 288 338				-	•
											Wheat Flour	280			3 137	_			•
	Wheat Flour	350	400 400		137	₩	₩	4	•									-	
	Food Basket	350 5231	400 400 5764 575		2383	-	₩	4	<u>ቀ</u>		Food Basket	4487	4480			_		4	•
	Food Basket	5231	5764 575	3 6199	2383	=		#	•		Food Basket	4487	4480	4500 524	1 2383	-		4	•
	Food Basket Cooking Gas	5231 2500	2500 250	6199	2383	=		-	4		Food Basket Cooking Gas	4487 3975	4480	4500 524 6000 875	0 1925	-		4	P
	Cooking Gas Diesel	5231 2500 350	2500 250 350 275	6199 10 2375 5 464	2383 1925 150		•	-	*		Cooking Gas Diesel	3975 430	4480 4550 678	4500 524 6000 875 375 56	0 1925 8 150	-	•	4	•
ē.	Cooking Gas Diesel Oil (Vegetable)	2500 350 440	2500 2500 350 275 440 350	3 6199 0 2375 5 464 0 500	1925 150 341		- -	₩ ₩	† † † †		Cooking Gas Diesel Oil (Vegetable)	3975 430 465	4480 4550 678 473	4500 524 6000 875 375 56 500 61	0 1925 3 150 9 341	# #		4	4 4
ahra	Food Basket Cooking Gas Diesel Oil (Vegetable) Onion	2500 350 440 300	2500 2500 350 279 440 350 300 413	63 6199 60 2375 5 464 60 500 63 500	1925 150 341 217		÷		*	ıa'a	Cooking Gas Diesel Oil (Vegetable) Onion	3975 430 465 300	4550 678 473 250	4500 524 6000 875 375 56 500 611 300 300	0 1925 3 150 9 341 0 217	₩ ₩ ₩	÷	# #	4 4 4
Mahra	Food Basket Cooking Gas Diesel Oil (Vegetable) Onion Petrol	5231 2500 350 440 300 350	2500 2500 350 279 440 350 300 413 350 289	3 6199 00 2375 5 464 0 500 3 500 5 481	2383 1925 150 341 217 158		- -	₩ ₩	**************************************	sana'a	Food Basket Cooking Gas Diesel Oil (Vegetable) Onion Petrol	3975 430 465 300 365	4550 678 473 250 623	4500 524 6000 875 375 56 500 61' 300 300 325 55	0 1925 8 150 9 341 0 217 6 158	# #	•	4	4 4
	Food Basket Cooking Gas Diesel Oil (Vegetable) Onion Petrol Red Beans	2500 350 440 300 350 1250	2500 250 350 275 440 350 350 281 1000 100	0 2375 5 464 0 500 3 500 5 481 0 805	1925 150 341 217 158 313		**************************************	+ + + + +	**************************************	Sana'a	Food Basket Cooking Gas Diesel Oil (Vegetable) Onion Petrol Red Beans	3975 430 465 300 365 775	4550 678 473 250 623 775	4500 524 6000 875 375 566 500 61 300 300 325 556 775 786	1 2383 0 1925 8 150 9 341 0 217 6 158 3 313	•	*	**************************************	**************************************
Al Mahra	Food Basket Cooking Gas Diesel Oil (Vegetable) Onion Petrol Red Beans Sugar	2500 350 440 300 350 1250 253	2500 2500 350 275 440 350 350 281 1000 1000 220 250	3 6199 0 2375 5 464 0 500 3 500 5 481 10 805 0 400	1925 150 341 217 158 313 214	1 1 1 1 1 1 1 1 1 1 1 1 1 1 1 1 1 1 1 1	* * * * * * * * * * * * * * * * * * *	+ + + + + +	**************************************	Sana'a	Cooking Gas Diesel Oil (Vegetable) Onion Petrol Red Beans Sugar	3975 430 465 300 365 775 300	4550 678 473 250 623 775 300	4500 524 6000 875 375 56 500 61 300 300 325 55 775 788 300 400	0 1925 8 150 9 341 0 217 6 158 8 313 0 214	•	*	# # # #	**************************************
	Food Basket Cooking Gas Diesel Oil (Vegetable) Onion Petrol Red Beans Sugar Wheat Flour	2500 350 440 300 350 1250 253 220	2500 2500 350 275 440 350 300 413 350 281 1000 1000 220 250 220 200	3 6199 30 2375 5 464 0 500 3 500 5 481 10 805 0 400 0 300	1925 150 341 217 158 313 214		**************************************	+ + + + + + +	*** *** *** *** *** *** *** *** ***	Sana'a	Food Basket Cooking Gas Diesel Oil (Vegetable) Onion Petrol Red Beans Sugar Wheat Flour	3975 430 465 300 365 775 300 293	4550 678 473 250 623 775 300 250	4500 524 6000 875 375 566 500 61 300 300 325 556 775 788 300 400 263 290	0 1925 8 150 9 341 10 217 158 13 313 10 214 137	**************************************	*	**************************************	• • • • • • • • • • • • • • • • • • •
	Food Basket Cooking Gas Diesel Oil (Vegetable) Onion Petrol Red Beans Sugar	2500 350 440 300 350 1250 253	2500 2500 350 275 440 350 350 281 1000 1000 220 250	3 6199 30 2375 5 464 0 500 3 500 5 481 10 805 0 400 0 300	1925 150 341 217 158 313 214	1 1 1 1 1 1 1 1 1 1 1 1 1 1 1 1 1 1 1 1	* * * * * * * * * * * * * * * * * * *	+ + + + + +	**************************************	Sana'a	Cooking Gas Diesel Oil (Vegetable) Onion Petrol Red Beans Sugar	3975 430 465 300 365 775 300	4550 678 473 250 623 775 300	4500 524 6000 875 375 566 500 61 300 300 325 55 775 788 300 400 263 290	0 1925 8 150 9 341 10 217 158 13 313 10 214 137	•	•	**************************************	**************************************
	Food Basket Cooking Gas Diesel Oil (Vegetable) Onion Petrol Red Beans Sugar Wheat Flour Food Basket	2500 350 440 300 350 1250 253 220 4741	2500 250 350 273 440 350 300 413 350 283 1000 100 220 250 220 200 4372 409	0 2375 5 464 0 500 3 500 5 481 10 805 0 400 0 300 0 5107	1925 150 341 217 158 313 214 137 2383		* * * * * * * * * * * * * * * * * * *	+ + + + + + +	**************************************	Sana'a	Food Basket Cooking Gas Diesel Oil (Vegetable) Onion Petrol Red Beans Sugar Wheat Flour Food Basket	3975 430 465 300 365 775 300 293	4550 678 473 250 623 775 300 250	4500 524 6000 875 375 56 500 61 300 300 325 55 775 78 300 400 263 290 4598 507	0 1925 3 150 9 341 0 217 6 158 3 313 0 214 0 137 2 2383	**************************************	•	**************************************	**************************************
	Food Basket Cooking Gas Diesel Oil (Vegetable) Onion Petrol Red Beans Sugar Wheat Flour Food Basket Cooking Gas	2500 350 440 300 350 1250 253 220	2500 2500 350 275 440 350 300 413 350 281 1000 1000 220 250 220 200	0 2375 5 464 0 500 3 500 5 481 0 805 0 400 0 300 0 5107	1925 150 341 217 158 313 214	•	**************************************	+ + + + + + + +	• • • • • • • • • • • • • • • • • • •	Sana'a	Food Basket Cooking Gas Diesel Oil (Vegetable) Onion Petrol Red Beans Sugar Wheat Flour	3975 430 465 300 365 775 300 293 4883	4480 4550 678 473 250 623 775 300 250 4428	4500 524 6000 875 375 56 500 61 300 300 325 55 775 78 300 400 263 290 4598 507	1 2383 0 1925 8 150 9 341 0 217 158 3 313 0 214 0 137 2 2383	•	•	**************************************	**************************************
₹	Food Basket Cooking Gas Diesel Oil (Vegetable) Onion Petrol Red Beans Sugar Wheat Flour Food Basket Cooking Gas Diesel	2500 350 440 300 350 1250 253 220 4741 3200 428	2500 2500 350 275 440 350 410 350 281 1000 100 220 250 220 200 4372 409 3200 3200 320 428 395	0 2375 5 464 0 500 3 500 5 481 0 805 0 400 0 300 0 5107	1925 150 341 217 158 313 214 137 2383		÷	\$ \$\psi\$ \$\psint{\psi}\$ \$\psi\$ \$\psi\$ \$\psi\$ \$\psi\$ \$\psi\$ \$\psi\$ \$\psi\$ \$\psi\$	+ + + + + + + + + + + + + + + + + + +	Sana	Food Basket Cooking Gas Diesel Oil (Vegetable) Onion Petrol Red Beans Sugar Wheat Flour Food Basket Cooking Gas Diesel	3975 430 465 300 365 775 300 293 4883	4480 4550 678 473 250 623 775 300 250 4428	4500 524 6000 875 375 56: 500 61' 300 300 325 55: 775 78: 300 400 263 29: 4598 507	0 1925 3 150 9 341 10 217 5 158 3 313 10 214 10 137 2 2383 0 1925 150	•	•	**************************************	• • • • • • • • • • • • • • • • • • •
₹	Food Basket Cooking Gas Diesel Oil (Vegetable) Onion Petrol Red Beans Sugar Wheat Flour Food Basket Cooking Gas	2500 350 440 300 350 1250 253 220 4741	2500 250 350 279 440 355 300 413 350 289 1000 1000 220 250 220 200 4372 409	3 6199 10 2375 5 464 0 500 3 500 5 481 10 805 0 300 0 300 10 5107	2383 1925 150 341 217 158 313 214 137 2383	•		+ + + + + + + +	**************************************	city	Food Basket Cooking Gas Diesel Oil (Yegetable) Onion Petrol Red Beans Sugar Wheat Flour Food Basket Cooking Gas	3975 430 465 300 365 775 300 293 4883	4480 4550 678 473 250 623 775 300 250 4428 3200 639 445	4500 \$24 6000 875 375 \$66 500 61 300 300 325 \$55 775 786 300 400 263 299 4598 \$07 3100 305 375 \$66	0 1925 3 150 0 217 6 158 3 313 0 214 0 137 2 2383 0 1925 6 150 0 341	•	•	**************************************	**************************************
₹	Food Basket Cooking Gas Diesel Oil (Vegetable) Onion Petrol Red Beans Sugar Wheat Flour Food Basket Cooking Gas Diesel Oil (Vegetable)	2500 350 440 300 350 1250 253 220 4741 3200 428 531	2500 2500 2500 279 440 350 411 350 280 1000 1000 1000 220 250 220 200 4372 409 350 3200 3200 3200 3200 3500 448 399 550 444	3 6199 10 2375 5 464 0 500 3 500 5 481 10 805 0 400 0 300 10 3525 5 640 4 669 0 338	2383 1925 150 341 217 158 313 214 137 2383 1925 150 341	•		+ + + + + + + + + + + + + + + + + + +	**************************************	city	Food Basket Cooking Gas Diesel Oil (Vegetable) Onion Petrol Red Beans Sugar Wheat Flour Food Basket Cooking Gas Diesel Oil (Vegetable)	3975 430 465 300 365 775 300 293 4883 3200 430 465	4480 4550 678 473 250 623 775 300 250 4428 3200 639 445 250	4500 \$24 6000 875 375 \$66 500 611 300 300 325 \$56 775 786 300 400 263 294 4598 \$507	1 2383 0 1925 3 150 0 341 0 217 6 158 3 313 0 137 2 2383 0 1925 0 1925 0 341 0 34	•	•	**************************************	**************************************
₹	Food Basket Cooking Gas Diesel Oil (Vegetable) Onion Petrol Red Beans Sugar Wheat Flour Food Basket Cooking Gas Diesel Oil (Vegetable) Onion	2500 350 440 300 350 1250 220 4741 3200 428 531 350	2500 2500 2500 270 270 270 270 270 270 270 270 270 2	0 2375 5 464 0 500 3 500 5 481 0 805 0 400 0 300 0 5107	2383 1925 150 341 217 158 313 214 137 2383 1925 150 341 217	•		\$ \$\psi\$ \$\psint{\psi}\$ \$\psi\$ \$\psi\$ \$\psi\$ \$\psi\$ \$\psi\$ \$\psi\$ \$\psi\$ \$\psi\$	+ + + + + + + + + + + + + + + + + + +	city	Food Basket Cooking Gas Diesel Oil (Vegetable) Onion Petrol Red Beans Sugar Wheat Flour Food Basket Cooking Gas Diesel Diesel Onion	3975 430 465 300 365 775 300 293 4883 3200 430 465 363	4480 4550 678 473 250 623 775 300 250 4428 3200 639 445 250 595	4500 \$24 6000 875 375 \$66 500 61 500 61 300 300 325 \$55 775 788 300 400 263 299 4598 \$507 3100 305 375 \$66 461 \$55 313 32	1 2383 0 1925 3 150 0 341 0 217 6 158 3 313 0 137 2 2383 0 1925 6 150 0 341 0 137 2 217 6 150 1 30 1 30	•	* * * * * * * * * * * * * * * * * * *	**************************************	**************************************
₹	Food Basket Cooking Gas Diesel Oil (Vegetable) Onion Petrol Red Beans Sugar Wheat Flour Food Basket Cooking Gas Diesel Oil (Vegetable) Onion Petrol	\$231 2500 350 440 300 350 1250 253 220 4741 3200 428 531 350 365	2500 2500 3500 273 350 273 350 283 350 283 1000 100 220 250 243 272 409 3200 3200 4372 409 3200 3200 716 330	0 2375 5 464 0 500 3 500 5 481 10 805 0 400 0 300 0 5107 0 3525 5 640 4 669 0 338	2383 1925 150 341 217 158 313 214 137 2383 1925 150 341 217 158			+ + + + + + + + + + + + + + + + + + +	**************************************	Sana	Food Basket Cooking Gas Diesel Oil (Vegetable) Onion Petrol Red Beans Sugar Wheat Flour Food Basket Cooking Gas Diesel Oil (Vegetable) Oil (Onion Petrol	3975 430 465 300 365 775 300 293 4883 3200 430 465 363 363 365	4480 4550 678 473 250 623 775 300 250 4428 3200 639 445 250 595	4500 \$24 6000 875 375 56 500 61 300 300 325 55 775 78 300 400 263 299 4598 507 3100 305 375 56 461 55 313 32 325 57	1 2383 0 1925 3 150 0 341 0 217 5 150 1 37 2 2383 0 1925 6 150 0 341 0 137 2 2383	•	•	**************************************	**************************************
	Food Basket Cooking Gas Diesel Oil (Vegetable) Onion Petrol Red Beans Sugar Wheat Flour Food Basket Cooking Gas Diesel Oil (Vegetable) Onion Petrol Red Beans	5231 2500 350 440 300 1250 253 220 4741 3200 428 531 350 365 450	\$764 \$75	10 2375 5 464 0 3 500 5 481 100 805 0 400 0 300 10 5107 10 3525 5 640 4 669 0 319 0 613 0 380	1925 150 341 217 158 313 214 137 2383 1925 150 341 217 158 313		**************************************	\$ \$ \$ \$ \$ \$ \$ \$ \$ \$ \$ \$ \$ \$ \$ \$ \$ \$ \$	* * * * * * * * * * * * * * * * * * *	city	Food Basket Cooking Gas Diesel Oil (Vegetable) Onion Petrol Red Beans Sugar Wheat Flour Food Basket Cooking Gas Diesel Oil (Vegetable) Onion Petrol Red Beans Sugar Wheat Flour	4487 3975 430 465 300 365 775 300 4883 3200 430 465 365 750 265 258	4480 4550 678 473 250 623 775 300 250 4428 3200 639 445 250 595 750 285 285	4500 \$24 6000 875 375 \$56 500 61 300 300 325 \$55 775 \$8 300 402 4598 \$507 3100 305 375 \$66 461 \$55 313 32 325 \$77 326 \$77 3300 42 268 333	1 2383 0 1925 6 150 7 341 0 217 6 383 8 313 0 214 0 137 2 2 2383 0 1925 6 150 0 341 6 217 6 158 0 313 6 217 6 158	**************************************	•	**************************************	• • • • • • • • • • • • • • • • • • •
₹	Food Basket Cooking Gas Diesel Oil (Vegetable) Onion Petrol Red Beans Sugar Wheat Flour Food Basket Cooking Gas Diesel Oil (Vegetable) Onion Petrol Red Beans Sugar	5231 2500 350 440 300 350 1250 253 220 4741 3200 428 531 350 365 450 300	\$764 \$75 \$764 \$75 \$764 \$75 \$764 \$75 \$764 \$75 \$764 \$75 \$765 \$764 \$75 \$765 \$764 \$75 \$765 \$764 \$75 \$765 \$764 \$75 \$766 \$764 \$75 \$766 \$764 \$764 \$766 \$764	3 6199 10 2375 10 2375 10 2375 10 2375 10 2404 10 500 10 500 10 300 10 3525 10 640 10 3380 10 380 10 380 10 380 10 380 10 380 10 380	2383 1925 150 341 217 158 313 214 137 2383 1925 150 341 217 158 333 341 217	•		+ + + + + + + + + + + + + + + + + + +	• • • • • • • • • • • • • • • • • • •	city	Food Basket Cooking Gas Diesel Oil (Yegetable) Onloon Petrol Red Beans Sugar Wheat Flour Food Basket Cooking Gas Diesel Diesel Oil (Yegetable) Onloon Petrol Red Beans Sugar	3975 430 465 300 365 775 300 293 4883 3200 430 465 363 363 365 363 365 363	4480 4550 678 473 250 623 775 300 250 4428 3200 639 445 250 250 250 250 250 250 250 25	4500 \$24 6000 875 375 \$56 500 61 300 300 325 \$55 775 \$8 300 402 4598 \$507 3100 305 375 \$66 461 \$55 313 32 325 \$77 326 \$77 3300 42 268 333	1 2383 0 1925 6 150 7 341 0 217 6 383 8 313 0 214 0 137 2 2 2383 0 1925 6 150 0 341 6 217 6 158 0 313 6 217 6 158	**************************************	•	**************************************	• • • • • • • • • • • • • • • • • • •
₹	Food Basket Cooking Gas Diesel Oil (Vegetable) Onion Petrol Red Beans Sugar Wheat Flour Food Basket Cooking Gas Diesel Oil (Vegetable) Onion Petrol Red Beans Sugar Wheat Flour Food Basket	\$231 2500 350 440 300 350 1250 253 220 4741 3200 428 531 350 365 450 300 250 4040	\$764 \$75 2500 2500 250 350 273 440 356 440 356 350 283 1000 100 220 256 220 200 4372 409 3200 320 428 393 3716 330 300 300 300 300 300 300 300 300 300 300 300 300 300 300 300 300 300 300 300 300 300 300 300 300 300 300 250 256 4124 415	3 6199 0 2375 0 2375 0 5 464 0 500 3 500 3 500 0 400 0 300 0 5107 0 3525 0 640 4 669 0 613 0 380 0 380 0 300 5 4980	2383 1925 150 341 217 158 313 214 137 2383 1925 150 341 217 158 313 214 137 2383	•		\$ \$ \$ \$ \$ \$ \$ \$ \$ \$ \$ \$ \$ \$ \$ \$ \$ \$ \$	**************************************	city	Food Basket Cooking Gas Diesel Oil (Vegetable) Onloon Petrol Red Beans Sugar Wheat Flour Food Basket Cooking Gas Diesel Oil (Vegetable) Onloon Petrol Red Beans Sugar Wheat Flour Food Basket	4487 3975 430 465 300 365 775 300 293 4883 3200 430 4455 363 365 750 265 258 4468	4480 4550 678 473 250 623 775 300 250 4428 3200 639 445 250 639 250 445 250 647 445 250 647 445 250 647 445 445 445 445 445 445 445 4	4500 524 6000 875 375 56 375 56 500 61 300 300 325 55 775 786 300 400 4598 507 3100 305 313 32 325 55 775 766 313 32 325 572 3100 402 268 33 4523 572	0 1925 3 150 9 341 1 217 6 158 3 313 0 214 1 297 2 2383 0 1925 6 150 0 341 6 217 6 158 0 313 0 214 1 37 6 217 6 158 0 341 6 217 6 217 6 218 6 218	**************************************	•	**************************************	• • • • • • • • • • • • • • • • • • •
₹	Food Basket Cooking Gas Diesel Oil (Vegetable) Onion Petrol Red Beans Sugar Wheat Flour Food Basket Cooking Gas Diesel Oil (Vegetable) Onion Petrol Red Beans Sugar Wheat Flour Food Basket	5231 2500 350 440 300 1250 220 4741 3200 428 531 350 365 450 300 250 4040	\$764 \$75 2500 2500 250 350 275 440 356 350 281 300 413 350 282 220 250 220 250 4372 409 3200 320 428 393 550 44 3300 300 716 330 500 600 250 250 250 250 4124 415	3 6199 8 2375 8 464 9 500 3 500 6 481 9 400 9 300 9 100 100 100 100 100 100 100	2383 1925 150 341 217 158 313 214 137 2383 1925 150 341 217 158 313 214 137 2383	•		\$ \$ \$ \$ \$ \$ \$ \$ \$ \$ \$ \$ \$ \$ \$ \$ \$ \$ \$	**************************************	city	Food Basket Cooking Gas Diesel Oil (Vegetable) Onion Petrol Red Beans Sugar Wheat Flour Food Basket Cooking Gas Diesel Oil (Vegetable) Onion Petrol Red Beans Sugar Wheat Flour Food Basket	3975 430 465 300 365 775 300 293 4883 3200 430 465 363 365 750 265 258 4468	4480 4550 678 473 250 623 775 300 250 4428 3200 639 445 250 595 750 285 280 4679	4500 524 6000 875 375 56 375 56 500 61 300 300 325 55 775 78 300 400 263 290 4598 507 3100 305 375 56 313 32 325 57 313 32 325 57 3100 402 268 33 4523 572 2250 231	0 1925 3 150 0 341 0 217 6 158 3 313 0 1925 6 150 0 341 0 197 0 1925 6 150 0 1925 6 158 0 158 0 159 0 158 0 158 0 158 0 159 0 150 0 150	***	* * * * * * * * * * * * * * * * * * *	**************************************	**************************************
₹	Food Basket Cooking Gas Diesel Oil (Vegetable) Onion Petrol Red Beans Sugar Wheat Flour Food Basket Cooking Gas Diesel Oil (Vegetable) Onion Petrol Red Beans Sugar Wheat Flour Food Basket Cooking Gas Diesel Onion Petrol Red Beans Sugar Wheat Flour Food Basket	5231 2500 350 440 300 1250 253 220 4741 3200 428 531 350 450 365 450 305 4040	\$764 \$75	3 6199 00 2375 5 464 0 500 3 500 3 500 5 481 0 805 0 400 0 300 0 5107 00 3525 5 640 4 640 0 338 0 619 0 338 0 619 0 300 0 500 0 300 0 500 0 500 0 500 0 500 0 500 0 500 0 500 0 500 0 500 0 500 0 500 0 500 0 500 0 500 0 500 0 568	2383 1925 150 341 217 158 313 214 137 2383 1925 150 341 217 158 313 214 137 2383	•		\$\dots\$	+ + + + + + + + + + + + + + + + + + +	city	Food Basket Cooking Gas Diesel Oil (Vegetable) Onion Petrol Red Beans Sugar Wheat Flour Food Basket Cooking Gas Diesel Oil (Vegetable) Onion Petrol Red Beans Sugar Wheat Flour Food Basket	4487 3975 430 465 300 365 775 300 4883 3200 430 465 363 365 750 265 258 4468	4480 4550 678 473 250 300 250 4428 3200 639 445 250 595 750 285 280 4679	4500 \$24 6000 875 375 \$66 500 611 500 617 500 401 325 \$575 775 788 300 401 263 299 4598 \$07 3100 305 375 \$66 461 \$55 313 325 375 713 955 300 42 268 333 572 2250 231 300 466	1 2383 0 1925 3 150 9 341 5 158 3 313 0 214 5 159 6 159 6 159 7 341 7 137 7 2 2383 0 1925 6 158 0 341 6 158 0 313 6 158 0 313 6 158 0 313 6 137 6 2383	•	* * * * * * * * * * * * * * * * * * *	**************************************	**************************************
Al Mahweet Al	Food Basket Cooking Gas Diesel Oil (Vegetable) Onion Petrol Red Beans Sugar Wheat Flour Food Basket Cooking Gas Diesel Oil (Vegetable) Onion Petrol Red Beans Sugar Wheat Flour Food Basket Cooking Gas	\$231 2500 350 440 300 350 1250 253 220 4741 3200 428 531 350 365 450 300 250 4040 320 444 444 445 446 447 447 448 448 449 449 449 449 449 449	\$764 \$755 \$764 \$755 \$764 \$755 \$764 \$755 \$765 \$764 \$755 \$765 \$765 \$765 \$765 \$765 \$765 \$765 \$765 \$765 \$765 \$765 \$765 \$765 \$765 \$765 \$765 \$765 \$765 \$765 \$765 \$765 \$765 \$765 \$765 \$765 \$765 \$765 \$765 \$765 \$765 \$765 \$765 \$765 \$765 \$765 \$765 \$765 \$765 \$765 \$765 \$765 \$765 \$765 \$765 \$765 \$765 \$765 \$765 \$76	3 6199 10 2375 5 464 0 500 3 500 5 481 10 805 0 400 0 5107 10 3525 6 640 0 3525 6 640 0 613 0 380 0 613 0 380 0 55 4980	2383 1925 150 341 217 158 313 214 137 2383 1925 150 341 217 158 313 214 137 2383	•		\$ \$ \$ \$ \$ \$ \$ \$ \$ \$ \$ \$ \$ \$ \$ \$ \$ \$ \$	**************************************	Sana'a city Sana	Food Basket Cooking Gas Diesel Oil (Vegetable) Onlon Petrol Red Beans Sugar Wheat Flour Food Basket Cooking Gas Diesel Oil (Vegetable) Onlon Petrol Red Beans Sugar Wheat Flour Food Basket Cooking Gas Diesel Oil (Vegetable) Onlon Petrol Red Beans Sugar Wheat Flour Food Basket Cooking Gas Diesel Oil (Vegetable) Oil (Vegetable)	4487 3975 430 465 300 365 775 300 293 4883 3200 430 465 363 365 750 265 258 4468 2500 381	4480 4550 678 473 250 623 775 300 250 4428 3200 639 445 250 285 750 285 285 280 4679	4500 \$24 6000 875 375 \$66 500 61 335 \$56 775 78 3300 400 263 299 4598 \$507 3100 305 315 \$66 461 \$55 313 322 571 325 \$77 310 42 268 33 4523 \$772 268 33 4523 \$772 2250 231 300 46 443 \$58	0 1925 3 150 3 41 5 158 3 313 0 217 6 158 3 313 0 214 0 137 2 2383 0 1925 6 156 1 341 6 137 6 138 3 1925 6 341	**************************************	* * * * * * * * * * * * * * * * * * *	**************************************	**************************************
Al Mahweet Al	Food Basket Cooking Gas Diesel Oil (Vegetable) Onion Petrol Red Beans Sugar Wheat Flour Food Basket Cooking Gas Diesel Oil (Vegetable) Onion Petrol Red Beans Sugar Wheat Flour Food Basket Cooking Gas Diesel Oil (Vegetable) Cooking Gas Diesel Oil (Vegetable) Oil (Vegetable) Oil (Vegetable) Oil (Vegetable) Oil (Vegetable)	5231 2500 350 440 300 1250 220 4741 3200 428 531 350 365 450 365 450 4040 3250 430 441 440 440 440 450 460 460 460 460 460 460 460 46	\$764 \$755 \$764 \$755 \$764 \$755 \$764 \$755 \$765 \$764 \$755 \$765 \$765 \$765 \$766 \$765 \$765 \$766 \$765 \$765 \$766 \$765 \$765 \$767 \$765 \$765 \$767 \$765 \$765 \$767 \$765 \$765 \$767 \$765 \$765 \$767 \$765 \$765 \$767 \$765 \$765 \$767 \$765 \$765 \$767 \$765 \$765 \$767 \$765 \$765 \$767 \$765 \$765 \$767 \$765 \$765 \$767 \$765 \$765 \$767 \$765 \$76	10 10 10 10 10 10 10 10	2383 1925 150 341 217 158 313 214 137 2383 1925 150 341 217 2383 1925 150 341 217			\$ \$ \$ \$ \$ \$ \$ \$ \$ \$ \$ \$ \$ \$ \$ \$ \$ \$ \$	+ + + + + + + + + + + + + + + + + + +	Sana'a city Sana	Food Basket Cooking Gas Diesel Oil (Vegetable) Onion Petrol Red Beans Sugar Wheat Flour Food Basket Cooking Gas Diesel Oil (Vegetable) Onion Petrol Red Beans Sugar Wheat Flour Food Basket Cooking Gas Diesel Oil (Vegetable) Octobre Cooking Gas Diesel Oil (Vegetable) Oil (Vegetable) Oil (Vegetable) Oil (Vegetable)	3975 430 465 300 305 775 300 293 4883 3200 430 465 363 365 750 265 258 4468	4480 4550 678 473 250 623 775 300 639 4428 3200 639 445 250 595 750 285 280 4679	4500 \$24 6000 875 375 \$66 500 611 300 300 325 \$57 775 781 300 400 263 299 4598 \$507 3100 305 375 \$66 461 \$51 313 322 255 \$77 713 951 300 422 268 333 4523 \$722 2250 231 300 46 430 \$300 461 310 \$300 310 310 \$300 310 310 \$300 310 310 \$300 310 310 \$300 310 310 \$300 310 310 \$300 310 310 \$300 310 310 \$300 310 310 \$300 310 310 \$300 310 310 \$300 310 310 \$300 310 310 \$300 310 310 \$300 310 310 \$300	1 2383 0 1925 3 150 0 341 0 217 6 158 3 313 0 1925 6 150 0 341 0 137 2 2383 0 1925 6 150 0 311 6 217 6 158 3 313 3 1925 3 150 3 137 6 2383	**************************************	•	+ + + + + + + + + + + + + + + + + + +	**************************************
Al Mahweet Al	Food Basket Cooking Gas Diesel Oil (Vegetable) Onion Petrol Red Beans Sugar Wheat Flour Food Basket Cooking Gas Diesel Oil (Vegetable) Onion Petrol Red Beans Sugar Wheat Flour Food Basket	5231 2500 350 440 300 1250 223 220 4741 3200 428 531 350 450 365 450 300 400 3250 4040	\$764 \$755 \$764 \$755 \$350 259 \$350 279 \$440 356 \$350 281 \$350 281 \$350 281 \$350 281 \$350 281 \$350 281 \$350 281 \$350 281 \$350 281 \$350 320 \$320 320 \$320 320 \$300 300 \$716 33 \$300 300 \$250 256 \$4124 415 \$300 337 \$498 330 \$500 500 \$500 500 \$325 325 325 \$464 3331 \$350 325 325 \$464 3331	00 2375 5 464 0 500 5 5 481 0 805 5 440 805 6 5 440 805 6 6 6 6 6 6 6 6 6 6 6 6 6 6 6 6 6 6 6	2383 1925 150 341 217 158 313 214 137 2383 1925 150 341 1217 2383 150 341 127 2383	•		\$\dots\$	**************************************	Sana'a city Sana	Food Basket Cooking Gas Diesel Oil (Vegetable) Onion Petrol Red Beans Sugar Wheat Flour Food Basket Cooking Gas Diesel Oil (Vegetable) Onion Petrol Red Beans Sugar Wheat Flour Food Basket	4487 3975 430 465 300 365 775 300 4883 3200 430 465 363 365 750 265 4468 2500 381 435 300 338	4480 678 473 250 623 775 300 4428 3200 639 4442 3200 639 750 250 4428 445 250 300 300 300 300 300 300 4428 4438 445 445 445 445 445 445 445 44	4500 \$24 6000 875 375 \$66 500 611 300 300 325 \$55 775 781 300 400 263 299 3100 305 375 \$66 461 \$55 313 \$25 313 \$25 313 \$25 325 \$72 2268 \$33 4523 \$72 2250 \$231 300 466 443 \$88 300 311 265 488	1 2383 0 1925 3 150 0 341 1 57 5 158 3 313 0 137 2 2383 0 1925 6 150 0 341 0 137 6 158 0 313 6 158 0 313 6 2383 3 1925 3 150 3 41 6 2383	***************************************	* * * * * * * * * * * * * * * * * * *	**************************************	**************************************
₹	Food Basket Cooking Gas Diesel Oil (Vegetable) Onion Petrol Red Beans Sugar Wheat Flour Food Basket Cooking Gas Diesel Oil (Vegetable) Onion Petrol Red Beans Sugar Wheat Flour Food Basket Cooking Gas Diesel Oil (Vegetable) Onion Petrol Red Beans Sugar Wheat Flour Food Basket Cooking Gas Diesel Oil (Vegetable) Onion Petrol Red Beans Red Beans	\$231 2500 350 440 300 350 1250 253 220 4741 3200 428 531 350 365 450 300 250 4040 3250 4443 400 368 638	\$764 \$75 \$764 \$75 \$764 \$75 \$764 \$75 \$764 \$75 \$764 \$75 \$764 \$75 \$764 \$75 \$764 \$75 \$764 \$75 \$764 \$75 \$764 \$75 \$764 \$75 \$764 \$75 \$764 \$75 \$764 \$75 \$764 \$75 \$764 \$75 \$764 \$75 \$765 \$764 \$75 \$765 \$764 \$75 \$765 \$764 \$75 \$766 \$765 \$766 \$766 \$766 \$766 \$766 \$766 \$766 \$766	No. No.	2383 1925 150 341 217 158 313 214 137 2383 1925 150 341 217 158 313 214 137 2383 1925 150 341 217 158 313 214 137 2383			\$ \$ \$ \$ \$ \$ \$ \$ \$ \$ \$ \$ \$ \$ \$ \$ \$ \$ \$	**************************************	city	Food Basket Cooking Gas Diesel Oil (Vegetable) Onion Petrol Red Beans Sugar Wheat Flour Food Basket Cooking Gas Diesel Oil (Vegetable) Onion Petrol Red Beans Sugar Wheat Flour Food Basket Cooking Gas Diesel Oil (Vegetable) Onion Red Beans Sugar Wheat Flour Food Basket Cooking Gas Diesel Oil (Vegetable) Onion Petrol Red Beans	4487 3975 430 465 300 365 775 300 293 4883 3200 430 4455 363 365 750 265 258 4468 2500 381 435 300 338	3200 639 3200 4428 3250 250 250 4428 3200 250 250 250 250 285 280 280 290 290 290 290 290 290 290 290 290 29	4500 \$24 6000 875 375 \$66 500 61 335 \$56 600 325 550 61 325 \$55 775 \$88 300 400 263 299 4598 \$507 3100 305 375 \$66 461 \$55 313 322 573 \$56 325 \$77 3100 42 268 33 4523 \$77 2250 231 300 442 458 300 442 458 330 31 458 300 31 458 300 31 468 468 468 469 470 788 470 788	0 1925 3 150 0 341 0 217 6 158 3 313 0 214 0 137 2 2383 0 1925 6 150 0 341 1 50 1 5	**************************************	* * * * * * * * * * * * * * * * * * *		**************************************
Al Mahweet Al	Food Basket Cooking Gas Diesel Oil (Vegetable) Onion Petrol Red Beans Sugar Wheat Flour Food Basket Cooking Gas Diesel Oil (Vegetable) Onion Petrol Red Beans Sugar Wheat Flour Food Basket Cooking Gas Diesel Oil (Vegetable) Onion Petrol Red Beans Sugar Wheat Flour Food Basket	5231 2500 350 440 300 350 1250 220 4741 3200 428 531 350 365 450 365 450 300 250 4040 3250 430 443 400 368 638 263	\$764 \$755 \$2500 2500 2500 \$350 275 \$440 355 \$300 415 \$350 285 \$300 415 \$300 250 \$220 220 200 \$4372 409 \$3200 320 \$428 399 \$550 444 \$300 300 \$500 600 \$300 300 \$250 250 \$4124 415 \$3000 337 \$498 33 \$498 33 \$498 33 \$498 33 \$404 33 \$498 33 \$500 600 \$400 327 \$400 3	10 2375 5 464 0 50 0 65 6 6 6 6 6 6 6 6	2383 1925 150 341 217 158 313 214 137 2383 1925 150 341 217 158 313 214 137 2383			\$\\ \psi\$\$ \$\psi\$\$ \$\p	**************************************	Sana'a city Sana	Food Basket Cooking Gas Diesel Oil (Vegetable) Onion Petrol Red Beans Sugar Wheat Flour Food Basket Cooking Gas Diesel Oil (Vegetable) Onion Petrol Red Beans Sugar Wheat Flour Food Basket Cooking Gas Diesel Oil (Vegetable) Onion Petrol Red Beans Sugar Cooking Gas Diesel Oil (Vegetable)	3975 430 465 300 365 775 300 4883 3200 430 430 465 363 365 750 381 4488 365 258 4468	3200 (639 4428 4458 4458 4458 4458 4458 4458 4458	4500 \$24 6000 875 375 \$66 500 61' 300 305 775 78: 300 400 263 29: 4598 507 3100 305 375 \$66 461 \$51 313 32: 255 \$77 713 95: 3300 42: 268 33: 4523 \$72 2250 231 300 36: 300 31: 265 48: 300 31: 265 48: 300 35: 350 39:	0 1925 3 150 0 341 0 217 6 158 3 313 0 1925 6 159 0 341 0 1925 6 150 0 1925 6 150 0 1925 6 158 1 137 6 217 6 138 3 31 3 31 3 41 4 10 6 217 6 158 8 313 8 150 8		• • • • • • • • • • • • • • • • • • •		**************************************
Al Mahweet Al	Food Basket Cooking Gas Diesel Oil (Vegetable) Onion Petrol Red Beans Sugar Wheat Flour Food Basket Cooking Gas Diesel Oil (Vegetable) Onion Petrol Red Beans Sugar Wheat Flour Food Basket Cooking Gas Diesel Oil (Vegetable) Onion Red Beans Sugar Wheat Flour Food Basket Cooking Gas Diesel Oil (Vegetable) Oil (Vegetable) Oil (Red Beans Diesel Oil (Red Beans Diesel Oil (Red Beans Diesel Oil (Red Beans Sugar Wheat Flour	5231 2500 350 440 300 1250 220 4741 3200 428 531 350 365 450 300 404 368 638 638 638 263 250	2500 2500 2500 2500 2500 2500 2500 2500	No. No.	2383 1925 150 341 217 158 313 214 137 2383 1925 150 341 137 2383 1925 150 341 137 2383			\$\\ \psi\$\$ \$\psi\$\$ \$\p	**************************************	Sana'a city Sana	Food Basket Cooking Gas Diesel Oil (Vegetable) Onion Petrol Red Beans Sugar Wheat Flour Food Basket Cooking Gas Diesel Oil (Vegetable) Onion Petrol Red Beans Sugar Wheat Flour Food Basket Cooking Gas Diesel Oil (Vegetable) Onion Red Beans Sugar Cooking Gas Diesel Oil (Vegetable) Cooking Gas Diesel Oil (Vegetable) Red Beans Diesel Oil (Vegetable) Oil (Red Beans Sugar Red Beans Sugar Wheat Flour Food Basket	4487 3975 430 465 300 365 775 300 4883 3200 430 465 363 365 750 265 258 4468 2500 381 435 300 338 700 300 250	3200 639 4428 2500 395 44428 2500 395 4409 2500 3400 340 8500 3250 250 250 250 250 250 250 250 250 250	4500 \$24 6000 875 375 \$66 500 611 300 300 325 \$55 775 781 3300 400 263 2991 3100 305 375 \$66 461 \$55 313 325 325 \$77 13 95 300 42 2250 231 300 46 443 \$88 300 315 265 481 700 737 350 735 481 360 355 375	1 2383	**************************************	* * * * * * * * * * * * * * * * * * *	+ + + + + + + + + + + + + + + + + + +	**************************************
Al Mahweet Al	Food Basket Cooking Gas Diesel Oil (Vegetable) Onion Petrol Red Beans Sugar Wheat Flour Food Basket Cooking Gas Diesel Oil (Vegetable) Onion Petrol Red Beans Sugar Wheat Flour Food Basket Cooking Gas Diesel Oil (Vegetable) Onion Petrol Red Beans Sugar Wheat Flour Food Basket	5231 2500 350 440 300 350 1250 220 4741 3200 428 531 350 365 450 365 450 300 250 4040 3250 430 443 400 368 638 263	\$764 \$755 \$2500 2500 2500 \$350 275 \$440 355 \$300 415 \$350 285 \$300 415 \$300 250 \$220 220 200 \$4372 409 \$3200 320 \$428 399 \$550 444 \$300 300 \$500 600 \$300 300 \$250 250 \$4124 415 \$3000 337 \$498 33 \$498 33 \$498 33 \$444 33 \$486 335 \$500 500 \$487 300 \$488	No. No.	2383 1925 150 341 217 158 313 214 137 2383 1925 150 341 217 158 313 214 137 2383			\$\\ \psi\$\$ \$\psi\$\$ \$\p	**************************************	Sana'a city Sana	Food Basket Cooking Gas Diesel Oil (Vegetable) Onion Petrol Red Beans Sugar Wheat Flour Food Basket Cooking Gas Diesel Oil (Vegetable) Onion Petrol Red Beans Sugar Wheat Flour Food Basket Cooking Gas Diesel Oil (Vegetable) Onion Petrol Red Beans Sugar Cooking Gas Diesel Oil (Vegetable)	3975 430 465 300 365 775 300 4883 3200 430 430 465 363 365 750 381 4488 365 258 4468	3200 (639 4428 4458 4458 4458 4458 4458 4458 4458	4500 \$24 6000 875 375 \$66 500 611 300 300 325 \$55 775 781 3100 305 375 \$66 461 \$55 313 \$22 325 \$77 3100 400 243 \$290 3100 305 375 \$66 461 \$55 313 \$22 325 \$72 250 231 300 466 443 \$88 300 415 265 481 700 731 350 395 350 399 300 355	1 2383		• • • • • • • • • • • • • • • • • • •		**************************************
Al Mahweet Al	Food Basket Cooking Gas Diesel Oil (Vegetable) Onion Petrol Red Beans Sugar Wheat Flour Food Basket Cooking Gas Diesel Oil (Vegetable) Onion Petrol Red Beans Sugar Wheat Flour Food Basket Cooking Gas Diesel Oil (Vegetable) Onion Petrol Red Beans Sugar Wheat Flour Food Basket	\$231 2500 350 440 300 1250 220 4741 3200 428 531 350 365 450 300 250 4040 3250 4040 3250 400 368 638 263 250 4208	\$764 \$75 2500 250 350 273 440 356 350 281 350 281 350 281 350 281 350 281 350 281 350 281 350 281 350 281 350 320 428 399 428 399 428 399 550 600 500 600 3250 250 4124 415 300 337 498 336 500 600 325 325 444 331 488 332 300 340 300 347 498 336 500 500 500 500 500 500 325 325 427 3 301 4803 467	10 2375 10 10 10 10 10 10 10 1	2383 1925 150 341 158 313 214 137 2383 1925 150 341 217 158 313 214 137 2383 1925 150 341 137 2383			\$\\ \psi\$\$ \$\psi\$\$ \$\p	**************************************	Sana'a city Sana	Food Basket Cooking Gas Diesel Oil (Vegetable) Onion Petrol Red Beans Sugar Wheat Flour Food Basket Cooking Gas Diesel Oil (Vegetable) Onion Petrol Red Beans Sugar Wheat Flour Food Basket Cooking Gas Diesel Oil (Vegetable) Onion Petrol Red Beans Sugar Wheat Flour Food Basket	4487 3975 430 465 300 365 775 300 293 4883 3200 430 465 363 365 750 258 4468 2500 381 435 300 300 300 250 4288	4480 678 4730 250 623 775 300 250 4428 3200 639 445 250 250 285 280 4679 285 280 4679 285 280 4679	4500 \$24 6000 875 375 \$66 500 61 3300 300 3325 \$55 775 78 3300 400 263 299 4598 \$507 3100 305 375 \$66 461 \$56 313 325 577 713 956 300 422 268 333 300 422 268 333 300 423 300 423 265 488 300 31: 265 488 300 35: 4850 \$562	1 2383 0 1925 3 150 3 41 5 158 3 313 7 17 5 158 6 137 6 159 6 150 7 141 7 150		* * * * * * * * * * * * * * * * * * *	**************************************	**************************************
Al Mahweet Al	Food Basket Cooking Gas Diesel Oil (Vegetable) Onion Petrol Red Beans Sugar Wheat Flour Food Basket Cooking Gas Diesel Oil (Vegetable) Onion Petrol Red Beans Sugar Wheat Flour Food Basket Cooking Gas Diesel Oil (Vegetable) Onion Red Beans Sugar Wheat Flour Food Basket Cooking Gas Diesel Oil (Vegetable) Oil (Vegetable) Onion Petrol Red Beans Sugar Wheat Flour Food Basket	5231 2500 350 440 300 1250 220 4741 3200 428 531 350 365 450 300 250 4040 3250 4040 3250 4040 368 638 638 263 250 4208 8000	\$764 \$755 \$764 \$755 \$764 \$755 \$764 \$755 \$764 \$755 \$765 \$765 \$765 \$765 \$765 \$765 \$765 \$765 \$765 \$766 \$765 \$766 \$76	1	2383 1925 150 341 217 158 313 214 137 2383 1925 150 341 137 2383 1925 150 341 137 2383 1925 150 341 137 2383			\$\\ \psi\$\$ \$\psi\$\$ \$\p	**************************************	Sana'a city Sana	Food Basket Cooking Gas Diesel Oil (Vegetable) Onion Petrol Red Beans Sugar Wheat Flour Food Basket Cooking Gas Diesel Oil (Vegetable) Onion Petrol Red Beans Sugar Wheat Flour Food Basket Cooking Gas Diesel Oil (Vegetable) Orion Red Beans Sugar Wheat Flour Food Basket Cooking Gas Diesel Oil (Vegetable)	4487 3975 430 465 300 365 775 300 4883 3200 430 430 436 363 365 750 265 258 4468 2500 381 433 338 700 338 700 300 250 4288	3200 639 4428 3250 4428 3260 639 4428 3260 639 445 595 750 250 4428 250 3200 3200 3200 3200 3200 3200 3200	4500 \$24 6000 875 375 \$66 500 611 300 300 325 \$55 775 78 3300 400 263 299 3100 305 375 \$66 461 \$56 313 325 325 \$77 713 95 300 42 268 33 4523 \$77 2250 231 300 46 443 \$8 300 31 265 481 700 73 350 395 350 3	1 2383 0 1925 3 150 0 341 5 158 3 313 0 137 2 2383 0 1925 6 150 0 341 0 137 6 158 0 313 0 1925 6 158 0 313 3 1925 6 217 6 2383 3 1925 8 150 8 150 8 158 9 313 9 158 9 137 0 1925		* * * * * * * * * * * * * * * * * * *		**************************************
Al Mahweet Al	Food Basket Cooking Gas Diesel Oil (Vegetable) Onion Petrol Red Beans Sugar Wheat Flour Food Basket Cooking Gas Diesel Oil (Vegetable) Onion Petrol Red Beans Sugar Wheat Flour Food Basket Cooking Gas Diesel Oil (Vegetable) Onion Petrol Red Beans Sugar Wheat Flour Food Basket Cooking Gas Diesel Oil (Vegetable) Onion Petrol Red Beans Sugar Wheat Flour Food Basket	\$231 2500 350 440 300 350 1250 253 220 4741 3200 428 531 350 365 450 365 450 300 250 4040 3250 4040 3260 4040 327 405 407 407 407 407 407 407 407 407	\$764 \$75 \$764 \$75 \$764 \$75 \$764 \$75 \$764 \$75 \$764 \$75 \$765 \$764 \$75 \$765 \$765 \$764 \$76 \$765 \$765 \$765 \$765 \$765 \$765 \$765 \$766 \$765 \$765 \$765 \$766 \$765 \$765 \$765 \$766 \$765 \$765 \$765 \$766 \$765 \$765 \$766 \$765 \$765 \$766 \$765 \$765 \$766 \$765 \$765 \$766 \$765 \$765 \$766 \$765 \$765 \$766 \$765 \$765 \$766 \$765 \$765 \$766 \$765 \$765 \$766 \$765 \$765 \$767 \$76	No. No.	2383 1925 150 341 217 158 313 214 137 2383 1925 150 341 217 158 313 214 137 2383 1925 150 341 217 2383			\$ \$ \$ \$ \$ \$ \$ \$ \$ \$ \$ \$ \$ \$ \$ \$ \$ \$ \$	**************************************	Sana'a city Sana	Food Basket Cooking Gas Diesel Oil (Vegetable) Onion Petrol Red Beans Sugar Wheat Flour Food Basket Cooking Gas Diesel Oil (Vegetable) Onion Petrol Red Beans Sugar Wheat Flour Food Basket Cooking Gas Diesel Oil (Vegetable) Onion Petrol Red Beans Sugar Wheat Flour Food Basket Cooking Gas Diesel Oil (Vegetable) Onion Petrol Red Beans Sugar Wheat Flour Food Basket	4487 3975 430 465 300 365 775 300 4883 3200 430 465 365 750 265 258 4468 2500 381 435 300 300 250 4288	4480 4550 678 473 250 300 4428 250 4428 250 395 285 285 285 280 4679 290 440 300 300 300 4679	4500 \$24 6000 875 375 \$66 500 611 300 300 325 \$55 775 788 300 40 263 299 4598 \$07 3100 305 375 \$66 461 \$55 313 325 375 \$78 300 42 268 333 265 \$48 4523 \$72 2250 231 300 46 443 \$8 300 31: 265 488 700 73: 350 399 350 399 350 399 350 399 350 562 725 700 315 43:	1 2383 0 1925 3 150 0 341 5 158 3 313 0 214 5 158 6 158 0 341 6 158 6 158 0 341 6 158 1 137 6 158 1 137 6 158 1 137 6 158 1 137 6 138 1 139 1 137 1 1	**************************************	* * * * * * * * * * * * * * * * * * *		**************************************
Amran Al Mahweet Al	Food Basket Cooking Gas Diesel Oil (Vegetable) Onion Petrol Red Beans Sugar Wheat Flour Food Basket Cooking Gas Diesel Oil (Vegetable) Onion Petrol Red Beans Sugar Wheat Flour Food Basket Cooking Gas Diesel Oil (Vegetable) Onion Petrol Red Beans Sugar Wheat Flour Food Basket Cooking Gas Diesel Oil (Vegetable) Onion Petrol Red Beans Sugar Wheat Flour Food Basket Cooking Gas Diesel Oil Oil (Vegetable) Onion Petrol Red Beans Sugar Wheat Flour Food Basket	\$231 2500 350 440 300 1250 220 4741 3200 428 531 350 365 450 300 250 4040 250 4040 404 405 406 407 407 407 408 408 408 409 409 409 409 409 409 409 409	\$764 \$75 \$764 \$75 \$764 \$75 \$764 \$75 \$764 \$75 \$764 \$75 \$765 \$764 \$75 \$765 \$764 \$75 \$765 \$764 \$75 \$766 \$765 \$764 \$765 \$766 \$766 \$766 \$766 \$766 \$766 \$766 \$7	10 2375 5 464 5 5 6 6 6 6 6 6 6 6	2383 1925 150 341 158 313 214 137 2383 1925 150 341 217 158 313 214 137 2383 1925 150 341 217 158 313 214 137 2383			\$ \$ \$ \$ \$ \$ \$ \$ \$ \$ \$ \$ \$ \$ \$ \$ \$ \$ \$	**************************************	Sana'a city Sana	Food Basket Cooking Gas Diesel Oil (Vegetable) Onion Petrol Red Beans Sugar Wheat Flour Food Basket Cooking Gas Diesel Oil (Vegetable) Onion Petrol Red Beans Sugar Wheat Flour Food Basket Cooking Gas Diesel Oil (Vegetable) Onion Petrol Red Beans Sugar Wheat Flour Food Basket Cooking Gas Diesel Oil (Vegetable) Onion Petrol Red Beans Sugar Wheat Flour Food Basket Cooking Gas Diesel Oil (Vegetable) Onion Petrol Red Beans Sugar Wheat Flour Food Basket	4487 3975 430 465 300 365 775 300 4883 3200 430 430 465 363 365 750 265 258 4468 2500 381 435 300 300 250 4288 8500 8500	4480 4550 678 473 250 623 775 623 775 625 623 775 625 623 775 625 623 775 625 623 775 62	4500 \$24 6000 875 375 \$66 500 611 300 300 301 325 \$55 775 78: 300 400 263 29: 4598 \$07 3100 305 315 \$66 461 \$56 313 325 577 3100 402 268 33: 300 400 310 400 310 400 310 305 310 305 310 300 310 305 310 300	1 2383 0 1925 3 150 3 41 5 158 3 313 0 214 6 137 6 158 6 150 6 141 7 150 7 15		* * * * * * * * * * * * * * * * * * *		**************************************
Amran Al Mahweet Al	Food Basket Cooking Gas Diesel Oil (Vegetable) Onion Petrol Red Beans Sugar Wheat Flour Food Basket Cooking Gas Diesel Oil (Vegetable) Onion Petrol Red Beans Sugar Wheat Flour Food Basket Cooking Gas Diesel Oil (Vegetable) Onion Petrol Red Beans Sugar Wheat Flour Food Basket Cooking Gas Diesel Oil (Vegetable) Onion Petrol Red Beans Sugar Wheat Flour Food Basket Cooking Gas Diesel Oil (Vegetable) Onion Petrol Red Beans Sugar Wheat Flour Food Basket	5231 2500 350 440 300 440 300 1250 253 3220 4741 3200 428 531 350 365 450 365 450 365 450 368 638 260 4040 368 638 250 4208	\$764 \$755	13 19 19 19 19 19 19 19	2383 1925 150 341 217 158 313 214 137 2383 1925 150 341 137 2383 1925 150 341 137 2383 1925 150 341 137 2383			\$ \$ \$ \$ \$ \$ \$ \$ \$ \$ \$ \$ \$ \$ \$ \$ \$ \$ \$	**************************************	Sana'a city Sana	Food Basket Cooking Gas Diesel Oil (Vegetable) Onion Petrol Red Beans Sugar Wheat Flour Food Basket Cooking Gas Diesel Oil (Vegetable) Onion Petrol Red Beans Sugar Wheat Flour Food Basket Cooking Gas Diesel Oil (Vegetable) Onion Petrol Red Beans Sugar Wheat Flour Food Basket Cooking Gas Diesel Oil (Vegetable) Onion Petrol Red Beans Sugar Wheat Flour Food Basket	4487 3975 430 465 300 365 775 300 4883 3200 430 430 430 436 365 750 265 258 4468 2500 381 435 300 338 700 438 438 468 8500 343	4480 678 473 250 3200 639 4428 3200 639 4428 250 4428 250 250 250 250 300 300 300 300 300 300 300 3	4500 \$24 6000 875 375 \$66 500 611 300 300 325 \$57 775 781 300 400 263 299 3150 \$66 4598 \$507 313 322 252 \$72 258 \$33 4523 \$77 2250 231 300 46 430 31 265 481 370 730 375 \$66 481 \$70 380 \$70	1 2383 0 1925 3 150 0 341 5 158 3 313 0 1925 6 150 0 341 0 137 2 2383 0 1925 6 150 0 341 6 217 6 158 0 313 3 1925 8 150 1 37 6 2383 3 1925 8 150 1 341 8 217 8 3 158 8 313 9 217 8 3 158 8 313 9 217 9 2183		* * * * * * * * * * * * * * * * * * *		**************************************
Amran Al Mahweet Al	Food Basket Cooking Gas Diesel Oil (Vegetable) Onion Petrol Red Beans Sugar Wheat Flour Food Basket Cooking Gas Diesel Oil (Vegetable) Onion Petrol Red Beans Sugar Wheat Flour Food Basket Cooking Gas Diesel Oil (Vegetable) Onion Petrol Red Beans Sugar Wheat Flour Food Basket Cooking Gas Diesel Oil (Vegetable) Onion Petrol Red Beans Sugar Wheat Flour Food Basket Cooking Gas Diesel Oil (Vegetable) Onion Petrol Red Beans Sugar Wheat Flour Food Basket Cooking Gas Diesel Oil (Vegetable) Onion Petrol Red Beans	\$231 2500 350 440 300 350 1250 253 220 4741 3200 428 531 350 365 450 365 450 365 450 365 450 365 450 365 450 466 375 475 475 475 475 475 475 475 4	\$764 \$75 \$764 \$75 \$764 \$75 \$764 \$75 \$764 \$75 \$764 \$75 \$765 \$765 \$765 \$	No. No.	2383 1925 150 341 217 158 313 214 137 2383 1925 150 341 217 158 313 214 137 2383 1925 150 341 217 2383 1925 150 341 217 158 313 214 137 2383			\$ \$ \$ \$ \$ \$ \$ \$ \$ \$ \$ \$ \$ \$ \$ \$ \$ \$ \$	**************************************	Sana'a city Sana	Food Basket Cooking Gas Diesel Oil (Vegetable) Onion Petrol Red Beans Sugar Wheat Flour Food Basket Cooking Gas Diesel Oil (Vegetable) Onion Petrol Red Beans Sugar Wheat Flour Food Basket Cooking Gas Diesel Oil (Vegetable) Onion Petrol Red Beans Sugar Wheat Flour Food Basket Cooking Gas Diesel Oil (Vegetable) Onion Petrol Red Beans Sugar Wheat Flour Food Basket Cooking Gas Diesel Oil (Vegetable) Onion Fetrol Red Beans Sugar Wheat Flour Food Basket	4487 3975 430 465 300 365 775 300 4883 3200 430 465 365 750 265 258 4468 2500 381 435 300 300 308 500 4288	4480 4550 678 473 250 300 633 775 300 639 4428 445 250 320 445 250 395 4467 280 4679 280 4679 280 4679 280 4679 280 4679 280 4679 280 4679 280 4679 280 4679	4500 \$24 6000 875 375 \$66 500 611 300 300 325 \$55 775 788 300 40 263 299 4598 \$07 3100 305 375 \$66 461 \$55 313 \$25 375 \$78 322 \$72 228 \$23 300 46 443 \$88 572 225 \$28 226 \$29 231 300 46 443 \$88 570 731 350 391 350 391 350 391 350 391 350 355 4850 \$562 775 \$700 785	1 2383 0 1925 3 150 3 41 5 158 3 313 7 2 2383 0 1925 6 150 0 341 6 217 6 158 6 313 6 217 6 158 6 313 6 217 6 158 6 313 6 214 6 3383 6 214 6 3383 6 214 7 317 7 9 2383	***************************************	* * * * * * * * * * * * * * * * * * *		**************************************
Al Mahweet Al	Food Basket Cooking Gas Diesel Oil (Vegetable) Onion Petrol Red Beans Sugar Wheat Flour Food Basket Cooking Gas Diesel Oil (Vegetable) Onion Petrol Red Beans Sugar Wheat Flour Food Basket Cooking Gas Diesel Oil (Vegetable) Onion Petrol Red Beans Sugar Wheat Flour Food Basket Cooking Gas Diesel Oil (Vegetable) Onion Petrol Red Beans Sugar Wheat Flour Food Basket Cooking Gas Diesel Oil (Vegetable) Onion Petrol Red Beans Sugar Wheat Flour Food Basket	\$231 2500 350 440 300 1250 220 4741 3200 428 531 350 365 450 365 404 404 3250 404 406 3250 407 407 408 408 409 409 409 409 409 409 409 409	\$764 \$75	10 2375 5 464 6 6 6 6 6 6 6 6	2383 1925 150 341 217 158 313 214 137 2383 1925 150 341 217 158 313 214 137 2383 1925 150 341 217 158 313 214 137 2383			\$ \$ \$ \$ \$ \$ \$ \$ \$ \$ \$ \$ \$ \$ \$ \$ \$ \$ \$	**************************************	Sana'a city Sana	Food Basket Cooking Gas Diesel Oil (Vegetable) Onion Petrol Red Beans Sugar Wheat Flour Food Basket Cooking Gas Diesel Oil (Vegetable) Onion Petrol Red Beans Sugar Wheat Flour Food Basket Cooking Gas Diesel Oil (Vegetable) Onion Petrol Red Beans Sugar Wheat Flour Food Basket Cooking Gas Diesel Oil (Vegetable) Onion Petrol Red Beans Sugar Cooking Gas Diesel Oil (Vegetable) Onion Petrol Red Beans Sugar Wheat Flour Food Basket	4487 3975 430 465 300 365 775 300 4883 3200 430 430 436 365 750 258 4468 2500 381 435 300 300 250 430 430 466 500 500 500 500 500 500 50	4480 4550 678 473 250 623 775 625 623 775 625 625 775 625 625 77	4500 \$24 6000 875 375 \$66 500 61' 3300 300 3301 300 300 400 263 299 4598 \$507 3100 305 375 \$66 461 \$510 313 325 577 3100 426 313 300 420 268 333 4523 \$72 2250 231 300 458 300 31: 265 48: 700 733 350 39: 350 39	1 2383		* * * * * * * * * * * * * * * * * * *		**************************************
Amran Al Mahweet Al	Food Basket Cooking Gas Diesel Oil (Vegetable) Onion Petrol Red Beans Sugar Wheat Flour Food Basket Cooking Gas Diesel Oil (Vegetable) Onion Petrol Red Beans Sugar Wheat Flour Food Basket Cooking Gas Diesel Oil (Vegetable) Onion Petrol Red Beans Sugar Wheat Flour Food Basket Cooking Gas Diesel Oil (Vegetable) Onion Petrol Red Beans Sugar Wheat Flour Food Basket	\$231 2500 350 440 300 350 1250 220 4741 3200 428 531 350 365 450 365 450 300 250 4040 3250 430 430 430 463 800 430 469 825 298	\$764 \$755 \$764 \$755 \$764 \$755 \$764 \$755 \$764 \$755 \$764 \$755 \$764 \$755 \$764 \$755 \$764 \$755 \$764 \$755 \$765 \$766 \$766 \$766	1	2383 1925 150 341 217 158 313 214 137 2383 1925 150 341 137 2383 1925 150 341 137 2383 1925 150 341 137 2383				**************************************	Sana'a city Sana	Food Basket Cooking Gas Diesel Oil (Vegetable) Onion Petrol Red Beans Sugar Wheat Flour Food Basket Cooking Gas Diesel Oil (Vegetable) Onion Petrol Red Beans Sugar Wheat Flour Food Basket Cooking Gas Diesel Oil (Vegetable) Onion Petrol Red Beans Sugar Wheat Flour Food Basket Cooking Gas Diesel Oil (Vegetable) Onion Petrol Red Beans Sugar Wheat Flour Food Basket	4487 3975 430 465 300 365 775 300 4883 3200 430 465 350 293 4883 465 363 365 750 265 258 4468 2500 381 435 300 338 700 300 338 700 300 300	4480 4550 678 473 250 3200 633 4428 4550 639 4428 4550 639 4458 639 63	4500 \$24 6000 875 375 \$66 500 611 300 300 325 \$57 775 781 300 400 263 299 3100 305 375 \$66 461 \$56 313 325 252 \$77 713 956 300 466 4523 \$77 2250 231 300 35 350 37 350 37 350 37 360 37 37 37 38 38 38 38 38 38 38	1 2383 0 1925 3 150 9 341 9 137 6 158 3 313 9 1925 6 150 0 341 9 137 6 158 0 1925 6 150 0 341 0 137 6 2383 0 1925 6 150 1 341 6 2383 3 1925 8 350 1 341 6 2383 0 1925 6 150 0 341 6 137 6 2383		* * * * * * * * * * * * * * * * * * *		**************************************
Amran Al Mahweet Al	Food Basket Cooking Gas Diesel Oil (Vegetable) Onion Petrol Red Beans Sugar Wheat Flour Food Basket Cooking Gas Diesel Oil (Vegetable) Onion Petrol Red Beans Sugar Wheat Flour Food Basket Cooking Gas Diesel Oil (Vegetable) Onion Petrol Red Beans Sugar Wheat Flour Food Basket Cooking Gas Diesel Oil (Vegetable) Onion Petrol Red Beans Sugar Wheat Flour Food Basket Cooking Gas Diesel Oil (Vegetable) Onion Petrol Red Beans Sugar Wheat Flour Food Basket Cooking Gas Diesel Oil (Vegetable) Oil (Red Beans Sugar Wheat Flour Food Basket Cooking Gas Diesel Oil (Vegetable) Oil (Red Beans Sugar Wheat Flour Food Basket	\$231 2500 350 440 300 350 1250 253 220 4741 3200 428 531 350 365 450 365 450 365 450 365 450 365 450 365 450 365 450 365 450 365 450 365 450 365 450 365 450 465 476 476 476 476 476 476 476 476	\$764 \$75 \$764 \$75 \$764 \$75 \$764 \$75 \$764 \$75 \$764 \$75 \$765 \$765 \$765 \$	No. No.	2383 1925 150 341 217 158 313 214 137 2383 1925 150 341 217 158 313 214 137 2383 1925 150 341 217 158 313 214 137 2383				**************************************	Sana'a city Sana	Food Basket Cooking Gas Diesel Oil (Vegetable) Onion Petrol Red Beans Sugar Wheat Flour Food Basket Cooking Gas Diesel Oil (Vegetable) Onion Petrol Red Beans Sugar Wheat Flour Food Basket Cooking Gas Diesel Oil (Vegetable) Onion Petrol Red Beans Sugar Wheat Flour Food Basket Cooking Gas Diesel Oil (Vegetable) Onion Petrol Red Beans Sugar Wheat Flour Food Basket Cooking Gas Diesel Oil (Vegetable) Onion Petrol Red Beans Sugar Cooking Gas Diesel Oil (Vegetable) Onion Petrol Red Beans Sugar Wheat Flour Food Basket	4487 3975 430 465 300 365 775 300 4883 3200 430 465 363 365 750 258 4468 2500 381 435 300 338 700 300 3488 500 3438 600 500 500 200 1000 400 300	3200 623 775 3200 623 775 3200 623 775 3200 639 4428 250 250 285 280 4478 285 280 4478 285 285 280 4478 285 285 280 4478 440 300 467 478 478 478 478 478 478 478 478 478 47	4500 \$24 6000 875 375 \$6 500 61 375 \$6 500 61 300 300 325 \$55 775 \$8 3100 305 3113 322 573 \$56 461 \$55 313 322 571 \$78 3100 305 310 42 268 33 4523 \$72 250 231 300 45 461 \$55 310 45 310 35 325 \$72 310 35 325 \$77 310 35 325 \$77 310 35 325 \$77 310 42 325 \$77 326 \$77 327 327 328 \$77 328 \$77 329 \$77 320 \$77 3	1 2383 0 1925 3 150 3 41 0 217 5 158 3 313 0 214 6 2383 3 1925 6 150 6 341 6 2383 3 1925 6 150 7 341 7 34		* * * * * * * * * * * * * * * * * * *		**************************************
Amran Al Mahweet Al	Food Basket Cooking Gas Diesel Oil (Vegetable) Onion Petrol Red Beans Sugar Wheat Flour Food Basket Cooking Gas Diesel Oil (Vegetable) Onion Petrol Red Beans Sugar Wheat Flour Food Basket Cooking Gas Diesel Oil (Vegetable) Onion Petrol Red Beans Sugar Wheat Flour Food Basket Cooking Gas Diesel Oil (Vegetable) Onion Petrol Red Beans Sugar Wheat Flour Food Basket	\$231 2500 350 440 300 350 1250 220 4741 3200 428 531 350 365 450 365 450 300 250 4040 3250 430 430 430 463 800 430 469 825 298	\$764 \$755 \$764 \$755 \$764 \$755 \$764 \$755 \$764 \$755 \$764 \$755 \$764 \$755 \$764 \$755 \$764 \$755 \$764 \$755 \$765 \$766 \$766 \$766	No. No.	2383 1925 150 341 217 158 313 214 137 2383 1925 150 341 137 2383 1925 150 341 137 2383 1925 150 341 137 2383				**************************************	Sana'a city Sana	Food Basket Cooking Gas Diesel Oil (Vegetable) Onion Petrol Red Beans Sugar Wheat Flour Food Basket Cooking Gas Diesel Oil (Vegetable) Onion Petrol Red Beans Sugar Wheat Flour Food Basket Cooking Gas Diesel Oil (Vegetable) Onion Petrol Red Beans Sugar Wheat Flour Food Basket Cooking Gas Diesel Oil (Vegetable) Onion Petrol Red Beans Sugar Wheat Flour Food Basket	4487 3975 430 465 300 365 775 300 4883 3200 430 465 350 293 4883 465 363 365 750 265 258 4468 2500 381 435 300 338 700 300 338 700 300 300	3200 623 775 3200 623 775 3200 623 775 3200 639 4428 250 250 285 280 4478 285 280 4478 285 285 280 4478 285 285 280 4478 440 300 467 478 478 478 478 478 478 478 478 478 47	4500 \$24 6000 875 375 \$66 500 611 300 300 325 \$57 775 781 300 400 263 299 3100 305 375 \$66 461 \$56 313 325 252 \$77 713 956 300 466 4523 \$77 2250 231 300 35 350 37 350 37 350 37 360 37 37 37 38 38 38 38 38 38 38	1 2383 0 1925 3 150 3 41 0 217 5 158 3 313 0 214 6 2383 3 1925 6 150 6 341 6 2383 3 1925 6 150 7 341 7 34		* * * * * * * * * * * * * * * * * * *		**************************************
Amran Al Mahweet Al	Food Basket Cooking Gas Diesel Oil (Vegetable) Onion Petrol Red Beans Sugar Wheat Flour Food Basket Cooking Gas Diesel Oil (Vegetable) Onion Petrol Red Beans Sugar Wheat Flour Food Basket Cooking Gas Diesel Oil (Vegetable) Onion Petrol Red Beans Sugar Wheat Flour Food Basket Cooking Gas Diesel Oil (Vegetable) Onion Petrol Red Beans Sugar Wheat Flour Food Basket Cooking Gas Diesel Oil (Vegetable) Onion Petrol Red Beans Sugar Wheat Flour Food Basket Cooking Gas Diesel Oil (Vegetable) Oil (Red Beans Sugar Wheat Flour Food Basket Cooking Gas Diesel Oil (Vegetable) Oil (Red Beans Sugar Wheat Flour Food Basket	\$231 2500 350 440 300 350 1250 253 220 4741 3200 428 531 350 365 450 365 450 365 450 365 450 365 450 365 450 365 450 365 450 365 450 365 450 365 450 365 450 465 476 476 476 476 476 476 476 476	\$764 \$75 \$764 \$75 \$764 \$75 \$764 \$75 \$764 \$75 \$764 \$75 \$765 \$765 \$765 \$	No. No.	2383 1925 150 341 217 158 313 214 137 2383 1925 150 341 217 158 313 214 137 2383 1925 150 341 217 158 313 214 137 2383				**************************************	Sana'a city Sana	Food Basket Cooking Gas Diesel Oil (Vegetable) Onion Petrol Red Beans Sugar Wheat Flour Food Basket Cooking Gas Diesel Oil (Vegetable) Onion Petrol Red Beans Sugar Wheat Flour Food Basket Cooking Gas Diesel Oil (Vegetable) Onion Petrol Red Beans Sugar Wheat Flour Food Basket Cooking Gas Diesel Oil (Vegetable) Onion Petrol Red Beans Sugar Wheat Flour Food Basket Cooking Gas Diesel Oil (Vegetable) Onion Petrol Red Beans Sugar Wheat Flour Food Basket	4487 3975 430 465 300 365 775 300 4883 3200 430 465 363 365 750 258 4468 2500 381 435 300 338 700 300 3488 500 3438 600 500 500 200 1000 400 300	3200 623 775 3200 623 775 3200 623 775 3200 639 4428 250 250 285 280 4478 285 280 4478 285 285 280 4478 285 285 280 4478 440 300 467 478 478 478 478 478 478 478 478 478 47	4500 \$24 6000 875 375 \$66 500 61' 300 300 325 \$57 775 78: 300 40: 263 299 4598 \$07 3100 305 375 \$66 461 \$56 313 32: 255 \$77 713 95: 300 42: 268 33: 4523 \$772 2250 231 300 46: 430 \$70 315 \$8 300 31: 565 48: 7250 700 315 43: 550 \$66 500 700 225 28 300 30: 550 \$65 500 700 318 43: 550 500 700 318 43: 550 500 700 318 43: 550 550 \$65	1 2383 0 1925 3 150 9 341 9 157 6 158 3 313 9 1925 6 150 6 158 6 157 6 158 6 159 6 150 7 17 6 158 7 17 7 17 7 18 7 18 7 18 7 18 7 18 7 1		* * * * * * * * * * * * * * * * * * *		**************************************
Dhamar Amran Al Mahweet Al	Food Basket Cooking Gas Diesel Oil (Vegetable) Onion Petrol Red Beans Sugar Wheat Flour Food Basket Cooking Gas Diesel Oil (Vegetable) Onion Petrol Red Beans Sugar Wheat Flour Food Basket Cooking Gas Diesel Oil (Vegetable) Onion Petrol Red Beans Sugar Wheat Flour Food Basket Cooking Gas Diesel Oil (Vegetable) Onion Petrol Red Beans Sugar Wheat Flour Food Basket	\$231 2500 350 440 300 350 1250 253 220 4741 3200 428 531 350 365 450 365 450 365 450 300 250 4040 3250 430 430 430 430 430 430 430 43	\$764 \$755 \$764 \$755 \$764 \$755 \$764 \$755 \$764 \$755 \$765 \$765 \$765 \$765 \$766 \$765 \$766 \$765 \$766 \$765 \$766 \$765 \$766 \$765 \$766 \$765 \$766 \$765 \$766 \$765 \$766 \$765 \$766 \$765 \$767 \$765 \$766 \$765 \$766 \$765 \$766 \$765 \$766 \$765 \$766 \$765 \$767 \$765 \$766 \$765 \$766 \$765 \$767 \$765 \$766 \$765 \$767 \$765	No. No.	2383 1925 150 341 217 158 313 214 137 2383 1925 150 341 137 2383 150 158 313 214 137 2383 1925 150 341 217 158 313 214 137 2383				**************************************	Sana'a city Sana	Food Basket Cooking Gas Diesel Oil (Vegetable) Onion Petrol Red Beans Sugar Wheat Flour Food Basket Cooking Gas Diesel Oil (Vegetable) Onion Petrol Red Beans Sugar Wheat Flour Food Basket Cooking Gas Diesel Oil (Vegetable) Onion Petrol Red Beans Sugar Wheat Flour Food Basket Cooking Gas Diesel Oil (Vegetable) Onion Petrol Red Beans Sugar Wheat Flour Food Basket Cooking Gas Diesel Oil (Vegetable) Onion Petrol Red Beans Sugar Cooking Gas Diesel Oil (Vegetable) Onion Petrol Red Beans Sugar Wheat Flour Food Basket	4487 3975 430 465 300 365 775 300 4883 3200 430 430 430 430 430 430 4	4480 4550 678 473 250 623 775 300 639 4428 320 639 4428 250 639 445 250 250 300 300 300 300 300 300 300 3	4500 \$24 6000 875 375 \$66 500 61' 300 300 325 \$57 775 78: 300 40: 263 299 4598 \$07 3100 305 375 \$66 461 \$56 313 32: 255 \$77 713 95: 300 42: 268 33: 4523 \$772 2250 231 300 46: 430 \$70 315 \$8 300 31: 565 48: 7250 700 315 43: 550 \$66 500 700 225 28 300 30: 550 \$65 500 700 318 43: 550 500 700 318 43: 550 500 700 318 43: 550 550 \$65	1 2383		* * * * * * * * * * * * * * * * * * *		**************************************
Dhamar Amran Al Mahweet Al	Food Basket Cooking Gas Diesel Oil (Vegetable) Onion Petrol Red Beans Sugar Wheat Flour Food Basket Cooking Gas Diesel Oil (Vegetable) Onion Petrol Red Beans Sugar Wheat Flour Food Basket Cooking Gas Diesel Oil (Vegetable) Onion Petrol Red Beans Sugar Wheat Flour Food Basket Cooking Gas Diesel Oil (Vegetable) Onion Petrol Red Beans Sugar Wheat Flour Food Basket Cooking Gas Diesel Oil (Vegetable) Onion Petrol Red Beans Sugar Wheat Flour Food Basket Cooking Gas Diesel Oil (Vegetable) Oil (Vegetable) Onion Petrol Red Beans Sugar Wheat Flour Food Basket Cooking Gas Diesel Oil (Vegetable) Onion	\$231 2500 350 440 300 350 1250 253 220 4741 3200 428 531 350 365 450 365 450 365 450 4040 368 263 253 400 368 400 368 400 368 400 400 400 400 400 400 400 40	\$764 \$755 \$764 \$755 \$764 \$755 \$764 \$755 \$765 \$767 \$767 \$765 \$767 \$767 \$766 \$767 \$767 \$766 \$767 \$767	No. No.	2383 1925 150 341 217 158 313 214 137 2383 1925 150 341 217 158 313 214 137 2383 1925 150 341 217 158 313 214 137 2383 1925 150 341 217 158 313 214 137 2383			\$ \$ \$ \$ \$ \$ \$ \$ \$ \$ \$ \$ \$ \$ \$ \$ \$ \$ \$	**************************************	Sana'a city Sana	Food Basket Cooking Gas Diesel Oil (Vegetable) Onion Petrol Red Beans Sugar Wheat Flour Food Basket Cooking Gas Diesel Oil (Vegetable) Onion Petrol Red Beans Sugar Wheat Flour Food Basket Cooking Gas Diesel Oil (Vegetable) Onion Petrol Red Beans Sugar Wheat Flour Food Basket Cooking Gas Diesel Oil (Vegetable) Onion Petrol Red Beans Sugar Wheat Flour Food Basket Cooking Gas Diesel Oil (Vegetable) Onion Petrol Red Beans Sugar Wheat Flour Food Basket Cooking Gas Diesel Oil (Vegetable) Onion Petrol Red Beans Sugar Wheat Flour Food Basket Cooking Gas Diesel Oil (Vegetable) Onion Petrol Red Beans Sugar Wheat Flour Food Basket	4487 3975 430 465 300 365 775 300 293 4883 3200 430 430 430 365 750 265 258 4468 2500 381 435 300 300 250 420 400 5000 420	4480 4550 678 473 250 623 775 300 250 4428 3200 639 4428 4450 250 285 280 4679 250 200 300 250 4508 8375 3600 500 1000 3633 600 500 1000 3633 600 500 1000 3633 600 500 1000 3633 600 500 1000 3633 600 500 1000 3633 600 500 1000 1000 1000 1000 1000 1000 1	4500 \$24 4500 \$24 6000 875 375 \$66 500 61' 3300 300 3301 300 325 \$55 775 78: 3300 40: 263 29: 4598 \$07 3100 305 375 \$66 461 \$56 313 \$32: 268 33: 325 \$77 713 95: 3300 42: 268 33: 4523 \$72 2250 231 304 \$66 481 300 31: 265 48: 700 73: 350 39: 350 50	1 2383 0 1925 3 150 9 341 9 217 6 158 8 313 9 214 9 150 9 313 6 217 6 158 6 137 6 158 6 137 6 158 6 217 6 158 7 150 7 150 7 151 7 1		* * * * * * * * * * * * * * * * * * *		**************************************
Dhamar Amran Al Mahweet Al	Food Basket Cooking Gas Diesel Oil (Vegetable) Onion Petrol Red Beans Sugar Wheat Flour Food Basket Cooking Gas Diesel Oil (Vegetable) Onion Petrol Red Beans Sugar Wheat Flour Food Basket Cooking Gas Diesel Oil (Vegetable) Onion Petrol Red Beans Sugar Wheat Flour Food Basket Cooking Gas Diesel Oil (Vegetable) Onion Petrol Red Beans Sugar Wheat Flour Food Basket Cooking Gas Diesel Oil (Vegetable) Onion Petrol Red Beans Sugar Wheat Flour Food Basket Cooking Gas Diesel Oil (Vegetable) Onion Petrol Red Beans Sugar Wheat Flour Food Basket Cooking Gas Diesel Oil (Vegetable) Onion Petrol Red Beans Sugar Wheat Flour Food Basket	\$231 2500 350 440 300 1250 220 4741 3200 428 531 350 365 450 250 4040 250 4040 368 638 263 263 263 263 263 263 263 263	\$764 \$75 \$764 \$75 \$764 \$75 \$764 \$75 \$764 \$75 \$764 \$75 \$765 \$765 \$765 \$	No. No.	2383 1925 150 341 217 158 313 214 137 2383 1925 150 341 217 158 313 214 137 2383 1925 150 341 217 158 313 214 137 2383 1925 150 341 217 158 313 214 137 2383 1925 150 341 217 158 313 214 137 2383			\$ \$ \$ \$ \$ \$ \$ \$ \$ \$ \$ \$ \$ \$ \$ \$ \$ \$ \$	+ + + + + + + + + + + + + + + + + + +	Soqatra Shabwa Sana'a city Sana	Food Basket Cooking Gas Diesel Oil (Vegetable) Onion Petrol Red Beans Sugar Wheat Flour Food Basket Cooking Gas Diesel Oil (Vegetable) Onion Petrol Red Beans Sugar Wheat Flour Food Basket Cooking Gas Diesel Oil (Vegetable)	4487 3975 430 465 300 365 775 300 4883 3200 430 465 363 365 750 265 258 4468 2500 381 435 300 250 4288 8500 343 600 200 1000 400 500 500 500 500 500	4480 4550 678 473 250 25	4500 \$24 6000 875 375 \$56 375 \$56 500 611 300 300 325 \$55 775 781 3100 305 3375 \$56 461 \$57 313 352 325 \$57 713 957 300 461 443 \$58 300 315 2250 231 300 466 443 \$58 300 315 265 481 700 737 330 355 7250 700 315 431 550 700 225 28 1000 100 316 431 550 562 7250 700 25 28 1000 100 316 431 350 391 350	1 2383		* * * * * * * * * * * * * * * * * * *		**************************************
Dhamar Amran Al Mahweet Al	Food Basket Cooking Gas Diesel Oil (Vegetable) Onion Petrol Red Beans Sugar Wheat Flour Food Basket Cooking Gas Diesel Oil (Vegetable) Onion Petrol Red Beans Sugar Wheat Flour Food Basket Cooking Gas Diesel Oil (Vegetable) Oil (Vegetable) Onion Petrol Red Beans Sugar Wheat Flour Food Basket Cooking Gas Diesel Oil (Vegetable) Onion Petrol Red Beans Sugar Wheat Flour Food Basket Cooking Gas Diesel Oil (Vegetable) Onion Petrol Red Beans Sugar Wheat Flour Food Basket Cooking Gas Diesel Oil (Vegetable) Onion Petrol Red Beans Sugar Wheat Flour Food Basket Cooking Gas Diesel Oil (Vegetable) Onion Petrol Red Beans Sugar Wheat Flour Food Basket	\$231 2500 350 440 300 350 1250 220 4741 3200 428 531 350 365 450 365 450 365 450 365 450 368 430 440 328 400 368 638 430 440 440 440 440 440 440 440	\$764 \$755 \$764 \$755 \$764 \$755 \$764 \$755 \$764 \$755 \$765 \$765	10 10 10 10 10 10 10 10	2383 1925 150 341 217 158 313 214 137 2383 1925 150 341 217 158 313 214 137 2383 1925 150 341 217 158 313 214 137 2383				**************************************	Soqatra Shabwa Sana'a city Sana	Food Basket Cooking Gas Diesel Oil (Vegetable) Onion Petrol Red Beans Sugar Wheat Flour Food Basket Cooking Gas Diesel Oil (Vegetable) Onion Petrol Red Beans Sugar Wheat Flour Food Basket Cooking Gas Diesel Oil (Vegetable) Oil (Vegetable) Onion Petrol Red Beans Sugar Wheat Flour Food Basket Cooking Gas Diesel Oil (Vegetable) Onion Petrol Red Beans Sugar Wheat Flour Food Basket Cooking Gas Diesel Oil (Vegetable) Onion Petrol Red Beans Sugar Wheat Flour Food Basket Cooking Gas Diesel Oil (Vegetable) Onion Petrol Red Beans Sugar Wheat Flour Food Basket	4487 3975 430 465 300 365 775 300 4883 3200 430 430 430 430 4365 750 258 4468 2500 381 435 300 250 4288 8500 343 600 500 200 400 300 509 509 5000	4480 4550 678 473 250 25	4500 \$24 4500 \$254 6000 875 375 \$66 375 \$66 600 875 375 \$66 400 325 375 \$78 300 400 263 299 4598 \$507 3100 305 375 \$66 461 \$50 313 325 255 \$77 713 95 300 426 325 \$77 2250 231 300 45 300 30 355 452 255 \$77 255 \$78 255 \$77 255 \$78 255 \$77 255 \$7	1 2383		* * * * * * * * * * * * * * * * * * *		**************************************
Dhamar Amran Al Mahweet Al	Food Basket Cooking Gas Diesel Oil (Vegetable) Onion Petrol Red Beans Sugar Wheat Flour Food Basket Cooking Gas Diesel Oil (Vegetable) Onion Petrol Red Beans Sugar Wheat Flour Food Basket Cooking Gas Diesel Oil (Vegetable) Onion Petrol Red Beans Sugar Wheat Flour Food Basket Cooking Gas Diesel Oil (Vegetable) Onion Petrol Red Beans Sugar Wheat Flour Food Basket Cooking Gas Diesel Oil (Vegetable) Onion Petrol Red Beans Sugar Wheat Flour Food Basket Cooking Gas Diesel Oil (Vegetable) Onion Petrol Red Beans Sugar Wheat Flour Food Basket Cooking Gas Diesel Oil (Vegetable) Cooking Gas Diesel Oil (Vegetable) Cooking Gas Diesel Oil (Vegetable) Onion	\$231 2500 350 440 300 350 1250 253 220 4741 3200 428 531 350 365 450 365 450 365 450 365 450 368 450 368 450 368 450 368 450 450 468 478 478 478 478 478 478 478 47	\$764 \$755 \$764 \$755 \$764 \$755 \$764 \$755 \$765 \$765 \$765 \$765 \$765 \$765 \$765 \$765 \$765 \$765 \$765 \$765 \$765 \$765 \$765 \$765 \$765 \$765 \$765 \$765 \$765 \$765 \$765 \$765 \$765 \$765 \$765 \$765 \$765 \$765 \$765 \$765 \$765 \$765 \$765 \$765 \$765 \$765 \$765 \$765 \$765 \$765 \$765 \$765 \$765 \$765 \$765 \$765 \$765 \$765 \$765 \$76	1	2383 1925 150 341 217 158 313 214 137 2383 1925 150 341 217 158 313 214 137 2383 1925 150 341 217 158 313 214 137 2383 1925 150 341 217 158 313 214 137 2383			\$ \$ \$ \$ \$ \$ \$ \$ \$ \$ \$ \$ \$ \$ \$ \$ \$ \$ \$	+ + + + + + + + + + + + + + + + + + +	Sana'a city Sana	Food Basket Cooking Gas Diesel Oil (Vegetable) Onion Petrol Red Beans Sugar Wheat Flour Food Basket Cooking Gas Diesel Oil (Vegetable) Onion Petrol Red Beans Sugar Wheat Flour Food Basket Cooking Gas Diesel Oil (Vegetable) Onion Petrol Red Beans Sugar Wheat Flour Food Basket Cooking Gas Diesel Oil (Vegetable) Onion Petrol Red Beans Sugar Wheat Flour Food Basket Cooking Gas Diesel Oil (Vegetable) Onion Petrol Red Beans Sugar Wheat Flour Food Basket Cooking Gas Diesel Oil (Vegetable) Onion Petrol Red Beans Sugar Wheat Flour Food Basket Cooking Gas Diesel Oil (Vegetable) Onion Petrol Red Beans Sugar Wheat Flour Food Basket	4487 3975 430 465 300 365 775 300 4883 3200 430 465 363 365 750 265 258 4468 2500 381 435 300 250 4288 8500 343 600 200 1000 300 5491	4480 4550 678 473 250 300 633 775 300 639 4428 320 639 4428 250 595 750 250 4428 250 4679 250 300 300 300 300 300 300 300 3	4500 \$24 6000 875 375 \$56 375 \$56 500 611 300 300 325 \$57 775 781 300 400 263 299 3100 305 375 \$66 461 \$57 313 325 325 \$57 713 957 300 426 443 \$58 300 466 443 \$58 300 305 4523 \$72 2250 231 300 466 443 \$58 300 305 4523 \$57 7250 \$700 315 431 550 562 7250 700 316 431 300 301 317 350 395 350 595 567 5750 570 318 435 350 559 5875 \$562 350 \$505 550 \$505	1 2383		* * * * * * * * * * * * * * * * * * *		**************************************
Amran Al Mahweet Al	Food Basket Cooking Gas Diesel Oil (Vegetable) Onion Petrol Red Beans Sugar Wheat Flour Food Basket Cooking Gas Diesel Oil (Vegetable) Onion Petrol Red Beans Sugar Wheat Flour Food Basket Cooking Gas Diesel Oil (Vegetable) Onion Petrol Red Beans Sugar Wheat Flour Food Basket Cooking Gas Diesel Oil (Vegetable) Onion Petrol Red Beans Sugar Wheat Flour Food Basket Cooking Gas Diesel Oil (Vegetable) Onion Petrol Red Beans Sugar Wheat Flour Food Basket Cooking Gas Diesel Oil (Vegetable) Onion Petrol Red Beans Sugar Cooking Gas Diesel Oil (Vegetable) Onion Petrol Red Beans Sugar Cooking Gas Diesel Oil (Vegetable) Onion Petrol Red Beans Sugar	\$231 2500 350 440 300 350 1250 253 220 4741 3200 428 531 350 365 450 365 450 365 450 368 463 368 463 368 463 474 474 474 474 474 474 474 47	\$764 \$755	10 10 10 10 10 10 10 10	2383 1925 150 341 217 158 313 214 137 2383 1925 150 341 217 158 313 214 137 2383 1925 150 341 217 158 313 214 137 2383 1925 150 341 217 158 313 214 137 2383			\$ \$ \$ \$ \$ \$ \$ \$ \$ \$ \$ \$ \$ \$ \$ \$ \$ \$ \$	+ + + + + + + + + + + + + + + + + + +	Soqatra Shabwa Sana'a city Sana	Food Basket Cooking Gas Diesel Oil (Vegetable) Onion Petrol Red Beans Sugar Wheat Flour Food Basket Cooking Gas Diesel Oil (Vegetable) Onion Petrol Red Beans Sugar Wheat Flour Food Basket Cooking Gas Diesel Oil (Vegetable) Onion Petrol Red Beans Sugar Wheat Flour Food Basket Cooking Gas Diesel Oil (Vegetable) Onion Petrol Red Beans Sugar Wheat Flour Food Basket Cooking Gas Diesel Oil (Vegetable) Onion Petrol Red Beans Sugar Wheat Flour Food Basket Cooking Gas Diesel Oil (Vegetable) Onion Petrol Red Beans Sugar Wheat Flour Food Basket Cooking Gas Diesel Oil (Vegetable) Onion Petrol Red Beans Sugar Wheat Flour Food Basket	4487 3975 430 465 300 365 775 300 293 4883 3200 430 430 430 365 750 265 258 4468 2500 381 435 300 300 250 420 5000 420 5000 5000 420 5000	4480 4550 678 473 250 623 775 300 250 4428 3200 639 4428 250 595 280 4679 2500 300 250 285 280 4679 2500 300 250 265 275 285 280 2679 275 285 280 280 280 280 280 280 280 280 280 280	4500 \$24 4500 \$27 4500 \$27 4500 \$875 375 \$66 500 \$61 330 \$300 300 \$300 300 \$300 4598 \$507 3100 \$305 375 \$66 461 \$50 313 \$52 258 \$77 713 \$95 3300 \$40 340 \$36 345 350 \$29 4598 \$30 4598 \$30 4598 \$507 4598 \$300 4598 \$598 4598 \$300	1 2383		* * * * * * * * * * * * * * * * * * *		**************************************
Dhamar Amran Al Mahweet Al	Food Basket Cooking Gas Diesel Oil (Vegetable) Onion Petrol Red Beans Sugar Wheat Flour Food Basket Cooking Gas Diesel Oil (Vegetable) Onion Petrol Red Beans Sugar Wheat Flour Food Basket Cooking Gas Diesel Oil (Vegetable) Oil (Vegetable) Oil (Vegetable) Oil (Vegetable) Onion Petrol Red Beans Sugar Wheat Flour Food Basket Cooking Gas Diesel Oil (Vegetable) Onion Petrol Red Beans Sugar Wheat Flour Food Basket Cooking Gas Diesel Oil (Vegetable) Onion Petrol Red Beans Sugar Wheat Flour Food Basket Cooking Gas Diesel Oil (Vegetable) Onion Petrol Red Beans Sugar Wheat Flour Food Basket Cooking Gas Diesel Oil (Vegetable) Onion Petrol Red Beans Sugar Wheat Flour Food Basket	\$231 2500 350 440 300 350 1250 253 3200 4741 3200 428 531 350 365 450 365 450 365 450 368 638 263 250 4208 8000 430 463 313 469 825 298 258 4577 2250 305 388 244 300 700	\$764 \$755	10 10 10 10 10 10 10 10	2383 1925 150 341 217 158 313 214 137 2383 1925 150 341 217 158 313 214 137 2383 1925 150 341 217 158 313 214 137 2383 1925 150 341 217 158 313 214 137 2383			\$ \$ \$ \$ \$ \$ \$ \$ \$ \$ \$ \$ \$ \$ \$ \$ \$ \$ \$	**************************************	Soqatra Shabwa Sana'a city Sana	Food Basket Cooking Gas Diesel Oil (Vegetable) Onion Petrol Red Beans Sugar Wheat Flour Food Basket Cooking Gas Diesel Oil (Vegetable) Onion Petrol Red Beans Sugar Wheat Flour Food Basket Cooking Gas Diesel Oil (Vegetable) Oil (Vegetable) Oil (Vegetable) Oil (Vegetable) Onion Petrol Red Beans Sugar Wheat Flour Food Basket Cooking Gas Diesel Oil (Vegetable) Onion Petrol Red Beans Sugar Wheat Flour Food Basket Cooking Gas Diesel Oil (Vegetable) Onion Petrol Red Beans Sugar Wheat Flour Food Basket Cooking Gas Diesel Oil (Vegetable) Onion Petrol Red Beans Sugar Wheat Flour Food Basket	4487 3975 430 465 300 365 775 300 4883 3200 430 430 465 363 365 750 258 4468 2500 381 435 250 4288 8500 340 500 500 500 500 500 500	4480 4550 678 473 2500 639 4428 639 4458 639 4458 639	4500 \$24 4500 \$25 4500 875 375 \$66 500 611 300 300 301 325 \$55 775 \$78 3100 305 3175 \$66 461 \$56 313 \$32 255 \$77 713 \$95 300 \$46 4528 \$57 2250 \$231 300 \$46 4530 \$36 300 \$3	1 2383		* * * * * * * * * * * * * * * * * * *		**************************************
Dhamar Amran Al Mahweet Al	Food Basket Cooking Gas Diesel Oil (Vegetable) Onion Petrol Red Beans Sugar Wheat Flour Food Basket Cooking Gas Diesel Oil (Vegetable) Onion Petrol Red Beans Sugar Wheat Flour Food Basket Cooking Gas Diesel Oil (Vegetable) Onion Petrol Red Beans Sugar Wheat Flour Food Basket Cooking Gas Diesel Oil (Vegetable) Onion Petrol Red Beans Sugar Wheat Flour Food Basket Cooking Gas Diesel Oil (Vegetable) Onion Petrol Red Beans Sugar Wheat Flour Food Basket Cooking Gas Diesel Oil (Vegetable) Onion Petrol Red Beans Sugar Cooking Gas Diesel Oil (Vegetable) Onion Petrol Red Beans Sugar Cooking Gas Diesel Oil (Vegetable) Onion Petrol Red Beans Sugar	\$231 2500 350 440 300 350 1250 253 220 4741 3200 428 531 350 365 450 365 450 365 450 368 463 368 463 368 463 474 474 474 474 474 474 474 47	\$764 \$755	1	2383 1925 150 341 217 158 313 214 137 2383 1925 150 341 217 158 313 214 137 2383 1925 150 341 217 158 313 214 137 2383 1925 150 341 217 158 313 214 137 2383				+ + + + + + + + + + + + + + + + + + +	Soqatra Shabwa Sana'a city Sana	Food Basket Cooking Gas Diesel Oil (Vegetable) Onion Petrol Red Beans Sugar Wheat Flour Food Basket Cooking Gas Diesel Oil (Vegetable) Onion Petrol Red Beans Sugar Wheat Flour Food Basket Cooking Gas Diesel Oil (Vegetable) Onion Petrol Red Beans Sugar Cooking Gas Diesel Oil (Vegetable) Onion Petrol Red Beans Sugar Wheat Flour Food Basket Cooking Gas Diesel Oil (Vegetable) Onion Petrol Red Beans Sugar Wheat Flour Food Basket Cooking Gas Diesel Oil (Vegetable) Onion Petrol Red Beans Sugar Wheat Flour Food Basket Cooking Gas Diesel Oil (Vegetable) Onion Petrol Red Beans Sugar Wheat Flour Food Basket	4487 3975 430 465 300 365 775 300 4883 3200 430 465 350 4883 465 500 361 363 365 750 265 258 4468 2500 381 435 300 250 4288 8500 343 600 200 1000 500 400 300 5491	4480 4550 678 473 2500 639 4428 639 4458 639 4458 639	4500 \$24 4500 \$254 6000 875 375 \$66 500 61' 330 300 300 300 300 325 \$55 775 78: 3300 40: 263 29: 4598 \$07 3100 305 375 \$66 461 \$50 313 \$25 268 33: 325 \$77 713 \$95: 3300 42: 268 33: 4523 \$72 2250 231 300 30: 340 \$559 5875 \$62 350 \$52 475 \$67: 330 \$71 343 39: 345 39: 346 39: 347 39: 348	1 2383		* * * * * * * * * * * * * * * * * * *		**************************************

	F	
	poo.	
	orld	
Ā	Š ≫	D.
1700		
3	>> 7	7)

Annex 2: Average retail prices by commodity during current month (May 2019) and previous months

				Durent	ous Period			Direction	of Change						D	ue Barria			Discont	of Ch	
Commodity	Governorate	Current	IM			Pre-Crisis	(+/- 5%)	(+/-10%)	(+/-10%)	(+/-10%)	Commodity	Governorate	Current	1.14		us Period	Pro Cala	(+/- 5%)	(+/-10%)	of Change (+/-10%)	(+/-10%)
	Abo	Month		3 M	6 M		I M	3 M	6 M	Pre-Crisis			Month	IM	3 M	6 M	Pre-Crisis	I M	3 M	6 M	Pre-Crisis
	Abyan Addaleh	415 421	416 401	421 431	553 500	341 341	-	-	÷	r r		Abyan Addaleh	800 800	875 800	938 800	838 950	313 313	•	V		P
	Aden	425	425	400	588	341	-	_	Ų	÷		Aden	1000	1000	1000	900	313		-	•	•
	Al Baidha Al Hodieda	468 400	468 413	454 480	583 614	341 341	-	-	4	P		Al Baidha Al Hodieda	625 950	750 963	625 900	775 888	313 313	•	-	V	r r
	Al Jawf	550	550	550	625	341	-	-		•		Al Jawf	500	500	500	750	313	-	-	÷	Ŷ
_	Al Mahra Al Mahweet	440 531	440 550	350 444	500 669	341 341	-	P	÷	P P		Al Mahra Al Mahweet	1250 450		1000 600	805 613	313 313	4 4	φ ψ	4	A
Oil (Vegetable)	Amran	443	500	500	651	341	÷	4	ų.	4	v	Amran	638	850	500	738	313	· ·	4	4	T
etak	Dhamar Hadramout	463	455 393	465 432	606 555	341 341	-	-	÷	r r	Beans	Dhamar Hadramout	825 700	1000 700	825 821	950 788	313 313	ų.	<u> </u>	ų.	Ŷ
ege	Hajja	475	465	468	681	341	-	=	4	т ф		Hajja	700	688	700	725	313	-	-	-	f f
2	lbb Laheg	466 421	445 425	450 416	594 523	341 341		-	4	^	Red	lbb Laheg	800 900	800 900	900 850	875 900	313 313		4	_	•
ō	Mareb	450	450	450	594	341	-	-	4	T P		Mareb	700	700	613	663	313	-	<u> </u>	-	P
	Rayma Sa'ada	528 425	540 425	544 444	671 550	341 341	-	-	4	P		Rayma Sa'ada	1000	1000	800	900	313 313	-	^	•	^
	Sana'a	465	473	500	619	341	-		4	т •		Sana'a	613 775	550 775	550 775	788	313	<u>•</u>	<u>+</u>	-	f f
	Sana'a city Shabwa	465 435	445 440	461 443	550 581	341 341	-	-	4	Ŷ		Sana'a city	750	750	713	950	313	-	-		•
	Soqatra	600	600	550	650	341	-	-	_	^		Shabwa Soqatra	700 1000	850 1000	700 1000	738 1000	313 313	-	-	-	^
	Taiz	500	476	475	675	341			₩	Ŷ		Taiz	863	900	800	975	313			ψ	Ŷ
		Current		Previo	us Period			Direction	of Change				Current		Previo	us Period				of Change	
Commodity	Governorate	Month	IM	3 M	6 M	Pre-Crisis	(+/- 5%) I M	(+/-10%) 3 M	(+/-10%) 6 M	(+/-10%) Pre-Crisis	Commodity	Governorate	Month	IM	3 M	6 M	Pre-Crisis	(+/- 5%) I M	(+/-10%) 3 M	(+/-10%) 6 M	(+/-10%) Pre-Crisis
	Abyan	370	361	285	506	150	-	3 F1	₩	Pre-Crisis		Abyan	360	329	275	450	158	Ŷ	•	₩	↑ Pre-Crisis
	Addaleh	360	366	306	429	150	_	A		A		Addaleh	325	348	275	435	158	₩	^		^
	Aden Al Baidha	360 430	373 428	318 374	413 541	150 150	-	P	4	^		Aden Al Baidha	315 365	304 371	289 321	379 521	158 158	-	•	4	^
	Al Hodieda	450	636	315	548	150	· ·	Ŷ	₩	Ŷ		Al Hodieda	374	516	325	531	158	ŵ	•	ψ	•
	Al Jawf Al Mahra	243 350	230 350	180 275	210 464	150 150	<u>+</u>	P	4	P		Al Jawf Al Mahra	220 350	213 350	180 285	210 481	158 158	-	P	-	^
	Al Mahweet	428	428	395	640	150	-		V	4		Al Mahweet	365	716	330	619	158	÷	•		A
	Amran Dhamar	430 430	498 579	330 375	568 538	150 150	÷	P	÷	r r		Amran Dhamar	368 469	464 610	335 325	556 521	158 158	÷	•	÷	^
Diesel	Hadramout	305	303	260	386	150		т •	4	т •	etrol	Hadramout	300	300	265	440	158	-	↑	ų.	↑
Die	Hajja Ibb	430 430	426 430	369 375	564 554	150 150		•		^	Pet	Hajja Ibb	365 365	654 366	319 325	556 540	158 158	ų.	A	÷	^
	Laheg	353	375	310	463	150		Φ	4	^		Laheg	315	290	275	448	158	•	T	4	T P
	Mareb	175	219	200	413	150		ų.	ų.	Ŷ		Mareb	175	175	175	238	158	-	-		^
	Rayma Sa'ada	475 430	650 430	380	600 580	150 150	-	P	4	r r		Rayma Sa'ada	469 365	735 365	375 330	613 575	158 158	<u> </u>	P	4	^
	Sana'a	430	678	375	563	150	- W	Ŷ	· ·	^		Sana'a	365	623	325	556	158	⊕	•	ψ	•
	Sana'a city Shabwa	430 381	639 395	375 300	565 463	150 150		P	4	r r		Sana'a city Shabwa	365 338	595 340	325 265	575 488	158 158	<u></u>	P	4	^
	Soqatra	343	343	315	435	150								200	225	281	158		4	- U	φ
			_	_	_	_				•		Soqatra	200	_		_				_	
	Taiz	420	409	350	526	150	-	Ŷ		^		Soqatra Taiz	393	410	320	513	158	-	•	₩	^
Commodity	Taiz Governorate	Current	409	350 Previo	526 us Period	150					Commodity	<u> </u>	393 Current	410	320 Previo	513 us Period	158		•	_	
Commodity	Governorate	Current Month	409	350 Previo	526 ous Period 6 M	150	(+/- 5%)	Direction	of Change (+/-10%) 6 M	^	Commodity	Taiz Governorate	393 Current Month	410	320 Previo	513 us Period 6 M	158 Pre-Crisis	(+/- 5%)	Direction (+/-10%)	of Change (+/-10%) 6 M	(+/-10%) Pre-Crisis
Commodity		Current	409	350 Previo	526 us Period	150	(+/- 5%)	Direction (+/-10%)	of Change (+/-10%)	(+/-10%)	Commodity	Taiz	393 Current	410	320 Previo	513 us Period	158	(+/- 5%)	Direction (+/-10%)	of Change (+/-10%)	(+/-10%)
Commodity	Abyan Addaleh Aden	Current Month 300 375 275	1 M 300 300 238	350 Previo 3 M 400 300 225	526 6 M 450 400 375	150 Pre-Crisis 217 217 217	(+/- 5%) I M	Direction (+/-10%) 3 M	of Change (+/-10%) 6 M	(+/-10%) Pre-Crisis	Commodity	Governorate Abyan Addaleh Aden	393 Current Month 2500 2500 4500	410 I M 2500 2625 4500	320 Previo 3 M 2500 2500 2500	513 us Period 6 M 2875 2150 3250	158 Pre-Crisis 1925 1925 1925	(+/- 5%) I M	Direction (+/-10%) 3 M =	of Change (+/-10%) 6 M	(+/-10%) Pre-Crisis
Commodity	Governorate Abyan Addaleh	Current Month 300 375 275 275	409 I M 300 300 238 275	350 Previo 3 M 400 300 225 325	526 6 M 450 400 375 338	150 Pre-Crisis 217 217 217 217	(+/- 5%) I M =	Direction (+/-10%) 3 M	⊕ of Change (+/-10%) 6 M ⊕ □ ⊎ □	(+/-10%) Pre-Crisis	Commodity	Governorate Abyan Addaleh	393 Current Month 2500 2500 4500 5750	410 I M 2500 2625 4500 5775	320 Previo 3 M 2500 2500 2500 2500 5500	513 us Period 6 M 2875 2150 3250 5500	158 Pre-Crisis 1925 1925 1925 1925	(+/- 5%) I M	Direction (+/-10%) 3 M =	of Change (+/-10%) 6 M	(+/-10%) Pre-Crisis
Commodity	Abyan Addaleh Aden Al Baidha Al Hodieda Al Jawf	Current Month 300 375 275 275 275 275 300	1 M 300 300 238 275 300 275	350 Previo 3 M 400 300 225 325 275 200	526 sus Period 6 M 450 400 375 338 350 175	150 Pre-Crisis 217 217 217 217 217 217	(+/- 5%) I M	Direction (+/-10%) 3 M 4	⊕ of Change (+/-10%) 6 M ⊕ ⊕ ⊕ ⊕	(+/-10%) Pre-Crisis	Commodity	Governorate Abyan Addaleh Aden Al Baidha Al Hodieda Al Jawf	393 Current Month 2500 2500 4500 5750 3775 2150	2500 2625 4500 5775 4150 2000	320 Previo 3 M 2500 2500 2500 2500 3925 2000	513 us Period 6 M 2875 2150 3250 5500 6000 2200	158 Pre-Crisis 1925 1925 1925 1925 1925 1925	(+/- 5%) I M	Direction (+/-10%) 3 M	of Change (+/-10%) 6 M	(+/-10%) Pre-Crisis
Commodity	Abyan Addaleh Aden Al Baidha Al Hodieda	Current Month 300 375 275 275 275	I M 300 300 238 275 300 275 300	350 Previo 3 M 400 300 225 325 275 200 413	526 6 M 450 400 375 338 350	150 Pre-Crisis 217 217 217 217 217 217 217 21	(+/- 5%) I M	Direction (+/-10%) 3 M 4	⊕ of Change (+/-10%) 6 M ⊕ □ ⊎ □	(+/-10%) Pre-Crisis	Commodity	Governorate Abyan Addaleh Aden Al Baidha Al Hodieda Al Jawf Al Mahra	393 Current Month 2500 2500 4500 5750 3775 2150 2500	1 M 2500 2625 4500 5775 4150 2000 2500	320 Previo 3 M 2500 2500 2500 5500 3925 2000 2500	513 us Period 6 M 2875 2150 3250 5500 6000 2200 2375	158 Pre-Crisis 1925 1925 1925 1925 1925 1925 1925	(+/- 5%) I M	Direction (+/-10%) 3 M	of Change (+/-10%) 6 M	(+/-10%) Pre-Crisis
Commodity	Abyan Addaleh Aden Al Baidha Al Hodieda Al Jawf Al Mahra Al Mahweet Amran	Current Month 300 375 275 275 275 300 300 350 400	300 300 238 275 300 275 300 300 325	350 Previo 3 M 400 300 225 325 275 200 413 300 325	526 450 450 400 375 338 350 175 500 338 350	Pre-Crisis 217 217 217 217 217 217 217 217 217 21	(+/- 5%) I M	Direction (+/-10%) 3 M 4 4 4 4 6 6 6 6 6 7 7 7 7 7 7 7 7 7 7 7	# of Change (+/-10%) 6 M # # # # # # # # # # # # # # # # # #	(+/-10%) Pre-Crisis		Abyan Addaleh Aden Al Baidha Al Hodieda Al Jawf Al Mahra Al Mahweet Amran	393 Current Month 2500 2500 4500 5750 3775 2150 2500 3200 3250	2500 2625 4500 5775 4150 2000 2500 3200 3000	320 Previo 3 M 2500 2500 2500 5500 3925 2000 2500 3200 3375	513 us Period 6 M 2875 2150 3250 5500 6000 2200 2375 3525 7500	Pre-Crisis 1925 1925 1925 1925 1925 1925 1925 192	(+/- 5%) I M	Direction (+/-10%) 3 M	# of Change (+/-10%) 6 M # # # # # # # # # # # # # # # # # # #	(+/-10%) Pre-Crisis A A A A A A
	Abyan Addaleh Aden Al Baidha Al Hodieda Al Jawf Al Mahra Al Mahweet	Current Month 300 375 275 275 275 300 300 350	I M 300 300 238 275 300 275 300 300	350 Previo 3 M 400 300 225 325 275 200 413 300	526 6 M 450 400 375 338 350 175 500 338	Pre-Crisis 217 217 217 217 217 217 217 217 217 21	(+/- 5%) I M	Direction (+/-10%) 3 M	# of Change (+/-10%) 6 M # # # # # # # # # # # # # # # # # #	(+/-10%) Pre-Crisis Pre-Crisis Pre-Crisis Pre-Crisis Pre-Crisis	Gas	Abyan Addaleh Aden Al Baidha Al Hodieda Al Jawf Al Mahra Al Mahweet	393 Current Month 2500 2500 4500 5750 3775 2150 2500 3200	2500 2625 4500 5775 4150 2000 2500 3200	320 Previo 3 M 2500 2500 2500 5500 3925 2000 2500 3200	513 us Period 6 M 2875 2150 3250 5500 6000 2200 2375 3525	Pre-Crisis 1925 1925 1925 1925 1925 1925 1925 1925	(+/- 5%) I M	Direction (+/-10%) 3 M	# of Change (+/-10%) 6 M # # # # # # # # # # # # # # # # # #	(+/-10%) Pre-Crisis A A A A A A A A A A A A A A A A A
	Abyan Addaleh Aden Al Baidha Al Hodieda Al Jawf Al Mahra Al Mahra Al Mahra Hadramout Hajja	Current Month 300 375 275 275 275 300 300 350 400 313 244 300	300 300 238 275 300 275 300 300 325 225 219	350 Previo 3 M 400 300 225 325 275 200 413 300 325 275	526 450 450 400 375 338 350 175 500 338 350 325 338 300	150 Pre-Crisis 217 217 217 217 217 217 217 217 217 21	(+/- 5%) I M =	Pirection (+/-10%) 3 M	# of Change (+/-10%) 6 M # # # # # # # # # # # # # # # # # #	(+/-10%) Pre-Crisis	Gas	Taiz Governorate Abyan Addaleh Adden Al Baidha Al Hodieda Al Jawf Al Mahra Al Mahra Al Mahra Hadramout Hajja	393 Current Month 2500 2500 4500 5750 3775 2150 2500 3200 3250 8000 2250 5500	1 M 2500 2625 4500 2700 2500 3200 3200 3000 5700 2438 5000	320 Previo 3 M 2500 2500 2500 2500 3925 2000 2500 3200 3375 4225 2050 5875	513 us Period 6 M 2875 2150 3250 5500 6000 2200 2375 3525 7500 8500 2250 9750	158 Pre-Crisis 1925 1925 1925 1925 1925 1925 1925 192	(+/- 5%) I M = = = = = = = = = = = = = = = = = = =	# Direction (+/-10%) 3 M = = = = = = = = = = = = = = = = = =	# of Change (+/-10%) 6 M # # # # # # # # # # # # # # # # # #	(+/-10%) Pre-Crisis
Commodity	Abyan Addaleh Aden Al Baidha Al Hodieda Al Jawf Al Mahra Al Mahweet Amran Dhamar Hadramout	Current Month 300 375 275 275 275 300 300 350 400 313 244	300 300 238 275 300 275 300 300 325 225 219	350 Previo 3 M 400 300 225 325 275 200 413 300 325 275	526 450 450 400 375 338 350 175 500 338 350 325 338	150 Pre-Crisis 217 217 217 217 217 217 217 217 217 21	(+/- 5%) I M	Direction (+/-10%) 3 M 4 4 4 4 4 4 4 4 4 4 4 4 4 4 4 4 4 4 4	# of Change (+/-10%) 6 M # # # # # # # # # # # # # # # # # #	(+/-10%) Pre-Crisis		Governorate Abyan Addaleh Aden Al Baidha Al Hadieda Al Jawf Al Mahra Al Mahweet Amran Dhamar Hadramout	393 Current Month 2500 2500 4500 5750 3775 2150 2500 3200 3200 3250 8000 2250	410 I M 2500 2625 4500 5775 4150 2000 2500 3200 3000 5700 2438	320 Previo 3 M 2500 2500 2500 5500 3925 2000 2500 3200 3375 4225 2050	513 us Period 6 M 2875 2150 3250 5500 6000 2200 2375 3525 7500 8500 2250	158 Pre-Crisis 1925 1925 1925 1925 1925 1925 1925 192	(+/- 5%) I M ===================================	Direction (+/-10%) 3 M		(+/-10%) Pre-Crisis
	Governorate Abyan Addaleh Addaleh Al Baidha Al Hodieda Al Jawf Al Mahra Al Mahra Al Mahra Hadramout Hajja libb Laheg Mareb	Current Month 300 375 275 275 275 275 300 350 400 313 244 300 250 225	300 300 238 275 300 275 300 300 325 225 219 225 375	350 Previo 3 M 400 225 325 275 200 413 300 325 275 206 200 263 425	526 6 M 450 400 375 338 350 175 500 338 350 325 338 300 375 338	150 Pre-Crisis 217 217 217 217 217 217 217 217 217 21	(+/- 5%) I M	Direction (+/-10%) 3 M	\$\\\\\\\\\\\\\\\\\\\\\\\\\\\\\\\\\\\\\	(+/-10%) Pre-Crisis A A A A A A A A A A A A A A A A A	Gas	Taiz Governorate Abyan Addaleh Addaleh Addaleh Al Hodieda Al Jawf Al Mahra Al Mahra Al Mahra Hadramout Hajja libb Laheg Mareb	393 Current Month 2500 2500 4500 3775 2150 2500 3200 3250 8000 2250 5500 2500 3500	2500 2625 4500 5775 4150 2000 3200 3200 3200 3200 4000 2438 5000 44000 3500	320 Previo 3 M 2500 2500 2500 5500 3925 2000 2500 3200 3200 3200 3275 4225 2050 5875 3000 3500	513 us Period 6 M 2875 2150 3250 5500 6000 2200 2375 3525 7500 8500 2250 9750 5000 3750 3000	158 Pre-Crisis 1925 1925 1925 1925 1925 1925 1925 192	(+/- 5%) I M ===================================	# Direction (+/-10%) 3 M	⊕ of Change (+/-10%) 6 M ⊕ ⊕ ⊕ ⊕ □ □ □ □ □ □ □ □ □ □ □ □ □ □ □ □	(+/-10%) Pre-Crisis
	Governorate Abyan Addaleh Aden Al Baidha Al Hodieda Al Jawf Al Mahweet Amran Dhamar Hadramout Hajja libb Laheg	Current Month 300 375 275 275 275 300 300 350 400 313 244 300 250 225	300 300 238 275 300 275 300 300 325 225 219 225	350 Previo 3 M 400 300 225 325 275 200 413 300 325 275 206 200 263	526 sus Period 6 M 450 400 375 338 350 175 500 338 350 325 338 300 300 375	150 Pre-Crisis 217 217 217 217 217 217 217 21	(+/- 5%) I M	↑ Direction (+/-10%) 3 M ↑ ↑ ↑ ↑ ↑ ↑ ↑ ↑ ↑ ↑ ↑ ↑	\$\\\\\\\\\\\\\\\\\\\\\\\\\\\\\\\\\\\\\	(+/-10%) Pre-Crisis	Gas	Taiz Governorate Abyan Addaleh Aden Al Baidha Al Hodieda Al Jawf Al Mahra Al Mahra Al Mahra Hadramout Haijia libb Laheg	393 Current Month 2500 2500 4500 5750 3775 2150 2500 3200 3250 8000 2250 5500 2500 3500	1 M 2500 2625 4500 5775 4150 2000 2500 3200 3000 2438 5000 4000 3500	320 Previo 3 M 2500 2500 2500 5500 3925 2000 2500 3375 4225 2050 5875 3000 3500	513 us Period 6 M 2875 2150 3250 5500 6000 2200 2375 3525 7500 8500 2250 9750 5000 3750	158 Pre-Crisis 1925 1925 1925 1925 1925 1925 1925 192	(+/- 5%) I M ===================================	Direction (+/-10%) 3 M	# of Change (+/-10%) 6 M # # # # # # # # # # # # # # # # # #	(+/-10%) Pre-Crisis
	Governorate Abyan Addaleh Aden Al Baidha Al Hodieda Al Hodieda Al Mahweet Amran Dhamar Hadramout Hajja libb Laheg Mareb Rayma Sana'a	Current Month 300 375 275 275 275 300 300 300 313 244 3250 225 500 375 375 300	300 300 238 275 300 275 300 325 225 219 225 375 375 375 375 375	350 Previo 3 M 400 300 225 325 275 200 413 300 325 275 200 201 202 203 205 205 205 205 205 205 205 205	526 sus Period 6 M 450 400 375 338 350 175 500 325 338 300 375 338 300 375 338 300 375 338 300 375 338 300 375 338 300 375 338 300	150 Pre-Crisis 217 217 217 217 217 217 217 217 217 21	(+/- 5%) I M	Pirection (+/-10%) 3 M 4	# of Change (+/-10%) 6 M # # # # # # # # # # # # # # # # # #	(+/-10%) Pre-Crisis	Gas	Taiz Abyan Addaleh Addaleh Aden Al Baidha Al Hodieda Al Jawf Al Mahra Al Mahra Al Mahra Hadramout Haijia libb Laheg Mareb Rayma Sana'a	393 Current Month 2500 2500 4500 5750 3775 2150 2500 3200 3200 3250 8000 2250 5500 2500 3500 1750 4000 7700 3975	410 2500 2625 4500 5775 4150 2000 2500 3200 3000 5700 2438 5000 4000 3500 1750 5000 7550 4550	320 Previo 3 M 2500 2500 2500 2500 2500 2500 2500 3200 3200 3200 3200 3200 3375 3000 3375 3000 3500 6625 6000 6625 6000	513 us Period 6 M 2875 2150 3250 5500 6000 2200 2375 3525 7500 8500 2250 5000 3750 3000 12000 8750	158 Pre-Crisis 1925 1925 1925 1925 1925 1925 1925 192	(+/-5%) I M ===================================	# Direction (+/-10%) 3 M = = = = = = = = = = = = = = = = = =	⊕ of Change (+/-10%) 6 M ⊕ ⊕ ⊕ ⊕ ⊕ ⊕ ⊕ ⊕ ⊕ ⊕ ⊕ ⊕ ⊕ ⊕ ⊕ ⊕ ⊕ ⊕	(+/-10%) Pre-Crisis
	Governorate Abyan Addaleh Aden Al Baidha Al Hodieda Al Jawf Al Mahweet Amran Dhamar Hadramout Haljia libb Laheg Mareb Rayma Sa'ada	Current Month 300 375 275 275 275 300 300 350 400 313 244 300 250 225 500 375 375	409 I M 300 300 238 275 300 275 300 300 325 225 219 225 375 375 400	350 Previo 3 M 400 300 225 275 200 413 300 325 275 206 200 200 263 425 350 313	526 sus Period 6 M 450 400 375 338 350 175 500 338 350 300 300 375 338 375 275	150 Pre-Crisis 217 217 217 217 217 217 217 21	(+/- 5%) I M	Pirection (+/-10%) 3 M 4 4 4 4 4 4 4 4 4 4 4 4 4 4 4 4 4 4 4	# of Change (+/-10%) 6 M # # # # # # # # # # # # # # # # # #	(+/-10%) Pre-Crisis	Gas	Taiz Governorate Abyan Addaleh Addaleh Al Baidha Al Hodieda Al Iawh Al Mahreet Amran Dhamar Hadramout Haija libb Laheg Mareb Rayma Sa'ada	393 Current Month 2500 2500 5750 3775 2150 2500 3200 3200 3250 8000 2250 2500 2500 3500 1750 4000 7700	2500 2625 4500 2500 2625 4500 2000 2500 3200 3200 3000 2438 5000 4000 3500 1750	320 Previo 3 M 2500 2500 2500 2500 2500 3925 2000 2500 3200 3200 3375 4225 2050 5875 3000 3500 3500 6000 6625	513 us Period 6 M 2875 2150 3250 5500 2200 2375 3525 7500 2250 9750 5000 3750 3000 7000	158 Pre-Crisis 1925	(+/- 5%) I M	# Direction (+/-10%) 3 M =	# of Change (+/-10%) 6 M # # # # # # # # # # # # # # # # # #	(+/-10%) Pre-Crisis
	Governorate Abyan Addaleh Aden Al Baidha Al Hodieda Al Jawf Al Mahweet Amran Dhamar Hadramout Haljia libb Laheg Mareb Rayma Sa'ada Sana'a city Shabwa Soqatra	Current Month 300 375 275 275 275 275 300 350 400 313 244 300 250 225 500 375 375 300 363 300	1 M 300 300 238 2275 300 300 325 225 150 225 150 225 225 225 225 225 225 225 225 225 2	350 Previo 3 M 400 300 225 325 275 200 325 275 200 300 325 325 300 300 313 300 313 300 500	526 ws Period 6 M 450 375 338 350 350 338 350 300 300 300 307 375 300 325 3275 300	150 Pre-Crisis 217 217 217 217 217 217 217 217 217 21	(+/- 5%) I M	Pirection (+/-10%) 3 M	# of Change (+/-10%) 6 M # # # # # # # # # # # # # # # # # #	(4/-10%) Pre-Crisis	Gas	Taiz Abyan Addaleh Addaleh Al Baidha Al Hodieda Al Jawf Al Mahweet Amran Dhamar Hadramout Haija libb Laheg Mareb Rayma Sa'ada Sana'a city Sana'a city Sababwa Soqatra	393 Current Month 2500 2500 4500 5750 3775 2150 2500 3200 3200 3250 8000 2500 2500 3500 1750 4000 7700 3975 3200 3200	410 2500 2625 4500 5775 4150 2000 3200 3200 3200 4000 3500 4000 3500 4000 3500 4550 5750 4550 5750 4550 5750 5	320 Previo 3 M 2500 2500 5500 3925 2000 3200 3200 3375 4225 6000 6625 6000 3100 7250	513 us Period 6 M 2875 2150 2150 2250 5500 5500 5500 5500 550	158 Pre-Crisis 1925	(+/- 5%) I M	# Direction (+/-10%) 3 M =	# of Change (+/-10%) 6 M # # # # # # # # # # # # # # # # # #	(+/-10%) Pre-Crisis
	Governorate Abyan Addaleh Addaleh Al Baidha Al Hodieda Al Jawf Al Mahra Al Mahra Al Mahra Lama Dhamar Hajja libb Laheg Rayma Sa'ada Sana'a city Shabwa	Current Month 300 375 275 275 275 275 300 350 400 313 244 300 250 375 375 375 375 370 300 363	I M 300 238 275 300 300 325 275 300 300 325 225 219 225 375 375 400 250 250	350 Previo 3 M 400 225 325 275 203 300 325 200 200 200 200 3313 300 300 300	526 ws Period 6 M 450 375 338 350 175 500 338 350 325 300 300 375 275 300 301 375	150 Pre-Crisis 217 217 217 217 217 217 217 217 217 21	(+/- 5%) I M	Pirection (+/-10%) 3 M 4 4 4 4 4 4 4 4 4 4 4 4 4 4 4 4 4 4 4	# of Change (+/-10%) 6 M # # # # # # # # # # # # # # # # # #	(+/-10%) Pre-Crisis A A A A A A A A A A A A A A A A A	Gas	Taiz Governorate Abyan Addaleh Addaleh Al Baidha Al Hodieda Al Jawf Al Mahra Al Mahra Al Mahra Bhadramout Hajja libb Laheg Mareb Rayma Sa'ada Sana'a city Shabwa	393 Current Month 2500 4500 4500 5750 3775 2150 2500 3200 3250 8000 2250 5500 2500 3500 4000 7700 3975 3200	410 I M 2500 2625 4500 5775 4150 2000 2500 3200 3000 5700 2438 5000 4000 3500 1750 5000 7550 3200	320 Previo 3 M 2500 2500 2500 5500 3925 2000 3200 3375 4225 3000 6625 6600 6625 6600 2250 2250 2250 2250 2250 2250 2250 2250 2250 2250 2250 2250 2250 2250 2250 2250 2250	513 us Period 6 M 2875 2150 2500 6000 5500 6000 2200 2200 2500 6000 2000 7000 2250 9750 5000 7000 2250 250 250 250 250 250 250 250 250	158 Pre-Crisis 1925	(+/- 5%) I M	# Direction (+/-10%) 3 M	# of Change (+/-10%) 6 M # # # # # # # # # # # # # # # # # #	(+i-10%) Pre-Crisis
	Governorate Abyan Addaleh Aden Al Baidha Al Hodieda Al Jawf Al Mahweet Amran Dhamar Hadramout Haljia libb Laheg Mareb Rayma Sa'ada Sana'a city Shabwa Soqatra	Current Month 300 375 275 275 275 275 300 350 400 313 244 300 250 225 500 375 375 375 375 300 363 300 500 375 Current	409 I M 300 238 275 300 300 302 325 219 225 375 375 307 400 300 308 309 309 309 309 309 309 309 309 309 309	350 Previo 3 M 400 225 325 275 206 200 201 335 413 300 325 275 206 200 313 300 313 300 500 Previo	526 us Period 6 M 450 450 375 338 350 300 300 3075 338 375 275 338 375 275 338 375 275 338 375 275 338 375 275 338 375 275 338 375 275 313 300 300 300 300 300 300 300 300 300	150 Pre-Crisis 217 217 217 217 217 217 217 217 217 21	(+/- 5%) I M	## Direction (+/-10%) 3 M ## ## ## ## ## ## ## ## ## ## ## ## #	# of Change (+/-10%) 6 M # # # # # # # # # # # # # # # # # #	(+/-10%) Pre-Crisis	Gas	Taiz Abyan Addaleh Addaleh Al Baidha Al Hodieda Al Jawf Al Mahweet Amran Dhamar Hadramout Haija libb Laheg Mareb Rayma Sa'ada Sana'a city Sana'a city Sababwa Soqatra	393 Current Month 2500 2500 4500 5750 3775 2150 2500 3200 3250 8000 1750 4000 7700 3975 3200 2500 8500 2500 8500 Current	410 I M 2500 6450 5775 4150 2200 3200 3200 3200 3000 2438 5000 4430 5000 1750 5000 7550 3200 3200 3300 5000 7550 3200	320 Previo 3 M 2500 2500 2500 5500 3925 2500 2250 3200 3375 4225 6000 6625 6600 3100 2250 7750 77750 77750 77750	513 us Period 6 M 2875 2350 6000 6000 2200 5500 6000 2200 8500 9750 3000 7000 2200 3000 7000 2200 3000 300	158 Pre-Crisis 1925	(+/-5%) I M ===================================	# Direction (+/-10%) 3 M = = = = = = = = = = = = = = = = = =	# of Change (+/-10%) 6 M # # # # # # # # # # # # # # # # # #	(+/-10%) Pre-Crisis
Onion	Governorate Abyan Addaleh Aden Al Baidha Al Hodieda Al Jawf Al Mahweet Amran Dhamar Hadramout Hadja libb Laheg Mareb Sa'ada Sana'a city Shabwa Soqatra Taiz	Current Month 300 375 275 275 275 275 300 350 400 313 244 300 250 375 375 370 300 363 300 500 375	1 M 300 300 238 2275 300 300 300 325 225 150 225 150 225 400 250 300 300 300 300 300 300 300 300 300 3	350 Previo 3 M 400 225 325 275 203 300 325 200 200 200 200 3313 300 300 300	526 ws Period 6 M 450 375 338 350 175 500 338 350 325 300 300 375 275 300 301 375	150 Pre-Crisis 217 217 217 217 217 217 217 217 217 21	(+/- 5%) I M	Pirection (+/-10%) 3 M 4 4 4 4 4 4 4 4 4 4 4 4 4 4 4 4 4 4 4	# of Change (+/-10%) 6 M # # # # # # # # # # # # # # # # # #	(4/-10%) Pre-Crisis	Cooking Gas	Taiz Governorate Abyan Addaleh Addaleh Addaleh Al Hodieda Al Jawf Al Mahra Al Mahra Al Mahra Hadramout Hajja libb Laheg Mareb Rayma Sana'a Sana'a Sana'a Taiz Governorate	393 Current Month 2500 4500 4500 5750 3775 2150 2500 3200 3250 8000 2250 5500 4000 7700 3975 3200 2500 8500 5500	410 2500 2625 4500 5775 4150 2000 3200 3200 3200 4000 3500 4000 3500 4000 3500 4550 5750 4550 5750 4550 5750 5	320 Previo 3 M 2500 2500 2500 5500 3925 2000 3200 3375 4225 3000 6625 6600 6625 6600 2250 2250 2250 2250 2250 2250 2250 2250 2250 2250 2250 2250 2250 2250 2250 2250 2250	513 us Period 6 M 2875 2150 2500 6000 5500 6000 2200 2200 2500 6000 2000 7000 2250 9750 5000 7000 2250 250 250 250 250 250 250 250 250	158 Pre-Crisis 1925 1925 1925 1925 1925 1925 1925 192	(+/- 5%) I M ===================================	# Direction (+/-10%) 3 M	## of Change (+/-10%) 6 M ## ## ## ## ## ## ## ## ## ## ## ## #	(+/-10%) Pre-Crisis
Onion	Governorate Abyan Addaleh Addaleh Al Baidha Al Hodieda Al Jawie Al Mahra A	Current Month 300 375 275 275 275 275 300 350 400 313 244 300 250 225 500 375 375 375 375 375 375 375 Current Month	1 M 300 238 275 300 300 325 325 315 305	350 Previo 3 M 400 225 325 275 206 200 201 335 413 300 325 275 206 200 200 313 300 300 Previo 3 M 273	526 ws Period 6 M 450 450 375 338 350 300 300 3075 338 375 275 338 375 275 338 375 275 348 375 275 375 275 375 275 275 275 275 275 275 275 275 275 2	150 Pre-Crisis 217 217 217 217 217 217 217 217 217 21	(+/- 5%) I M	Direction (+/-10%) 3 M	# of Change (+/-10%) 6 M # # # # # # # # # # # # # # # # # #	(+/-10%) Pre-Crisis	Cooking Gas	Taiz Governorate Abyan Addaleh Addaleh Al Baidha Al Hodieda Al Jawf Al Mahra Al Mahra Al Mahra Blib Blib Blib Blib Bayma Sa'ada Sana'a city Shabwa Sogatra Taiz Governorate Abyan	393 Current Month 2500 2500 4500 5750 3775 2150 2500 3200 3250 8000 2250 5500 2500 3775 3775 200 2500 3200 2500 3200 2500 3200 2500 3770 4000 7700 3975 3200 2500 8500 5000 Current Month 280	410 I M 2500 2625 4550 5775 4150 2000 3200 3200 3000 3500 3500 4550 5500 2500 2500 2500 2500 2500 2	320 Previo 3 M 2500 2500 2500 5500 3925 2500 2500 2500 3200 3375 4225 6000 6625 6600 3100 2250 7750 7770 7870	513 us Period 6 M 2875 2500 60000 22000 5500 60000 22000 8500 9750 3000 70000 22000 3000 70000 22000 3000 3	158 Pre-Crisis 1925	(+/- 5%) I M = = = = = = = = = = = = = = = = = = =	## Direction (+/-10%) 1	# of Change (+/-10%) 6 M # # # # # # # # # # # # # # # # # #	(+i-10%) Pre-Crisis
Onion	Governorate Abyan Addaleh Addaleh Al Baidha Al Hodieda Al Jawf Al Mahra Al Mahra Al Mahra Hadramout Hajja libb Laheg Mareb Bayma Sa'ada Sana'a city Shabwa Soqatra Tait Governorate	Current Month 300 375 275 275 275 300 350 400 350 400 313 244 300 250 375 375 370 300 363 300 500 375 Current Month	1 M 300 300 323 325	350 Previo 3 M 400 225 325 275 200 413 300 325 275 206 200 203 425 350 313 300 300 Previo 3 M	526 ws Period 6 M 450 450 375 338 350 300 300 375 338 375 275 338 375 275 338 375 275 338 375 275 338 375 275 338 375 275 338 375 275 338 375 275 338 375 275 338 375 275 338 375 275 338 375 275 375 375 375 375 375 375 375 375 375 3	150 Pre-Crisis 217 217 217 217 217 217 217 217 217 21	(+/- 5%) I M	Direction (+/-10%) 3 M 4 4 4 4 4 4 4 4 4 4 4 4 4 4 4 4 4 4 4	# of Change (+/-10%) 6 M # # # # # # # # # # # # # # # # # #	(4/-10%) Pre-Crisis A A A A A A A A A A A A A A A A A	Cooking Gas	Taiz Governorate Abyan Addaleh Addaleh Addaleh Al Baidha Al Hodieda Al Jawf Al Mahra Al Mahra Al Mahreet Amran Hadramout Hajja Ibba Laheg Mareb Rayma Sana'a city Shabwa Sana'a city Shabwa Taiz Governorate Abyan Addaleh Addaleh Adden	393 Current Month 2500 4500 4500 5750 3775 2150 2500 3200 3250 8000 2250 5500 4000 7700 3975 3200 2500 600 Current Month	410 I M 2500 2625 4500 5775 4150 2000 2500 3200 3200 3000 4000 3575 5000 3200 3200 3200 3200 3200 3200 320	320 Previo 3 M 2500 2500 2500 2500 2500 2500 2500 2500 3200 3200 3375 8600 6000 6000 6000 3100 2250 7250 7250 7750 7770 3 M	513 us Period 6 M 2875 2150 3250 5500 6000 22200 22375 3525 7500 2250 3000 7000 3050 3050 3050 5525 us Period 6 M	158 Pre-Crisis 1925 1925 1925 1925 1925 1925 1925 192	(+/- 5%) I M ===================================	## Direction (+/-10%) 3 M	## of Change (+/-10%) 6 M ## ## ## ## ## ## ## ## ## ## ## ## #	(+/-10%) Pre-Crisis
Onion	Governorate Abyan Addaleh Addaleh Al Baidha Al Hodieda Al Jawf Al Mahra Al Mahra Al Mahra Al Mahra Al Mahra Al Mahra Al Mahweet Amran Dhamar Hadramout Hajja libb Sa'ada Sana'a Sana'a city Shabwa Soqatra Taiz Governorate Abyan Addaleh Al Baidha	Current Month 300 375 275 275 275 275 300 350 400 350 400 313 244 300 250 375 375 370 300 363 300 500 375 Current Month 250 300 300 275	409 I M 300 238 275 300 302 325 219 225 375 375 400 200 303 308 I M 250 300 300 300	350 Previo 3 M 400 225 325 275 206 200 201 313 300 313 300 Previo 3 M 273 3 M 273 300 228	526 us Period 6 M 450 375 338 350 300 305 375 338 375 275 338 375 275 300 300 300 300 300 300 300 300 300 30	150 Pre-Crisis 217 217 217 217 217 217 217 217 217 21	(+/- 5%) I M	Direction (+/-10%) 3 M 4 4 4 4 4 4 4 4 4 4 4 4 4 4 4 4 4 4 4	# of Change (+/-10%) 6 M # # # # # # # # # # # # # # # # # #	(+/-10%) Pre-Crisis	Cooking Gas	Taiz Governorate Abyan Addaleh Addaleh Addaleh Al Hodieda Al Jawf Al Mahra Al Mahra Al Mahra Hadramout Hajja libh Rayma Sana'a Sana'a Sana'a Sana'a Copatra Taiz Governorate Abyan Addaleh Adden Al Baidha	393 Current Month 2500 4500 4500 5750 3775 2150 2500 3200 3250 8000 2250 5500 2500 3500 1750 4000 7700 3975 3200 2500 8500 5000 Current Month 280 315 300 283	410 I M 2500 2625 4500 5775 4150 2000 2500 2300 3000 2438 5000 2438 5000 2500 3200 3200 3000 1750 3200 3200 1750 3200 1750 3200 1750 3200 3200 3200 3200 3200 3200 3200 32	320 Previo 3 M 2500 2500 2500 2500 2500 2500 2500 2500 2500 3200 3375 2050 1750 6000 6625 6625 7250 3 M Previo 3 M 268 350 295	513 us Period 6 M 2875 2250 2250 2250 3050 3050 3050 32513 7000 368 M 266 M 353 368 400 368 M 36	158 Pre-Crisis 1925	(+/- 5%) I M ===================================	## Direction (+/-10%) 3 M	## of Change (+/-10%) 6 M ## ## ## ## ## ## ## ## ## ## ## ## #	(+/-10%) Pre-Crisis
Onion	Governorate Abyan Addaleh Aden Al Baidha Al Hodieda Al Jawf Al Mahweet Amran Dhamar Hadramout Hadja libb Laheg Mareb Sa'ada Sana'a city Shabwa Soqatra Taiz Governorate Abyan Addaleh Aden	Current Month 300 375 275 275 275 275 300 300 350 400 350 400 250 375 300 363 300 363 300 375 Current Month 250 300 300	409 I M 300 238 275 300 300 228 275 300 300 225 225 225 375 375 375 375 380 280 280 291 400 250 300 300 300 300 300 300 3	350 Previo 3 M 400 225 325 275 200 413 300 425 225 225 225 225 225 225 2	526 us Period 6 M 450 375 338 350 275 500 338 350 375 300 375 300 375 300 375 300 375 300 375 300 375 300 375 300 375 300 375 300 375 300 305	150 Pre-Crisis 217 217 217 217 217 217 217 217 217 21	(+/- 5%) I M	Direction (+/-10%) 3 M 4 4 4 4 4 4 4 4 4 4 4 4 4 4 4 4 4 4 4	# of Change (+/-10%) 6 M # # # # # # # # # # # # # # # # # #	(+/-10%) Pre-Crisis	Cooking Gas	Taiz Governorate Abyan Addaleh Addaleh Addaleh Al Baidha Al Hodieda Al Jawf Al Mahra Al Mahra Al Mahreet Amran Hadramout Hajja Ibba Laheg Mareb Rayma Sana'a city Shabwa Sana'a city Shabwa Taiz Governorate Abyan Addaleh Addaleh Adden	393 Current Month 2500 4500 4500 5750 3775 2150 22500 3200 3250 3250 3250 4000 7700 3975 3200 2500 3975 3200 Current Month 280 315 300	410 I M 2500 2625 4500 5775 4150 2000 2500 3200 3000 3300 1750 3200 2438 5000 4550 3200 2500 3200 4550 3200 3000 3000 288 300 300 288	320 Previo 3 M 2500 2500 2500 2500 2500 2500 2500 2500 2500 3200 3300 3425 5875 3000 3100 2250 3100	513 us Period 6 M 2875 2150 3250 5500 6000 2200 2275 3525 7500 3000 3750 3050 3050 6000 3750 3050 6000 6000 6000 6000 6000 6000 60	158 Pre-Crisis 1925 1925 1925 1925 1925 1925 1925 192	(+/- 5%) I M ===================================	## Direction (+/-10%) 3 M	## of Change (+/-10%) 6 M ## ## ## ## ## ## ## ## ## ## ## ## #	(+/-10%) Pre-Crisis
Onion	Governorate Abyan Addaleh Al Baidha Al Hodieda Al Jawf Al Mahra Al Mahra Al Mahra Al Mahreet Amran Dhamar Hadramout Hajja ibb Laheg Mareb Rayma Sa'ada Sana'a city Shabwa Soqatra Taix Governorate Abyan Abyan Al Baidha Al Hodieda Al Hodieda Al Hodieda Al Hadra	Current Month 300 375 275 275 275 275 275 300 300 350 400 350 400 250 375 375 375 375 375 375 375 375 375 375	409 I M 300 238 275 300 300 228 275 300 300 225 225 225 225 375 375 375 375	350 Previo 3 M 400 225 325 275 200 413 300 425 225 225 225 225 225 226 220 220	526 us Period 6 M 450 375 338 350 275 500 338 300 307 338 300 307 325 338 300 375 300 375 300 375 300 375 300 375 300 375 300 375 300 305 305 305 305 305 305 305 305 30	150 Pre-Crisis 217 217 217 217 217 217 217 217 217 21	(+/- 5%) I M	Direction (+/-10%) 3 M 4 4 4 4 4 4 4 4 4 4 4 4 4 4 4 4 4 4 4	# # of Change (+/-10%) 6 M # # # # # # # # # # # # # # # # # #	(+/-10%) Pre-Crisis	Cooking Gas	Taiz Governorate Abyan Addaleh Addaleh Addaleh Al Baidha Al Hodleda Al Jawf Al Mahra Al Mahreet Amran Hadramout Hajja Ibba Barab Asara'a city Shabwa Soogatra Taiz Governorate Abyan Al Addaleh Addaleh Addaleh Al Hodleda Al Jawf Al Mahra	393 Current Month 2500 4500 4500 5750 3775 2150 2500 3200 3250 3250 3250 4000 7700 3975 3200 5000 Current Month 280 381 300 283 260 400 283	410 I M 2500 2625 4500 5775 4150 2000 2500 3000 2438 5000 4000 3300 4550 3200 2500 4550 4550 3300 4500 4500 4500 3000 288 263 300 3000 288	320 Previo 3 M 2500 2500 2500 2500 2500 2500 2500 2500 3200 3375 5875 2050 3300 2250 3300 3333 4225 6000 3300 2250 3400 3500 3100 2250 3 M 268 350 300 295 270	513 us Period 6 M 2875 2150 3250 5500 6000 22200 22375 3525 7500 3000 7000 3050 3050 625 400 368 400 368 400 405 4438 4400	158 Pre-Crisis 1925 1925 1925 1925 1925 1925 1925 192	(+/- 5%) I M	## Direction (+/-10%) 3 M	## of Change (+/-10%) 6 M ## ## ## ## ## ## ## ## ## ## ## ## #	(+/-10%) Pre-Crisis
Commodity	Governorate Abyan Addaleh Addaleh Adl Baidha Al Hodieda Al Jawf Al Mahra Baja Alba Baja Asana'a Sana'a Sana'a Sana'a Sana'a Sana'a Sana'a Alba Alba Alba Alba Alba Alba Alba Alb	Current Month 300 375 275 275 275 275 300 350 400 350 400 313 244 300 250 225 375 375 300 375 375 300 375 375 300 300 375 250 400 375 375 375 300 375 375 375 300 375 375 375 375 300 375 375 375 375 375 375 375 375 375 375	409 I M 300 238 275 300 300 302 325 219 225 375 375 375 400 300 338 I M 250 300 295 275 250	350 Previo 3 M 400 300 225 325 275 200 413 300 226 227 200 263 425 350 313 300 500 3 M 273 300 288 289 280 280 280 280 280 2	526 us Period 450 450 450 450 450 450 450 450 450 450	150 Pre-Crisis 217 217 217 217 217 217 217 217 217 21	(+/- 5%) I M	Direction (+/-10%) 3 M	# # # # # # # # # # # # # # # # # # #	(+/-10%) Pre-Crisis	Cooking Gas	Taiz Governorate Abyan Addaleh Aden Al Baidha Al Hodieda Al Jawf Al Mahra Al Mahra Al Mahra Al Mahra Hadramout Haijia Iibb Laheg Mareb Rayma Sana'a city Sahawa Soqatra Taiz Governorate Abyan Addaleh Aden Al Baidha Al Hodieda Al Jawf	393 Current Month 2500 4500 4500 5750 3775 2150 2500 3200 3250 8000 2250 5500 2500 3500 1750 4000 7700 3975 3200 2500 8500 5000 Current Month 280 315 300 283	410 I M 2500 2625 4500 5775 4150 2000 2500 3200 3000 3300 1750 3200 2438 5000 4550 3200 2500 3200 4550 3200 3000 3000 288 300 300 288	320 Previo 3 M 2500 2500 2500 2500 2500 2500 2500 2500 2500 3200 3375 2050 1750 6000 6625 6625 7250 3 M Previo 3 M 268 350 295	513 us Period 6 M 2875 2250 3250 5500 66000 22200 2375 3325 7550 6500 3750 6500 3750 6500 3750 6500 3750 6500 6500 6500 6500 6500 6500 6500 6	158 Pre-Crisis 1925 1925 1925 1925 1925 1925 1925 192	(+/- 5%) I M	## Direction (+/-10%) ## ## ## ## ## ## ## ## ## ## ## ## ##	## of Change (+/-10%) 6 M ## ## ## ## ## ## ## ## ## ## ## ## ##	(+/-10%) Pre-Crisis
Commodity	Governorate Abyan Addaleh Addaleh Addaleh Al Baidha Al Hodieda Al Jawf Al Mahra Al Al Mahra Al Mahra Al Mahra Al Mahra Al Hodieda Al Jawf Al Mahra Al Mahra Al Mahra Al Mahra Dhamar	Current Month 300 375 275 275 275 275 300 350 400 350 400 313 244 300 250 225 375 375 300 363 300 500 375 Current Month 250 300 300 275 250 250 250 250	409 I M 300 238 275 300 300 203 300 300 300 302 225 225	350 Previo 3 M 400 300 225 325 275 200 413 300 425 200 200 200 313 300 500 300 Previo 3 M 273 300 288 280 250 260 260 260 260 275 260 275 260 260 260 275 260 260 260 260 260 260 260 26	526 us Period 6 M 450 375 338 350 325 338 300 375 338 375 300 375 338 375 300 375 300 375 300 375 300 375 300 305 288 300 305 288 300 305 300 300 300 300 300 3	150 Pre-Crisis 217 217 217 217 217 217 217 217 217 21	(+/- 5%) I M	Direction (+/-10%) 3 M 4 4 4 4 4 4 4 4 4 4 4 4 4 4 4 4 4 4 4	# # # # # # # # # # # # # # # # # # #	(+/-10%) Pre-Crisis	Cooking Gas	Taiz Governorate Abyan Addaleh Aden Al Baidha Al Hodieda Al Jawf Al Mahra Al Mahra Al Mahra Hadramout Hajja Iibb Laheg Mareb Rayma Sana'a city Shabwa Sana'a city Shabwa Sana'a city Shabwa Aden Al Al Al Mahra Al Al Al Mahra Al Al Al Mahra Al Hodieda Al Jawf Al Hodieda Al Jawf Al Mahra Dhamar	393 Current Month 2500 4500 4500 5750 3775 2150 2500 3200 3250 3250 3500 1750 4000 3975 3200 2500 5000 Current Month 280 315 300 283 300 283 300 283 300 283 300	410 I M 2500 2625 4500 5775 4150 2000 2500 3000 3500 3500 4550 3200 3500 4550 3200 3500 4550 3200 300 3500 3500 3500 3500 3500 35	320 Previo 3 M 2500 2500 2500 2500 2500 2500 2500 2500 3200 3200 3200 3300 3500 3500 2250 Previo 3 M 268 350 300 295 270 400 250 323 300	513 us Period 6 M 2875 2250 3250 5500 66000 22200 2375 3325 5500 66000 3750 6000 3750 6000 3750 3000 6000 3750 3000 6000 3750 3000 6000 3750 3000 6000 3750 3000 3000 3000 3000 3000 3000 3	158 Pre-Crisis 1925 1925 1925 1925 1925 1925 1925 192	(+/-5%) I M	## Direction (+/-10%) 3 M	## of Change (+/-10%) 6 M ## ## ## ## ## ## ## ## ## ## ## ## #	(+/-10%) Pre-Crisis
Commodity	Governorate Abyan Addaleh Addaleh Al Baidha Al Isaidha Al Hodieda Al Isaidha Al Hodieda Al Isaidha Al Mahweet Amran	Current Month 300 375 275 275 275 275 300 350 400 313 244 300 250 250 375 375 375 375 375 375 300 303 375 Current Month 250 300 300 300 300 300 300 300 300 300 3	409 I M 300 238 275 300 300 302 325 219 225 317 300 300 325 1 M 1 M 250 300 250 275 250 200 275 275 275 2	350 Previo 3 M 400 225 325 275 206 200 201 313 300 275 360 313 300 Previo 3 M 273 300 288 250 400 200 200 200 300 200 200 300 200 300 200 300 300 200 300 300 300 300 200 300	526 us Period 6 M 450 375 338 350 300 300 325 3318 400 300 300 300 300 300 300 300 300 300	150 Pre-Crisis 217 217 217 217 217 217 217 217 217 21	(+/- 5%) I M	Direction (+/-10%) 3 M	# # # # # # # # # # # # # # # # # # #	(+/-10%) Pre-Crisis	Cooking Gas	Taiz Abyan Addaleh Aden Al Baidha Al Hodieda Al Jawf Al Mahre Hadramout Hajja libb Sa'ada Sana'a Sana'a Sana'a Sana'a Sana'a Sana'a Al Aden Al Baidha Al Hodieda Al Jawf Al Mahweet Al Mahweet Amran	393 Current Month 2500 2500 4500 5750 3775 2150 2500 3200 3250 8000 2250 5500 2500 3500 1750 4000 7700 3975 3200 2500 8500 5000 Current Month 280 315 300 283 260 400 263	410 I M 2500 2625 4500 5775 4150 2500 2500 3200 3000 2438 5000 4050 3200 3200 3200 3200 3200 3200 3200 3	320 Previo 3 M 2500 2500 2500 2500 300 3200 3375 4225 3000 3100 2250 3100 2250 3100 3200 3100 3200 3100 3250 3275 Previo 3 M 268 350 295 270 400 300 323	513 us Period 6 M 2875 2350 2500 2000 2000 2000 2000 2000 200	158 Pre-Crisis 1925 1	(+/- 5%) I M = = = = = = = = = = = = = = = = = = =	## Direction (+/-10%) 3 M	## of Change (+/-10%) 6 M ## ## ## ## ## ## ## ## ## ## ## ## #	(+/-10%) Pre-Crisis
Commodity	Governorate Abyan Addaleh Addaleh Adl Baidha Al Hadidaleh Al Baidha Al Hadidaleh Asana'a city Shabwa Soqatra Taliz Governorate Abyan Addaleh Al Hadidaleh Al Ha	Current Month 300 375 275 275 275 275 300 350 400 313 244 300 250 255 375 375 375 375 375 375 300 303 375 Current Month 250 300 300 300 300 300 300 300 300 300 3	M 300 238 275 300 300 325 325 325 325 326 325	350 Previo 3 M 400 225 325 275 206 200 201 313 300 275 360 313 300 Previo 3 M 273 300 288 250 200 200 200 200 200 2	526 us Period 6 M 450 375 338 350 300 300 325 331 348 400 300 300 300 300 300 300 300 300 300	150 Pre-Crisis 217 217 217 217 217 217 217 217 217 21	(+/- 5%) I M	Direction (+/-10%) 3 M	# of Change (+/-10%) 6 M # # # # # # # # # # # # # # # # # #	(+/-10%) Pre-Crisis	Cooking Gas	Taiz Abyan Addaleh Aden Al Baidha Al Hodieda Al Jawf Al Mahre Bayma Sa'ana'a Sana'a Sana'a Sana'a Sana'a Al Abyan Addaleh Aden Al Baidha Al Hadramout Alija Ali Aliyan Addaleh Aden Al Baidha Al Hadramout Alija Ali Aliyan Addaleh Al Baidha Al Hodieda Al Jawf Al Mahweet Amran Dhamar	393 Current Month 2500 2500 4500 5750 3775 2150 2500 3200 3250 8000 2250 5500 2500 3500 1750 4000 7700 3975 3200 2500 8500 5000 Current Month 280 315 300 283 260 400 283 300 283 300 300	410 I M 2500 2625 4500 5775 4150 2000 2500 3200 3000 2438 5000 2438 5000 2500 2438 5000 2500 2500 2500 2500 2500 2500 250	320 Previo 3 M 2500 2500 2500 2500 300 3200 3375 4225 3000 3100 2250 3100 2250 3100 3250 3100 3250 3100 3250 3100 3250 3100 3275 3000 3100 3275 3000 3100 3275 3000 3100 3275 3000 3100 3275 3000 3100 3275 3000 3100 3275 3000 3275 3000 3000 3000 3233 3000 3233 3000 3233 3000 3500	513 us Period 6 M 2875 2350 3250 5500 60000 22000 8500 70000 22000 3050 3050 3050 3050 3050 438 400 405 438 400 388 375 375 375	158 Pre-Crisis 1925 1	(+/- 5%) I M	## Direction (+/-10%)	## of Change (+/-10%) 6 M ## ## ## ## ## ## ## ## ## ## ## ## #	(4/-10%) Pre-Crisis
Onion	Governorate Abyan Addaleh Addaleh Adl Baidha Al Hodieda Al Jawf Al Mahra Al Baidha Al Hodieda Al Jawf Al Mahra	Current Month 300 375 275 275 275 275 300 350 400 350 400 313 244 300 250 375 375 375 300 363 300 500 375 Current Month 250 300 300 275 250 250 250 250 250 250 250 250 250 25	409 I M 300 238 275 300 300 228 275 300 300 225 225 225 375 375 375 375 375	350 Previo 3 M 400 225 325 275 200 413 300 425 200 263 425 263 313 300 300 500 3 M Previo 273 300 300 288 250 250 263 275 262 275 263 270 275 275 275 275 270 275 270 275 277 277	526 us Period 6 M 450 375 338 350 375 500 338 300 375 338 375 275 300 305 300 305 300 300	150 Pre-Crisis 217 217 217 217 217 217 217 217 217 21	(+/- 5%) I M	Direction (+/-10%) 3 M 4 4 4 4 4 4 4 4 4 4 4 4 4 4 4 4 4 4 4	# # # # # # # # # # # # # # # # # # #	(+/-10%) Pre-Crisis	Cooking Gas	Taiz Governorate Abyan Addaleh Aden Al Baidha Al Hodieda Al Jawf Al Mahra Al Mahra Al Mahra Hadramout Hajja Ibb Laheg Mareb Rayma San'a' city Shabwa San'a' city Shabwa Jaiz Governorate Al Mahra Al Baidha Al Baidha Al Hodieda Al Lawf Al Hodieda Al Lawf Al Mahra Hadramout Hajja Ibb Laheg	393 Current Month 2500 4500 4500 5750 3775 2150 22500 3200 3250 3250 3250 3500 1750 4000 7700 3975 3200 2500 5000 Current Month 280 315 300 283 260 400 253 300 263 300 300 300	410 I M 2500 2625 4500 5775 4150 2000 2500 3000 3000 3500 4550 3000	320 Previo 3 M 2500 2500 2500 2500 2500 3925 2000 2500 3375 4225 2050 3375 4275 6000 3500 3100 2250 3 M 3 M 268 350 300 255 875 Previo 3 M 3 M 3 M 3 M 3 M 3 M 3 M 3	513 us Period 6 M 2875 2150 2250 2250 5500 6000 2250 2275 3525 7500 3000 3750 3000 5625 us Period 6 M 253 353 400 388 400 380 403 375 433 375 430 375 395	158 Pre-Crisis 1925 1925 1925 1925 1925 1925 1925 192	(+/- 5%) I M	## Direction (+/-10%) 3 M	## of Change (+/-10%) 6 M ## ## ## ## ## ## ## ## ## ## ## ## #	(+/-10%) Pre-Crisis
Commodity	Governorate Abyan Addaleh Addaleh Adl Baidha Al Hadidaleh Al Baidha Al Hadidaleh Asana'a city Shabwa Soqatra Taliz Governorate Abyan Addaleh Al Hadidaleh Al Ha	Current Month 300 375 275 275 275 275 300 350 400 350 400 313 244 300 250 375 375 375 370 300 363 300 500 375 Current Month 250 300 275 250 300 275 250 300 275 250 300 275 250 300 275 250 300 275 250 300 275 250 300 275 250 300 275 250 300 275 250 300 275 250 300 275 250 300 275 250 300 275 250 300 275 250 300 275 250 300 275 250 300 275 250 300 255	M 300 238 275 300 300 325 325 325 325 326 325	350 Previo 3 M 400 225 325 275 206 200 201 313 300 275 360 313 300 Previo 3 M 273 300 288 250 200 200 200 200 200 2	526 us Period 6 M 450 375 338 350 300 300 325 331 348 400 300 300 300 300 300 300 300 300 300	150 Pre-Crisis 217 217 217 217 217 217 217 217 217 21	(+/- 5%) I M	Direction (+/-10%) 3 M	# # # # # # # # # # # # # # # # # # #	(+/-10%) Pre-Crisis	Cooking Gas	Taiz Governorate Abyan Addaleh Addaleh Addaleh Al Baidha Al Hodieda Al Jawf Al Mahra Al Mahra Hadramout Hajja libb Laheg Mareb Rayma Sana'a city Shabwa Soqatra Taiz Governorate Abyan Addaleh Addaleh Al Baidha Al Hodieda Al Jawf Al Mahra Al Mahra Al Mahra Al Mahra Al Mahra Al Hodieda Al Jawf Al Mahra	393 Current Month 2500 2500 4500 5750 3775 2150 2500 3200 3250 8000 2550 2500 3500 1750 4000 7700 3975 3200 2500 8500 Current Month 280 315 300 283 260 400 283 300 263 300 300 300 300 300 300	410 I M 2500 2625 4500 5775 4150 2000 2500 3200 3000 2438 5000 2438 5000 2500 2438 5000 2500 2500 2500 2500 2500 2500 250	320 Previo 3 M 2500 2500 2500 2500 300 3200 3375 4225 3000 3100 2250 3100 2250 3100 3250 3100 3250 3100 3250 3100 3250 3100 3275 3000 3100 3275 3000 3100 3275 3000 3100 3275 3000 3100 3275 3000 3100 3275 3000 3100 3275 3000 3275 3000 3000 3000 3233 3000 3233 3000 3233 3000 3500	513 us Period 6 M 2875 2150 5500 6000 22375 3250 5500 2250 2250 2250 9750 3000 2250 3050 3050 3050 3251 3050 3050 3251 3050 3050 3250 3050 3250 3050 3250 3250	158 Pre-Crisis 1925 1925 1925 1925 1925 1925 1925 192	(+/- 5%) I M	## Direction (+/-10%)	## of Change (+/-10%) 6 M ## ## ## ## ## ## ## ## ## ## ## ## #	(4/-10%) Pre-Crisis
Commodity	Governorate Abyan Addaleh Addaleh Al Baidha Al Isaidha Al Isaidha Al Isaidha Al Hodieda Al Jawr Al Mahweet Amran Dhamar Hadiramout Hajja Iibb Laheg Rayma Sa'ada Sana'a city Shabwa Sogatra Tait Governorate Abyan Addaleh Al Hodieda Al Isaidha Al Hodieda Al Isaidha Al Hodieda Al Mahweet Amran Dhamar Hadramout Hajja Iibb Laheg Mareb Rayma Sa'ada	Current Month 300 375 275 275 275 275 300 350 400 313 244 300 250 375 375 375 375 375 375 375 300 300 300 300 250 225 250 250 250 250 250 250 250 2	M 300 238 275 300 300 325 375 375 300 300 325 375 375 300 300 325 375	350 Previo 3 M 400 225 325 275 206 200 201 313 300 275 263 412 300 313 300 Previo 3 M 273 300 285 250 285 270 305 270 305 285 270 306 288	526 us Period 450 as 75	Pre-Crisis 217	(+/- 5%) I M	Direction (+/-10%) 3 M	# # # # # # # # # # # # # # # # # # #	(4/-10%) Pre-Crisis	Cooking Gas	Taiz Abyan Addaleh Aden Al Baidha Al Hodieda Al Jawf Al Mahra Al Mahra Hadramout Hajja Iibb Sa'ada Sana'a Sana'a Sana'a Sana'a Sana'a Al Hadramout Addaleh Aden Al Baidha Al Hodieda Al Jawf Al Mahra Addaleh Aden Al Baidha Al Hodieda Al Jawf Al Baidha Al Hodieda Al Jawf Hadramout Hajja	393 Current Month 2500 2500 4500 5750 3775 2150 2500 3200 3200 3250 8000 1750 4000 7700 3905 3200 2500 5500 2500 6500 2500 6500 6500 6	410 I M 2500 2625 4500 5775 4150 2000 2500 3200 3000 2438 5000 2438 5000 2500 2438 5000 2500 2500 2500 2500 2500 2500 250	320 Previo 3 M 2500 2500 2500 2500 300 3200 3375 4225 3000 3100 2250 3100 2250 3100 3250 3100 3250 3100 3250 3100 3250 3275 3000 3300	513 us Period 6 M 2875 2350 3050 2250 3050 3050 2250 3050 305	158 Pre-Crisis 1925 1925 1925 1925 1925 1925 1925 192	(+/- 5%) I M	## Direction (+/-10%) 1	## of Change (+/-10%) 6 M ## ## ## ## ## ## ## ## ## ## ## ## #	(+/-10%) Pre-Crisis
Commodity	Governorate Abyan Addaleh Addaleh Al Baidha Al Hodieda Al Jawf Al Mahra Al Hodieda Al Jawf Al Mahra	Current Month 300 375 275 275 275 275 300 350 400 350 400 313 244 300 250 375 375 375 370 300 363 300 500 375 Current Month 250 300 275 250 300 275 250 300 275 250 300 275 250 300 275 250 300 275 250 300 275 250 300 275 250 300 275 250 300 275 250 300 275 250 300 275 250 300 275 250 300 275 250 300 275 250 300 275 250 300 275 250 300 275 250 300 255	M S00 300 238 275 300 300 325 375 375 300 300 325 375 375 300 300 325 375 375 300 300 325 375 375 300 300 325	350 Previo 3 M 400 225 325 275 206 200 201 203 313 300 203 313 300 Previo 3 M 273 300 288 250 250 305 250 305 250 305 250 305 250 305 288 270 345 270 345 270 300 288	526 us Period 6 M 450 375 338 350 500 338 350 300 300 375 338 375 275 338 300 300 300 375 338 375 275 338 300 300 300 375 338 375 275 313 318 300 300 300 300 300 300 300 300 300 30	150 Pre-Crisis 217 217 217 217 217 217 217 217 217 21	(+/- 5%) I M	Direction (+/-10%) 3 M	# # # # # # # # # # # # # # # # # # #	(+/-10%) Pre-Crisis	Cooking Gas	Taiz Governorate Abyan Addaleh Addaleh Addaleh Al Baidha Al Hodieda Al Jawf Al Mahra Al Mahra Hadramout Hajja libb Laheg Mareb Rayma Sana'a city Shabwa Soqatra Taiz Governorate Abyan Addaleh Addaleh Al Baidha Al Hodieda Al Jawf Al Mahra Al Mahra Al Mahra Al Mahra Al Mahra Al Hodieda Al Jawf Al Mahra	393 Current Month 2500 2500 4500 5750 3775 2150 2500 3200 3250 8000 2550 2500 3500 1750 4000 7700 3975 3200 2500 8500 Current Month 280 315 300 283 260 400 283 300 263 300 300 300 300 300 300	410 I M 2500 2625 4500 5775 4150 2000 2300 2300 3000 2438 5000 2438 5000 1750 3200	320 Previo 3 M 2500 2500 2500 2500 2500 2500 2500 3200 3375 2050 3375 2050 3100 2250 3100 2250 3 M 268 350 300 300 300 300 300 300 30	513 us Period 6 M 2875 2150 5500 6000 22375 3250 5500 2250 2250 2250 9750 3000 2250 3050 3050 3050 3251 3050 3050 3251 3050 3050 3250 3050 3250 3050 3250 3250	158 Pre-Crisis 1925 1925 1925 1925 1925 1925 1925 192	(+/- 5%) I M	## Direction (+/-10%)	## of Change (+/-10%) 6 M ## ## ## ## ## ## ## ## ## ## ## ## #	(+/-10%) Pre-Crisis
Commodity	Governorate Abyan Addaleh Addaleh Addaleh Al Baidha Al Hodieda Al Jawf Al Mahra Al Hodieda Al Jawf Al Hodieda Al Jawf Al Mahra	Current Month 300 375 275 275 275 275 275 300 300 350 400 350 400 250 375 300 363 300 363 300 375 Current Month 250 300 275 250 250 250 250 250 250 250 250 250 25	1 M 300 300 238 275 300 300 325	350 Previo 3 M 400 225 325 275 200 413 300 425 225 225 263 425 263 313 300 313 300 500 3 M Previo 273 300 288 250 250 250 263 275 200 288 250 250 288 270 300 288 250 288 270 300 288 250 288 270 300 288 250 288 270 300 288 288 270 300 288 288 270 300 288	526 us Period 450 450 375 338 350 350 375 500 338 330 300 375 338 375 275 300 325 338 375 300 300 305 313 300 305 325 313 300 305 325 313 300 305 305 305 300 305 300 300 300 30	Pre-Crisis 217	(+/- 5%) I M	Direction (+/-10%) 3 M 4 4 4 4 4 4 4 4 4 4 4 4 4 4 4 4 4 4 4	# # # # # # # # # # # # # # # # # # #	(+/-10%) Pre-Crisis	Cooking Gas	Taiz Governorate Abyan Addaleh Aden Al Baidha Al Hodieda Al Jawf Al Mahra Al Mahra Al Mahra Hadramout Haijia libb Laheg Mareb Rayma San'a' city Shabwa Soqatra Taiz Governorate Abyan Addaleh Aden Al Baidha Al Hodieda Al Lawf Al Hodieda Al Lawf Al Mahra Al Mahra Al Mahra Al Mahra Al Hodieda Al Lawf Al Mahra Laheg Mareb Rayma San'a' city San'a' city Shabwa Soqatra Taiz	393 Current Month 2500 4500 4500 5750 3775 2150 22500 3200 3250 3250 3250 3500 1750 4000 7700 3975 3200 2500 5000 Current Month 280 301 283 300 283 300 300 300 300 300 305 300	410 I M 2500 2625 4500 5775 4150 2000 2500 3000 3000 3300 300 3	320 Previo 3 M 2500 2500 2500 2500 2500 2500 2500 2500 2500 2500 3200 3300 3500 1750 66025 66025 66025 7250 3 M 268 350 300 300 300 300 300 300 30	513 us Period 6 M 2875 2150 2250 5500 66000 22200 22375 3525 7500 3000 3750 3000 6600 3750 438 400 388 400 388 375 430 375 395 380 450 4413 4400	158 Pre-Crisis 1925 1925 1925 1925 1925 1925 1925 192	(+/- 5%) I M	## Direction (+/-10%) 3 M	## of Change (+/-10%) 6 M ## ## ## ## ## ## ## ## ## ## ## ## #	(+/-10%) Pre-Crisis