

End-Term Evaluation of WFP School-Feeding USDA McGovern Dole Grant 2017-2020

Decentralized Evaluation Report



DE/BDCO/2018/019 WFP Bangladesh Country Office

Key personnel for the evaluation

WFP BANGLADESH COUNTRY OFFICE

Evaluation Manager: Geophrey Sekei

PREPARED BY

Team Leader: Rahul Agrawal

Gender Specialist: Mrinalini Mazumdar **Research Manager:** Aditi Chordia

Acknowledgements

The NRMC evaluation team wishes to acknowledge the guidance, support, and cooperation received from all the participants in the evaluation.

NRMC takes this opportunity to extend sincere thanks to the distinguished Government officials from Ministry of Primary and Mass Education, Directorate of Primary Education at National and District and Upazila level, Bangladesh National Nutrition Council (BNNC), Ministry of Health and Family Welfare and Department of Agricultural Extension, Ministry of Agriculture for their time and precious inputs. The NRMC Evaluation Team expresses its gratitude to Mr. Rezaul Karim, Mr. Ezaz Nabi, Mr. Geophrey Sekei, Ms. Allen Amanya Mr. Antonio Battista, Ms. Katelyn Runyan-Gless, Ms. Farzana Akter, Mr. Md. Abdullah-Al-Mamun Patwary, Ms. Sneha Lata and Mr. George Suman Karmaker for their valuable suggestions and guidance for the evaluation.

We would also like to thank the staff of Room to Read, and RIC who took time out to speak to us and provide their views on the school feeding programme and facilitate the logistics during the survey.

We are thankful to the team from Data Management Aid for their partnership with the NRMC team during the evaluation, particularly on data collection.

Last but not the least, the evaluation team wishes to acknowledge the cooperation received from all informants, including school head teachers, teachers, parents, cooks, storekeepers, and SMC members, during the primary survey.

Disclaimer

The opinions expressed in this report are those of the Evaluation Team, and do not necessarily reflect those of the World Food Programme (WFP) and the United States Department of Agriculture (USDA). Responsibility for the opinions expressed in this report rests solely with the authors. Publication of this document does not imply endorsement by WFP and USDA of the opinions expressed.

The designation employed and the presentation of material in maps do no imply the expression of any opinion whatsoever on the part of WFP and USDA concerning the legal or constitutional status of any country, territory or sea area, or concerning the delimitation of frontiers.

Contents

Exec	Executive Summaryi					
1.	Intr	oduction	1			
		Evaluation Overview				
		Overview of the Evaluation Subject				
	1.3.	Context				
2.	Eval	uation Methodology and Limitations	11			
	2 1	Annyanah and Mathadalagu	11			
		Approach and Methodology				
	2.3	Limitations and Risks Ensuring Quality and Adherence to Ethical Standards				
3.	Eval	Evaluation Findings				
	3.1.	Relevance	.20			
	3.2.	Effectiveness	.23			
	3.3.	Efficiency	.36			
	3.4.	Impact	.37			
	3.5.	Sustainability	.39			
	3.6.	Impact of COVID-19 on the programme	.4			
4.	Con	clusions	42			
5.		ommendations				
Ann		Map of the Intervention Area				
		Project-Level Results				
		Planned Outcomes of WFP Bangladesh McGovern Dole -FY17 Award				
		Activity wise Graduation Timeline				
		McGovern Dole Target Beneficiaries and Funding for WFP School Feeding Programme				
		Role of Partners				
		Stakeholder Analysis				
		Summary of the methodology presenting the method of data collection, the target groups/source				
		ation, the nature of the interviews, and the indicative outputs				
		Conceptual Framework for the End-Term Evaluation				
): Sampling Protocol				
Ann	ex 11	: List of Sample Schools	76			
Ann	ex 12	Evaluation Matrix	78			
Ann	ex 13	: Data Collection Tools	88			
Ann	ex 14	k: Evaluation Mission Schedule1	29			
Ann	ex 15	: Documents Gathered1	31			
Ann	ex 16	Ethical Considerations1	35			
Ann	ex 17	': NRMC's Internal Protocols1	36			
		3: Team Composition and Specific Tasks1				
Ann	ex 19	The Training Schedule of the Data Collection Team1	38			
		1: End-Term Values of Key Indicators1				
		: Terms of Reference for End-term Evaluation1				
Ann	ex 22	2: Bibliography1	68			
1.344	-E A -		70			

List of Tables

Table 1: Commodity Direct Distribution: Bangladesh FY 2017 Award	2
Table 2: MGD FY17 end-term evaluation questions	12
Table 3: Sampling	
Table 4: Enrolment in sample intervention and comparison schools	28
Table 5: Parents trained by WFP who are aware and demonstrate handwashing practices at critical times	31
Table 6: Planned outcomes and annual targets	55
Table 7: Activity wise Graduation Timelines	62
Table 8: Role of partners	
Table 9: Stakeholder analysis	67
Table 10: Summary of the Evaluation Methodology	72
Table 11: Evaluation matrix	78
Table 12: Mapping of the indicators with the type of tools and the questions	88
Table 13: Evaluation mission schedule	.129
Table 14: Documents Gathered and Reviewed	.131
Table 15: Team Composition and Responsibilities	.137
Table 16: Training Schedule	.138

List of Figures

Figure 1: Perception of teachers on impact on students' attendance if provision of biscuits stopped......29

Executive Summary

Introduction

- 1. The end-term evaluation (ETE) of the School Feeding Programme (SFP), being implemented during the period January 2018-June 2021 in Cox's Bazar district, supported by McGovern-Dole International Food for Education and Child Nutrition Grant through the US Department of Agriculture (USDA) has been commissioned by WFP Country Office, Bangladesh (WFP-CO). The evaluation considers the evaluation questions specifically for the end-term of FY17 award and was conducted during the period June 2020–March 2021, wherein the data collection was done during the period, 20th December 2020 to 7th January 2021.
- 2. The USDA McGovern-Dole FY-17 project was expected to benefit 47,689 schoolchildren of Grades I-V in 146 schools by providing approximately 9.3 million micro-nutrient fortified biscuits per year and supporting complimentary education interventions in two upazilas (Ukhiya and Kutubdia) of Cox's Bazar. The project was also expected to aid the formulation and operationalization of the first National School Meal Policy (NSMP) and help mainstream Government of Bangladesh's National School Feeding in Poverty Prone Areas Programme (NSFPPA) into the Primary Education Development Programme (PEDP IV).
- 3. The ETE serves several critical purposes intended for accountability and learning. The aim of the evaluation is to assess the achievement on project results, explore the strength of the exit strategy with a focus on achieving program sustainability and compare the end-term values with the baseline and mid-term values, through the lens of relevance, efficiency, impact, effectiveness and sustainability. For the end-term evaluation, while equal weightages on each of the OECD-DAC criteria have been given, the focus has been on impact and sustainability. The evaluation also strives to underline the key lessons learnt that can inform strategic and operational decisions for future programmes.
- 4. The evaluation attempts to highlight beneficiaries' perspective and experiences (excluding students) with regards to the programme activities and results yielded. Additionally, gender equity and inclusion has been mainstreamed throughout the evaluation and the unintended impact of the programme on gender dimensions have also been assessed. Wherever appropriate¹, gender dimensions have been factored into the sub-questions/key information areas for each evaluation question.
- 5. In accordance with the circular of GoB, which restricts the access to teacher's attendance to district and upazila officers, evaluation of indicators that required teachers' attendance has been excluded from the scope of the evaluation. Furthermore, given the context on a global pandemic and its associated restrictions on travel, students were excluded as a respondent category for the end-term evaluation so as to prevent risk of exposure and ensure adherence to safety protocols. For the indicators for which primary data collection could not be done, values from the monitoring reports and the MTE have been used for the purpose of reporting.

Methodology

- 6. The end-term evaluation adopted a mixed-method approach for primary data collection. The difference in status of indicators from baseline to end-term was examined through a comparison group visavis intervention schools supported by the FY-17 project.
- 7. Factoring the situation caused due to COVID-19, the data collection was scheduled in December 2020. The entire data collection process was carried out by ensuring that all safety guidelines were followed so that no respondents were subjected to risk for exposure to COVID-19. To ensure the safety of all the stakeholders involved, DMA (NRMC's local partner in Bangladesh) carried out the data collection under the virtual guidance of the core evaluation team in New Delhi.
- 8. Following the simple random sampling approach adopted during baseline and mid-term, 50 Government Public Schools (GPS) were identified as sample (30 intervention and 20 comparison). The schools were selected randomly in the same proportion as the number of programme schools in the districts. The sample size was calculated at the programme level using the 'differences method' formula with

¹ SFP by design does not have a specific focus on gender related issues and therefore the evaluation highlights gender dimensions wherever appropriate.

a finite population2. One parent of a student from each grade was selected per school (total 250 parents from 50 schools). From each school, one head teacher, one teacher, and one storekeeper were also interviewed. Overall 20 FGDs were conducted, 10 for each category i.e. mothers and SMC members.

9. Considering that the Difference-in-Difference analysis was not possible during the baseline, an activity evaluation was conducted wherein comparative monitoring data from the comparison schools was collected. Accordingly, for school feeding indicators, a direct comparison between the intervention and comparison schools has been carried out.

Limitation

- 10. The implementation of the programme activities commenced from October 2018. Due to closure of schools since February 2020 and postponement of activities and re-alignment of implementation strategy due to COVID-19 prior to the commencement of data collection (December 2020) for ETE, the evaluation may not highlight or report significant change in the impact of the programme's activities.
- 11. Given that students were not sampled for the end-term evaluation, data on significant indicators had to be captured through parents. Questions on oral fluency and comprehension could not be asked as the EGRA tool was not administered. The reporting on indicators for literacy outcomes therefore, has been done based on the data captured during the MTE and supplemented through the findings of the qualitative discussions.

Key Findings Relevance

- 12. Findings suggest that the programme is well aligned with the national government's priorities, policies and strategies. The programme is aligned with the priorities of the NEP (2010), PEDP4, NPAN-2 as well as the NSSS (2015).
- 13. Given the persisting challenge of quality of education in Bangladesh (especially in Cox's Bazar), the programme's strategy that included providing trainings to teachers and headmasters on new teaching techniques and effective school management and establishing reading corners to improve Bangla reading comprehension, was relevant and responsive to the challenges. The biscuit distribution intervention finds its relevance given its role in improving attentiveness, attendance and enrolment of students. Community participation events such as "Read-play festival" and "Grade I reception day" celebrated as part of SFP also contribute to the relevance of the programme since they aim to address challenges related to awareness around attendance, enrolment and literacy and provide platforms to encourage understanding of and demand for quality of education.
- 14. The pandemic gave rise to new challenges, especially with regard to food insecurity and poor food consumption. In this context, SFP's implementation strategy including i) distribution of fortified biscuits, ii) awareness generation on cooking and consumption of nutritious food and iii) promotion of vegetable gardens contributes to the relevance of the programme as it aims to address challenges of hunger, food insecurity and poor food consumption.
- 15. In the challenging context of the pandemic, WFP's adaptation of its implementation strategy to emphasise on promoting health and hygiene practices, capacity building of teachers and SMC members, include more home visits, door-to-door distribution of biscuits and use of digital platforms to enable last mile delivery was **responsive to the changing context and evolving needs of the community.** SFP's efforts to ensure continuation of students' education at home through home visits and utilisation of online platforms such as Facebook and TV channels, made the interventions responsive and highly relevant. **However, despite such efforts, a large proportion of students remain unreached owing to a lack of access to devices and internet for online classes and communication.**
- 16. SFP was also found to be complementing initiatives made by other donors and the government, through its provision of fortified biscuits to students and complimentary education interventions, further proving its relevance. Therefore, the evaluation team found that the implementation strategy adopted by the programme, adequately targets the right people with the right type of assistance and was therefore, found to be relevant.

Confidence interval of 1.96 and estimated difference set at 5%, as per Cochran (1977), Cochran, W. G. (1977) Sampling Techniques. 3rd Edition, John Wiley & Sons, New York

Effectiveness

- 17. The evaluation findings indicate that the existence of classroom libraries for each grade and the building the capacity of book captains has led to developing and encouraging reading habits, resulting in an improvement in the reading and comprehension skills of students, as reported by parents and teachers. In addition to establishing classroom libraries, interventions such as Read Play Festival and Supplementary Reading Material (SRM) period have also been found to be effective in promoting reading and comprehension abilities. These efforts have also been instrumental in making students and parents aspire towards greater educational outcomes Further, with regard to improving attentiveness of students, discussions with teachers revealed that biscuit distribution has been a key enabler to ensure the same as it reduced distractions caused by hunger.
- 18. Discussions with parents in intervention schools suggests that there is an increased understanding and acknowledgement of the value of quality education. Given the importance placed on education by parents, especially for girls, and the reported improvement in students' attentiveness and reading and comprehension abilities, the SFP has been effective in promoting literacy outcomes.
- 19. With regard to the capacity building of teachers and headmasters, trainings for new teaching learning techniques were postponed due to closure of schools since March 2020 (as a result of the pandemic). Thus, the progress made on the indicators with regard to trainings fell short of their targets. However, an increase in demonstration of learnings from these trainings have been self-reported by teachers, head teachers and storekeepers.
- 20. A comparison of the end-term findings with the baseline figures indicated a 37 percent increase in average enrolment per sample school (in intervention schools) and a decrease of 2.5 percent in comparison schools. Discussions in Ramu revealed that parents and teachers felt that the provision of free school bags and dry food/biscuits would considerably help improve enrolment, indicating towards the effectiveness of the SFP activities towards improving the enrolment and attendance of students in the intervention schools. The project has not only achieved its targets of promoting regular attendance but also exceeded it in case of both boys and girls.
- 21. WFP's efforts to promote improved nutrition and health included establishing vegetable gardens, training Little Agriculturalists and sensitizing teachers through various capacity building activities. The endterm findings indicate that 67 percent of the schools in Ukhiya and 58 percent in Kutubdia have vegetable gardens. However, no new vegetable gardens were established³ during the period April 2020 to September 2020, as schools were closed and some of the training of Little Agriculturalists and teachers were postponed due to the same reason. **Despite the operational challenges, the trainings on nutrition, health and hygiene previously conducted with teachers as well as parents and the increased emphasis on messages related to health and hygiene during the pandemic helped improve health and nutrition practices.** The status of demonstration of child health and nutrition practices by parents were assessed using two parameters: handwashing at critical times⁴ and dietary diversity.
- 22. The dietary diversity score for students for end-term was calculated based on responses from parents. The mean DDS during the end-term evaluation witnessed a decrease from the mid-term in both sample intervention (4.96 to 4.85) and comparison (5.49 to 5.04) schools. This decrease may be attributed to the ongoing COVID-19 pandemic wherein affordability and availability of diverse nutrition-rich food has been a major challenge. However, it is interesting to note that the reduction in the mean dietary diversity score is lesser in the schools in Ukhiya and Kutubdia as compared to Ramu. This could be attributed to WFP's continued messaging on promotion of health, hygiene and nutrition practices during the pandemic through partnerships with organizations such as Sesame Workshop Bangladesh. Such initiatives towards constant reinforcement and promotion of health, hygiene and nutrition practices led to the motivation of parents and students in intervention areas to prioritise a diverse and nutrition rich diet, despite challenges posed by the COVID-19 pandemic, further demonstrating its effectiveness.

Efficiency

23. Efficiency of processes in a programme is paramount to its success. One of the key components of the SFP that required considerable coordination was the biscuit distribution component. Findings from the end-term also suggest that all sampled schools in Ukhiya and Kutubdia received biscuits on a daily basis, till before closure of schools due to COVID-19. Moreover, 10 schools (out of 18 sampled schools) in Ukhiya and

³ Semi Annual Report April to September 2020

⁴ The numbers reported here are for those who practice handwashing on 4 or more out of 6 critical times

one in two schools in Kutubdia reported delivery of stock before any request for replenishment. It was also reported that there were barely ever any instances of stock out during the grant period. Based on the findings of the primary survey, that reflect (i) only one instance of stock out and; (ii) regular distribution of biscuits to students, it can be inferred that the process of inventory planning, demand forecasting and biscuit distribution is efficient.

24. The efficiency of the programme can also be determined by (i) the use of an online database/MIS by MoPME for timely reporting of data and its utilisation for planning and timely decision making; (ii) timely reporting of progress on programme implementation by the implementing partners and utilisation of data by WFP. WFP has provided technical support to DPE for real-time monitoring of the National SFP through the SF online-database. Managed by the MoPME and a PMU, this MIS-driven system and processes for reporting were observed to be efficient. It can be inferred, that regular reporting and monitoring of data led to ensuring timely completion of activities thereby reflecting efficiency of processes. Further, timely response to the programme needs, measures taken to ensure smooth implementation of biscuit distribution activities during and pre-COVID-19 along with WFP and its implementing partners' proactive engagement with the government, school administration and the community reflects the efficiency in processes. Furthermore, capacity building activities with the relevant officials at GoB took place as per plan in a timely manner, showcasing efficiency if the programme. This was also reflected in the discussions held with GoB representatives, who reported that the activities took place in a seamless and coordinated manner.

Impact

- 25. It is important to understand the impact of the SFP in light of the limitations imposed on the programme as a result of the COVID-19 pandemic. Information on certain indicators is limited given that the perspective of direct beneficiaries (i.e. students) could not be captured during the ETE. Despite facing challenges in implementation in the last year of the programme, the programme exceeded its targets on various indicators such as improved learning abilities (fluency and comprehension), enrolment and attendance of students. Contributing further to the overall objective of improving literacy and education outcomes, the programme was able to garner support amongst parents as well as SMC members. This was evident in the enhanced value placed on education, reported prioritization of quality education, and the proactiveness demonstrated by parents and SMC members to ensure continuation of education for their children and students. This showcases the impact of the education interventions undertaken by the programme.
- 26. With regard to improving the health and nutrition outcomes, there has been an increase in the adoption of health and hygiene practices in the sample intervention schools and a noteworthy improvement in the number of functional and usable toilets, number of separate toilets for boys and girls and demonstration of handwashing practices amongst parents. The project has also been successful in improving awareness about nutrition, health and hygiene as reflected in the increase in DDS from baseline to end-term. Considering an increased awareness amongst and adoption of health and dietary practices by the parents and their children, it can be inferred that the project has made an impact towards increasing the use of health and dietary practices.
- 27. The success of the programme and the impact of the engagement created through it, is evident given the ownership showcased by the community in terms of providing support to the implementing partners to ensure continuity of the programme interventions, be it door-to-door biscuit distribution, encouraging students to maintain reading habits or participating in various programme activities. **This not showcases the impact of the programme on the community but also makes a strong case for sustainability of the programme efforts.**

Sustainability

As a result of the ongoing engagement of WFP with regard to providing technical assistance to GoB and continued advocacy efforts, the National School Meal Policy was approved by GoB, with an allocation of USD \$19.5 million towards the implementation of the same. The anticipated approval of "Primary School Meal Project (PSMP)" in April 2021 that envisions to cover all primary school children with a government budget of approximately USD 2.34 billion for 2021-2026, provides further evidence of the success of the programme that resulted in encouraging the government's commitment and willingness to take ownership of the programme.

- 29. WFP's work with the National Curriculum and Textbook Board (NCTB) to ensure that health and nutrition information is mainstreamed into grade-level science curricula in pre-primary grades through grade 5 further provides evidence for GoB recognizing the need for prioritizing and mainstreaming nutrition, ensuring sustainability of the SFP interventions.
- 30. WFP's support to MoPME and DPE in operationalizing an online database for school meals has also enabled the GoB officials to independently plan their requisitioning, forecasting, budgeting and expenditure. The adoption and subsequent utilization of the online database for planning by GoB showcases the sustainability of this mechanism and the programme's efforts aimed at an evidence based planning and an efficient takeover of the programme at the national level.
- 31. With regard to the capacity of the School management Committees and the community, the findings of the end-term evaluation suggest that their capacities have been built towards ensuring community's involvement in school feeding and education activities. This was especially evident during the COVID-19 crisis, when community engagement in the SFP activities witnessed a significant boost. Discussions with SMC members and parents highlighted various instances where they took initiatives to ensure smooth door-to-door distribution of biscuits and continuation of education for all students, while the schools remained closed. However, to sustain this momentum, there is a need for a community engagement strategy within PSMP.
- 32. Further working towards ensuring the sustainability of the impact achieved by SFP during the grant period, WFP has worked in collaboration with the Cabinet Division, Economic Relations Division (ERD) and Ministry of Primary and Mass Education (MoPME) to ensure the SFP's inclusion in government plans; as a result of which the school feeding programme has been mentioned in the 8th 5 Year Plan of the Government of Bangladesh. This makes a strong case for institutionalization of the SFP to ensure sustainability.

Impact of COVID-19

The challenging period of implementation during the COVID-19 pandemic, sought with uncertainties, was met with re-alignment in the programme's activities, to ensure that the needs of the students and communities were met in a responsive manner. The programme also attempted to address the changing needs of beneficiaries that emerged as a result of the pandemic, while carrying out its regular activities. Wherever feasible, a shift to remote modalities and direct support to students' homes to deliver the programme activities was made. WFP along with GoB and implementing partners, collectively worked towards minimizing disruption to students' learning and nutrition. Some new mechanisms were created and adaptations were made to respond to new challenges and explore new possibilities. These included home delivery of biscuits to address the nutritional needs of children, designing of book cards and leveraging online platforms to ensure continuation in improvement of educational outcomes while also encouraging involvement of all the stakeholders to provide a supportive environment to the beneficiaries. Despite such efforts, literacy gains were inequitable as there were constraints with regard to access to online platforms and digital devices in hard to reach areas, especially in Kutubdia. However, the impact created by the programme over the last 3 years culminated into a strong ownership of the programme by the government and the community alike, bolstering the sustainability of the programme. Drawing learnings from this experience, WFP can create more resilient programmes in the future and factor in uncertainties in planning to create even greater impact.

Recommendations

Policy Advocacy (National level)

- 34. Since the School Meal Policy has been approved, WFP should now provide technical assistance to MoPME and DPE in operationalization and coordination of activities under NSMP. It should also provide technical assistance to MoPME in establishing a Research and Development (R&D) Centre that can conduct research on applied nutrition in the local context. The evidence and knowledge generated can be utilized by GoB officials at national and local level for informed decision making.
- 35. The parents' perception on experience with the adoption of new techniques by the teachers is positive. However, shortage in number of teachers in some schools and absence of mainstreaming of these methods and modules in the existing GoB curriculum acts as a barrier for success. Therefore, there is a need for increased engagement and advocacy for mainstreaming of new techniques and methods within the existing curriculum prescribed by GoB and adoption of these techniques at scale. Towards this, WFP should consider dissemination of evidence on benefits of adoption of new teaching techniques generated

through this programme at the national level (MoPME, DPE), thereby making a case for consideration by GoB.

36. There is also a need for WFP to explore alternate packaging of biscuits and minimise generation of plastic waste. Waste to Art events/competitions may also be considered in schools to serve the dual purpose of raising awareness about fortified biscuits as well as ensuring waste recycling.

Actionable (Specific to SFP implementation in Cox's Bazar)

- 37. SFP has been able to demonstrate its relevance and impact in rural areas. Going forward, WFP should provide technical assistance to MoPME and other relevant ministries in replication of SFP/meals programme in the schools in urban areas.
- 38. WFP also needs to now enhance focus on improving resilience of the communities in addressing inequalities with regard to (i) access to learning opportunities; (ii) food and nutritional security and responding to crisis such as COVID-19, natural calamities. Creation of digital versions of libraries along with ensuring access to devices and internet as well as exploring ways to promote home gardening can be the first steps.
- 39. WFP should consider developing a menu for nutritious food in schools that states nutritional information and serving sizes to promote healthy meals. In addition, it should also scale up the efforts on training of cooks and include aspects such as disinfecting dishes, cookware and utensils, maintaining cleanliness in kitchen, managing waste and storing perishable and non-perishable commodities. This would help sustaining the efforts of the SFP and ensure success of the implementation of NSMP.
- 40. Given the increased community ownership of programme activities, WFP must strengthen community engagement for their enhanced participation in supporting implementation of activities by building their capacities and supporting MoPME in defining contours for community engagement.
- 41. Lastly, WFP now needs to further promote enhanced participation of women in SMC activities and incorporate more direct gender mainstreaming in future programming. More trainings and gender sensitization workshops with SMCs and parents may be considered.
- 42. Over the course of three years, SFP interventions have proven to be effective and impactful in the promotion and improvement of literacy as well as health and dietary practices to a large extent. It is worth mentioning that WFP's strategy to work in close collaboration with the government has worked well and resulted in a high perceived value of the SFP amongst government stakeholders, significantly contributing to the eventual development and approval of the NSMP. Going forward, it is important to incorporate learnings from the implementation of the SFP in the last three years. Therefore, WFP must continue to leverage upon its strength of constantly liaising with governments to ensure sustainability. Drawing from achievements of this SFP, there is also a need to focus more on encouraging community engagement, capacity building and ownership as that proves to be the most effective in times of unforeseen risks and crises.

1. Introduction

1.1. EVALUATION OVERVIEW

- 1. This document is the end-term evaluation (ETE) report of the School Feeding Programme (SFP), being implemented during the period January 2018-June 2021 in Cox's Bazar district, supported by McGovern-Dole International Food for Education and Child Nutrition Grant through the US Department of Agriculture (USDA). The ETE is commissioned by WFP Country Office, Bangladesh (WFP-CO). The ETE considers the evaluation questions specifically for the end-term of FY17 award. This evaluation was conducted during the period June 2020– March 2021, wherein the data collection was done during the period, 20th December 2020 to 7th January 2021.
- 2. The ETE serves several critical purposes intended for *accountability and learning*. The aim of the evaluation is to i) measure the outcome-level results in order to understand what and how certain factors contributed to achieving the results, ii) understand the extent to which needs have been met, through a timely and transparent process, iii) understand the impact of interventions and explore the strength of the exit strategy with a focus on achieving program sustainability and iv) compare the end-term values with the baseline and mid-term values for all performance indicators as outlined in the Terms of Reference (ToR), and v) to underline the key lessons learnt that can inform strategic and operational decisions for future programmes. The evaluation will be used to highlight the results of the programme in achievement of indicators for McGovern Dole's two strategic objectives as well as the highest-level results that feed into the strategic objectives. Furthermore, the ETE provides key insights regarding the progress made by the project during the implementation period, draws lessons from the interventions and helps understand the factors that affected the performance of the project. The evaluation on the basis of relevance, effectiveness, efficiency, sustainability, and impact aims to provide evidence to showcase the results achieved and draw out lessons learnt during the implementation period of the programme.

1.2. OVERVIEW OF THE EVALUATION SUBJECT

- 3. The subject of the evaluation is the WFP implemented USDA-funded SFP in Bangladesh from 2017-2021. Over the course of three years, WFP has been carrying out project activities aimed at (i) increasing student enrolment and student-teacher attendance through the provision of school meals and recognition of high-performing teachers, (ii) improving literacy among school-aged children and the quality of education through early grade reading and other learning interventions, (iii) improving the health and dietary practices of students by improving water systems and latrine facilities and through water, sanitation and hygiene education initiatives, (iv) increasing government ownership through capacity building activities, and (v) increasing awareness regarding the importance of education among parents and community members through ongoing advocacy campaigns.
- 4. WFP has been providing micronutrient-fortified biscuits to around 47,689 primary-school-aged children per year in two upazilas in Cox's Bazar district Ukhiya and Kutubdia. The programme targeted 146 government- schools and 11 madrasahs in Ukhiya. The programme intervention map is presented in Annex A. The status of distribution during the period October 2018- September 2020 is as given below:

Table 1: Commodity Direct Distribution: Bangladesh FY 2017 Award

Period (October 1, 2018 - March 31, 2019) Commodity Direct Distribution Report (Oct 2018 - Mar 2019, Oct 2019 – Mar 2020, Apr – Sep 2020)									
Commodity	Quantity (MT)		Distribution	Beneficiaries					
	Total Received	Actual Distributions	Region						
Fortified biscuit	561.82	502.96	Ukhiya	91,795					
Fortified biscuit	298.53	292.18	Kutubdia	45,815					
Total	860.35	795.14		1,37,610					

Source: WFP Semi Annual Reports

- 5. An end line evaluation of the 2015-17 SFP highlighted the need to strengthen the functioning and role of School Management Committees (SMCs) (especially women members) in the SFP, improve teaching and learning environment in schools, improve training (and re-training) of teachers on new teaching techniques and methods, and strengthen coordination and partnerships with the Ministry of Primary and Mass Education (MoPME), Government of Bangladesh (GoB). The poorly accomplished outputs on training in safe food preparation and storage practices was also elaborated upon. Teacher's shortage and inadequate school infrastructure were identified as external factors affecting the literacy outcome. The SFP-FY17 award incorporated all the recommendations (in the programme design) from the previous evaluation except addressing the shortage of teachers. This required direct intervention from GoB.
- 6. The scope of the evaluation is to address the proposed key evaluation questions including activities and processes related to the programme's formulation, implementation, resourcing, monitoring, and evaluation.
- 7. In accordance with the circular of GoB, which restricts the access to teacher's attendance to district and upazila officers, evaluation of indicators based on teacher's attendance has been excluded from the scope of evaluation. Furthermore, due to the travel restrictions imposed due to COVID-19 and to adhere to safety protocols, students were excluded as a respondent category for the end-term evaluation. Indicators for which primary data collection could not be done, values from the monitoring reports and the MTE have been used for the purpose of reporting.
- 8. **Objectives, Outcomes and Activities:** The strategic objectives and foundational results and expected outcomes have been presented in the results framework in Annex B. Key activities under each of the strategic objectives of the programme and indicators are presented in Annex C.
- 9. **Planned Outputs and Beneficiaries:** The USDA McGovern-Dole FY-17 project was expected to benefit 47,689 schoolchildren of Grades I-V in 146 schools by providing approximately 9.3 million micronutrient fortified biscuits per year and supporting complimentary education interventions in two upazilas (Ukhiya and Kutubdia) of Cox's Bazar. The project was also expected to aid the formulation and operationalization of the first National School Meal Policy (NSMP) and help mainstream Government of Bangladesh's National School Feeding in Poverty Prone Areas Programme (NSFPPA) into the Primary Education Development Programme (PEDP IV). Details of the planned outcomes have been provided in Annex C. The overall targeted beneficiaries and regions in line with the GoB and USDA priorities are presented in Annex E.
- 10. **Partners:** WFP has established strategic partnerships and leveraged support from government institutions, other UN agencies and NGOs towards achieving the McGovern-Dole goals. The list of partners along with their responsibilities is presented in Annex F.
- 11. **Resource Requirements and Funding of USDA McGovern-Dole SFP:** WFP has allocated \$17,119,720.00 for donations of commodities, transportation, and financial assistance through the USDA

McGovern-Dole SFP. WFP is providing financial support to its implementing partners for covering the direct programme costs and administration expenses.

12. **Gender Dimensions of intervention:** SFP by design, does not have a specific focus on gender related issues. However, WFP aims to encourage the equal participation of women and girls in all project activities. Distribution of biscuits is done in a gender equitable manner, wherein all boys and girls in the target schools are provided biscuits.

1.3. CONTEXT

13. With a population of over 160 million, Bangladesh has increased its HDI value by 60 percent during the period 1990 to 2019, putting itself in the medium human development category^{5.} Gross National Income (GNI) per capita has also increased by 266.9 percent during the same period. However, despite significant gains in macro-economic growth and human development over the past decade, Bangladesh's Human Development Index (HDI) of 0.632 is below the average of 0.649 for countries in the medium human development group. The Multidimensional Poverty Index (MPI)⁶ which includes education, health, and standard of living also highlights widespread income poverty in Bangladesh. The MPI i.e. the share of the population that is multi-dimensionally poor adjusted by the intensity of the deprivations, is 0.198. The contributions of deprivation from education, health, and standard of living to overall poverty are 29.2, 23.5, and 47.3 percentage points respectively.

Food Security and Nutrition

- 14. Bangladesh has made impressive gains with regard to improving the state of food security over the past few decades, wherein the prevalence of undernourishment has declined from 32 percent in 1990 to 13 percent in 2019⁷. However, there are still 26 million people who are food-insecure.
- 15. The Food Security and Nutrition Surveillance Project reports shows that while food insecurity has declined for all the quintiles, it has declined relatively slowly for the poorer ones. In 2010, the proportions of food-insecure households were found to be 68 percent for the bottom two quintiles and 20 percent for the top two quintiles. By 2014, these proportions had come down to 43 percent among the bottom two quintiles and 6 percent among the top two⁸. These figures suggest that the rate of progress was much slower for the poorer groups⁹. Moreover, existing household-level food insecurity is exacerbated by poor access to food and limited dietary diversity, in turn worsening undernutrition.
- 16. The concerns about food security and nutrition are emerging as a result of climate change. About half of the population already suffers from iron and zinc deficiency and there exists, a genuine concern that rising carbon dioxide in the atmosphere will exacerbate the problem of micronutrient deficiencies. Increased salinity due to the inflow of sea water into groundwater in the coastal areas, especially in districts like Cox's Bazar, poses the threat of altering the micronutrient content of staple foods, including rice.
- 17. The Joint Response Plan (JRP) for Rohingya Humanitarian Crisis 2019¹⁰ by the Food and Agriculture Organization (FAO) suggests that 695,000 people are severely food-insecure in Cox's Bazar. The JRP also reports that Cox's Bazar has borne significant negative impacts on the environment leading to a reduction in

⁵ United Nations Development Programme. (2019). Human development indices and indicators: 2018 Statistical update.

⁶ Human Development Report 2016-Human Development for Everyone: Briefing note for countries on the 2016 Human Development Report

Note: The HDR 2019 Statistical Update does not contain the complete and updated MPI due to missing information on some indicators such as nutrition and will be available in due course. If made available, the same shall be updated in the evaluation report.

⁷ https://knoema.com/atlas/Bangladesh/topics/Health/Nutrition/Prevalence-of-undernourishment

⁸ Helen Keller International and James P. Grant School of Public Health). (2015). State of Food Security and Nutrition in Bangladesh: 2014. BRAC University: Dhaka

⁹ Ahmed, Akhter. (2017). Strategic Review of Food Security and Nutrition in Bangladesh. 10.13140/RG.2.2.24673.71529.

¹⁰ http://www.fao.org/3/CA3252EN/ca3252en.pdf

agricultural production. A study conducted in Bangladesh by FAO on gender and food security¹¹ highlighted the gender differences in access to food and related resources.

18. Findings from the Second Rapid Assessment of Food and Nutrition Security in the Context of COVID-19 in Bangladesh (May to July 2020) by FAO¹² revealed that the COVID-19 pandemic has increased hunger and malnutrition, with greater numbers of young people and their families facing food insecurity. About 36.4 percent of the respondents reported moderate or severe food insecurity post the COVID-19 pandemic, which was higher than the national average (31.5 percent) before the COVID-19 pandemic. Additionally, it was found that less than one-third of the respondents had minimum dietary diversity during the reporting period.

Health

- 19. With a current expenditure of 2.4 percent of its Gross Domestic Product (GDP) on health¹³, Bangladesh spends well below the already-low South Asia regional average of 3.5 percent¹⁴ and global average of 9.9 percent¹⁵.
- 20. While the Human Development Report (HDR) 2020, indicates improvement in life expectancy at birth from 58 to 72.6 years during 1990-2020, the under-five mortality rate per 1,000 live births is $30.2.^{16}$ In case of SFP intervention upazilas (in Cox's Bazar), the under-five mortality rate in 2015 was 47.4 and 5.6 for Kutubdia and Ukhiya respectively¹⁷.
- 21. All 64 districts in Bangladesh are endemic with parasitic diseases, with 78 million (55%) infected with roundworm¹⁸. The most vulnerable to such infections are the 5-14 years age group as roundworm causes impaired growth and cognition development among children. To address this, GoB's Ministry of Health and Family Welfare (MoHFW) initiated a deworming programme in 2010. It also initiated the "Little Doctor" initiative, with an aim to increase drug coverage (for deworming) as well as knowledge on important health matters among students, especially on personal hygiene. Deworming is now conducted for children aged 5-12 years in all primary level schools in the country.

Education

- 22. With 1.3 percent of GDP and 9.3 percent of total government expenditure being spent on education¹⁹, there has been a significant improvement in the status of children's education. The country's net enrolment rate (NER) at the primary school level has increased from 80 to 95 percent during 2000-2017. In 2017, female NER was 93 percent and male NER 89 percent in primary schools. Furthermore, as per the World Health Organization, the Gender Parity Index (GPI)²⁰ for gross enrolment ratio in primary education for Bangladesh was 66.2 in 2015.
- 23. The quality of education, however, has not been able to match the level of enrolment rate. According to the World Development Report 2018, 35 percent of grade III students scored too low to even be tested on reading comprehension in Bangla, and only 25 percent of grade V students in the country passed the minimum threshold in mathematics. National learning assessments by the GoB also show poor literacy and numeracy skills among students wherein only 25 to 44 percent of the students in Grades V-VIII have mastery over Bangla, English and Mathematics. Further, the GDI indicates that the mean years of

¹¹ Alston, M., & Akhter, B. (2016). Gender and food security in Bangladesh: the impact of climate change. Gender, Place & Culture, 23(10), 1450-1464.

¹² https://reliefweb.int/sites/reliefweb.int/files/resources/cb1018en_compressed.pdf

¹³ 2019 Health SDG Profile: Bangladesh

¹⁴ https://data.worldbank.org/indicator/SH.XPD.CHEX.GD.ZS?locations=8S

¹⁵https://data.worldbank.org/indicator/SH.XPD.CHEX.GD.ZS?end=2017&name_desc=false&start=2000&view=chart

¹⁶ http://hdr.undp.org/en/indicators/57506

¹⁷ http://app.dghs.gov.bd/localhealthBulletin2016/publish/publish.php?org=10000924&year=2016&lvl=1

¹⁸ Rahman, M. M. (2017). Biannually school-based deworming by Mebendazole 500mg has reduced the worm load drastically in Bangladesh. EC Bacteriology and Virology Research, 2, 113-114.

 $^{^{19}} https://www.ceicdata.com/en/bangladesh/education-statistics/bd-government-expenditure-on-education-total--of-government-expenditure$

²⁰ The GPI is the ratio of girls to boys enrolled at primary level in public and private schools.

schooling for girls is lower (5.2) as compared to boys (6.7). Studies reveal that key factors behind this are likely to be lack of access to early childhood development programs, low quality of teaching practices, challenges related to poor school management, and low levels of overall spending on public education.²¹ According to the latest Human Development Report 2019, the percentage of primary school teachers trained to teach in Bangladesh were only 50 per cent.²²

24. It is important to highlight that among all districts, Cox's Bazar's performance on indicators such as primary education NER and dropout rates is lowest in the country. The NER in Cox's Bazar is 72.6 percent for boys and 69 percent for girls, compared to the national average of 95 percent. Further, the net attendance ratio for primary school age children is 85.9 percent²³. Similarly, while the national average dropout rate for boys and girls is 14 percent and 11 percent respectively, it is 39.6 percent (for boys) and 23 percent (for girls) in Cox's Bazar.

Water, Sanitation and Hygiene

- 25. According to the Joint Monitoring Programme (JMP) Report 2017, the proportion of population with access to safely managed water is 56 percent while the proportion of population with access to 'at least basic' sanitation is 48 percent.
- 26. The preliminary findings of the Joint Multi-Sector Needs Assessment Report (October 2020)²⁴ suggest that while a vast majority of households reported using improved drinking water sources, 4 per cent of households experienced loss or diminished access to clean water and sanitation as a result of the COVID-19 pandemic. With regard to sanitation, almost all participants reported dysfunctional sanitation facilities and lack of funds to repair them. This was reported to have resulted in open defecation practices sometimes.
- 27. With regard to the WASH situation in schools, the latest JMP report on WASH in schools²⁵ reveals that as of 2019, 69 percent of schools had a basic drinking water service (defined as improved source of water with water available), 63 percent of schools had a basic sanitation service (defined as improved single sex facility that is usable) and 57 percent of schools had a basic hygiene service (defined as handwashing facility with water and soap available).
- 28. Furthermore, as per the WASH Sector Cox's Bazar Situation Report²⁶ (January 2019) by the Inter Sector Coordination Group, 1.05 million people in Cox's Bazar are still in need of immediate WASH support.

School Feeding Needs

- 29. Malnutrition estimates from the Global Nutrition Report (2018) show that wasting in Bangladesh is at 14.4 percent among children under five years and "has not shown much progress/worsened" against the global nutrition targets of 2019²⁷. Similarly, about one out of three children (32.6%) under five years are underweight. In case of Cox's Bazar, 15 percent of children under five are under weight, while 43 percent²⁸ children are stunted. In Cox's Bazar, 44 percent of under 5 children in the refugee community were found to be stunted as of March 2018.²⁹
- 30. The WFP-CO's Vulnerability Assessment and Mapping (VAM) Unit assessed priority districts and subdistricts by using a weighted index combining food insecurity, nutrition, poverty, and education indicators.

²¹ http://www.xinhuanet.com/english/2019-02/27/c_137855105.htm

²² https://thefinancialexpress.com.bd/views/improving-quality-of-education-main-challenge-1580309749

²³ Multiple Indicator Cluster Surveys (MICS) 2018-19.

²⁴https://www.humanitarianresponse.info/en/operations/bangladesh/document/j-msna-refugee-and-host-communities-preliminary-findings-october-2020

²⁵ https://data.unicef.org/topic/water-and-sanitation/wash-in-schools/

²⁶https://www.humanitarianresponse.info/sites/www.humanitarianresponse.info/files/documents/files/cxb_wash_sector_operation_presence_map_january_2019_0.pdf

²⁷ 2018 Nutrition country profile accessed from www.globalnutritionreport.org Source: UNICEF/WHO/World Bank Group: Joint child malnutrition estimates.

²⁸ Hasib, Md & Hassan, Md & Hasan, Mehedi & Khan, md. shafiqul islam. (2020). Effect of nutritional status on Rohingya underfive children in Bangladesh. International Journal of Public Health Science (IJPHS). 09. 101-106. 10.11591/ijphs.v9i4.20546.
²⁹ https://data2.unhcr.org/en/documents/download/72273

The report pointed to a high need of intervention in Cox's Bazar district. The district has a poverty rate of 22 percent and extreme poverty rate of 11.3 percent. Further, it is highly food insecure with over 34 percent of the population living below the food consumption poverty line³⁰. The region is also experiencing a Level 2 emergency with the influx of over 900,000 Rohingya refugees from Myanmar which is further exacerbating food insecurity.

Gender Analysis

- 31. Although the constitution of Bangladesh guarantees equal rights, women and girls in Bangladesh still lag behind men in many aspects of life. Discrimination against women and male dominance is a prevalent feature of society, especially in rural areas.
- 32. The World Economic Forum's Global Gender Gap Reports (2017 and 2018)³¹ revealed that Bangladesh has progressed significantly from its position as 72nd in 2016, 47th (in a tally of 144 countries) in 2017, and 48th amongst 149 countries in 2018, leading South Asia in terms of gender equality. The recent Global Gender Gap 2020 report reveals that it is now ranked at the 50th position resulting in a 2 point dip from 2018. The country is ranked 139 in labour force participation, 98 in wage equality, 131 in earned income, and 139 in legislators, professionals/technical workers, thereby concealing the continued struggle with violence against women, wage disparity and the participation of women in workforce.
- 33. While poverty rates in Bangladesh are decreasing, vulnerability to poverty continues to have concrete gender dimensions. Significant disparities in employment and wage rates persist (female GNI 2,873; male GNI 7,031)³² which, combined with considerable gaps in asset ownership, seriously limit women's economic opportunities. With a large population mostly engaged in informal labour, women are faced with lower income, greater insecurity, and unfavourable working conditions.
- 34. Gender-based capability poverty continues to be a key issue in the health and education sectors despite significant improvements in recent years, and is reflected in poor nutrition, maternal mortality and child mortality indicators. For every 100,000³³ live births, 176 women die from pregnancy-related causes. While the adolescent fertility rate has shown improvement since 2006, it still remains an area of concern.

Government Policies and Programmes

- 35. The Government of Bangladesh envisions transforming Bangladesh into a middle-income country by 2021 and a prosperous country by 2041. The government has translated this vision into an actionable agenda by formulating the Perspective Plan (2010-2021) and two Five Year Plans (6th and 7th FYPs)³⁴ by integrating Sustainable Development Goals (SDGs) into it. Given the comprehensiveness and cross-cutting nature of SDGs, policy coherence is very critical.
- 36. The government is implementing the National Education Policy since 2010. Efforts to increase the educational participation (enrolment, attendance, persistence etc.) are being made through the Primary Education Stipend Project (PESP).
- 37. The recent Fourth Primary Education Development Programme (PEDP4), GoB's flagship programme in the education sector for the duration 2019 to 2023, aims at providing children of pre-primary to grade V quality education with key emphasis on efficiency, inclusivity and equity. The programme aims at deploying quality teachers who would be provided with continuous professional development.³⁵

³⁰ Terms of Reference (TOR) of Fiscal Year (FY) 2017 – FY2020 McGovern-Dole International Food for Education and Child Nutrition Grant (McGovern-Dole)

³¹ The Global Gender Gap Report benchmarks countries on their progress towards gender parity across four thematic dimensions: Economic Participation and Opportunity, Educational Attainment, Health and Survival, and Political Empowerment.

³² United Nations Development Programme. (2020). Human development indices and indicators: 2019 Statistical update.

³³ Islam, M. S., & Hasan, M. N. (2017). Bangladesh. In The World Guide to Sustainable Enterprise (pp. 36-41). Routledge.

³⁴ https://info.undp.org/docs/pdc/Documents/BGD/UNGA_Booklet_2017.pdf

³⁵ http://documents.worldbank.org/curated/en/857071529206219039/pdf/BANGLADESH-QLEAP-PAD-05252018.pdf

- 38. The MoHFW embarked on a sector-wide approach (SWAp) modality for the health, nutrition and population (HNP) sectors in 1998. Assessments indicate that the MoHFW has made substantial progress in health outcomes and health systems strengthening³⁶.
- 39. However, undernutrition costs Bangladesh more than 7,000 crore BDT (US\$ 1 billion) in lost productivity every year³⁷, and even more in healthcare costs³⁸. The Second National Plan of Action for Nutrition (NPAN-2), an integrated and multi-sectoral framework for improving the nutritional status in the country, acknowledges that ensuring effective investments in nutrition is estimated to lead to economic gains in Bangladesh, through an estimated increased productivity, exceeding 70,000 crore BDT by 2021³⁹ and possibly even more⁴⁰.
- 40. GoB has also formulated a comprehensive National Social Security Strategy (NSSS) to integrate all safety net programmes. The coverage of social safety net recipients is 27.80 percent and the allocation has been increased from 1.9 percent of GDP in FY09 to 2.3 percent in FY17 (Household Income and Expenditure Survey, 2016) and 2.5 percent of GDP in FY19.⁴¹
- 41. The GoB also approved the National School Meal Policy (NSMP)-Primary School Meal Project (PSMP) in August 2019. According to the NSMP, the government aims to provide nutritious meals on five days and fortified biscuits on one day of the week to nearly 1.5 crore primary school students with the aim to increase attendance and reduce dropout rates. While this is still being finalized, the Primary School Meal Project includes a provision for nutritious meals for three days and fortified biscuits for three days in the week. Minimum dietary diversity will be ensured by preparing meals with fortified rice, lentils, fortified refined oil, locally grown fresh vegetables, and eggs⁴². The policy aims to ensure the minimum nutritional requirements in school meals for every primary school student by 2023.⁴³

Development Assistance in Bangladesh

- 42. Bangladesh receives development assistance from various sources. The World Bank is implementing a "Transforming Secondary Education for Results (TSER)" project to support the government's Secondary Education Development Programme, which is expected to benefit 13 million students from Grades VI-XII. It is expected to enhance the quality of teaching and learning as well as improve access and retention of students, especially girls and children from poor households.
- 43. Further, aiming to reach over 18 million children studying in pre-primary level to grade V, World Bank is implementing the Quality Learning for All Programme (QLEAP) across the country. The programme will help improve the quality of education and ensure equitable access to primary education. The programme aims to bring about one million out-of-school children to learning centres that would follow national primary education curriculum, and thus help them integrate with the formal education system. The project will also build close to 95,000 classrooms, teachers' rooms, and multipurpose rooms to ensure international standard students-to-classroom ratio. It will also build 80,000 WASH blocks and 15,000 safe water sources with special emphasis on facilities for girl students and female teachers. Moreover, hygiene promotion will be integrated in the revised curricula and textbooks.

³⁶ Ahsan, K. Z., Streatfield, P. K., Ijdi, R. E., Escudero, G. M., Khan, A. W., & Reza, M. M. (2015). Fifteen years of sector-wide approach (SWAp) in Bangladesh health sector: an assessment of progress. *Health policy and planning*, *31*(5), 612-623. ³⁷ FAO, WFP and IFAD. 2012. The State of Food Insecurity in the World 2012. Economic growth is necessary but not sufficient to accelerate reduction of hunger and malnutrition. Rome, FAO.

³⁸ UN Renewed Efforts Against Child Hunger (REACH), Undernutrition in Bangladesh A Common Narrative. 2014
³⁹ Howlader, et al. (2012). Investing in Nutrition Now: A Smart Start for Our Children, Our Future. Estimates of Benefits and Costs of a Comprehensive Program for Nutrition in Bangladesh, 2011–2021. PROFILES and Nutrition Costing Technical Report. Washington, DC: Food and Nutrition Technical Assistance III Project (FANTA), FHI 360

⁴⁰ Ministry of Health and Family Welfare, Government of Bangladesh, 2017. Second National Plan of Action for Nutrition (2016-2025)

⁴¹https://www.worldbank.org/en/news/feature/2019/04/29/social-safety-nets-in-bangladesh-help-reduce-poverty-and-improve-human-capital

⁴²At least once in a week

At least once in a week

⁴³ https://www.thedailystar.net/country/cabinet-okays-national-school-meal-policy-2019-1.5-crore-children-1787272

- 44. Bangladesh also receives development assistance from the US Government and its agencies. USDA is providing assistance through Winrock International as part of the Food for Progress programme. This programme aims to improve agricultural productivity and expand the trade of agricultural products in Bangladesh.⁴⁴
- 45. Additionally, the Feed the Future programme (part of the US Government-funded Global Hunger and Food Security Initiative) helps more than 700,000 farmers to increase their production of food, commercial crops, fish, and livestock, gain access to markets, and improve the nutrition of their families.⁴⁵
- 46. USAID is also providing support to GoB towards enhancing agricultural productivity, diversifying production to improve nutrition, building capacities of farmers to upgrade to new technologies, improving market systems and contributing to women's empowerment in agriculture. 46
- 47. Further, a relevant US Government Foreign Assistance supported programme is the MaMoni Maternal and Newborn Care Strengthening activity, implemented by Save the Children for the period of 2018 2032. This programme aims to contribute towards providing quality maternal and newborn health care and nutrition services through technical capacity building of human resources, improvement of health information systems, development of appropriate guidelines and protocols, assistance in policy and strategy development, and strengthening of governance at national and sub-national levels.⁴⁷
- 48. Towards education, USAID is assisting the GoB in improving reading skills amongst primary school students through teacher trainings, provision of supplementary reading materials and creation of community reading camps. Additionally, in collaboration with BRAC, it is also helping in increasing access to schooling among out-of-school children in urban slums. ⁴⁸
- 49. In the WASH sector, Water Aid has also launched the WASH4UrbanPoor project to impact the lives of 450,000 staying in slums and low-income urban communities through sustainable WASH services in slums, schools, healthcare centres and public places.⁴⁹
- 50. The World Bank is implementing the Multipurpose Disaster Shelter Project in Bangladesh with the objective of reducing the vulnerability of the coastal population across selected districts of Bangladesh to natural disasters. These shelters will also serve as schools and allow for continued use and upkeep of the infrastructure in non-disaster periods.
- 51. In addition, NGOs are a major performer working on diverse areas like healthcare, education and safe drinking water. For instance, BRAC in Bangladesh has been providing education in a cost-effective way which has boosted both school attendance and retention. BRAC schools have initiated two measures; separate toilets and two free sets of school uniform for girls.
- 52. UNICEF is also contributing to the development of Bangladesh in the sector of health, nutrition, education and WASH.
- The United Kingdom's Department for International Development has provided more than £80 million to UNOPS for addressing challenges related to the humanitarian context of Cox's Bazar district. UNOPS is working closely with 15 implementing partners to extend support through improving access to food, education, health, sanitation and jobs. These partners include Action Against Hunger, BRAC, Christian Aid, Handicap International, HelpAge International, International Organization for Migration, Oxfam in Bangladesh, Save the Children International, Solidarités International, UNICEF, United Nations High Commissioner for Refugees, UNFPA, UN Women, World Food Programme and World Health Organization.
- 54. On 25th September 2020, the World Bank pledged 200 million USD to help Bangladesh improve access to safe water and sanitation services in rural areas under a project called the Bangladesh Rural

⁴⁴ https://www.fas.usda.gov/programs/food-progress

⁴⁵ https://www.feedthefuture.gov/country/bangladesh/

⁴⁶ https://www.usaid.gov/bangladesh/agriculture-and-food-security

⁴⁷ https://www.foreignassistance.gov/explore/country/Bangladesh

⁴⁸ https://www.usaid.gov/bangladesh/education

 $^{^{49}} https://www.wateraid.org/bd/media/wateraid-launches-the-wash4urbanpoor-project-aiming-to-serve-450000-urban-poor-with-water$

Water, Sanitation and Hygiene for Human Capital Development Project.⁵⁰ This project will help 600,000 people avail safe and clean water through large and small piped water schemes in rural areas and provide access to improved sanitation services to over 3.6 million rural people.

- 55. In mid- 2020, the World Bank also approved \$202 million in additional financing for the Modern Food Storage Facilities Project to increase the storage capacity of Bangladesh's national strategic grain reserves by 535,500 tons for 4.5 million households. This project was aimed to help Bangladesh address food insecurity not only for the frequent climate-induced disasters but also for crises situations like the current COVID-19 pandemic.⁵¹
- In the specific context of COVID-19, many international actors such as World Bank, ADB and IMF have disbursed large amounts of funds to Bangladesh in order to provide assistance in combating the COVID-19 crisis. Development partners disbursed \$7.2 billion throughout FY 2019-20 as compared to \$6.5 billion during FY 2018-19, indicating towards a disbursement growth of 11 percent according to the preliminary report of the Economic Relations Division (ERD).⁵²

COVID-19 Situation in Cox's Bazar

- 57. There were 543,717 COVID-19 confirmed cases in Bangladesh as on 23rd February 2021⁵³. 5,608 cases have been found in Cox's Bazar as on 15th December 2020⁵⁴.
- 58. The area of Cox's Bazar (especially islands like Kutubdia) is known to be seasonally prone to both landslides and flash floods. Towards this, the GoB implements annual preparatory mitigation measures for the monsoons and the challenges associated with it. However, this time the annual monsoon preparations were impacted as disaster risk reduction (DRR) efforts were suspended and delivery of supplies through road transport was affected due to the COVID-19 related "lockdown". This also affected safe access to food items and nutrition which is critical to battle a crisis like the COVID-19.
- 59. This vulnerability was further enhanced by restrictions on internet usage since September 2019 that made it difficult to communicate reliable information about the virus with the host and refugee communities in Cox's Bazar.⁵⁷ Realising the importance of unrestricted access to information via mobile and internet communication for slowing the transmission of the disease, a group of 50 international organizations had written a letter⁵⁸ to Bangladesh's honourable prime minister requesting her to immediately lift this mobile and internet ban in Cox's Bazar, among other things. These organizations included Amnesty International, ASEAN Parliamentarians for Human Rights, Human Rights Watch and more.⁵⁹ '
- 60. Other reasons why the Cox's Bazar refugee camps are particularly vulnerable include housing without potable water and running water for toilets, lack of access to adequate healthcare and a potential shortage in medical supplies and testing capabilities. ⁶⁰ On 14th January, a fire erupted in the Nayapara camp in Cox's Bazaar gutting 550 shelters and 150 shops. While there were no casualties, this unfortunate

⁵⁰https://www.worldbank.org/en/news/press-release/2020/09/25/world-bank-helps-bangladesh-ensure-safe-water-and-sanitation-in-rural-areas

⁵¹https://www.lightcastlebd.com/insights/2020/12/how-dependent-is-bangladesh-on-development-aid#:~:text=In%20the%20beginning%20of%20FY,from%20the%20Covid%2D19%20fallout.

⁵²https://www.lightcastlebd.com/insights/2020/12/how-dependent-is-bangladesh-on-development-aid#:~:text=In%20the%20beginning%20of%20FY,from%20the%20Covid%2D19%20fallout.

⁵³ https://covid19.who.int/table

⁵⁴ https://data.humdata.org/dataset/district-wise-quarantine-for-covid-19

⁵⁵https://www.unhcr.org/news/briefing/2020/4/5e9ea77e4/covid-19-unhcr-warns-severe-implications-annual-monsoon-response-bangladesh.html

⁵⁶https://docs.wfp.org/api/documents/WFP-0000114547/download/?_ga=2.208620311.404038719.1588218681-1607365947.1560326616

⁵⁷ https://www.unhcr.org/news/stories/2020/4/5e9ead964/covid-19-arrives-camp-devastating.html

 $^{^{58}\ \}underline{\text{https://www.hrw.org/sites/default/files/supporting_resources/200402_joint_letter_covid19.pdf}$

⁵⁹https://www.hrw.org/news/2020/04/01/joint-letter-re-restrictions-communication-fencing-and-covid-19-coxs-bazar-district

⁶⁰ https://reliefweb.int/report/bangladesh/rohingya-refugees-cox-s-bazar-brace-covid-19-pandemic

incident increased the vulnerability of the refugees in terms of food security, WASH, healthcare and education. WFP provided emergency food assistance including hot meals to families in need.

- 61. On 24th March 2020, the Refugee Relief and Repatriation Commissioner (RRRC) (based in Cox's Bazar) released a statement defining the essential and critical activities in all 34 camps in Cox's Bazar for COVID-19. The statement defined education as a non-essential activity. This resulted in severely restricted access for UN and NGO staff and the closure of learning facilities. This closure means that the education sector closed nearly 6,000 education facilities across the camps for the foreseeable future, disrupting learning of over 325,000 children (of which, 49 per cent are girls and adolescents aged 3 to 24 years), and cutting off their access to education.
- 62. To address the above challenges during this crisis, the United Nations High Commissioner for Refugees is monitoring for a potential outbreak and Bangladesh's Health Ministry has completed and validated a national response plan to contain the virus. Humanitarian agencies working with the GoB's Refugee Relief and Repatriation Commissioner (RRRC) are finalizing a multi-sector plan that would focus on prevention and readiness (e.g. preparing testing kits and extra beds for quarantine), raising awareness around best-practices for hygiene, increasing facilities and supplies for hand washing, and increasing the water supply during crucial period.⁶¹.
- 63. Additionally, on the request of the GoB, WHO facilitated a COVID-19 Intra Action Review (IAR) in the first week of February 2021. The purpose was to analyse the ongoing COVID-19 response in Cox's Bazaar, share lessons learnt and agree on next steps to further improve and strengthen the continued response to the pandemic. ⁶² The Ministry of Local Government, Rural Development and Cooperatives (MoLGRD&C) has also drafted a 'National WASH Sector Strategic Paper 2020-22 for Response to COVID-19 Outbreak through Water, Sanitation and Hygiene Interventions' with technical assistance from UNICEF and in close collaboration with other relevant ministries.
- 64. In terms of funds for COVID-19 response, a global network of aid agencies have launched a new COVID-19 aid fund to anticipate and respond to critical virus-related humanitarian needs in low-income countries. This fund is being kick started with a donation from IKEA Foundation for €1.5M and is being led by Start Network, which has 50 members, many with expertise in the prevention and control of infectious diseases across the globe. This fund is being used by local organizations to help vulnerable communities across Bangladesh, including Rohingya refugees as well as the host community in Cox's Bazar.⁶³
- 65. Furthermore, GoB, UNICEF and Save the Children have created Education Sector Strategy (for Cox's Bazar)⁶⁴ that aims at supporting Education in Emergency (EiE) partners with ongoing coordination and monitoring of activities to ensure efficiency, adequate reach to vulnerable children and to avoid duplication and also to identify and pursue areas of advocacy and collaboration. The Education Sector strategy is based on a timeframe that includes the immediate term (4-6 weeks), mid-term (6-8 weeks) and long term (8-12 weeks) putting timelines to the implementation of the different proposed activities. The activities will be implemented through dedicated Working Groups: ECD Working Group, Youth Working Group, and the Technical Working Group. The Working Groups and their Chairs are responsible to the Education Sector Coordinators for the timely and satisfactory implementation and completion of the activities.
- 66. In the context of a lockdown, hunger, malnutrition, and other problems that have always plagued Bangladesh are poised to intensify⁶⁵. Moreover, challenges related to education and gender may also arise. As per a study conducted with adolescents in the Rohingya and Bangladeshi communities by UNHCR in December 2020, food insecurity emerged as one of the most severe consequences of the pandemic. 23 per cent Bangladeshi and 18 per cent Rohingya adolescents said they felt hungrier now than prior to COVID-

⁶¹ https://reliefweb.int/report/bangladesh/rohingya-refugees-cox-s-bazar-brace-covid-19-pandemic

 $^{^{62} \}underline{\text{https://www.who.int/bangladesh/news/detail/16-02-2021-cox-s-bazar-covid-19-intra-action-review-a-year-without-precedent-in-review}$

⁶³https://ikeafoundation.org/press-release/new-covid-19-fund-launched-to-help-vulnerable-communities-in-low-income-countries/

⁶⁴ Cox' Bazar Education Sector- Cox' Bazar-Bangladesh COVID 19 Response Strategy,2020

⁶⁵ https://thediplomat.com/2020/04/the-covid-19-catastrophe-in-bangladesh/

19⁶⁶. This was validated by findings in the Joint Multi-Sector Needs Assessment (J-MSNA) 2020, which found that the percentage of households with a poor food consumption score jumped from 5% to 15% in refugee communities and 3% to 8% in host communities from 2019 to 2020.⁶⁷

67. Economic hardships caused by the crisis will have spill-over effects as families consider the financial and opportunity costs of educating their daughters. Dropout rates amongst girls increased during the Ebola virus and girls' learning at home was limited, as shown by Plan International's analysis. This may also prove to be a potential threat due to COVID-19 in Bangladesh. Therefore, while funds for immediate relief for COVID-19 affected areas are important, Bangladesh is also likely to face challenges with regard to maintaining equitable access to basic social services like health and education.

2. Evaluation Methodology and Limitations

2.1. APPROACH AND METHODOLOGY

- The evaluation methodology was guided by the ToR and the concept note, underpinned by the results framework of the FY17 project. It presented an approach that included the key thematic and functional areas that the programme interventions worked upon. These interventions can be categorised under four domains: i) Individual (school going children), ii) Institutional (school teachers, school administrators, and store keepers), iii) Social (parents and community), and iv) External environment (policy, government support, civil society). In light of the results framework, the conceptual framework aimed to examine the outcomes and results of the programme.⁶⁸ The framework further strengthened the methodology by analysing cross cutting factors such as gender and WASH; issues that may have acted as triggers or barriers, influencing the actors and structures in the programme and determining the extent of effectiveness of the programme. This conceptual framework has been described in detail in Annex I.
- 69. The end-term evaluation adopted a mixed-method approach (quantitative and qualitative tools, administered through virtual engagement⁶⁹) for primary data collection. The difference in status of indicators from baseline to end-term was examined through a comparison group (schools in Ramu Upazila as identified during the baseline study) vis-a-vis (intervention) schools supported by FY-17 project (provision of fortified biscuits and trainings).
- 70. The end-term evaluation has been conducted during the period June 2020 March 2021. The evaluation covered the MGD FY17 programme, including activities and processes related to its implementation, resourcing, monitoring and reporting relevant to answer the evaluation questions for the end-term evaluation.
- 71. Factoring the situation caused due to COVID-19, the data collection was scheduled in December 2020. The entire process of data collection was designed and carried out in a manner to ensure that respondents were not subjected to risk for exposure to COVID-19. This included following up on all the relevant guidelines for protection as advised by World Health Organisation (WHO) and GoB. To ensure the safety of all the stakeholders involved, DMA (NRMC's local partner in Bangladesh) carried out the data collection under the virtual guidance, involvement and close monitoring of the core evaluation team (based in New Delhi). This was facilitated by the availability of all necessary permissions for data collection from the district/upazila administration.

⁶⁶ https://www.unhcr.org/blogs/covid-19s-impact-on-rohingya-and-bangladeshi-adolescents-in-coxs-bazar/

⁶⁷https://www.humanitarianresponse.info/en/operations/bangladesh/document/j-msna-refugee-and-host-communities-preliminary-findings-october-2020

⁶⁸ Of the four domains of the intervention, information about the first one i.e. Individual (school going children) was collected indirectly (through parents and teachers) during the end term evaluation as meeting with students was not possible due to the COVID-19 crisis.

⁶⁹ Virtual platforms such as Skype/Zoom Call/Whatsapp with the help of our local partners.

- 72. Considering that the schools were closed, for the purpose of sampling of respondents, the contact details of respondents (parents, teachers, headmasters and district level officials) was shared with the core evaluation team (NRMC). NRMC ensured that the privacy of data provided by WFP and its partners was protected and there was no breach of confidentiality.
- 73. In order to ensure that the students were not exposed to risk from COVID-19, students were excluded from the respondent's category (for interviews and FGDs). Given their exclusion from the data collection process, for certain indicators, data from the MTE has been considered for the purpose of reporting in the end-term evaluation. These indicators have been highlighted in the table in Annex M. The other categories of respondents namely, parents, school teachers, headmasters and district level officials were interviewed during the primary data collection phase.
- 74. **Evaluation Criteria and Questions:** The evaluation through the lens of relevance, efficiency, impact, effectiveness and sustainability attempts to (a) assess and report on the performance and results of the FY17 project (with reference to the baseline and mid-term values) and (b) draw lessons for learning identifying reasons why certain results occurred or not. It is important to highlight here that while doing so, the evaluation has considered the impact of COVID -19 on programme implementation and achievement of desired outputs.
- 75. The evaluation also attempted to highlight beneficiaries' perspective and experience (excluding students) with regards to the programme activities and results yielded. Gender equity and inclusion was mainstreamed throughout the evaluation and the unintended impact of the programme on gender dimensions were also assessed. The evaluation matrix (Annex L) highlights the key information areas mapped with the end-term evaluation questions, the approach for data collection and data sources. Wherever appropriate⁷⁰, gender dimensions have been factored into the sub-questions/key information areas for each evaluation question. Table 2 presents the key questions that were examined through the end-term evaluation.

Table 2: MGD FY17 end-term evaluation questions

Key Questions

Relevance

- Did the project reach the intended beneficiaries with the right mix of assistance?
- Is the project aligned with national government's policies and strategies including education, school feeding, safety net and national five years plan? Considering the COVID-19 context, did the project adapt /realign its activities to support GoB in responding to the challenges?
- Is the project perceived as relevant in addressing the needs of target population? Is the project perceived to be relevant during a pandemic such as COVID-19?
- Does the project complement other donor-funded and government initiatives?

Effectiveness and Efficiency

- To what extent did the outputs lead to the realization of the expected results and outcomes were the set targets achieved?
- What were the contributing and impeding factors in achieving the expected results?
- In what ways was the project affected as a result of COVID-19?

⁷⁰ SFP by design does not have a specific focus on gender related issues and therefore the evaluation will highlight gender dimensions wherever appropriate.

- What effect did the COVID-19 crisis have on utilisation of resources (financial as well as human capital)? What was the effect of reallocation (if any) on the project's implementation and results?
- What was the output and were all the project activities carried out as planned? Reasons for deviation, if any
- What was the efficiency of the programme, in terms of transfer cost, cost/beneficiary, logistics, and timeliness of delivery?
- How efficient were the operations and approach in terms of capacity building of government towards eventual handover?

Impact

- How did the project contribute to observed impacts?
- Have there been any unintended outcomes, either positive or negative? Have the outcomes been specifically affected by COVID-19?
- What internal and external factors affected the project's ability to deliver impact?
- What are the spill-over effects of the project?
- Are local communities fully involved in and contributing towards the school feeding programme?
 Sustainability
- What remains to be done in order to achieve a full handover of the National School Meals Programme?
- How is the exit strategy affected by COVID-19?
- In the context of a pandemic, how does WFP plan to ensure sustainability of the project?
- What changes (if any) have been made to the timelines and modalities in the process of handing over to GoB, after the advent of the pandemic?

General

- What are lessons learned from the project? What were the learnings specifically from implementing a project during a global pandemic?
- How can WFP improve future programming, in the context of these lessons learned?
- 76. To assess the relevance of the programme, the evaluation gathered evidence on whether the project was aligned with the national priorities, strategies and the national five-year plans. Additionally, the evaluation examined whether the design and interventions of the project were responsive to the local needs of the most vulnerable groups and gender inclusive. The evaluation also examined if and how the project adapted/realigned its activities to support GoB in responding to the challenges presented as a result of COVID-19. The evaluation further assessed the complementarity of interventions with other donor funded and government initiatives. Through primary and secondary data, the evaluation also identified whether local gender issues were integrated into the implementation strategy and whether the right mix of assistance was provided to the beneficiaries.
- 77. To assess the effectiveness of the programme, the evaluation team examined the extent to which the outputs led to the realization of the expected results and outcomes and the key enablers and barriers

(internal and external) that led to the same. The targets for performance indicators have been presented in Annex B.

- 78. Towards this, the evaluation assessed and compared the values on certain indicators such as enrolment, attendance, attentiveness, availability of school infrastructure (toilets and water facility) and health-related absenteeism by comparing the baseline and end-term values. However, considering the exclusion of students from the respondent category, for indicators such as attentiveness, the mid-term values have been considered for end-term evaluation.
- 79. Considering that the schools were closed on account of COVID-19 (since mid-February 2020), for indicators such as attendance and biscuit distribution, data was collected for the months of September and November 2019, as those months had the least number of holidays⁷¹.
- 80. The impact of the project was also assessed in terms of improved learning outcomes, improved dietary diversity and adoption of better health and hygiene practices. Furthermore, unintended impacts of the project were assessed and the internal and external factors that led to the impact were also be examined. On indicators such as demonstration of reading and understanding by students (Grade III), a comparison of the baseline and MTE values was considered since it was not possible to conduct the **Early Grade Reading Assessment** (EGRA), in the absence of children as a respondent category. The mapping of indicators along with the source of information is provided in Annex M.
- 81. The evaluation assessed the efficiency of the project with regards to timely delivery of biscuits and processes of implementation including the capacity building activities and fund utilization based on submission of periodic monitoring reports. The effect of COVID-19 on utilisation of resources (financial as well as human capital) and implementation of project's activities were also assessed.
- 82. To assess sustainability, the evaluation highlighted the ownership and commitment of GoB and school officials to independently take forward various interventions of the programme. The evaluation attempted to understand if and how the exit strategy has been affected by COVID-19.
- 83. For the end-term evaluation, while there were equal weightages on each of the OECD-DAC criteria, the focus has been on impact and sustainability.
- 84. Through the use of qualitative tools, the evaluation identified reasons that led to the progress or affected the performance of the project. Further, it highlighted the perceptions of the programme beneficiaries (such as parents and SMC members) and their overall experience with regards to the services provided as part of the project. The perception of parents and experience of school authorities with regard to biscuit distribution and the essential learning package (ELP) which includes activities such as school gardens, little doctors, read play festival were also be examined. This helped the evaluation team understand the enablers and barriers for the achievement of desired outcomes.
- 85. The baseline and mid-term evaluations had made recommendations that specifically related to designing and strengthening a community engagement strategy for improving community participation; supporting GoB to plan for implementation of National School Meal Policy and strengthening of the local capacities especially that of SMC and the community. The end-term evaluation therefore, assessed the extent to which the recommendations from the last evaluations had been implemented.

Data Triangulation

86. The methodology entailed a desk review of the project and other related documents and a primary survey which included both quantitative and qualitative (key informant interviews and focus group discussions using virtual engagement) methods. An attempt was made to triangulate data from the primary survey (comparison of perspectives of different stakeholders on the same issue) to assess the reliability and validity of the data (refer evaluation matrix in Annex L). However, considering that (i) students as a respondent category were not covered; (ii) there were no school visits and classroom observations,

⁷¹ As indicated by the school headmasters and district level officials during the baseline and mid-term evaluation, in the month of December students appear for final exams and attend schools only on the day of examination. In January, the attendance is not regular due to new enrollments and delay in joining by the students, post session break.

triangulation of data was only possible in a limited manner. Considering that the schools had been closed for over six months and that the reporting on the students' absence (by parents) was based on recall (September 2019 and November 2019), triangulation with the school attendance data was not possible. Hence, complementary observations and comments made by all stakeholders were taken into account in the final analysis and the preparation of the evaluation report. The findings were synthesised to determine the achievement of the performance indicators, identify the enabling factors and barriers, understand the perceptions and experiences of the beneficiaries towards the project services, examine contribution towards government's agenda, innovations, learnings, good practices and key considerations for scaling up.

- 87. A summary of the methodology presenting the method of data collection, the target groups/sources of information, the nature of the interviews, and the indicative outputs is presented in the table below.
- 88. The structured interviews with parents, school heads, storekeepers and teachers was conducted by the DMA staff (with the virtual presence of the NRMC team). In case of personal interactions between the respondents and our local partners, adoption of all COVID-19 related safety measures and precautions was ensured. The data collection team strictly followed WHO guidelines and those issued by the local government, practicing social distancing and going through regular temperature screen tests. They were also provided with a COVID-19 protection kit for data collection, which included masks, hand sanitizers, face shields and gloves. The FGDs/KIIs with parents, SMC members and KIIs with government staff and implementing partners was conducted by the NRMC core team, virtually (from Delhi). The DMA team assisted NRMC core team in connecting with the participants virtually, through a video call. A summary of the evaluation methodology has been attached in Annexe H.

Secondary Data

A systematic review of literature was carried out to build the context of the SFP and its results. Additionally, the evaluation team referred to WFP's COVID-19 related guidelines and strategy for the project to understand the changes in the implementation strategy of the project, induced by COVID-19. Review of WFP's Strategic Plan 2017-20, the NPAN-2, GoB's Draft National School Feeding Policy and WFP's Gender Policy allowed the evaluation team to identify linkages and alignment of the SFP with WFP's mandate and the government's priorities. Combined with these, the desk review also examined the findings from the FY17 baseline and mid-term evaluation, national-level secondary data as well as all WFP monitoring data to build the contribution of the programme around MGD SO1 and SO2.

Primary Data

- 90. The primary data collection for the end-term evaluation was done partly through virtual engagement, wherein the qualitative discussions with government stakeholders and implementing partners was done over virtual platforms and the quantitative data collection and FGDs was done physically by our partner (DMA) in Bangladesh.
- 91. The quantitative questionnaires presented in Annex M covers key programme outcomes such as literacy enrolment, disease-related absenteeism of students, dietary diversity score, and status of availability of WASH facilities in schools.
- 92. The qualitative tools developed for the survey are also presented in Annex M. The qualitative tools focused on understanding beneficiaries' experience (directly and indirectly) with the project activities as well as getting their views on the impact of the programme.
- 93. As stated earlier, the evaluation team collected data (both qualitative and quantitative) from only parents, head teachers, teachers, SMCs and government stakeholders. During the mid-term evaluation, direct interactions with students provided their personal perspective about biscuits, illness-related absenteeism, home and class learning environment and the programme's effect on their education and nutrition. For the purpose of the end-term evaluation, these perspectives were explored indirectly through interactions with parents and teachers. The structured tools were administered with the following respondents:
- a. **Parents:** Parents of the sampled school going children were interviewed to collect data on receipt of biscuits, their awareness about project activities and contribution to the project, the dietary diversity of the

children, the educational environment at home, their child's and their own awareness on child health and nutrition practices, adoption of these practices. Both quantitative and qualitative tools were administered with parents.

- b. **School-based respondents:** A questionnaire for the school was developed which gathered information through discussions with the headmaster on aspects such as enrolment data, attendance data (for students for the months- September 2019 and November 2019), infrastructure, maintenance, biscuit utilisation, and specific questions on the provision of biscuit. In addition, questions related to classroom libraries, school gardens, little doctors and WASH were also been included. Further, a questionnaire was developed for the headmaster to capture the roles and responsibilities played by the school administrators. The other respondents from schools included school teachers, and storekeepers. The mapping of the questionnaire with the indicators is provided in the form of a table in Annex M along with the tools. Discussions were also undertaken with **SMC members** to understand their involvement in school related decisions.
- c. Klls were held with **government officials at the national and district level**, focusing on their engagement with the implementation of the FY 17 project and SFP, the contribution of WFP in augmenting their capacities to implement SFP, the effect of COVID-19 on the FY-17 project as well as the National School Meals Programme and the support required to ensure implementation of activities independently and in a sustained manner. The discussion guide for the capacity building component with the representatives, GoB is provided in Annex M.
- d. **Representatives, WFP CO:** In order to further understand the challenges faced during the implementation (especially in context of COVID-19), adaptations and modifications in the implementation plan, success stories, and learnings, in-depth discussions with representatives of WFP CO were conducted during the data collection phase. These were carried out virtually by the NRMC core team. The discussion guide for the capacity building component with the representatives, WFP is provided in Annex M.
- e. **KIIs** with representatives from **RtR and RIC** were also conducted virtually to better understand their role and engagement in the programme.

Site Mapping

- 94. The end-term evaluation covered the diversity of geographical locations of the schools. The advantage of this approach was that the intensity of the evaluation vis-à-vis community response in diverse geographies increased, adding value to the data. Moreover, the information gathered was more nuanced and retained the robustness of the evaluation design. This ensured upholding both WFP's mandate and the government's concerns. There were no foreseen drawbacks to this approach. Considering that the data collection was undertaken through a virtual engagement approach, identification of schools were based on (i) availability of internet connectivity; (ii) willingness of the school headmaster to participate in the data collection process; (iii) prevalence categorisation of location (affected by COVID-19) as green or high-risk red zones.
- 95. The sample for end-term evaluation was spread across two sub-districts (Ukhiya and Kutubdia) of Cox's Bazar. Following the approach adopted during baseline and mid-term, 50 schools were sampled. Of these, 30 were intervention schools. The sample of the schools were spread across the districts in the same proportion as the number of programme schools present in the districts, thus ensuring adequate statistical representation of the sample. The schools were selected using simple random sampling, in line with the methodology followed during baseline and MTE. The list of sample schools is presented in Annex K.
- 96. For the comparison group, 20 schools were sampled from Ramu (same district, different sub-district/upazila), with their consent to participate.

Sampling

- 97. The sample size was calculated at the project level, using the 'differences method' formula with a finite population (confidence interval of 1.96, estimated difference set at 5%). The detailed sampling protocol is presented in Annex J.
- 98. As also mentioned above, to limit the exposure of risk to students, the evaluation team did not interact with children directly and relied on the responses of other stakeholders to measure change.
- 99. By allocating schools as per their probability proportionate to size (i.e. the total number of GPS in the two Upazilas), 12 schools in Kutubdia and 18 schools in Ukhiya were selected randomly. In each school,

the school administrator (through DMA) was requested to inform the teachers and parents in advance about the virtual survey to ensure availability of logistical support and their consent.

100. From amongst the sampled schools, 20 percent of the schools were identified for the purpose of conducting FGDs. FGDs were conducted in open spaces following all COVID-19 protection measures.

Table 3: Sampling

Quantitative (Structured interviews)	Details	Intervention	Comparison	
No. of schools		30	20	
Parents	5 per school	150	100	
	Total (End-term)	180	120	
Quantitative (KII)				
School Head	1 per school	30	20	
School Teacher	1 per school	30	20	
Store keepers	1 per school	30		
	Total (End-term)	90	40	
Qualitative – Key Informant Interviews (KII)				
Director, Field Service Wing, Department of		1		
Agricultural Extension (DAE), Ministry of Agriculture		'		
Senior Trainer, BIRTAN		1		
• Project Director (Additional Secretary), School				
Feeding Programme in Poverty Prone Areas,		1		
Directorate of Primary Education (DPE)				
WFP staff at Dhaka (Country Office)		4		
WFP staff at Cox's Bazar		2		
Project Manager, Room to Read		1		
Project Coordinator, RIC		1		
District and Upazila Education Officers		4		
	Total (End-term)	15		
Qualitative- Focus Group Discussions (FGD)				
Mothers		6	4	
SMC members		6	4	
	Total (End-term)	12	8	

Data Analysis

- 101. Primary quantitative and qualitative data was analysed using the questions set out as per the evaluation matrix and the relevant themes identified under the conceptual approach. The qualitative data has been analysed using content analysis, wherein the focus has been on providing the reasons for the changes observed. The content of the FGDs and the IDIs was classified under the thematic areas of the evaluation and their associated indicators. Within each category, sub-categories dependent on the qualitative information obtained from the field were generated. Emerging trends were then noted from the analysis of the main and sub-categories and assessed in response to the evaluation questions. The evaluation also aimed to highlight the best practices, challenges, and learnings to inform the programme.
- 102. The quantitative data was analysed using SPSS software post a rigorous review of any errors in the data. In addition, secondary data from relevant sources and qualitative findings was used to validate the findings from the quantitative data.
- 103. Overall, a triangulation of the quantitative data, qualitative data and project documents was conducted to present conclusions on overall trends and patterns. Wherever important, viewpoints were illustrated as quotations from relevant stakeholders.
- 104. The data analysis aimed to highlight how the values established during the baseline study and midterm evaluation changed, the progress made and the results achieved. The data analysis also provides a

descriptive analysis of sex disaggregated data setting the benchmark values in treatment and comparison schools and allows for ensuring the end-term evaluation to estimate the extent of change that is attributable to the project.

- 105. The raw data obtained from the field has been checked by the data analyst for consistency errors, duplicity of cases and missing data. Most of these errors were already minimised at the stage of software development process for Computer Aided Personal Interview (CAPI) enabled data collection. Outliers in the quantitative data were triangulated with the qualitative information to assess the validity of the data point in the outlier. These outliers were noted and highlighted during the analysis along with the associated qualitative observations.
- 106. The analysis of qualitative data helped in understanding the reasons that have contributed to changes in progress indicators established during the baseline study. The qualitative analysis has also been used to understand the perceptions of beneficiaries about the services they are receiving under the programme, the value they see in these services, their views on what is missing from the school feeding programme and their overall experience with it. Perceived enablers and barriers by the SMCs and school administrations in implementing the programme objectives have also been highlighted through this analysis. Furthermore, best practices and learnings have also been captured through KIIs and FGDs.

2.2. GENDER DIMENSIONS OF THE END-TERM EVALUATION

- 107. For the evaluation, gender analysis was considered as a prerequisite to ensure that the design, planning, implementation, monitoring and evaluation of the programme take into account the existing gender disparities. The evaluation has incorporated inputs from the Technical Note on Integrating Gender in WFP Evaluation, 2019 and Gender Equality and Empowerment of Women (GEEW) framework to adequately focus on the gender dimensions within the programme. The design of the evaluation (methodology and the analytical framework) has taken into consideration the United Nations Evaluation Group (UNEG) indicators, specifically relating to gender equality and human rights. Additionally, separate FGDs with mothers and fathers was conducted. It was ensured that only female enumerators interacted with the women being interviewed so as to respect the cultural norms and ensure sensitivity. Primary data on progress against outputs and outcomes has been disaggregated by gender.
- 108. The evaluation is guided by WFP's latest Gender Policy (2015-20). Aligning with these principles, we understand that development programmes affect women, men, boys, and girls differently. Hence, the evaluation emphasises on testing the programme's coherence with the national policy on gender, and operates inclusive strategies and implementation based on a sound gender analysis. The evaluation focusses on data disaggregated by sex and age, providing empirical insights that can be used and built upon by the users. However, it is important to point out that the SFP targeted girls and boys equally but did not have any specific indicators to measure the impact of the programme on women and girls. The evaluation did consider the impact of the programme on women and girls specifically and analysed the affect it had in terms of girls' attendance, enrolment, access to toilets and other facilities, literacy outcomes as well as women's participation in SMCs.

2.3. LIMITATIONS AND RISKS

- 109. The implementation of the programme activities commenced from October 2018. Due to closure of schools since February 2020 and postponement of activities and re-alignment of implementation strategy due to COVID-19 prior to the commencement of data collection (December 2020) for ETE, the evaluation may not highlight/report significant change/impact of the programme's activities.
- 110. The evaluation measures the attentiveness of children based on information from their school teachers, which may be biased based on the teacher's perception of the child and may be affected due to recall bias. Attentiveness of a student is a function of different variables such as short-term hunger, poor teaching methods, and lack of interest in the subject matter being taught in class, and incidents at home, among others. Given that the teachers did not have direct interactions with students over a significant period of time, the accuracy of the data could not be validated.

- 111. Given that students were not sampled for the end-term evaluation, data on significant indicators had to be captured through parents. Questions on oral fluency and comprehension could not be asked as the EGRA tool was not administered. The reporting on indicators for literacy outcomes therefore, has been done based on the data captured during the MTE and supplemented through the findings of the qualitative discussions.
- 112. Due to the unavailability of the teacher's attendance data, in accordance with the circular from GoB, the evaluation does not report any findings on the related indicator (custom indicator 1.1.1). This was discussed and agreed upon with WFP.
- 113. In order to ensure availability of respondents, students' attendance records and biscuit distribution records, the visit plan was shared with schools prior to the commencement of survey. There is a possibility that with prior information, schools were better prepared and the observations that the evaluation team made may not reflect the reality. Triangulation, where appropriate, by comparison of perspectives of different stakeholders both quantitatively and through FGDs helped in addressing this limitation.
- 114. Though the SFP does not have a specific focus on gender related issues, an attempt has been made to integrate Gender Equality and Empowerment of Women (GEEW) throughout the evaluation. However, unlike the usual practice of sampling of students to ensure equal representation of boys and girls, only the available school-level data was disaggregated by sex. Parents of equal number of boys and girls were sampled to ensure equal representation in the absence of students as a respondent category. The study also examined the status of participation of women during SMC meetings. Data obtained for the gender-related questions has been analysed comprehensively to report on the gender dimensions of the evaluation to the extent possible. Data on attainment of outputs and outcomes has also been disaggregated by gender.
- 115. Given the precarious context in which the data collection had to be done, there was a huge risk of contracting or transmitting the COVID-19 virus. In order to limit exposure and prevent this from happening, all safety protocols and guidelines as advised by WHO was followed strictly in the field.

2.4. ENSURING QUALITY AND ADHERENCE TO ETHICAL STANDARDS

- 116. WFP is closely aligned with UNEG norms, standards and good practices of the international evaluation community to ensure that the evaluation process and products conform to the same. These standards and guidelines guided the evaluation team at NRMC. The quality assurance expert at NRMC ensured that the prescribed quality protocols were integrated within the data collection process to obtain reliable data and ensure the quality of deliverables. Some of the key steps taken to ensure quality at various stages of the survey have been mentioned in Annex Q.
- 117. The evaluation team made sure that no data was collected without the consent of the participants or approval of the concerned authorities. For this, a verbal consent was sought from all respondents. Further, the participants were informed about a) their choice to decline their participation in the interview at any time and b) about their rights to confidentiality, anonymity, prevention from any harm and access to information about the evaluation. Special care was sought in ensuring ethical behaviour and understanding in data collection. Respondents, especially women were spoken to in a manner that was sensitive to their culture and did not cause intimidation, for which the enumerators were specially trained. It was ensured that all women (mothers) were interviewed by women enumerators to make them comfortable. During the survey, it was ensured that the evaluation team did not ask any questions or pose any cross-questions that were personal or sensitive, or that might physically, mentally or emotionally harm the respondent. Moreover, informal/casual discussions were held with parents, teachers, SMC members and headmasters prior to administering any tool, to build rapport and ensure their comfort and ease. Considering that the evaluation team was interacting with people from the host communities (given the huge influx of Rohingya in Cox's Bazar), all matters related to access, availability and affordability of goods and services were discussed keeping the sensitivity of the context in mind. All interactions took place in Bangla so as to reduce the possibility of data loss due to language barriers and ensure ease of discussions. The evaluation team ensured that all the enumerators spoke the local language and understood the local dialect for the same reasons. The evaluation team also consisted of Bengali speaking members and the discussions with the

government officials also took place in Bangla to avoid any issues in understanding and articulation due to language barriers.

- 118. Some other measures to taken to ensure quality data collection were as follows:
- a. The data collection team comprised of personnel well-experienced in collecting and collating both quantitative and qualitative information. Separate teams were made for each tool/questionnaire to ensure that the tasks were clearly assigned and the teams were well-versed with their respective tools. KIIs with the government officials, WFP field office staff and partners were conducted by the NRMC core team (details provided in Annex Q) to ensure the quality of discussions with these stakeholders.
- b. As part of quality control and to ensure timeliness of collection of data, NRMC developed a detailed field movement plan in advance of the survey and strictly followed it with the help of DMA. There was no delay in the planned data collection despite the restrictions posed DUE to COVID-19. This was further ensured by the virtual platforms leveraged for the timely completion of the data collection process.
- c. A robust monitoring process was followed for quality assurance during data collection. At least one member of the core evaluation team of NRMC was present virtually in the field during the entire period of data collection.
- d. Regular updates regarding the progress of the evaluation were provided to the Evaluation Manger, WFP CO by the evaluation team. The team members followed quality norms prescribed by WFP.

3. Evaluation Findings

119. This section presents the field findings and assesses the relevance, effectiveness, efficiency, impact, and sustainability of the programme with gender equity and inclusion mainstreamed throughout. The findings have been reported based on the data collected from both primary survey and secondary review. For the primary survey, quantitative and qualitative data from the stakeholders were triangulated before converging into the overall findings. Wherever appropriate, gender dimensions were factored into the subquestions, judgement criteria, and indicators for each evaluation question.

Snapshot of various co-curricular activities undertaken as part of SFP

Book Captains: Students selected to issue books to their peers from the Classroom Libraries provided by Room to Read. They receive a badge, cap and t-shirt in order to distinguish them from other students. Little Doctors: Students selected to assist in de-worming drives and health check-up (weight, height and vision test) including disseminate health and hygiene related messages to their peers in assemblies, classrooms etc. They receive a white apron in order to distinguish them from other students.

Vegetable Garden: A garden established in the school premises where vegetables and fruits are grown. The purpose is to teach students about the importance of nutrients and promote nutritious dietary practices through practical demonstration.

Little Agriculturalist: Students selected to be in-charge of the vegetable gardens and disseminate nutrition and safe storage related messages to their peers.

Read Play Festival: A community event to encourage game-based learning. Students play word making, reading and spelling games and so on.

Healthy Meal Preparation Day: A community event to demonstrate nutritious and healthy cooking practices. Mothers of the school students cook for this event using vegetables from the school vegetable garden. Discussions around nutritious properties of food are also held.

Grade 1 Reception Day: An event hosted by schools to welcome Grade 1 students and felicitate their parents for enrolling their child in the school. The aim is to encourage enrolment through recognition.

3.1. RELEVANCE

Evaluation Question 1: Did the project reach the intended beneficiaries with the right mix of assistance?

Evaluation Question 2: Is the project aligned with the national government's policies and strategies including education, school feeding, safety net and national five years plan?

Evaluation Question 3: Is the project perceived as relevant in addressing the needs of target population? Is the project perceived to be relevant during a pandemic such as COVID-19?

Evaluation Question 4: Does the project complement other donor-funded and government initiatives?

- 120. Considering the poor performance of Cox's Bazar on indicators of NER and dropout rates72, fortified biscuits are one of the means to improve attendance and attentiveness of students. This was validated by the views of parents during FGDs, where it was clearly articulated that distribution of biscuits acts as one of the triggers for students to attend school regularly. Furthermore, during discussions, parents and SMC members in sampled intervention schools cited various instances of community members and other stakeholders coming together to aid the implementation of the SFP activities, especially for door to door biscuit distribution. The fact that the community members took ownership and contributed to the SFP activities during the COVID-19 pandemic (when standard procedures could not be followed) gives testimony to their perceived value and relevance of the project. Discussions with Upazila Education Officers (UEOs) of Ukhiya and Kutubdia also confirmed that they found the initiative to be useful and relevant. It can therefore, be inferred that the biscuit distribution intervention is relevant.
- 121. Despite the improvement in enrolment rates at the national level, quality of education continues to remain a challenge (as indicated in the World Development Report 2018⁷³), even in 2020.⁷⁴ The key influencing factors affecting the poor results in Bangla (including reading and comprehension) and Mathematics are (i) lack of access to early childhood development programmes, (ii) low quality of teaching practices, (iii) challenges related to poor school management, and (iv) low levels of overall spending on public education.
- 122. In this context, SFP's implementation strategy that comprises of (i) provision of trainings to teachers and headmasters on new teaching techniques, library management and effective school management and (ii) establishment of reading corners to improve Bangla reading comprehension, find its relevance. Community participation events such as "Read-play festival" and "Grade I reception day" celebrated as part of SFP also contributes to the relevance of the programme since it aims to address challenges related to awareness around attendance, enrolment and literacy and provides platforms to encourage the same.
- 123. Discussions with parents revealed that there is a felt need for interventions to increase children's interest in education related activities, to improve their performance and to ensure an enabling learning environment in the schools. Through interventions such as the Read Play festival as well as Classroom Libraries, parents believe that the programme is addressing the need for improving the quality of education. Such interventions were appreciated as it was not only contributing towards the enhancement of children's reading fluency and comprehension skills but also increasing their interest in education.
- 124. Bangladesh also has a budding private tutoring industry. While the government attempts to outlaw private tutoring, this trend continues to grow especially in the context of COVID-19 when schools are closed. This can often place children from low-income households at a disadvantage since their parents are unable to afford such services^{75.} Therefore, SFP's efforts to i) build capacities of teachers on new teaching learning techniques, ii) provide teaching learning materials and aids and iii) ensure continuation of education at home during COVID-19 through home visits, online platforms such as Facebook and TV channels are found to be relevant as they reduce dependence on private tutors and ensure equal access to learning for all students.
- 125. However, according to the Interim Education Watch Report 2020-21 (released on 18th January 2021)⁷⁶, 57.9 percent of students did not join online classes due to a lack of devices or access to the internet. This was also validated during discussions with SMC members where they mentioned that many students

⁷² Details presented in the section on context

⁷³ Details mentioned in the section on context

⁷⁴ https://thefinancialexpress.com.bd/views/improving-quality-of-education-main-challenge-1580309749

⁷⁵ https://wenr.wes.org/2019/08/education-in-bangladesh

https://www.ucanews.com/news/digital-divide-forces-poor-bangladeshi-students-out-of-school/91122#

discontinue their education because their parents cannot afford a smartphone or TV. Therefore, while SFP's efforts to ensure online education and home visits (for monitoring) are helping some students continue their education during COVID-19, a large proportion of students remain unreached.

- 126. The SFP's efforts towards rehabilitation and construction of water systems and toilets in schools address the challenge of availability of functional toilets in schools, as highlighted in the baseline study as well as the latest JMP report.⁷⁷ Sensitisation of teachers, parents and students on health and hygiene practices planned under SFP further creates awareness and influences the target population to adopt good health and hygiene practices. Hence, the implementation strategy adopted by the programme, adequately targets the right people with the right type of assistance and was therefore, found to be relevant.
- 127. In addition to this, the SFP's geographical focus on Ukhiya and Kutubdia is found to be relevant, keeping in mind the context of the Rohingya refugee influx in Cox's Bazar, high rates of malnutrition in the district of Cox's Bazar as well as the findings of the study by WFP's Vulnerability Assessment and Mapping (VAM) Unit⁷⁸.
- 128. While Bangladesh has made significant progress in reducing malnutrition and ensuring food security⁷⁹, the advent of the COVID-19 pandemic has posed new challenges in this regard. Food insecurity and poor food consumption have proved to be pressing concerns during this crisis, as also indicated in the study conducted by UNHCR as well as the Joint Multi-Sector Needs Assessment (J-MSNA) 2020.⁸⁰ In this context, SFP's implementation strategy including i) distribution of fortified biscuits, ii) awareness generation on cooking and consumption of nutritious food and iii) promotion of vegetable gardens contributes to the relevance of the programme as it aims to address challenges of hunger, food insecurity and poor food consumption.
- 129. In the context of the COVID-19 pandemic, the needs of the community have also evolved and changed. In order to address these changing needs, WFP modified its implementation strategy to include more home visits, door-to-door distribution of biscuits and capacity building of teachers and SMC members to aid the implementation of the programme and enable last mile delivery. This adaptation of the implementation strategy was responsive to the evolving needs of the community and therefore helped reach the intended beneficiaries, ensuring the relevance and responsiveness of the programme to changing contexts.
- 130. SFP's technical support to the Little Doctor initiative contributes towards strengthening GoB's initiative by augmenting the capacities of little doctors to distribute deworming tablets, conduct height, weight and eye check-ups and disseminate health and hygiene related messages to peer students.
- 131. The National Education Policy (NEP), 2010 articulates GoB's approach to support 'education for all', the eradication of illiteracy and improvements in the quality of education. SFP's activities such as (i) creating awareness on the importance of education, (ii) developing new teaching techniques and tools and providing training to teachers on the same, (iii) establishment of class room libraries to promote a reading habit among students and; (iv) providing support to GoB in strengthening school governance structures are aligned with Bangladesh's NEP (2010) and supports MoPME in achieving its objectives.
- 132. GoB's flagship programme in the education sector (PEDP4) aims at providing pre-primary to grade V students quality education, with key emphasis on efficiency, inclusivity and equity from 2019-2023. Towards this, the support provided through SFP in terms of providing training to teachers on new teaching techniques is aligned with PEDP4.
- 133. The NPAN-2 has highlighted the need for and focus towards (i) social protection programmes that include school meals and school feeding, (ii) strengthening multi-sectoral programmes towards ensuring nutrition and increasing joint efforts and coordination among ministries with regard to social safety nets,

⁷⁷ Details presented in the section on context

⁷⁸ Details presented in the section on context

⁷⁹ Shoba Suri, "Breakout Nation: The Nutrition Transformation of Bangladesh", ORF Issue Brief No. 323, November 2019, Observer Research Foundation.

⁸⁰ Details presented in the section on context

education, water, sanitation and hygiene, (iii) strengthening/integrating nutrition education in regular curricula of primary schools and scaling up school health, school feeding and school gardening programmes. Therefore SFP's activities on (i) distribution of fortified biscuits; (ii) supporting vegetable gardens; and (iii) creating awareness on health, hygiene and nutrition, aligns with NPAN-2. Furthermore, the SFP also supports MoPME in reporting its contribution in the joint efforts of various ministries for implementation of NPAN-2.

- 134. Additionally, the NSSS (2015) acknowledged the need to scale-up and increase outreach, access and coverage of existing safety net programmes. The implementation strategy of adopting a saturated approach in the two upazilas ensures improved coverage of SFP.
- 135. In light of the findings above, it can be inferred that the programme is well aligned with the national government's priorities, policies and strategies.
- 136. Besides WFP, other development partners such as UNICEF, UNHCR, USAID, BRAC and Save the Children are also implementing programmes in Cox's Bazar. These partners are primarily working for Rohingya refugees on aspects such as food distribution, health, child protection, water and sanitation, among others. World Bank is providing support to scale up access to energy, water, sanitation services and disaster-resilient infrastructures for the Rohingya as well as the surrounding host communities. For the host community, UNICEF is supporting the creation of child friendly schools and early childhood development centres (for preschool children aged 3-6 years). Provision of nutrition support services is one of the important support measures to early childhood development centres. SFP, through its provision of fortified biscuits to students and complimentary education interventions, extends the development partners' support to GoB from early child development centres to primary schooling. The SFP activities were therefore, found to be complementing other donor-funded and government initiatives.

3.2. EFFECTIVENESS

Evaluation Question 4: To what extent the outputs led to the realization of the expected results and outcomes – were the set targets achieved?

Evaluation Question 5: What was the output and were all the project activities carried out as planned? **Evaluation Question 6:** In what ways was the project affected as a result of COVID-19?

Support Improved Literacy and Improve Student Enrolment and Attendance Number of textbooks and other teaching and learning materials provided as a result of USDA assistance

137. The survey findings indicate that all sampled intervention schools have received textbooks from WFP as a result of USDA assistance. The periodic monitoring report⁸¹ highlights that 2,60,728 textbooks and learning materials have been provided to all intervention schools. Additionally, WFP is also providing training to teachers and headmasters with an objective of improving literacy outcomes in students.

Number of classroom libraries (book shelves with books) established as a result of USDA assistance

- 138. Existence of classroom libraries for each grade was reported in all the sampled intervention schools. In case of shared classrooms, separate libraries for each grade were observed. These classroom libraries have books that are colour-coded based on the difficulty levels of reading.
- 139. The presence of classroom libraries and the system of book captains was confirmed through discussions with parents. Parents also reported their children (students) reading stories out to them at home. In fact, some parents mentioned that students were learning more from story books than from their regular text books. They also expressed happiness about the fact that their children could now read better and even write stories of their own due to exposure to these story books.
- 140. During the period of SFP, WFP a) built the capacities of book captains and teachers on library management, b) provided supplementary books and uniforms for book captains, c) facilitated regular

⁸¹ WFP Semi-annual report April 2020-September 2020; Source: WFP.

monitoring of students' reading and comprehension abilities. Discussions with the headmasters and teachers provided an affirmation on such support received by the intervention schools. In addition to this, WFP initiated a separate Supplementary Reading Material (SRM) period for children, wherein teachers and sometimes Literacy Facilitators (LFs) interacted with students, and helped them read books available in the library.

- 141. The analysis of findings at a disaggregated level (on the basis of gender) cannot be presented as the primary data from students could not be collected⁸².
- 142. Discussions with parents confirmed issuing of supplementary reading materials by students from the classroom libraries on a regular basis (weekly) in the intervention schools. During discussions, parents in Ukhiya were able to better highlight the functioning of classroom libraries and the roles and responsibilities of book captains as compared to Kutubdia. In the comparison schools of Ramu where no classroom libraries were established through USDA assistance, discussions with parents revealed that while preprimary students had access to story books in their schools, students of Grade 3, 4 and 5 did not engage in reading books other than their textbooks at all. When asked, parents mentioned that there is definitely a need for story books for primary students as well, as they too may learn better with the help of pictures and stories. A clear need for supplementary approaches to aid learning of students emerged from these discussions in Ramu. This further establishes the effectiveness of initiatives under SFP such as establishing classroom libraries to promote reading and comprehension abilities.

Number of school administrators and officials trained or certified as a result of USDA assistance Number of teachers/educators/teaching assistants trained or certified as a result of USDA assistance

143. The survey findings indicate that 20 head teachers and 113 teachers in the sampled intervention schools have been trained on new teaching techniques as a result of USDA assistance in the last year of the programme. At a disaggregated level (based on gender), 15 male head teachers and 5 female head teachers were trained. 43 male teachers and 70 female teachers have been trained in the sampled schools as a result of USDA assistance. At a project level⁸³, 97 head teachers and 550 teachers have been trained on new teaching techniques as a result of USDA assistance in the last year of the programme. This falls short when compared to the target set out for training of head teachers (146) and teachers (730). This may be on account of closure of schools since March 2020 (as a result of the pandemic), due to which trainings had to be postponed.

Number of school administrators and officials in target schools who demonstrate the use of new techniques or tools as a result of USDA assistance

Number of teachers/educators/teaching assistants in target schools who demonstrate the use of new and quality teaching techniques or tools as a result of USDA assistance

144. 18 head teachers and 102 teachers trained through USDA assistance in the sampled intervention schools reported the use of new teaching techniques or tools. At the project level⁸⁴, 88 head teachers and 496 teachers have demonstrated the use of new techniques/tools. This falls short of the project targets (116 head teachers and 620 teachers) on these indicators. A Rapid Education and Risk Analysis⁸⁵ suggests that inadequate building facilities in schools of Cox's Bazar tend to adversely impact the quality of education. Limited access to power was highlighted as a major challenge, restricting teachers' ability to use digital content as a new technique/tool for enhancing the quality of teaching. When compared with the mid-term

⁸² To prevent exposure of children to COVID-19.

 $^{^{\}rm 83}$ The numbers reported are estimates based on extrapolation of survey findings.

 $^{^{84}}$ The numbers reported are estimates based on extrapolation of survey findings.

⁸⁵https://www.eccnetwork.net/sites/default/files/media/file/Rapid-Education-and-Risk-Analysis-Cox039s-Bazar-Final-Report.pdf

values⁸⁶, the values for end-term indicates an increase in demonstration of new teaching techniques and tools by 13 percent for head teachers and 47 percent for teachers. During the end term evaluation, this increase could not be validated through discussions with students.⁸⁷ Therefore, it is important to note that a higher adoption of new teaching techniques and tools has been self-reported by the head teachers and teachers and may not be a representation of an actual increase/improvement. During discussions with parents in sampled intervention schools, parents too expressed satisfaction on the teaching quality and methods used. On the other hand, parents in Ramu pointed towards the need for further training of teachers to help them enhance their teaching skills in order to ensure a joyful and interactive environment in the classroom. This showcases the effectiveness of the trainings on new and quality training techniques and tools conducted by WFP and the implementing partners.

Percentage of parents in target communities who can name at least three benefits of primary education

145. 71 percent parents in intervention schools and 77 percent in comparison schools could name at least three benefits of primary education. However, there was no significant difference⁸⁸ observed between the end-term and baseline values. The three most common responses from parents (both intervention and comparison schools) on benefits of primary education were that it a) improves future opportunities of work for children and b) helps child's skill development and c) helps break the cycle of poverty. This findings of the evaluation indicate that interventions focussing on increasing the perceived importance of education (such as interactions with PTA and SMC members and community events such as Read Play Festival and Grade 1 Reception Day) may need to be revisited and improved so as to generate awareness on the importance of education for children. The higher percentage of parents naming at least three benefits of primary education in comparison schools may be attributed to previous programmes undertaken in schools in Ramu. Schools in Ramu received support from USAID in the form of READ programme, implemented by Save the Children as was observed during the MTE.

Discussions with parents in intervention schools suggest that they consider primary education to be very valuable and important. According to them, a student's education is needed to gain knowledge, be independent and confident, to be employed (at a job or a business), to travel, to ensure a secure future and/or help the parents out. Parents in Ukhiya also mentioned that education is important as it helps their children learn about cleanliness, discipline, morals and values as well as the skill of communicating effectively. Some parents also mentioned that according to them, a girl's education was more important than a boy's as the girl would become a mother in the future and ensure that her children get educated too. A parent in Ukhiya also mentioned that in a case where the girl child has to be married off early due to poverty, parents often take a commitment from her in-laws that the child will continue her education after marriage. Similarly, in comparison schools, parents perceived education to be very important for their children. Some of the advantages of education they highlighted during discussions were that the students will be able to gain employment, be vigilant and not be fooled easily, as well as be able to help in their children's education in future. While the reasons cited for educating their daughters' education may seem unidimensional (from a gender lens), wherein their role as a future mother who educates their child is highlighted, it is encouraging to learn that the parents do see the value of quality education (even intergenerationally) and are willing to educate both sons and daughters. This does point towards the success of the programme in inculcating an understanding of the value of education through various interventions amongst parents. However, going forward, it may be important for future programmes to highlight gender aspects and promote an understanding amongst parents such that they are able to envision an alternative future for their daughters, other than one where education is seen as a means for a daughter to fulfil the role of a mother.

⁸⁶ The classroom visits conducted during the mid-term evaluation validated the use of new teaching techniques, wherein the use of participatory techniques (storytelling and role play) by trained teachers were observed across all the sampled intervention schools. However, during the end-term evaluation, classroom observations could not be conducted due to the methodological limitations (mentioned in section 1.4).

⁸⁷ Discussions with students could not be conducted during the end term evaluation due to methodological limitations (mentioned in section 1.4).

⁸⁸ Non-significant difference (@5% level of significance) between midline and baseline values

Percentage of students in classrooms identified as attentive by their teachers

147. Given that no students were sampled for the end-term⁸⁹, data on perception of teachers on the attentiveness of (sampled) students was not captured. The mid-term values for this indicator (75% in intervention schools and 71% in comparison schools) has been considered as the end-term value. There was a significant increase⁹⁰ in the proportion of students identified as attentive by their teachers (75%) in the intervention schools during the mid-term evaluation as compared to baseline (70%). On the other hand, in case of comparison schools, there was a significant decrease⁹¹ in the proportion of students identified as attentive by their teachers (71%) during the mid-term evaluation as compared to the baseline (89%). During discussions with teachers during the mid-term evaluation, biscuit distribution emerged as the key enabler for improving attentiveness amongst students. During the end-term evaluation, this was validated through discussions with parents and SMC members as well.

Percentage of students who, by the end of two grades of primary schooling, demonstrate that they can read and understand the meaning of grade level text

- 148. Due to similar reasons as mentioned above, an assessment on reading and comprehension abilities of grade 3 students could not be conducted for the purpose of the end-term evaluation. In the absence of data on this indicator, the mid-term values have been considered for assessing the change in the reading and comprehension abilities of students.
- 149. The MTE revealed a significant difference⁹² between mid-term (28%) and baseline values (6.9%) for demonstration of reading comprehension abilities (combination of fluency and comprehension) among students in intervention schools. For comparison schools, the difference from baseline (15.4%) to mid-term (17%) was not statistically significant. Furthermore, at a disaggregated level, the MTE revealed that 32 percent girls and 25 percent boys in sample intervention schools could fluently read and understand grade II level text. Within the sample intervention schools, Ukhiya had a higher proportion of students (30%) demonstrating proficiency in reading and comprehension skills as compared to Kutubdia (27%). Considering that the mid-term value was 7 percent short of the final target of 35 percent and that COVID-19 adversely affected the learning curve of all students in the final year of implementation, it may be inferred that the programme falls short of fulfilling its targets due to the closure of schools and inaccessibility of education facilities during the pandemic. However, efforts to ensure continuity of students' education as well as the encouraging response of parents on their children's reading and comprehension levels suggests that the programme sustained its efforts to improve literacy outcomes.
- 150. Discussions with the parents (conducted for the end-term evaluation) further confirms the improvement in reading and comprehension abilities of their children. They attributed this to initiatives such as establishing classroom libraries and providing supplementary reading materials. In their view, the reading activities conducted in school also led to an increase in fluency and improvement in pronunciation of difficult Bangla words while reading their regular text books.

"They (students) can write a summary of any book. They also try to write stories by themselves. And all of these things...they learn from story books in the library corner."

-Parent in Central Lemshikhali GPS, Kutubdia

⁸⁹ Methodological limitations due to COVID-19 (refer section 1.4)

⁹⁰ Significant difference (@5% level of significance) between baseline and midline values for student attentiveness in intervention schools

⁹¹ Significant difference (@5% level of significance) between baseline and midline values for student attentiveness in comparison schools

⁹² Significant difference at 95% confidence interval (2-tailed) between baseline and midline value of sample intervention schools for demonstration of reading and comprehension abilities

Number of Parent-Teacher Associations (PTAs) or similar "school" governance structures supported as a result of USDA assistance

- 151. All the sample intervention and comparison schools reported having an SMC. WFP extended technical support to SMCs in the form of training on aspects such as health and nutrition, managing biscuit distribution and safe storage practices. SMCs in all the sampled intervention and comparison schools have received training from either GoB or WFP. A review of the monitoring report (October 2019-March 2020) indicates that 320 PTA and SMCs have been supported as a result of USDA assistance. WFP also provides financial assistance to SMCs to ensure that SMC meetings are conducted regularly. The findings suggests that that on an average, 10 meetings in a year are conducted in both intervention schools and comparison schools.
- 152. There has been a decrease in the proportion of intervention schools (70%) having seven or more male SMC members from the baseline (83%). This indicates an improved female to male ratio as compared to the baseline in the composition of SMC in intervention schools. Similarly, comparison schools also exhibited an increase in female to male ratio (the proportion of schools that have 7 or more male SMC members being 70% in the baseline to 65% in the end-term). While there is an increase in the female to male ratio, the discussions with the female members of the SMCs reflect that despite such an increase, their participation in SMC meetings remain limited. Some of the female respondents during the FGDs with SMC members indicated that their reluctance to actively participate was associated sometimes with the presence of influential and elderly male members in the meetings.
- 153. In the sample intervention schools, 74 percent (111 parents) of the parents reported being aware of the existence of SMCs in schools and 83 percent of those aware, reported being aware of the responsibilities of SMCs. In comparison schools, 89 percent of the parents reported awareness on existence of SMC and 88 percent amongst them reported awareness about the responsibilities of SMCs. Amongst parents who were aware about the role of SMCs in both intervention and comparison schools, majority of them perceived improving quality of education and improving school infrastructure as their primary responsibilities.
- 154. Findings from the primary survey suggest that 93 percent of the sample intervention schools (16 in Ukhiya and 12 in Kutubdia) and 95 percent of the comparison schools reported having a PTA. WFP in collaboration with RtR provides support to PTAs by facilitating four PTA meetings at the school on a yearly basis. Survey findings suggest that 50 percent (8 schools) of the sample intervention schools in Ukhiya and 66 percent (8 schools) in Kutubdia having PTAs have been conducting 3-4 meetings per year with USDA assistance.
- 155. RtR also provides training to PTA members on health, hygiene and nutrition and quality of education. The findings of the end-term evaluation suggests that during the period of September 2019-February 2020, only 3 schools in Ukhiya and Kutubdia confirmed having received training support. The reason for this may be that that the reference period used for this evaluation was shorter (due to COVID-19) as compared to the MTE and the same period also included examinations and commencement of the new academic year, implying that the trainings reported were effectively conducted within a timeframe of 3-4 months. Furthermore, the coverage of training interventions for PTAs in the last year of the programme were affected due to disruptions in the training schedule due to the challenges of lockdown and closure of schools during COVID-19. Evidently, while the USDA assistance has supported regular conduct of PTA meetings, the coverage of training interventions for PTAs in the intervention schools has not been adequate due to implementation challenges posed in the last year of the programme.

Number of students enrolled in school receiving USDA assistance

156. A disaggregated enrolment in sample intervention and comparison schools is presented in **Error! Reference source not found.** below. The analysis of the data on enrolment in intervention schools in comparison with the baseline indicates a 37 percent increase in average enrolment per sample school during the current grant period. In comparison schools, a reduction of 2.5 percent in enrolment was found as compared to baseline. Enrolment in intervention schools between mid-term and end-term shows an increase of 14 percent. In the case of comparison schools, while there was an increase in enrolment by 10

percent (baseline vs. mid-term), there was a decrease in enrolment by 13 percent from mid-term to end-term. During discussions with SMC members in Ramu, they mentioned that provision of free school bags, uniforms as well as food ("especially dry food or biscuits") would encourage more parents to enrol their children in school.

157. The analysis of enrolment data at a disaggregated level indicates higher enrolment for girls (196) as compared to boys (173). Discussions with parents revealed that they placed more importance on a girl's education as compared to a boy's. This was because they believed that her being educated in the present would ensure that her children also get education in the future. It is interesting to note that the primary motivation to educate a girl child was not to enhance prospects for employability or encourage confidence and independence in the child. Rather, it was to put the onus on her to ensure education of the next generation (fulfilling the gender role of becoming a mother). Therefore, while the higher enrolment amongst girls is a positive development, the reasons behind this progress may be concerning, specifically from a gender and equity lens, as also mentioned above.

Table 4: Enrolment in sample intervention and comparison schools

Upazila	Average enrolment per school (End-term)							
	Boys	Girls	Students					
Ukhiya	204	222	426					
Kutubdia	111	142	253					
Ramu	146	190	336					

Number of students regularly (80 percent) attending USDA supported classrooms/schools

The end-term findings suggest that 89 percent of students in sampled intervention schools regularly (had a minimum of 80 percent attendance) attend schools as compared to 83 percent in the baseline. In case of comparison schools, 96 percent students regularly attend schools as compared to 92 percent during baseline. Reference to secondary literature suggests that the higher rates of attendance in Ramu as compared to Ukhiya and Kutubdia may be due to a host of reasons. According to a Rapid Education and Risk Analysis Report⁹³, a higher proportion of teachers in Ukhiya (81%) as compared to Ramu (45%) identified "students' access to school and attendance" as a major challenge. Transportation challenges including availability, cost, and time were identified as barriers to accessing school in Kutubdia due to its remote location and in Ukhiya due to the traffic jams attributed to the Rohingya influx. Additionally, in Ukhiya, students mentioned that they (especially students from ethnic minority groups) feared conflict between the Rohingya and Bangladeshis and this often kept them from coming to school. Keeping these contextual differences in mind, the increase in attendance of students, inspite of the challenges faced by individuals in Ukhiya and Kutubdia, is an achievement for the programme. Analysis at a disaggregated level suggests a relatively higher increase in regular attendance of girls (by 11.5 percentage points) as compared to baseline in case of intervention schools. In comparison schools, there has been an increase in the regular attendance of girls (by 1.4 percentage points). Therefore, while at an overall level, there is a higher rate of attendance amongst students in comparison schools, it is encouraging to note that the percentage increase of attendance amongst girls is higher in intervention schools. Discussions with parents aligned with these findings wherein it was found that parents encouraged their children, especially girls to regularly attend school. This positive change is an unintended impact of the programme and can be further leveraged by mainstreaming gender in future programmes to improve gender outcomes in intervention areas.

159. In Kutubdia, 92 percent of the students regularly attend schools as compared to 79 percent during baseline. This difference was found to be statistically significant ⁹⁴. However, no significant difference in case

 $^{^{93}} https://www.eccnetwork.net/sites/default/files/media/file/Rapid-Education-and-Risk-Analysis-Cox039s-Bazar-Final-Report.pdf$

 $^{^{94}}$ Significant difference (@5% level of significance) between baseline and end term values for student attendance in Kutubdia schools

of Ukhiya was observed. At the project level, 17,894 boys (against the target of 17,457) regularly attended schools. In case of girls, 23,134 (against the target of 19,689) regularly attend school. Evidently, the project has not only achieved its targets of promoting regular attendance but also exceeded it in case of both boys and girls. During discussions with SMC members, provision of biscuits, free bags, story books and stationery emerged as major enablers of regular attendance in the intervention schools. This was validated through discussions with parents who mentioned that more and more children were now motivated to attend school and did not need to be reminded, as a result of the interventions promoting quality education.

- 160. During discussions with the SMC members from intervention schools, they mentioned that the need for them to conduct home-visits (to encourage students to come to school) has reduced as the children themselves feel motivated to attend school regularly. They attributed this to the interventions conducted as part of the school feeding programme. This was validated during discussions with mothers who mentioned that previously the children didn't like attending school but now they don't even need to be reminded to go to school every day.
- 161. During discussions with parents, SMC members and teachers, the provision of biscuits, bags, lunchboxes and water bottles by WFP in intervention schools emerged as major drivers for increased student enrolment and attendance. Survey findings suggest that all the teachers in Ukhiya perceive that there will a drop in attendance if biscuit distribution is discontinued. In case of Kutubdia, 92 percent of teachers perceive the same (Error! Reference source not found.). The quantitative data along with the attribution made to the programme activities by stakeholders point towards the effectiveness of the programme in promoting and improving student enrolment and attendance.

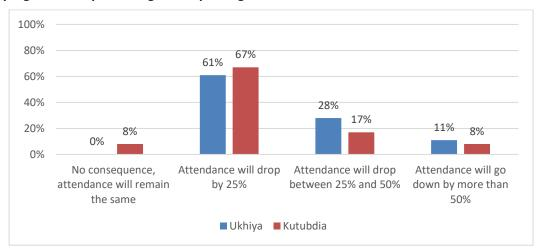


Figure 1: Perception of teachers on impact on students' attendance if provision of biscuits stopped Number of students receiving deworming medication(s)

162. All the sample intervention and comparison schools, reported administering deworming tablets in the month of October 2019. The deworming campaigns in April 2020 and October 2020 were cancelled by the government due to the COVID-19 pandemic. The data collected from the school records indicate that all the students in the sampled intervention schools have received deworming medication.

Average number of school days missed by each student due to illness (for each school and in aggregate)

163. There is no change in the average number of school days (2 days) missed by a student due to illness from the baseline in intervention and comparison schools. Amongst absentees, no change in the proportion of students (parents on behalf of students in the case of ETE) citing illness as the reason for absenteeism was observed in the intervention and comparison schools in the end-term as compared to baseline.

Promote Improved Nutrition and Improved Health

- 164. WFP has promoted nutrition in schools by supporting establishment of vegetable gardens in schools, facilitating training of Little Agriculturalists, and sensitising students and teachers about improved nutrition through Healthy Meal Preparation Days.
- 165. Analysis of primary data suggests that 67 percent of the schools in Ukhiya and 58 percent in Kutubdia have vegetable gardens. In Ramu, only 10 percent of the sampled schools reported having vegetable gardens. Such a difference highlights the role of the programme acting as a catalyst in supporting GoB to establish vegetable gardens. There were no new vegetable gardens established⁹⁵ during the period April to September 2020, as schools were closed. Discussions with UEOs in both Kutubdia and Ukhiya also indicated towards collective inability to maintain the school gardens due to closure of schools.
- 166. The analysis further indicates that 61 percent schools of the sampled schools in Ukhiya and 67 percent schools in Kutubdia have Little Agriculturists. While the findings from the mid-term evaluation indicated all Little Agriculturists in sampled schools had received training from WFP, the findings from the end-term evaluation suggests that 2 out of 3 Little Agriculturists in Ukhiya and 1 out of 2 in Kutubdia received training from WFP. Discussion with WFP representatives indicated that this was due to the postponement of various trainings on account of COVID-19 and the subsequent closure of schools.

Number of individuals trained in child health and nutrition as a result of USDA assistance

167. The findings of the survey highlight that 7 head teachers and 39 teachers were trained in child health and nutrition as a result of USDA assistance. Similarly, 33 parents reported receiving training/sensitisation on child health and nutrition from WFP. Therefore, 79 individuals (including head teachers, teachers and parents) from the sampled intervention schools have been trained in child health and nutrition in the last year of the programme as a result of USDA assistance.

Number of individuals who demonstrate use of new child health and nutrition practices as a result of USDA assistance

- 168. The findings of the end-term evaluation suggests that all the head teachers and teachers trained through USDA assistance, self-reported demonstration of child health and nutrition practices.
- 169. The status of demonstration of child health and nutrition practices by parents were assessed using two parameters: handwashing at critical times⁹⁶ and dietary diversity. Out of the parents who were trained by WFP in child health and nutrition, 19 parents (58 percent of the parents trained) demonstrated handwashing practices at critical times⁹⁷ (Refer table 3 below). Therefore, out of the 79 individuals trained in the sampled intervention schools on child health and nutrition practices, 65 individuals demonstrate handwashing practices at critical times.

⁹⁵ Semi Annual Report April to September 2020

⁹⁶ The numbers reported here are for those who practice handwashing on 4 or more out of 6 critical times

⁹⁷ The numbers reported here are for those who practice handwashing on 4 or more out of 6 critical times

Table 5: Parents trained by WFP who are aware and demonstrate handwashing practices at critical times

		Ukhiya	Kutubdia	Total Treatment
Awareness of handwashing by parents (during critical times)	Less than 4 times reported	10	5	15
(aaring critical times)	4 to 6 times reported	13	5	18
	Total	23	10	33
Demonstration of handwashing by parents (who practice handwashing	Less than 4 times reported	9	5	14
on 3 or more out of 6 critical times)	4 to 6 times reported	14	5	19
	Total	23	10	33

- 170. The end-term values with regard to the mean dietary diversity score (DDS)⁹⁸, for children in sample intervention schools was found to be 4.85 (compared to 4.2 in baseline), based on data reported by parents⁹⁹. No significant difference was observed. Given that students could not be interviewed during the end-term, sex disaggregated data cannot be presented. Similarly, with regard to the mean dietary diversity score (DDS)¹⁰⁰, for children in sample comparison schools (reported by parents), the end-term value is 5.04 (compared to 4.2 in baseline). It is interesting to note that there was no significant difference¹⁰¹ between the scores of boys and girls in intervention and comparison schools during the MTE.
- 171. The mean DDS during the end-term evaluation witnessed a decrease from the mid-term in both sample intervention (4.96 to 4.85) and comparison (5.49 to 5.04) schools. This decrease may be attributed to the ongoing COVID-19 pandemic wherein affordability and availability of diverse nutrition-rich food has been a major challenge, as reported by parents. However, it is interesting to note that the reduction in the mean dietary diversity score is lesser in the schools in Ukhiya and Kutubdia as compared to Ramu. This could be attributed to WFP's continued messaging on promotion of health, hygiene and nutrition practices during the pandemic through partnerships with organizations such as Sesame Workshop Bangladesh. **Such initiatives towards constant reinforcement and promotion of health, hygiene and nutrition practices may have motivated the parents and students in intervention areas to prioritise a diverse and nutrition rich diet, despite challenges posed by the COVID-19 pandemic.**
- 172. Findings at a disaggregated level suggest that despite multiple external challenges with regard to increase in food prices due to the Rohingya refugee influx and unavailability of diverse food items in the context of COVID-19, there was a significant¹⁰² increase in the dietary diversity score in Ukhiya from midterm (3.4) to end-term (4.9). However, this was not the case in Kutubdia. One of the reasons for this maybe the additional disadvantage of remoteness of location and inadequate local production of diverse food items, owing to the salinity of water in the region.
- 173. The reasons for higher DDS from the baseline in the intervention area can be understood based on the discussions with parents, wherein it was mentioned that children talk about the nutritional qualities of food and demand food based on its nutritional qualities. Parents also mentioned that learnings from

⁹⁸ Feed the Future Guidance (2014) suggests grouping food items into 10 food groups. However, based on discussions with WFP, classification of food was done across 7 categories. Therefore, the scale of food options is that of 7 in this case. ⁹⁹ The source of data on this indicator for baseline and mid-term were children and parents. However, in the end-term, this data was only collected by parents. (Refer section 1.4)

¹⁰⁰ Feed the Future Guidance (2014) suggests grouping food items into 10 food groups. However, based on discussions with WFP, classification of food was done across 7 categories. Therefore, the scale of food options is that of 7 in this case.

¹⁰¹ Non-significant difference at 95% confidence interval (2-tailed) between female and male values of DDS

¹⁰² Significant difference at 95% confidence interval (2-tailed) between mid-term and end-term values of DDS in sampled schools of Ukhiya

demonstrations during events such as the Healthy Meal Preparation Day, has encouraged them to cook nutritious meals for their children at home.

Number of educational facilities (i.e. water systems and latrines) rehabilitated/constructed as a result of USDA assistance

- 174. All the sample schools have received book racks for classroom libraries, almirahs, school bags, water bottles and tiffin boxes through USDA assistance.
- 175. 8 schools (7 in Ukhiya and 1 in Kutubdia) from the sample intervention schools reported receiving support from WFP for rehabilitation/construction of toilets and storage facilities. 11 schools (5 in Ukhiya and 6 in Kutubdia) from the sample intervention schools reported receiving support from WFP for rehabilitation/construction of library, playground and classroom.
- 176. 4 intervention schools from the sample intervention schools reported receiving support from WFP for drinking water facilities and 8 schools reported receiving support from WFP for water supply in toilets. None of the sampled intervention schools reported receiving support from WFP for water supply in the school garden.

Number of schools using an improved water source Number of schools with improved sanitation facilities

- 177. Based on the assessment of requirements articulated by schools, WFP provided equipment (pumps and motors) to improve the water systems in schools. 29 percent (5 schools) of the sample intervention schools reported receiving support through USDA assistance for rehabilitation or construction of any water system. Availability of improved water sources¹⁰³ was reported in all the sample intervention and comparison schools as compared to 80 percent schools (for both intervention and comparison schools) in the baseline. Tube well was reported to be the primary source of drinking water for both intervention (90%) and comparison (95%) schools.
- 178. Number of schools with improved sanitation facilities have been determined on the following three parameters: functionality of toilets, whether it is locked or not, and availability of water. 97 percent of the intervention schools (29 schools) reported having functional toilets as compared to 11 schools during baseline. Availability of separate functional toilets for boys and girls was observed in 86 percent of the sample intervention schools as compared to 50 percent reported during the MTE. Of the total number of functional toilets in intervention schools, 7 percent (7 toilets) were locked. This is a stark improvement from the mid-term, wherein 28 percent of the functional toilets remained locked. Furthermore, all toilets were reported to have water facilities. In the comparison schools, 9 percent (7 toilets) of the functional toilets were observed to be locked. Here too, a reduction in the number of locked toilets can be seen (27% during the MTE). Availability of water facility in all the functional toilets in the comparison schools was reported. Availability of separate functional toilets for boys and girls was observed in 85 percent of the sample comparison schools (compared to 75% during the MTE).

Percent of students who can identify at least three key health and hygiene practices

179. Data for this indicator was not collected as students were not interviewed for the end-term evaluation. The mid-term values is being considered as end-term values. As per the MTE, 39 percent of the students in both the sample intervention schools and comparison schools identified three or more health and hygiene practices. A comparison with baseline values indicated higher levels of awareness among students about health and hygiene practices in the sample intervention schools (baseline-25%) as compared to comparison schools (baseline-35%), however the difference was not statistically significant. Analysis at a disaggregated level indicated a significant¹⁰⁴ difference in awareness among students about health and

 ¹⁰³ Improved water sources as per WHO: https://www.who.int/water_sanitation_health/monitoring/water.pdf
 104 Significant difference at 95% confidence interval (2-tailed) between Ukhiya and Kutubdia's mid-term values for awareness among students about health and hygiene practices

hygiene practices in Ukhiya (46%) as compared to Kutubdia (29%). Similarly, a statistically significant difference from baseline to midline in the awareness about health and hygiene practices among boys (40% from 16%) and girls (39% from 13%) was observed.

180. Further, two out of three students in the sample intervention and comparison schools identified handwashing as a key health and hygiene practice during the MTE. During discussions with parents and SMC members (during both MTE and end-term) increased adoption of handwashing practices (before meals and after use of toilet) by their children was indicated. Given the extensive messaging and awareness drives conducted by GoB and other development partners and through popular media during COVID-19, the evaluation team believes that there may have been a further increase in the adoption of health and hygiene practices.

Number of 'Little Doctor' students supported by WFP

- 181. The Little Doctors programme has been implemented by GoB across all intervention and comparison schools. WFP contributed to this GoB programme through (a) training/orientation of Little Doctors on health, hygiene and sanitation practices and (b) aprons for easy recognition of little doctors. These aprons were worn by the students during health check-ups and deworming days.
- 182. Across all the sample schools, a total of 430 Little Doctors (256 in Ukhiya, 174 in Kutubdia) and 99 Little Doctors in Ramu were reported as identified. A comparison with the MTE findings shows that while in intervention schools, the number of little doctors identified remained the same, in the comparison schools of Ramu, there was a reduction by 48 percent (189 little doctors identified during the MTE). On an average, there were 14 Little Doctors per intervention school and 5 Little Doctors per comparison school. Little Doctors in all intervention schools except one had received training from WFP but Little Doctors from only 9 comparison schools (45 percent) received training from the government or any other source.
- 183. During discussions, parents in intervention schools cited instances where, inspired by Little Doctors in school, students started playing the "Little Doctor game" at home. One parent mentioned how his daughter pretended to check her friends and cousins' fever and taught them steps to maintain cleanliness. Examples of such role plays indicate how the Little Doctor programme has positively influenced the students and has been effective in promoting improved nutrition and health practices.

Number of individuals trained in safe food preparation, commodity management and storage as a result of USDA assistance

184. WFP has provided trainings to head teachers, teachers and storekeepers on safe storage practices in all intervention schools. 38 individuals (20 storekeepers, 6 head teachers and 12 teachers) from the sample intervention schools reported receiving training on safe storage practices through USDA assistance. In concurrence with the MTE findings, a higher proportion of male teachers and storekeepers (55%) as compared to female teachers and storekeepers reported to have received training on safe storage practices.

Number of individuals who demonstrate use of new safe food preparation and storage practices as a result of USDA assistance

185. 66 percent of the trained head teachers and teachers demonstrated the use of safe storage practices. In the case of storekeepers, observations to determine demonstration of safe storage practices could not be conducted during the end-term¹⁰⁵ and therefore midterm values were used.

Percent of storekeepers who can identify at least three safe storage practices

186. 17 out of the 20 (85%) trained storekeepers in Ukhiya and Kutubdia were able to identify at least three safe storage practices in the end term as compared to 100 percent in the mid-term and 97 percent in the baseline. This decrease in percentage from mid-term to end-term may be attributed to the closure of

¹⁰⁵ Methodological limitations (Refer section 1.4)

schools from March 2020 due to which no refresher trainings on safe food handling and storage were conducted for school teachers and government officials.

Number of daily school meals (breakfast, snack, lunch) provided to school-age children as a result of USDA assistance

Number of school-age children receiving daily school meals (packet of fortified biscuits as snacks) as a result of USDA assistance

187. As per the semi-annual report of WFP (April 2020 to September 2020), 4,438,900 biscuits have been distributed across 146 schools in the intervention area. Primary study reveals that on average, 4453 students in the sample schools of Ukhiya and 2386 students in those of Kutubdia have received biscuits during the period September 2019 to February 2020. Average biscuit distribution days in a month have been 21 days during these months in the sample intervention schools.

Number of teachers, parents and school management committee members attended the community mobilization workshops

- 188. Given that planned activities like community mobilization workshops for parents had to be postponed due to closure of schools since mid-March 2020, the data presented below captures the number of teachers, parents and SMC members who attended these workshops pre-COVID-19.
- 189. 94 percent of the parents in sample intervention schools reported being aware of the Read-Play festival. 49 percent of those (aware), reported attending the festival. In most of the sample intervention schools, this Read-Play festival was merged with the Annual Day of the school where along with cultural events, some poetry/recitation competitions were held. The higher awareness about the festival amongst parents is possibly because of the festival being clubbed with the Annual day which is well-known to them.
- 190. Discussions with parents and SMC members revealed that the Read Play festival was an event that students looked forward to and thoroughly enjoyed. SMC members mentioned that receiving prizes for fluent reading was one of the main reasons that the students issued books from the classroom library corners. According to parents, this festival was a major motivator for students to improve their reading skills. Participation in this event also boosted their confidence in reading and speaking Bangla.

As part of their efforts towards community engagement and awareness raising, RtR also celebrated the Mother Language Day 2020 in primary schools and madrasas in Ukhiya and Kutubdia. The event was marked by rallies, art competitions, poem/rhyme recitation as well as prize distribution for students. According to the UEO of Kutubdia, initiatives such as these can enhance the reading skills of students and encourage them to read more.

191. WFP through its implementing partners supported the conduction of Grade I reception of students or "nobinboron". During this event, the newly enrolled children along with their parents are given flowers and tiaras (ribbons) as a welcoming gesture. Cultural programmes like singing, dancing or recitation are also conducted. SMC members too, participate in this event. They talk about the importance of education and request parents to send their children to school every day. None of the comparison schools reported conducting a similar event. 57 percent of parents from the intervention schools reported being aware about Grade I reception day. 63 percent of those (aware) reported attending the same.

192. Foundational Results

193. WFP provided technical assistance to MoPME in developing the "National School Meal Policy 2019". The support included (i) coordinating with various ministries and development partners at various stages of development of NSMP; (ii) facilitating inter-ministerial joint exposure visits both in-country and abroad for sensitisation of representatives of different ministries on the relevance of the school feeding programme; (iii) advocating with various ministries for undertaking interventions to support school feeding and finalising

NSMP; (iv) providing technical inputs for setting up minimum nutritional requirement¹⁰⁶ for school meals. Additionally, WFP through a partnership with Campaign for Popular Education (CAMPE) facilitated an intervention targeting stakeholders from the government and civil society to enhance their understanding on nutrition-sensitive interventions. During discussions, representatives from MoPME recognised contribution of technical assistance provided under SFP in preparation of nutrition sensitive NSMP. They further confirmed that the technical assistance, enhanced their understanding on implementing nutrition sensitive interventions, encouraged them to initiate a discourse on provisioning of school meals and helped them to mainstream activities that can promote nutrition, health and hygiene practices within the existing educational framework.

- 194. The NSMP was approved at the Cabinet Meeting chaired by the Honourable Prime Minister of Bangladesh in August 2019. Through this policy, the GoB has committed to achieve universal coverage of school meals programme in all the pre-primary and primary schools in the country (around 15 million children) by 2023. Towards supporting implementation of NSMP, GoB has committed USD 2.34 billion for the period 2021-2026.
- 195. With an objective of ensuring adequate capacity to design and implement interventions under NSMP, MoPME with technical support from WFP, organized a national workshop on the "Systems Approach for Better Education Results (SABER) School Feeding" at Dhaka. The workshop was presided over by the Secretary, MoPME and witnessed participation of around 100 high level officials from different ministries, government technical agencies, DPE, UN agencies and NGO officials including SUN Business Network. The workshop facilitated mapping of existing capacities of MoPME and other ministries and identification of capacity gaps on aspects including (i) creation of an enabling policy and regulatory framework;) ii) preparation of operational plan for implementation, monitoring of programme and ensuring multistakeholder collaboration; (iii) sustainable financing; (iv) institutional arrangement, and (v) engagement with the communities and non-state actors in planning, implementation and monitoring, ownership of programme. Specific interventions required to address the capacity gaps were also identified. The workshop also witnessed strong enthusiasm and commitment of GoB and its partners to implement NSMP.
- 196. WFP also supported MoPME and DPE in operationalizing an online database for school meals in Government assisted 94 Upazilas; and piloting of an e-cash transfer for school meals. Further, it assisted DPE in preparation of guidelines for NGO selection (for implementation of NSMP) and their performance assessment.
- 197. Additionally, WFP in collaboration with MoPME and Bangladesh Institute of Research and Training on Applied Nutrition (BIRTAN) conducted two batches of the training of trainers (ToTs) for Cooks on Safe Food Preparation Practices and Basic Nutrition at central level. As part of the support, training manuals and hand outs were also prepared. Besides, with partnership with BIRTAN, WFP facilitated training for the cooks at field level.
- 198. WFP in collaboration with the Department of Public Health Engineering (DPHE) and Directorate of Primary Education (DPE) also contributed to the preparation of technical specification of Kitchen Construction cum Storage unit to ensure cooking and supply of nutritious meals under NSMP.
- 199. During COVID-19, WFP worked with NGO partners to re-align their activities so as to meet the emerging needs of students and communities. Biscuit distribution to students' homes is one such example. Towards enabling this, WFP developed the standard operating procedures for the GoB to deliver biscuits to students' homes. Nearly 3 million students received biscuits at their homes in multiple rounds of distribution.
- 200. Considering the findings above, it can be inferred that the technical assistance provided by the WFP through USDA assistance, has been effective in improving the policy and regulatory framework. Further, the capacity building support has facilitated MoPME in identification of capacity gaps, preparation and implementation of capacity building to independently undertake

¹⁰⁶ A minimum 30 % of the daily energy requirements of pre- primary and primary school children should be provided through school meals. A minimum 50 % of the recommended micronutrient requirements should be covered by the school meal for half a day school

implementation of NSMP. It is worth mentioning that the evaluation has not come across any unintended effects of the intervention on human rights and gender equality.

3.3. EFFICIENCY

Evaluation Question 6: What was the efficiency of the programme, in terms of transfer cost, cost per beneficiary, logistics, and timeliness of delivery?

Evaluation Question 7: How efficient are the operation and approach in terms of capacity building of government towards eventual handover?

Biscuit Distribution

- 201. Through the biscuit distribution activities, WFP was able to cover all the target schools. Demand forecasting for biscuits was done on the basis of the total enrolled children in a school in different grades and grade-wise sum of attendance of children. Schools submitted a Monthly Utilization Report (MUR) of the receipt and utilization of the biscuits for the reporting month. This provided a basis to the implementing partners for forecasting the demand of biscuits for the next month. The consolidated demand of all the schools under the two upazilas were submitted to WFP for supply of stocks to the school.
- 202. All sampled schools in Ukhiya and Kutubdia reported that the biscuit distribution to students (till before closure of schools) was done on a daily basis. During discussions, storekeepers indicated that in case of their absence, the responsibility of biscuit distribution was taken up by the teachers and the headmaster of the school, thereby ensuring regular distribution. The discussions with parents also confirmed that the students received biscuits six days a week.
- 203. The findings of the ETE indicates that all the sampled schools in Ukhiya reported receiving stock of biscuits on a monthly basis. 10 (out of 12 schools) in Kutubdia reported receiving biscuits on a monthly basis from the implementing partner, during the period September 2019- January 2020. One school reported receiving new stock once in fifteen days. Only one school reported replenishment of stock, once in two months.
- 204. 10 schools (out of 18 sampled schools) in Ukhiya reported delivery of stock before any request for replenishment. 7 schools reported replenishment of stock within a week of requisition. In case of Kutubdia, one in two schools reported replenishment of stock before any requisition. 6 schools reported replenishment within a week. Only one school in Ukhiya and Kutubdia reported replenishment in fifteen days.
- 205. With regard to stock out, all except one school each in Ukhiya and Kutubdia confirmed that there were no instances of stock out during the grant period. The store keepers from schools who experienced a waiting period of one week or fifteen days reported maintaining a buffer stock considering the time taken for replenishment. In case of two schools who reported one instance of stock out, the situation was managed by the implementation partners by replenishing the stock from the buffer stock of neighbouring schools. Based on the findings of the primary survey, that reflect (i) only one instance of stock out and; (ii) regular distribution of biscuits to students, it can be inferred that the process of inventory planning, demand forecasting and biscuit distribution is efficient.

Monitoring and reporting system

206. The efficiency of the programme can also be determined by (i) the use of an online database/MIS by MoPME for timely reporting of data and its utilisation for planning and timely decision making; (ii) timely reporting of progress on programme implementation by the implementing partners and utilisation of data by WFP. WFP supported DPE in the development and implementation of an online database for reporting and monitoring activities such as commodity management, enrolment, attendance and biscuit distribution. MoPME manages the SFP at the central level and is supported by a PMU which facilitates and establishes systems and processes for monitoring and regular feedback. The data entry in the MIS is done at the Upazila Education Office.

- 207. Discussions with the representative MoPME and education officers at the district and upazila level indicates that there is regular reporting of data from upazilas. Data is collected by the implementation partner staff at the school level (Monthly Utilisation Reports). This data is consolidated at the upazila level and shared with WFP for analysis and preparation of quarterly reports. The quarterly reports are shared with GoB. These reports are the discussed during review meetings for feedback, resource planning and decision making.
- 208. With regard to reporting of progress on interventions by the implementing partners to WFP, the discussions with the implementing partner and representatives of WFP indicates that the reporting is done on regular and timely basis. The data is also utilised by WFP for review of implementation and disbursement of funds to partners. No delay in disbursement of funds was reported by the implementing partners.
- 209. On aspects related to literacy, discussions with representatives, RtR highlights adoption of global practices for regular monitoring of classroom library interventions (particularly book transactions in classroom libraries and tracking reading abilities of students).
- 210. Reference to the CSP Activity Plan & Reporting Tool¹⁰⁷ highlights that all the capacity building activities (including those related to operationalization of MIS at national and Upazila level) with the relevant officials at GoB were conducted as per the plan. It can therefore be inferred, that regular reporting and monitoring of data has ensured timely completion of activities thereby reflecting efficiency of processes.

Efficiency of implementing partners

- 211. The implementation partners' outreach and connectedness with the community and proactiveness plays an important role in ensuring the efficiency of processes. During the discussions with Upazila Education Officers (UEOs), in Ukhiya and Kutubdia, the support received from the Muslim Aid and YPSA in the first two years and from RIC in the final year of implementation was well acknowledged. It also emerged during discussions that implementing partners were perceived to be proactive, supportive and well connected with the community. Discussions with the UEO in Ukhiya revealed that the department was always consulted and informed about the activities undertaken by the implementing partner. The UEO also admitted that both Muslim Aid and RIC shared a good rapport with the school administration. The UEO further mentioned that, this level of transparency and trust is key to ensure successful and well-accepted implementation of the interventions.
- 212. As a response to closure of schools during COVID-19, WFP supported MoPME in distributing biscuits to children at home. The guidelines for home distribution of biscuits at home prescribed delivery of at least 25 packets of biscuits per child in a month. Towards ensuring that each child receives biscuits at home, the implementing partner and other NGOs collected enrolment lists from the schools and identified the location/house of each child. Further, the biscuit distribution at home required implementing partners and NGOs to adhere to all safety guidelines prescribed during COVID-19. The remote monitoring ¹⁰⁸ of 524 households undertaken by WFP in June 2020, highlights that 46 percent of the households received biscuits regularly. Further, physical handover of biscuits in 65 percent of the households was done in the presence of teachers and other school staff members and in adherence with the safety protocols prescribed during COVID-19. Evidently, the timely response to the programme needs, measures taken to ensure smooth implementation during and pre COVID-19 and proactive engagement with the government, school administration and the community reflects the efficiency in processes followed by the implementing partners.

3.4. IMPACT

Evaluation Question 8: How did the project contribute to observed impacts? Have there been any unintended outcomes, either positive or negative? What internal and external factors affected the project's ability to deliver impact? Have the outcomes been specifically affected by COVID-19? What are the spill-over

 $^{^{107}}$ Activity Plan and Report 2019 and 2020

¹⁰⁸ School Feeding Programme In Poverty Prone Areas – home delivery of biscuits, Summary Monitoring Report – June 2020, World Food Programme

effects of the project? Are local communities (PTA, farmers groups, etc.) fully involved in and contributing toward school feeding?

- 213. As mentioned in the section on effectiveness earlier, the COVID-19 crisis significantly influenced the implementation of planned activities of the SFP. Further, information on certain indicators has not been captured as no discussions were held with the direct beneficiaries (i.e. students)¹⁰⁹. Due to this, it is advised that the impact/change reported in this section be understood keeping the limitations of the COVID-19 pandemic in mind.
- 214. The evaluation, does however highlight an increase in enrolment and attendance, understanding among the community on the benefits of education and improvement in fluency and comprehension among students. Further, findings also suggest that there has been an increase in the overall knowledge about good nutrition and health as well as hygiene and sanitation practices. These positive changes together constitute the impact of the program.

Improved Literacy of School-Age Children

- 215. Findings in the effectiveness section highlight improvement in enrolment as well as attendance in the intervention schools as compared to baseline, enabling the project to exceed its targets (for both boys and girls). Discussions with SMC members and parents also indicated that, owing to the provision of biscuits and free bags in schools, students themselves feel motivated to go to school. Parents also mentioned multiple benefits of education and expressed the need to educate their children (especially girls). Further, both SMC members as well as parents in Ukhiya and Kutubdia believe that owing to biscuit distribution, the attention span of students has also improved as they no longer stay distracted and hungry in class. Therefore, the programme has created an impact on the attendance of students, especially for girls. The programmes interventions have also contributed to the overall improved learning abilities amongst students owing to increased attendance and distribution of biscuits and other provisions. The programme exceeding its targets in terms of attendance further establishes its impact.
- 216. In addition to enrolment and attendance, reading skills of students have also improved. This was validated through discussions with parents and SMCs. Through initiatives such as the classroom libraries, Read Play festival, Mother Language day and SRM period, WFP and its implementation partners have been able to encourage a habit of reading among primary school students even at home and despite the closure of schools. Additionally, during discussions with parents, they mentioned that due to the exposure to story books, their children are now able to write stories of their own. Therefore, apart from reading, students have also been encouraged to engage in creative writing, thus contributing to the overall objective of improving literacy amongst school aged children.
- 217. There has also been a significant change with regard to prioritisation of education amongst parents and SMC members. Discussions reveal that one of the most discussed topics during the SMC and PTA meetings is the quality of education provided by the schools. SMC members also mentioned conducting home visits to follow up on the educational progress of the children in their area. Especially in the context of COVID-19, the pro-activeness and support to implementing partners demonstrated by parents as well as SMC members to ensure continuation of education during the pandemic is evidence that education has emerged as a priority for the community. This increased ownership to ensure quality education showcases the impact as well as sustainability of the programme with regard to its literacy goals.
- 218. Considering that there is a growing realization on the importance of education and increasing demand for quality of education, it can be inferred that the project has had an impact with regard to improving literacy of school age children.

Increased Use of Health and Dietary Practices

As highlighted in the effectiveness section, there is an increase in the adoption of health and hygiene practices in the sample intervention schools. There has been a noteworthy improvement in the

¹⁰⁹ Methodological limitations (refer Section 1.4)

number of functional and usable toilets, number of separate toilets for boys and girls, demonstration of handwashing practices amongst parents and so on.

- 220. In addition to this, WFP's support to the Little Doctor programme in intervention schools has also promoted the adoption of good health and hygiene practices. Apart from some instances mentioned by parents where students are now playing the Little Doctor game at home, parents have also mentioned an increased aspiration among students to become doctors in the future. This has resulted in an unintended outcome where more and more students feel motivated to study hard in school in order to achieve their aspirations, thus contributing to the literacy goals of the project as well. As was the case in the MTE, discussions during data collection for the end-term evaluation also indicated that the aforementioned aspiration of students to become doctors can be attributed to the Little Doctor Apron/Uniform provided by WFP.
- 221. With regard to nutrition, there is an increase in the DDS in sample intervention schools, from the baseline to the end-term. Increased awareness about nutrition through initiatives under SFP, resulting in increased demand from students for nutritious food and efforts from parents to fulfil the demand is one of the important factors for the increase in DDS. It is worth noting that the lesser decrease in DDS in Ukhiya (from mid-term to end-term), despite the challenges caused due to COVID-19 is evidence for the impact created by the project over the grant period wherein the community was able to prioritise a diverse nutrition-rich diet, despite a rise in prices due to COVID-19 and the Rohingya refugee crisis.
- 222. Therefore, regardless of the challenges posed by the COVID-19 pandemic, the project has been successful in improving awareness about nutrition, health and hygiene.
- 223. Considering an increased awareness amongst and adoption of health and dietary practices by the parents and their children, it can be inferred that the project has made an impact towards increasing the use of health and dietary practices.

3.5. SUSTAINABILITY

Evaluation Question 9: Is the programme sustainable in the following areas: strategy for sustainability; sound policy alignment; stable funding and budgeting; quality programme design; institutional arrangements; local production and sourcing; partnership and coordination; community participation and ownership?

Evaluation Question 10: What progress has the government made toward developing and implementing a nationally owned school feeding programme?

Evaluation Question 11: Are local communities fully involved in and contributing toward school feeding and education activities?

- 224. The approval of the National School Meal Policy by GoB, allocation of USD \$19.5 million and implementation of the programme in 16 upazilas (stage I) provides evidence of the government's commitment and willingness to take ownership of the programme. The GoB has also made a commitment to achieve universal coverage of school meals programme in all the pre-primary and primary schools in the country (around 15 million children) by 2023. The nutrition sensitive nature of the approved National School Meal Policy (NSMP) 2019 lays testimony to GoB's perceived importance of nutrition and the commitment to mainstream it into government programmes even post withdrawal of technical assistance by WFP. The "Primary School Meal Project (PSMP)" envisions to cover all government primary schoolchildren in all 513 upazilas and municipalities with a government budget of approximately USD 2.34 billion for 2021-2026. Going ahead, a MoU will be signed between WFP and the appropriate government authority to provide technical assistance for the effective implementation of the PSMP project.
- 225. The GOB's commitment of 4 million USD to WFP is itself an indication that the GoB recognises and values the criticality of this project. The anticipated approval of the PSMP (in April 2021) further validates this commitment.
- 226. Further, WFP is working with the National Curriculum and Textbook Board (NCTB), the national body that develops all student and teacher curricula material, to ensure that health and nutrition information is mainstreamed into grade-level science curricula in pre-primary grades through grade 5. This

is further evidence for GoB recognizing the need for prioritizing and mainstreaming nutrition, ensuring sustainability of the SFP interventions and its associated learnings in the national level programmes.

- 227. WFP's support to build capacities of the GoB to independently take over the implementation of the project has been well recognised during discussions with GoB officials. WFP held trainings of trainers for Cooks on Safe Food Preparation Practices and Basic Nutrition in collaboration with BIRTAN and MoPME and also supported the development of training manuals and handouts. In addition to this, WFP also organized a SABER workshop involving various senior officials of the government. The findings of the SABER workshop indicate that WFP has been able to comprehensively address the training needs of the GoB, in order to ensure independent implementation of the PSMP by GoB in the future.
- 228. WFP's support to MoPME and DPE in operationalizing an online database for school meals in 94 upazilas has also enabled the GoB officials to independently plan their requisitioning, forecasting, budgeting and expenditure through this data base. The adoption and subsequent utilization of the online database for planning by GoB showcases the sustainability of this mechanism, aimed at an evidence based planning and an efficient takeover of the programme at the national level.
- 229. The facilitation of inter-ministerial exposure visits by WFP for sensitising ministerial representatives on the relevance of the SFP has established interests of various ministries in mainstreaming nutrition into their activities. This has enabled inter-ministerial coordination to achieve the objectives of NSMP, post withdrawal of support from WFP, thus making a strong case for sustainability.
- 230. Discussions with representatives of MoPME and DPE indicated a need for further support from WFP to ensure independent procurement of biscuits and other essentials for implementation of the PSMP by the PMU. Additionally, during discussion with a representative of BIRTAN, a need for evidence generation and research initiatives was articulated, especially on nutrition retention, cooking systems and post-harvest management. Support on these aspects would further strengthen GoB's capacity to successfully carry out the implementation of PSMP.
- 231. The COVID-19 pandemic adversely affected the capacity building efforts made by WFP. However, strengthened capacities of the GoB over three years ensured that this setback did not significantly affect the achievement of results. In fact, a reach of 3 million children through door to door biscuit distribution achieved by the GoB independently, even in the context of COVID-19, demonstrates GoB's capacity and commitment to sustain and adopt the SFP, post withdrawal of WFP support.
- 232. WFP has worked in collaboration with the Cabinet Division, Economic Relations Division (ERD), Ministry of Primary and Mass Education (MoPME) to ensure the SFP's inclusion in government plans; as a result of which the school feeding programme has been mentioned in the 8th 5 Year Plan of the Government of Bangladesh. This is an important development to set the base for the approval of the new Development Project Proforma (DPP) for 2021-2026. WFP has been providing continuous support to GoB for the preparation and finalization and approval of the DPP- the primary school meal project (PSMP). However, a potential threat to the sustainability of the school meal programme in the next phase is a COVID-19 pandemic induced delay in the approval of the new DPP (depending upon the clearance from planning commission).
- 233. The inadequate number of teachers in schools continues to remain a challenge in ensuring the programme's achievement of its literacy goals and its sustainability. WFP, along with its literacy partner RtR, has tried to accommodate all teachers in all trainings and ensure that appropriate instruction is provided in classrooms through ongoing coaching and mentoring support to teachers. However, despite all efforts to build the capacities of teachers, without addressing the institutional gap of shortage of teachers at the overall country level, the sustainability of literacy initiatives of the SFP to ensure quality of education cannot be guaranteed.
- 234. The findings of the end-term evaluation suggest that the capacities of School Management Committees have been built towards ensuring community's involvement in school feeding and education activities. SMC members in intervention schools clearly stated that they engage in expressing their concerns to and liaising with the upazila education officer, WFP as well as RtR and extending support for the storage and distribution of biscuits provided by WFP. SMC members also mentioned that whenever a member receives training from WFP, he/she ensures that the knowledge is also passed on to other members, thus

ensuring peer learning. Such demonstration of ownership by SMC members, which has also percolated within the community is expected to ensure sustainability of the interventions and its results.

235. Interestingly, during the COVID-19 crisis, community engagement in the SFP activities witnessed a significant boost. Discussions with SMC members and parents highlighted various instances where they took initiatives to ensure smooth door-to-door distribution of biscuits and continuation of education for all students, while the schools remained closed. SMC members also cited instances where they conducted home visits to follow up on students' education at home and promote the importance of continuing their child's education amongst parents. During discussions, parents also reported assisting the school teachers in biscuit distribution and taking measures to ensure continuation of their child's education during the pandemic. These findings indicate towards a prioritization of quality nutrition and education amongst community members. Increased ownership of SFP activities amongst community members, as highlighted above, showcases the readiness of the community to carry out SFP activities with support from GoB. However, to sustain this momentum, there is a need for a community engagement strategy within PSMP to create and strengthen engagement and ownership for smooth implementation of the planned activities.

3.6. IMPACT OF COVID-19 ON THE PROGRAMME

- 236. The COVID-19 pandemic posed numerous challenges that affected the implementation of the SFP. The end-term evaluation examines WFP's adaptation of its implementation strategy to deliver the SFP in the context of COVID-19, assess the changes made based on emerging needs and the results achieved through them.
- 237. Based on the monitoring reports and discussions with representatives, WFP at the national and Cox's Bazar level, as well as the implementing partner (RIC), it was found that this period, sought with uncertainties, was met with re-alignment in the programme's activities, to ensure that the needs of the students and communities were met. The programme also attempted to address the changing needs of beneficiaries that emerged as a result of the pandemic, while carrying out its regular activities. Wherever feasible, a shift to remote modalities and direct support to students' homes to deliver the programme activities was made. WFP along with GoB and implementing partners, collectively worked towards minimizing disruption to students' learning and nutrition. Some of the new mechanisms created and adaptations made to address the challenges associated with COVID-19 have been mentioned below.
- 238. WFP, with support from MoPME and DPE, developed the standard operating procedures and guidelines for the distribution of biscuits to students' homes (home delivery of biscuits-HDB) to address school feeding needs in light of school closures related to COVID-19. Prior to distribution, WFP held online meetings with partner staff to orient them on the new distribution guidelines and provided necessary resource materials to them. Through this, nearly 2.8 million students received biscuits at their homes through multiple rounds of distribution. This ensured that all students continued receiving important micronutrients even during such a crisis. WFP conducted remote monitoring during and after distribution to ensure smooth functioning and continuity of this intervention.
- 239. To further the literacy activities, WFP participated in two webinars on COVID-19 and education. The first, with UNICEF, the World Bank and Teach for Bangladesh, focused the overall impact on learning. The second, with the MoPME Senior Secretary, Room to Read, and other international experts, focused on social emotional learning and literacy. Additionally, Room to Read re-designed existing materials to create "book cards", full color, double-sided cards with stories and questions for students to ensure continuity of efforts to improve reading fluency and comprehension. 35,377 students (Grade 1 to 5) received story cards so that they could continue reading and working towards improving their literacy skills while schools remained closed. Room to Read also distributed 6,850 Grade 1 and 7,477 Grade 2 student workbooks at home to provide students with additional material to practice literacy skills. Furthermore, RtR worked with NCTB to mainstream these materials in the school curriculum.
- 240. Other efforts to ensure continuity in students' education included leveraging online platforms. To address the learning needs, GoB began virtual classes through a national TV channel for primary school students and NGO partners leveraged social media sites such as Facebook to coordinate with teacher groups to ensure the delivery of education services. Teachers uploaded class wise pre-recorded videos on the Facebook page along with instructions for the parents. SMC members mentioned that in cases where

students did not have an access to the internet or a smartphone, they often went over to their neighbour's house to study with the students there. In addition to this, parents mentioned that they also sought help from private tutors as well as TV and radio channels to help in their child's education. By disseminating messages through IVR and training parents on reading mobile messages, at-home academic lessons for students to continue their education at home during the pandemic was also provided.

- 241. Despite all these efforts, discussions with government officials and RtR revealed constraints with regard to access to online platforms and digital devices especially in Kutubdia, owing to its remoteness and availability of infrastructure.
- 242. Given the emerging health issues, WFP partnered with the Food Security Sector's Livelihood Working Group as well as other partners to secure reusable cloth masks for all primary school children in Ukhiya and Kutubdia. Partner (RIC) staff also disseminated messages related to COVID-19 health measures to parents and children during biscuit distribution to spread awareness and ensure prevention of spread. In addition to sharing awareness messages verbally, the field staff also provided printed leaflets outlining health and safety measures.
- 243. To further promote hygiene practices and enhance students' knowledge of health and nutrition, with the aim of improving the Essential Learning Package, WFP partnered with Sesame Workshop Bangladesh to develop materials and conduct virtual ToTs.
- 244. These interventions as a response to the pandemic and the re-alignment of activities and the implementation strategy has ensured that the programme was responsive, and that in continued to the reach the right kind of people with the right kind of assistance, keeping the context in mind.
- 245. While WFP continues to work with local and district level officials to ensure schools are safe for students' return upon school reopening, there is a need to for resilient programming to ensure that the impact of the programme is sustained.

4. Conclusions

- 246. The SFP interventions and strategy are aligned with the priorities of GoB as highlighted in NEP 2010, the National Nutrition Policy (NNP) 2015, the NSSS 2015 as well as NPAN-2 as they promote and support the various objectives on nutrition, health, hygiene and education mentioned as part of these government policies.
- 247. Further, since the SFP activities address the felt need for interventions to increase children's interest in education related activities and to improve their performance, aims to address challenges related to awareness around attendance, enrolment and literacy and provides platforms to encourage the same while also contributing towards strengthening GoB's existing initiatives, the SFP adequately targets the right people with the right type of assistance and was therefore, found to be relevant.
- 248. Through SFP, WFP has made consistent efforts in sensitising representatives of different ministries of GoB on the relevance of school feeding programme and its activities, and building consensus at the GoB level on minimum nutritional requirement for school meals. These efforts contributed to the formulation and approval of the National School Meal Policy 2019. The assistance provided by WFP in terms of building capacities at MoPME, DPE level and strengthening inter-ministerial coordination (MoPME with other ministries) is well recognised by the MoPME and Ministry of Agriculture. The technical assistance provided by WFP, enhanced their understanding on implementing nutrition sensitive interventions, encouraged them to initiate a discourse on provisioning of school meals and helped them in identifying opportunities to mainstream complimentary activities within the existing educational framework.
- 249. At the programme level, the higher end-term values as compared to baseline values indicates that the programme has been able to achieve the intended results (for certain indicators). However, the pandemic caused postponement of certain training activities, due to which the targets have not been able to

be met. Comparison of end-term values with mid-term and baseline values for intervention and comparison schools is provided in Annex T.

- 250. The evaluation findings highlight an increase in understanding among the community on the benefits of education, increase in the skills and knowledge of the teachers and administrators, an increase in the demonstration of new teaching techniques and tools by the teachers and improvement in fluency and comprehension among students, an increase in the overall knowledge about good nutrition, health, hygiene and sanitation as well as safe food preparation and storage practices along with a rise in aspirational levels of students as a result of their identification and recognition as book captains and little doctors. This has further motivated students to demand quality of education to fulfil their aspirations and promoted positive nutrition, health and hygiene practices. This, along with the ownership and commitment shown by the community and students to continue their education despite the closure of schools (on account of COVID-19) serves as evidence that the programme has been effective and has been able to achieve its strategic outcome on improving literacy of school age children and increased use of health and dietary practices by the end of the programme.
- 251. There has been an increase in the fluency and comprehension abilities of students in intervention schools (based on the findings from MTE). Therefore, the program processes have been effective in (a) ensuring that all the students in the class get to read story books as per their abilities (b) motivating and influencing (from their peers) students to adopt reading habits and enhance their reading abilities. The parents have proudly expressed an intent to support their children in pursuing quality education. The perceived importance of education has translated in increased attendance and enrolment of students in intervention schools as compared to baseline.
- 252. There has also been an increase in the demonstration of new teaching techniques and tools by teachers and head teachers. While WFP may not have met the targets set out for training of teachers, the increased demonstration of teaching techniques is testament to the effectiveness of the capacity building activities conducted by WFP.
- 253. The process of demand forecasting, supply and distribution of biscuits on a regular basis was found to be efficient. Additionally, the process of reporting progress on various activities in ensuring timely submission of monitoring reports was also found to be efficient.
- 254. Biscuits are distributed regularly to both boys and girls and there is no gender-based discrimination. Despite an increase in demand for and awareness about quality education, the distribution of biscuits continues to be a major influencing factor for parents to send their children to school and for students to attend the school.
- 255. The participation of SMC members in SFP interventions and supporting schools in improving infrastructure, promoting community engagement, encouraging enrolment and regular attendance of students has been effective. Their involvement in the implementation of activities during the pandemic was also key to ensure smooth functioning of the interventions and that children's access to adequate nutrition and education is not disturbed. However, the gender balance in SMC as well the participation women continues to be skewed in favour of men.
- 256. The increased participation of the community in school activities such as healthy meal preparation day, assistance for the door-to-door distribution of biscuits and existence of parent teachers' association provides evidence of increasing community engagement in supporting school in implementation of SFP activities. This is an enabler for the sustainability of SFP's interventions.
- 257. Realising the importance of SFP, there have been various initiatives taken by the GoB officials at national and district level, teachers and the community on independently taking forward interventions. The approval of NSMP and allocation of budget by GoB demonstrates its commitment and willingness to take the ownership of the programme and can be considered as an achievement of important milestone towards ensuring sustainability of SFP.
- 258. Regardless of the challenges posed by the COVID-19 pandemic, the project has been successful in improving awareness about nutrition, health and hygiene. Considering an increased awareness amongst

and adoption of health and dietary practices by the parents and their children, it can be inferred that the project has made an impact towards increasing the use of health and dietary practices.

- 259. GoB's efforts towards mainstreaming new techniques and nutrition within the existing government teacher training modules and school curriculum would further enable sustainability of achievement of learning and nutrition outcomes, post the withdrawal of support from WFP.
- 260. Levels of engagement and rapport with the community as well as with the government officials established by the implementing partners has helped in timely implementation of the planned activities under the programme. The adaptations made in the implementation strategy to ensure the continuity of activities was also successful due to the involvement of all the stakeholders and the collective ownership showed by each one of them.

5. Recommendations

SI. No.	Recommendations	Rationale Proposed actions		Type	Timeframe
Polic	y Advocacy (National Level)				
1.	1. Provide technical assistance to MoPME and DPE in operationalization and coordination of activities under NSMP School Meal Policy has been approved and MoPME would require technical support in implementation, based on learnings from SFP.		WFP can support MoPME in establishing a National School Meal Authority (NSMA) that can coordinate with multiple stakeholders and provide them technical assistance in implementation of NSMP. Further, WFP can support in developing systems for operationalization of NSMP, including development of standard operating procedures for implementation. Additionally, WFP can provide capacity building support to GoB (national and local level) on following:	Operational	Long term
			 Conducting local and transparent procurement Program planning, implementation and monitoring Promoting food safety and hygiene practices, warehouse management, supply chain management, advanced computer literacy and online database management Establishing a monitoring framework and reporting system Designing and Implementing of community mobilization strategy Designing and Implementing Social Behavior Change Communication strategy Documenting processes and learning 		
2.	Provide technical assistance to MoPME in establishing a Research and Development (R&D) Centre that can draw from and contribute to (based on learnings from Bangladesh) the global experiences on school	MoPME and National School Meal Authority (NSMA) would require an effective research wing to build knowledge, generate evidence and provide technical assistance to other relevant ministries as advised	 WFP can support MoPME, MoA in creating a blue print for establishing the R&D Centre. The technical assistance would include: Preparing mandate/scope of work for the Centre. This would include identifying areas for research on aspects such as applied nutrition, nutrition retention (post-harvest crop management), developing indigenous and nutritious varieties in hilly areas, 	Strategic	Short to medium term

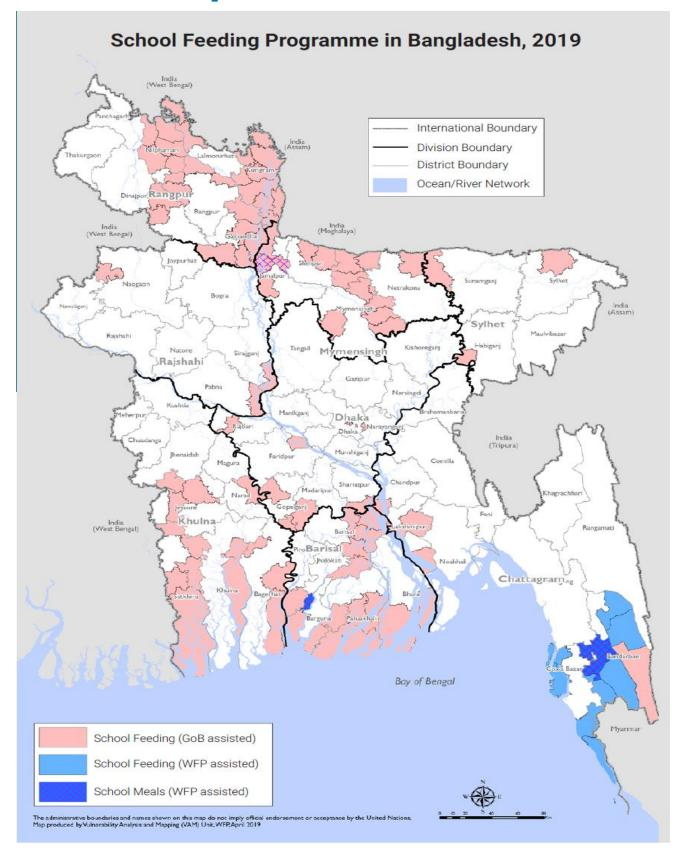
advocacy for mainstreaming of new techniques and methods with the existing curriculum prescribed by GoB and adoption of these techniques at scale. The scale of agagement and advocacy for mainstreaming of new techniques and methods with the existing curriculum prescribed by GoB and adoption of these techniques at scale. The scale of agagement and advocacy for mainstreaming of new techniques by the teachers is positive. Students (during MTE) and parents (both during MTE) and parents (both during MTE) and parents (both during MTE) have indicated that learning through the use of participatory techniques and colourful printed visual aids is faster and more interesting than learning from normal textbooks. However, shortage in number of teachers in some schools and absence of mainstreaming of these methods and modules in the existing GoB curriculum acts as a barrier for success. The basence of a proper waste disposal mechanism for plastic wrappers, schools The absence of a proper waste disposal mechanism for plastic wrappers, schools The programme at the national level (MoPME, DPE), thereby making is adoption of new teaching techniques generated through this new techniques and adoption of new teaching techniques generated through this new techniques generated through this new techniques doption of new teaching techniques generated through this onew techniques doption of new teaching techniques generated through this new techniques doption of new teaching techniques generated through this ocase for consideration by GoB for scaling up this initiative. The programme at the national level (MoPME, DPE), thereby making case for consideration by GoB for scaling up this initiative. The programme at the national level (MoPME, DPE), thereby making case for consideration by GoB for scaling up this initiative. The programme at the national level (MoPME, DPE), thereby making case for consideration by GoB for scaling up this initiative. The programme at the national level (MoPME, DPE), thereby making case for consideration		feeding / school meals programme. The Centre would also conduct research on applied nutrition in the local context. The evidence and knowledge generated will be utilized by GoB officials at national and local level for informed decision making.	in the approved "National School Meal Policy 2019".	 Preparing plan for operationalization of the Centre Preparing estimates on requirement of human and financial resources and infrastructure. 		
of biscuits. waste disposal mechanism for WFP should explore alternate packaging of biscuits and plastic wrappers, schools minimise generation of plastic waste. Waste to Art	3.	advocacy for mainstreaming of new techniques and methods with the existing curriculum prescribed by GoB and adoption of these	experience with the adoption of new techniques by the teachers is positive. Students (during MTE) and parents (both during MTE and ETE) have indicated that learning through the use of participatory techniques and colourful printed visual aids is faster and more interesting than learning from normal textbooks. However, shortage in number of teachers in some schools and absence of mainstreaming of these methods and modules in the existing GoB curriculum acts as	adoption of new teaching techniques generated through this programme at the national level (MoPME, DPE), thereby making	Strategic	Medium to long term
the wrappers in open instead the dual purpose of raising awareness about fortified biscuits of disposing them responsibly. as well as ensuring waste recycling.	4.		waste disposal mechanism for plastic wrappers, schools follow the practice of burning the wrappers in open instead	WFP should explore alternate packaging of biscuits and minimise generation of plastic waste. Waste to Art events/competitions may also be organized in schools to serve the dual purpose of raising awareness about fortified biscuits	Operational	Short term

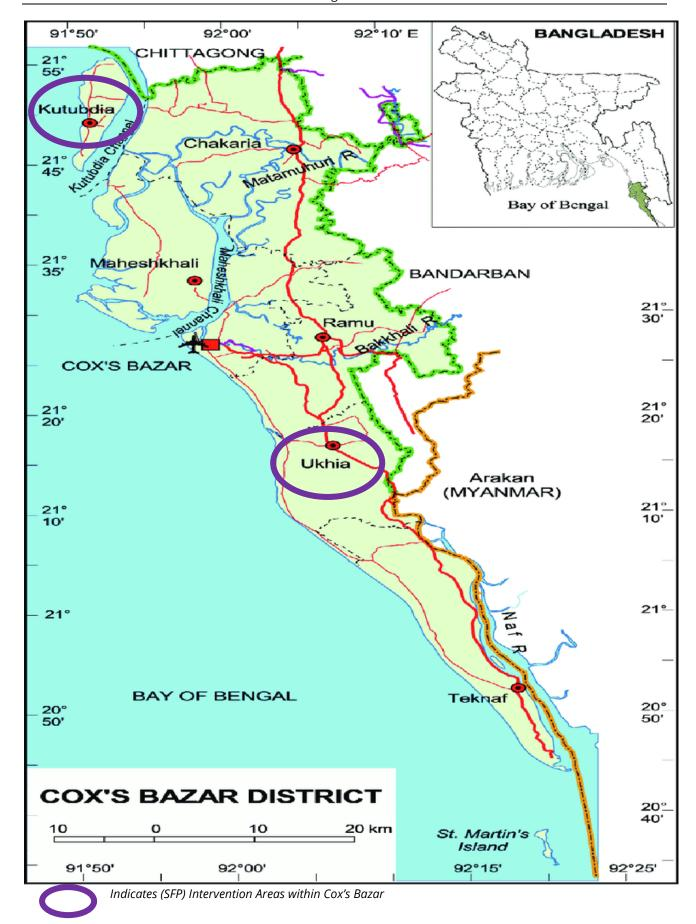
5.	Conduct pilots on school feeding/meals programme in schools in urban areas	SFP has demonstrated its relevance and impact in creating an enabling environment for enhancing literacy of students and knowledge of health and hygiene practices among parents and children in rural areas. There is a need for similar interventions in urban areas.	WFP should provide technical assistance to MoPME and other relevant ministries in replication of SFP/meals programme in the schools in urban areas. Based on the learning and evidence generated herein, WFP can undertake advocacy for scaling up the programme in schools in urban areas across the country.	Strategic and Operational	Short to medium term
6.	Enhance focus on improving resilience of the communities in addressing inequalities with regard to (i) access to learning opportunities; (ii) food and nutritional security and responding to crisis such as COVID-19, natural calamities.	While, there is an increase in awareness on nutrition among students and parents, dietary diversity in intervention schools as compared to comparison schools is still low. Further, closure of schools (COVID-19), has not only increased the disparity in access to education (between those who can and cannot access learning through online medium) but has also constrained interventions under the programme to improve literacy levels of students. The need is more pressing for the schools in poverty prone areas or remote locations in Kutubdia where access to computers or internet is limited.	 WFP with the support from RtR should focus on creating digital versions of library books and provide both traditional and e-book formats, as well as interactive formats with options to read text aloud to the schools through online portals. Access to these for download by the teachers, students and parents, for classroom instruction or for reading to children at home can be made available. WFP however, must also ensure access to devices as well as internet in remote locations so that these services, when ready can be equitably accessed. WFP should collaborate with Ministry of Agriculture (MoA) and Department of Agricultural Extension (DAE), and other relevant UN organizations (FAO) in receiving technical, assistance in designing strategies for promoting home gardening. This collaboration should also include designing training packages for agriculture extension workers to promote production practices that consider locally available varieties, eating patterns and respond to the needs of local population. 	Operational	Short term to medium term

7.	Develop menu for nutritious food in schools	WFP has engaged with BIRTAN and provided training to cooks on aspects such as basic concept of nutrition, balanced diets and the nutritional value of locally available food. Under NSMP, students would be provided with cooked meals in schools at least thrice a week.	 WFP with the support of implementing partners and trained cooks develop options for nutritious menu. The menu should also include nutritional information and serving sizes for each meal to promote awareness. WFP should scale up the efforts on training of cooks and include aspects such as disinfecting dishes, cookware and utensils, maintaining cleanliness in kitchen, managing waste and storing perishable and non-perishable commodities to ensure effectiveness of the planned interventions and overall success of the national programme. 	Operational	Short to medium term
8.	Strengthen community engagement for their enhanced participation in supporting implementation of activities under the programme.	As compared to the baseline, there is an increase in the number of mothers who have reported their participation in the programme activities. The programme also witnessed active engagement of community members in supporting door-to-door biscuit distribution during COVID-19.	Highlighting this as an evidence, WFP should engage in advocacy by articulating the need and benefits of community participation in SFP and support MoPME in defining contours for community engagement. WFP should also consider training community members on procurement of raw materials, preparation of nutritious meal, storage and distribution. The capacity building efforts would enable enhanced community participation in implementation of NSMP (at school level) as also envisaged in NSMP. WFP may also consider supporting MoPME in devising a social audit mechanism in schools whereby accountability of all stakeholders is ensured through increased participation of communities.	Strategic	Medium term
9.	Strengthen the Healthy Meal Preparation Day initiative and providing more opportunities to Little Agriculturists for demonstrating their skills.	Awareness about Healthy Meal Preparation Day is low as it is often clubbed with regular school picnics. Additionally, Little Agriculturalists (in schools with no vegetable gardens) lack a platform to deliver messages and build awareness about nutrition in their peers. This challenge is further exacerbated due to the nonmaintenance of vegetable	The implementing partners should encourage schools to conduct Healthy Meal Preparation Day separately. Additionally, like Little Doctors, Little Agriculturists should also be provided opportunity to demonstrate their acquired skills and deliver messages about nutrition in various events organised by the schools. This needs to be coupled with increased efforts to re-instate the vegetable gardens that may have become non-functional during the pandemic.	Operational	Short term

		gardens owing to the closure of schools.			
10.	Promote enhanced participation of women in SMC activities and incorporate gender aspects in future programming	While there is an increase in female to male ratio in the composition of SMC, participation of women in SMC activities is limited. Further, while there is an increased understanding amongst parents about the value of education, especially for girls, there is a need to generate awareness on gender aspects so that they can move beyond set gendered roles and envision a different future for their daughters (not limited to their role as a mother).	WFP along with GoB needs to conduct more gender sensitization workshops with SMCs to ensure equal representation and active participation of women. WFP should consider conducting trainings and sensitization workshops with parents so as to change social norms around gender roles and enhance the understanding of women and girls in society, especially with regard to education and decision-making. This would ensure increased impact on all the programme outcomes for future programmes.	Strategic	Medium term

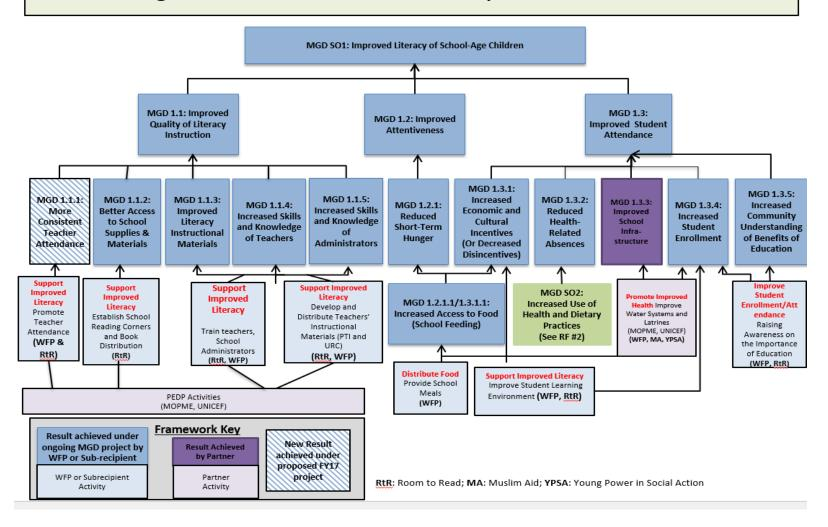
Annex 1.Map of the Intervention Area



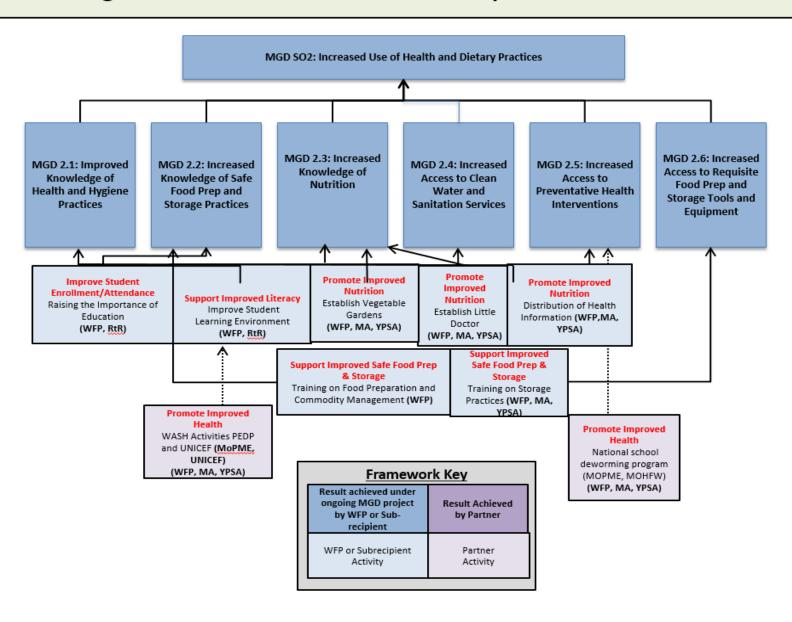


Annex 2.Project-Level Results

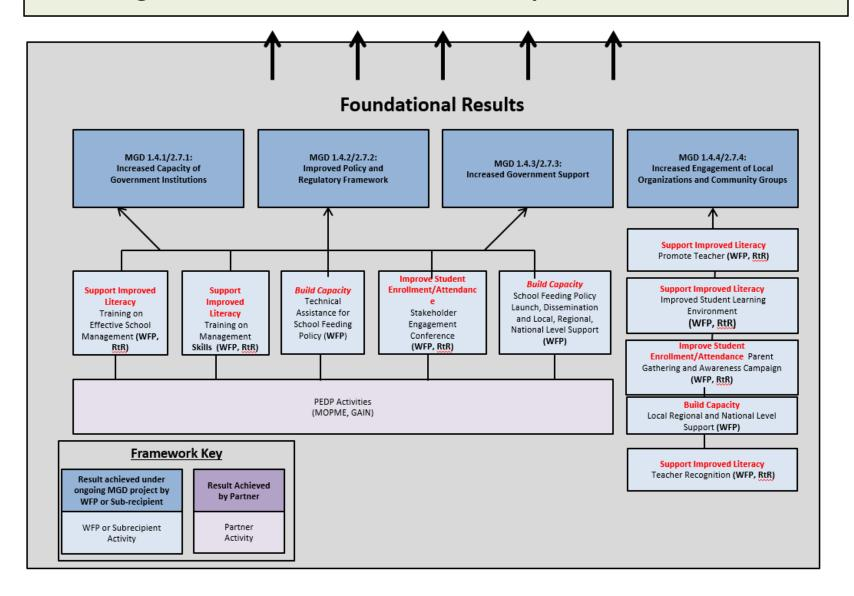
WFP Bangladesh FY2017 McGovern-Dole Proposal: Results Framework #1



WFP Bangladesh FY2017 McGovern-Dole Proposal: Results Framework #2



WFP Bangladesh FY2017 McGovern-Dole Proposal: Foundational Results



Annex 3. Planned Outcomes of WFP Bangladesh McGovern Dole -FY17 Award

Table 6: Planned outcomes and annual targets

Activity	Indicator	Target for FY 2017	Target for FY 2018		Target for FY 2020	Target for FY 2021
Build Capacity	Number of child healthand nutrition policies, regulations, or administrative procedures in each of the following stages of development as aresult of USDA assistance:	0	1	1	1	0
	Number of child healthand nutrition policies, regulations, or administrative procedures in each of the following stages of development as aresult of USDA Assistance: - Stage 1:Analyzed	0	0	0	0	0
	Number of child health and nutrition policies, regulations, or administrative proceduresin each of the following stages of development as aresult of USDA Assistance: - Stage 2: Drafted and presented forpublic/stakeholder consultation	0	1	0	0	0
	Number of child health and nutrition policies, regulations, or administrative proceduresin each of the following stages of development as a result of USDA	0	0	0	0	0
	Assistance: - Stage 3: Presented for legislation/decree -					

Number of child healthand nutrition policies, regulations, or administrative procedures in each of the following stages of development as a result of USDA Assistance: - Stage 4: Passed/Approved	0	0	1	0	0
Number of child healthand nutrition policies, regulations, or administrative procedures in each of the following stages of development as aresult of USDA Assistance: - Stage 5:Passed for which implementation has begun	0	0	0	1	0
Number of educational policies, regulations and/or administrative procedures in each of the following stages of development as a result of USDA assistance:	0	1	1	1	0
Drafted and presented for public/stakeholder consultation					
Number of educational policies, regulations and/or administrative procedures in each of the following stages of development as a result of USDA assistance: Stage 3: Presented for legislation/decree	0	0	0	0	0
Number of educational policies, regulations and/or administrative procedures in each of thefollowing stages of development as a result of USDA assistance: Stage 4: Passed/Approved	0	0	1	0	0
Number of educational policies, regulations and/or administrative procedures in each of the following stages of development as a result of USDA assistance: Stage 5: Passed for which implementation has begun	0	0	0	1	0
Number of Parent-TeacherAssociations (PTAs) or similar "school" governance structures supported as a result of USDA assistance	0	48	146	146	0
Number of public-private partnerships formed as	0	1	0	0	0

	a result of USDA assistance					
	Value of new public and private sector investments leveraged as a result of USDA assistance	0	69	23,100,000	23,100,000	0
	Value of new public and private sector investments leveraged as a result of USDA assistance (HostGovernment):	0	69	23,100,000	23,100,000	0
	Value of new public and private sector investments leveraged as a result of USDA assistance (other public):	0	0	0	0	0
	Value of new public and private sector investments leveraged as a result of USDA assistance (private):	0	0	0	0	0
Distribute Food	Number of daily school meals (Packets of Fortified Biscuits as snacks) provided to school-age children as a result of USDA assistance	0	9,323,176	6,999,982	9,333,310	2,333,328
	Number of individuals benefiting directly from USDA-funded interventions	0	48,711	48,643	48,643	48,643
	Number of individuals benefiting directly from USDA-funded interventions (continuing):	0	42,444	42,999	42,299	42,299
	Number of individuals benefiting directly from USDA-funded interventions (female):	0	26,021	25,211	25,211	25,211
	Number of individuals benefiting directly from USDA-funded interventions (male):	0	22,690	23,432	23,432	23,432
	Number of individuals benefiting directly from USDA-funded interventions (new):	0	6,267	6,344	6,344	6,344
	Number of individuals benefiting indirectly from USDA-funded interventions	0	190,756	167,158	167,158	167,158
	Number of individuals receiving take-home rations as a result of USDA assistance (continuing)	0	0	0	0	45,062
	Number of individuals receiving take-home rations as a result of USDA assistance (female):	0	0	0	23,883	23,883
	Number of individuals receiving take-home rations as a result of USDA assistance (male):	0	0	0	21,179	21,719

			I		
Number of individuals receiving take-home rations as a result of USDA assistance (new)	0	0	0	45,062	0
Number of individuals receiving take-home rations as a result of USDA assistance:	0	0	0	45,062	45,062
Number of school-age children receiving daily school meals (Packet of Fortified Biscuits as snacks) as a result of USDA assistance	0	47,689	46,433	46,433	46,433
Number of school-age children receiving daily school meals (Packets of Fortified Biscuits as snacks) as a result of USDA assistance (continuing):	0	41,422	40,089	40,089	40,089
Number of school-age children receiving daily school meals (Packets of Fortified Biscuits as snacks) as a result of USDA assistance (female):	0	24,701	24,611	24,611	24,611
Number of school-age children receiving daily school meals (Packets of Fortified Biscuits as snacks) as a result of USDA assistance (male):	0	21,988	21,822	21,822	21,822
Number of school-age children receiving daily school meals (Packets of Fortified Biscuits as snacks) as a result of USDA assistance (new):	0	6,267	6,344	6,344	6,344
Number of social assistance beneficiaries participating in productive safety nets as a result of USDA assistance (continuing):	0	41,422	40,089	40,089	40,089
Number of social assistance beneficiaries participating in productive safety nets as a result of USDA assistance (female):	0	25,701	24,611	24,611	24,611
Number of social assistance beneficiaries participating in productive safety nets as a result of USDA assistance (male):	0	21,988	21,822	21,822	21,822
Number of social assistance beneficiaries participating in productive safety nets as a result of USDA assistance new):	0	6,267	6,344	6,344	6,344

	Number of social assistance beneficiaries participating in productive safety nets as a result of USDA assistance:	0	47,689	46,433	46,433	46,433
	Quantity of take-home rations provided (biscuits in metric tons) as a result of USDA assistance:	0	0	0	338	253
Improve Student Enrollment and	Number of students enrolled in school receiving USDA assistance	0	47,689	46,433	46,433	46,433
Attendance	Number of students enrolled in school receiving USDA assistance (female):	0	25,701	24,611	24,611	24,611
	Number of students enrolled in school receiving USDA assistance (male):	0	21,988	21,822	21,822	21,822
	Number of students regularly (80%) attending USDA supported classrooms/schools	0	38,151	37,146	37,146	37,146
	Number of students regularly (80%) attending USDA supported classrooms/schools (female)	0	20,561	19,689	19,689	19,689
	Number of students regularly (80%) attending USDA supported classrooms/schools (Male):	0	17,590	17,457	17,457	17,547
Promote Improved Health	Number of educational facilities (i.e. water systems and latrines) rehabilitated/ constructed as a result of USDA assistance	0	12	35	0	0
	Number of individuals trained in child health and nutrition as a result of USDA assistance (female):	0	232	292	292	292
	Number of individuals trained in child health and nutrition as a result of USDA assistance (male):	0	348	438	438	438
	Number of individuals trained in child health and nutrition as a result of USDA assistance:	0	580	730	730	730
	Number of individuals who demonstrate use of new child health and nutrition practices as a result of USD assistance:	0	28,600	28,600	28,600	28,600
	Number of schools using an improved water source	0	48	146	146	146

	Number of schools with improved sanitation facilities	0	48	146	146	146
	Number of students receiving deworming medication(s)	0	47,689	46,433	46,433	46,433
	Number of students receiving sanitation kits	0	0	0	0	45,062
Promote Improved Nutrition	Number of individuals trained in child health and nutrition as a result of USDA assistance	0	580	730	730	730
Support Improved Literacy	Number of school administrators and officials in target schools who demonstrate use of new techniques or tools as a result of USDA assistance	0	92	92	116	116
	Number of school administrators and officials trained or certified as a result of USDA assistance	0	116	116	146	146
	Number of teachers/educators/teaching assistants in target schools who demonstrate use of new and quality teaching techniques or tools as a result of USDA assistance	0	464	584	620	620
	Number of teachers/educators/teaching assistants trained or certified as a result of USDA assistance	0	580	730	730	730
	Number of textbooks and other teaching and learning materials provided as a result of USDA assistance	0	146,728	90,125	90,024	45,062
	Percent of students who, by the end of two grades of primary schooling, demonstrate that they can read and understand the meaning of grade level text	0	25	35	35	35
	Percent of students who, by the end of two grades of primary schooling, demonstrate that they can read and understand the meaning of grade level text (female):	0	25	35	35	35

	Percent of students who, by the end of two grades of primary schooling, demonstrate that they can read and understand the meaning of grade level text (male):	0	25	35	35	35
Support Improved Safe Food Preparation and Storage	Number of individuals trained in safe food preparation, commodity management and storage as a result of USDA assistance	0	322	438	438	0
	Number of individuals trained in safe food preparation, commodity management and storage as a result of USDA assistance (female):		49	66	66	0
	Number of individuals trained in safe food preparation, commodity management and storage as a result of USDA assistance (male):		273	372	372	0
	Number of individuals who demonstrate use of new safe food preparation and storage practices as a result of USDA assistance	0	290	438	438	438

Annex 4.Activity wise Graduation Timeline

Table 7: Activity wise Graduation Timelines

Activity	wise Graduation Timelines Key Milestones	Timeline
Build Capacity	 School Feeding National Policy will be finalized by first quarter 2018 Follow up of SABER 1-day annual workshop to track progress against the five policy goals will be done by last quarter each year Draft School Feeding Policy Implementation Strategy will be finalized by early 2020 Learning sharing workshop based on pilot school feeding modalities will be carried out by last quarter 2019 Technical support for strengthening the GoB system to establish school feeding supply chain and procurement and quality control (2018-2020) Support to asset management online reporting and tracking (2018-2020) 	January 2018- September 2020
Distribute Food	 Agreement signed, EP and PMP approved, Call forward initiated Wheat will arrive in Chittagong Port by April 2018, biscuit factory (supplier) receives wheat for production, production ensues, biscuits will be delivered to programme locations (10-week long process) Biscuits will be served in school by10: 30 am to grade 1-5 	
Improve Student Enrolment and Attendance	 Programme launch at each school (146 total) Distribution of student stationaries and school bag for all grades (pencils, crayon, Eraser, Sharpener & kit.) approximately 48,000 students Library opening ceremony at each school (146) Quarterly programme review meeting Annual progress sharing meeting Student Recognition Day 	January 2018- September 2020
Promote Improved Health	 Reconstruction of latrines and water systems in 35 schools begins in a year, late 2018. Identification and orientation to "Little Doctors" will be done by first quarter 2018. Approximately 15 little doctors per school (2,190 total). Approximately 146 orientations will be given in total, one per school. 	January 2018- September 2020
Promote Improved Nutrition	 Establish 60 garden demonstration plot at school Train approximately 5 teachers at each school (730 total) in healthy meal preparation 	January 2018- September 2020

Support	Community mobilization orientation once per year at each community	January 2018-
Improved	Publication of children's magazine (15 copies per school/once a year)	September 2020
Literacy	 Library bookshelf distribution (once) for 146 government primary school classes and 55 madrasa classes. Grade 1-2 teacher training in Bangla reading instruction, approximately 292 teachers Primary Training Institution and Upazila Resource Center instructor ToT Head teacher training on school performance, quality improvement, 	•
	 governance, transparency management, monitoring, and evaluation, approx. 146, one per school Basic training for the programme on instruction and programme implementation 	
Support Safe	• Initial training at field level (18 total, 25 people each) in year 1	January 2018-
Food	Central level training for factory officials (25-35 people; 1 training); May	September 2020
Preparation	2018	
and Storage	Yearly refresher training by NGOs at school level approximately 438, three per school	

Annex 5.McGovern Dole Target Beneficiaries and Funding for WFP School Feeding Programme

Project Population		
Participant	Approximate number	
Upazilas	2	
Schools	146	
Students	47,689	
Parents	95,738	
School Administrators	146	
Teachers	730	

A. McGovern Dole Target Beneficiaries

Annex 6. Role of Partners

Table 8: Role of partners

Table 8: Role of par	tners
Partners	Role of Partners
MoPME and DPE	 Management of programme with adequate quality control measures by establishing supply chain, food storage facilities etc. Establishing proper monitoring and reporting systems Designing and implementing pilots with various combinations of ingredients for the future Engaging and learning from community awareness activities to make school feeding nutrition sensitive Independent procurement of biscuits Establishing a National School Feeding Policy and Strategy Generating evidence on best practices during implementation of National School Feeding Policy and Strategy
MoPME, DPE	 Provision of fortified biscuits during 2018, 2019 and 2020 school years in grades 1-5 Delivery and distribution of food using WFP's extensive pipeline and supply chain management system Monitoring distribution of food and it's safe storing, tracking and reporting Providing guidance to school administrators, monitor performance and providing feedback for further improvement
RtR, YPSA, MA and RIC	RtR Procure bookshelves for libraries for 709 government primary school classes Initiate Book Checkout Register, Supplementary Reading Material register, visitor Registrar to the schools Distribute books to library (both RtR and purchased) and Book leveling sticker Conduct Library Rating System. RtR will introduce the rating tools but rating conducted by YPSA/MA Literacy Facilitators Lead training on Bangla Lead training on Library Management for teachers, primary training institute and Upazila Resource Center Conduct baseline and midline assessment on reading schools Lead ToT on introduction at Primary Training Institute and Upazila Resource Center Lead Quarterly Programme review meeting with implementing partners (3 meetings); for key people from WFP to also attend at district level Lead Annual Progress Sharing Meeting with WFP and MA/YPSA for key people from WFP to also attend at district level Lead Progress Sharing Meeting with Government Officials twice a year in two Upazilas Lead Technical Review Meetings with Literacy Programme Officer Technical and Literacy Facilitators (literacy team) in two Upazilas YPSA, MA and RIC Support implementation and distribution of FAO designed health and hygiene posters (5 per school) Liaise with Room to Read's Literacy Project Officer on the implementation and facilitation of trainings, distribution of materials Identify any potential issues with programme implementation and communicate such issues with WFP Participate, facilitate and encourage active engagement in programme launch, distribution of programme materials (books, pens, backpacks, library shelves) at the school level Support student tracking on library usage for grades 1 and 2. Creating literate environment in the school in grade 1 and 2 (budget classroom wise). This involves classroom coloring and decoration

	 setting display board (for display of students' work) providing wall clock displaying materials (grade specific posters on rhymes and poems etc.) on as needed basis. Initiate wall magazine development – once a year, school based; once a year, Upazila level Initiate wall magazine competition Initiate Upazila based recognition event for school teachers, SMCs Organize Community Mobilizer orientations Provide WFP with monitoring data such as amount of food distributed, average student attendance, and number of latrines and water systems rehabilitated
YPSA, MA and RIC	 WFP will guide and monitor YPSA and MA in hygiene reconstruction and information communication messaging. The community will be engaged through monthly SMC meetings. YPSA and MA will support rehabilitation of water systems and latrines. This will involve identifying what materials are needed for rehabilitation, procuring the materials and rehabilitating the water systems or toilets. WFP will train YPSA and MA on the 'Little Doctors' activity which includes lessons on how to measure weight, height, vision test and assist in government distribution of deworming. WFP will monitor this activity through field monitors and maintain consistent communication between government, schools, MA and YPSA. YPSA and MA will be trained to provide on the spot guidance, as needed, to teachers and students during routine monitoring.
YPSA. MA and RIC	 WFP will monitor the project and train YPSA and MA on basic agriculture skills. YPSA and MA will implement this activity at the school level, training teachers and overseeing project performance. YPSA and MA will be trained to provide on the spot guidance, as needed, to teachers and students during routine monitoring. YPSA and MA will re-enforce "Little Agriculturalist" and the setting up of gardens
RtR, MA, YPSA	 RtR will develop the training package, provide ToT and co-facilitate the event with other government trainers at the Upazila level RtR and WFP will liaise with government to obtain training approvals MA and YPSA will facilitate school level trainings
MOPME, YPSA, MA, DPEO	 WFP will organise trainings to YPSA and MA and government officials (DPEO) on food storage practices. YPSA and MA will train school teachers, head administrator and SMC members at the local level. MoPME officials will be trained in monitoring the biscuit manufacturers in food safety standards for safe preparation of biscuits and appropriate biscuit storage practices. Government officials will be trained in monitoring the biscuit manufacturers.

Annex 7.: Stakeholder Analysis

Table 9: Stakeholder analysis

Stakeholder	Interest in the [Intervention/Project/Operation]	Involvement in Evaluation and likely use	Who (specifically for the Evaluation)
Internal (WFP) Stakeholders		
WFP CO Bangladesh	 Responsible for overall management and provide support relating to logistics, procurement and finance. Responsible for overall coordination, liaison with stakeholders, implementation oversight and capacity building. Responsible for the coordination of the activity's implementation. Supervising the proper management of warehouses, establishing the supply chain for biscuits and providing capacity building support to the Government. Overseeing the overall financial management. Overseeing collection of data and maintaining data base; data analysis and reporting, capacity support in institutionalizing monitoring and reporting system in MoPME, DPE etc. Central level coordination, planning, designing, guiding and training for implementation, progress tracking, demonstration of results including reporting Providing field support, liaison with suboffices and providing M&E support 	 The key informant, primary stakeholders, and users of this evaluation. Initial briefing and overview of WFP work in Bangladesh, programme documents, help evaluation team better understand the context of implementation and strategy for future; Support the evaluation team through an introduction to key stakeholders; Review Inception Report and Draft End – Term Evaluation Report Involved in using evaluation findings of USDA Mc Govern Dole FY17-20 grant As evidence to inform operational and strategic decision-making To understand the impact of interventions and explore the strength of the exit strategy with a focus on achieving programme sustainability 	 CD DCD (Programme) DCD (Operations Support) Head of Programme Activity Manager Evaluation Manager Programme Policy Officer-School Feeding (Implementation) Senior Programme Officer (SF) Senior Programme Assistant Senior Programme Assistant Senior Programme Assistant Senior Programme Assistant
WFP Field Offices Cox's Bazaar	 Coordination between Cox's Bazar and Dhaka Offices on school feeding programme; management of overall project timeline; ensuring timely submission of good quality deliverables; communication of programme process to relevant stakeholders. Providing overall programme support for Ukhiya and Kutubdia sub-districts, ensuring 	 The key informant, primary stakeholders. As users of the evaluation findings to understand the extent to which needs of the targeted population have been met. 	 Programme Policy Officer-SF Programme Associate Logistics Assistant

	communication flow to Senior Programme Officer; maintaining timelines, reviewing deliverables for submission to donor • Providing support for pipeline management and assisting the implementing agencies in proper tracking supply and utilization of commodities • Overseeing the overall financial management of project, providing support at field level for biscuits delivery, warehouse management • Coordinating, supervising and guiding implementation, monitoring and reporting at the field level • Sharing feedback to improve programme performance		
RBB	Responsible for both oversight of COs and technical guidance and support. The RB management has an interest in an independent/impartial account of the operational performance. The Regional Evaluation Officer supports CO/RB	 Key informant and primary stakeholder – involved in planning for next USDA Mc Govern Dole Interested in the independent account of USDA MGD performance Applying learning from evaluation to other country offices. 	No interviews will be conducted
WFP HQ Policy and Programm e	WFP HQ technical units are responsible for issuing and overseeing the rollout of normative guidance on corporate programme themes, activities and modalities, as well as of overarching corporate policies and strategies.	They also have an interest in the lessons that emerge from evaluation, as many may have relevance beyond the geographical area of focus.	No interviews will be conducted
WFP Executive Board (EB)	The WFP governing body has an interest in being informed about the effectiveness of WFP operations.	The WFP governing body has an interest in being informed about the effectiveness of WFP operations.	This evaluation will not be presented to the EB but its findings may feed into annual syntheses and into corporate learning processes.
Office of Evaluation (OEV)	Provides indirect independent oversight	DE Help Desk	No interviews will be conducted
External	stakeholders		
SFP beneficiari es	They are the ultimate recipients of WFP support and therefore, have a stake in WFP determining whether its assistance is appropriate and effective.	Key informants and primary stakeholder – providing perspective on results, outcomes and emerging impact of WFP's intervention	A sample of schools to be selected and within each school, a sample

	As such, the level of participation in the review of women, men, boys, and girls from different groups will be determined and their respective perspectives will be sought.	Will be affected by the decision to continue or to stop the intervention	of the following respondents will be interviewed: School-going children in primary schools (equal number of boys and girls) Teachers, Storekeeper, Headmaster Parents, SMC members Efforts would be made to ensure interviews with equal numbers of boys and girls Individual (structured interviews)
Ministry of Primary and Mass Education (MoPME) Directorate of Primary Education (DPE)Ministr y of Health District & Upazila Level education authorities	 Responsible for providing guidance on School Feeding priorities and approaches. Receiving capacity support for School Feeding programme design and implementation at the national and sub national level Management of programme with adequate quality control measures by establishing supply chain, food storage facilities etc. Establishing proper monitoring and reporting systems Engaging and learning from community awareness activities to make school feeding nutrition sensitive Independent procurement of biscuits Responsible for overseeing education sector performance, including implementation of National School Meal Policy, and liaising with other government departments at a decentralized level 	Key informant and primary stakeholder on government policy, priorities, views on support by WFP and on expanding school feeding, on GoB's commitment to providing/mobilize resources, issues, and opportunities in handing over of the programme, capacities, and convergence to be explored. Will have perspective on sustaining the FY17-20 programme. Primary stakeholder and key informant – on the implementation of the school feeding components. Will have perspective on challenges and achievements.	Relevant officials • District Primary Education Officer • Upazila Education Officers (Ukhiya and

Capacity Support Unit (in DPE) (WFP)	 Leading the capacity support unit-CSU's team on development of a national school feeding programme, supporting the Government's scaling up school feeding and in the formulation of national school meal policy and implementation strategy Administrating and programme implementation support. Support and providing on the job training to the relevant GoB officials Supporting MoPME for the operationalization of National School Meal Policy and action plan Providing liaison and programme support 	May be useful in mapping the assessing the existing capacities of MoPME and DPE.	 Upazila Resource Centre Instructors iProgramme Policy Officer (SFCS) Programme Assistants Consultant Washington DRO
UN count	try team		
UNICEF	UNICEF is also contributing to the development of Bangladesh in the sectors of health, nutrition, education and WASH.		No interviews will be conducted
DONOR a	gency		
USDA	Funder of WFP school feeding programme	Primary stakeholder and informant - on the relationship with WFP and the priorities moving forward	Based on the advice of WFP, a Skype call can be organized if required.
Room to Read	 Procure bookshelves for libraries for 709 government primary school classes Initiate Book Checkout Register, Supplementary Reading Material register, visitor Registrar to the schools Distribute books to library (both RtR and purchased) and Book leveling sticker Conduct Library Rating System. RtR will introduce the rating tools but rating conducted by YPSA/MA Literacy Facilitators Lead teacher training on Bangla Lead training on Library Management for teachers, primary training institute and Upazila Resource Center Conduct baseline and midline assessment on reading schools Lead ToT on introduction at Primary Training Institute and Upazila Resource Center Lead Quarterly Programme review meeting with implementing partners (3 meetings); for key people from WFP to also attend at district level 	The results of the evaluation might affect future implementation modalities, strategic orientations, and partnerships.	 Programme Operations Director Literacy Director Research Monitoring & Evaluation Literacy Facilitators Project Manager

Other	 Lead Annual Progress Sharing Meeting with WFP and MA/YPSA for key people from WFP to also attend at district level Lead Progress Sharing Meeting with Government Officials twice a year in two Upazilas Lead Technical Review Meetings with Literacy Programme Officer Technical and Literacy Facilitators (literacy team) in two Upazilas Support implementation and distribution of 	Their respective	• Upazila
Implementi ng partners such as Resource Integration Centre	 fortified biscuits to programme schools. Liaising with WFP on distribution of FAO designed health and hygiene posters (5 per school) Liaise with Room to Read's Literacy Project Officer on the implementation and facilitation of trainings, distribution of materials Identify any potential issues with programme implementation and communicate such issues with WFP Participate, facilitate and encourage active engagement in programme launch, distribution of programme materials (books, pens, backpacks, library shelves) at the school level Support student tracking on library usage for Grades I and II. Creating literate environment in the school in grade 1 and 2 (budget classroom wise). This involves Classroom coloring and decoration setting display board (for display of students' work) Displaying materials (grade specific posters on rhymes and poems etc.) on as needed basis. Initiate wall magazine development – once a year, school based; once a year, Upazila level Initiate wall magazine competition Initiate Upazila based recognition event for school teachers, SMCs Organize Community Mobilizer orientations Provide WFP with monitoring data such as amount of food distributed, average student attendance, and number of latrines and water systems rehabilitated 	perspectives will be sought as the engagement of these actors influences the effectiveness of the programme as well as its sustainability.	Coordinator • Field Monitors

Annex 8.Summary of the methodology presenting the method of data collection, the target groups/sources of information, the nature of the interviews, and the indicative outputs

Table 10: Summary of the Evaluation Methodology			
Methods of data collection	Target Group/ Source of Information		
	Primary (Virtual) Survey	Secondary Review	
Quantitative (Structured Interviews	 Parent Questionnaire School Questionnaire School Head Questionnaire School teachers Questionnaire School Storekeeper Questionnaire 	 Project design document, results framework, annual action plans, and project activities and monitoring reports (quarterly, monthly, yearly) NPAN-2 MIS and monitoring data Report on National Education and 	
Qualitative (Focus Group Discussions and Klls)	 FGD with parents FGD with SMC members Key informant interviews (KII) with WFP programme staff, implementing partners, representatives MoPME, DPE. 	School Feeding Policy Stakeholders Engagement Conference	
Indicative outputs o	f data collection		
	 Establish achievement of targets at endterm for various indicators (excluding some due to COVID-19 crisis) Compare end-term values of indicators such as enrolment and attendance (from direct and indirect influence) with baseline values; consider mid-term values for those indicators for which data cannot be collected Identify key enablers and barriers with special emphasis on the COVID-19 context Status of the performance and achievement of outcomes of the project and COVID-19's effect on the same Perceptions and overall experiences of the beneficiaries with the project Wherever appropriate sex disaggregated analysis has been provided 	 Establish relevance of the project and understand how the project activities were realigned to support GoB during COVID-19. Establish alignment of the programme with government initiatives and WFP's country Analyse the resources utilised Evaluate the project performance Identify key design elements that contributed to direct and indirect change Explore pathways created for sustainability; scope of replicability; key considerations for future project design, especially from a global pandemic perspective 	

Annex 9.Conceptual Framework for the End-Term Evaluation

- 1. The key envisaged impact of the MGD SFP is to improve the literacy of school going children and enhance their learning outcomes so as to advance their future health, productivity, and capabilities for overall well-being. The distribution of high energy biscuits have several foreseen outcomes which include alleviation of short term hunger which is likely to improve the overall attentiveness of children during classes and school days; improved overall nutrition status of children through provision of calorific and fortified biscuits; and incentivise parents to send their children to school given the reduction in cost of schooling which is likely to translate into improved demand for education.
- 2. The MGD SFP also includes supporting interventions on the supply side that aim at building school teachers' and school administrators' skills and capacities and improve their attendance and performance in schools. Combined with better access to school supplies and materials, enhanced teaching capabilities create an enabling environment that is likely to augment regular attendance in school and improve learning outcomes for students.
- 3. Activities such as training on food preparation and storage practices and better access to water and sanitation services in school, promote safe health and dietary practices. Establishment of school gardens demonstrates to children and families how to diversify and improve their diet.
- 4. Through capacity development of the School Management Committee, the programme also aims to engage community and strengthen their local capacities to demand improved education.
- 5. In this light, the evaluation team has used an evaluation framework that includes the key thematic and functional areas that the interventions work upon. These can be viewed as four domains:
- Individual (school going children),
- Institutional (school teachers, school administrators, and store keepers),
- Social (parents and community), and
- External environment (policy, government support, civil society).
- 6. A schematic of the evaluation framework is presented below.

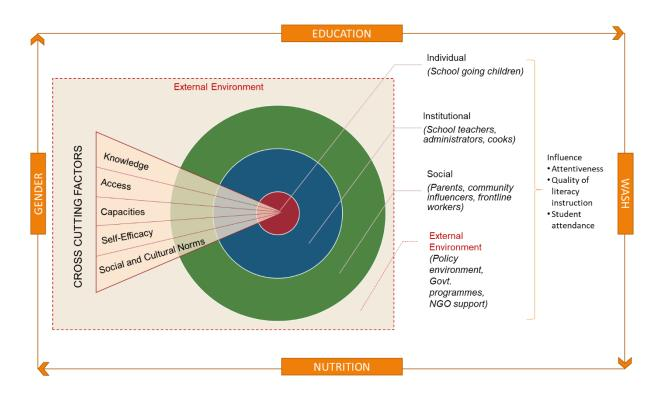


Figure 9: Conceptual Framework

7. The external policy influence acts as the larger enabling environment which requires supportive Government policies. The cross cutting factors act as triggers or barriers influencing each of the actors and structures in the three inner domains. For instance, the capacities of the teachers and the infrastructural support determine the quality of literacy instruction which has a key influence on the learning levels of the students. Similarly, the social and cultural norms often determine whether a girl child will go to school or stay at home and help with household chores. Likewise, boys may be pulled out of school for working in the fields especially during sowing and harvesting season or working as daily wage labour for contributing to household income.

Annex 10. Sampling Protocol

- 1 The sample was spread across two sub-districts of Cox's Bazar. Fifty Government Public Schools (GPS) have been sampled. Out of these, 30 were intervention schools and the balance were comparison schools. The schools have been selected randomly in the same proportion as the number of intervention schools in the districts, thus ensuring the statistical representation of the sample.
- While sampling, the diversity of the geographical locations of the schools (i.e., schools that are easily accessible by road and those that are located in remote/ difficult-to-reach areas) was ensured.
- The sample size has been calculated at the programme level using the 'differences method' formula with a finite population (confidence interval of 1.96 and estimated difference set at 5 percent) as per Cochran (1977)^[1] using the following formula:

$$\frac{(z^2)pq}{d^2}$$

p = estimated proportion of the population, set at 50% for maximum variance;

q = 1 - p;

z = standard score corresponding to the confidence interval (95%) set at 1.96;

d = estimated difference, set at 5% for this initiative

Accordingly, the sample size for treatment schools will be 390 students and that for comparison schools will be 260. In light of the fact that students were not sampled for the end-term evaluation¹¹⁰, parents from intervention (150) and comparison schools (100) were sampled.

^[1] Cochran, W. G. (1977) Sampling Techniques. 3rd Edition, John Wiley & Sons, New York.

¹¹⁰ Methdological Limitations (refer Section 1.4)

Annex 11. List of Sample Schools

<u>Upazila- Ukhiya</u>

S.No	Union	School
1	Rajapalong	Ukhiya Model Government Primary School
2	Rajapalong	Moddo Rajapalong Government Primary School
3	Rajapalong	Gohnarpara Shapi Government Primary School
4	Rajapalong	Khoirati Government Primary School
5	Rajapalong	Dailpara Government Primary School
6	Rajapalong	Aminpara Ebtedayi Madrasha
7	Holodipalong	D. Holdiapalong Government Primary School
8	Holodipalong	Rumka Government Primary School
9	Holodipalong	Nolbunia Government Primary School
10	Holodipalong	Shaleh Bulbul Government Primary School
11	Ratnapalong	Ruholladeba Government Primary School
12	Ratnapalong	Telipara Government Primary School
13	Ratnapalong	Valukia Ebtedayee Madrasha
14	Jaliapalong	Lomboripara Government Primary School
15	Jaliapalong	Motherbunia Government Primary School
16	Jaliapalong	Dailpara Government Primary School
17	Palongkhali	Balukhali Government Primary School
18	Palongkhali	Anjumanara Government Primary School

Upazila- Kutubdia

S.No	Union	Name of School
1	Uttar Dhurong	Char Dhurong Government Primary School
2	Uttar Dhurong	Teliakata Government Primary School
3	Uttar Dhurong	Baingakata Government Primary School
4	Dakhin Dhurong	Jalilia Government Primary School
5	Dakhin Dhurong	Elahia Government Primary School
6	Lemsikhali	South Lemsikhali Government Primary School
7	Lemsikhali	Central Lemsikhali Government Primary School
8	Koierbil	Koierbil G.M Government Primary School
9	Borghop	Kutubdia Model Government Primary School
10	Borghop	Middle Aliakbor Dail Government Primary School
11	Borghop	North Borghop Government Primary School
12	Aliakbor Dail	East Aliakbor Dail Government Primary School

<u>Upazila- Ramu</u>

S.No	School Code	School Name
1	91412040906	Kalaroada Government Primary School
2	91412040402	Ghonarpada Government Primary School
3	91412040411	Nonachodi Government Primary School
4	91412040501	Ramu Kendriya Government Primary School
5	91412040506	Ramu Khijari Burmese Government Primary School
6	91412040510	Paschim Merongloya Government Primary School
7	91412040101	Garjoniya Government Primary School
8	91412040105	Fakrikata Government Primary School
9	91412040203	Jhumchodi Government Primary School
10	91412040701	Rajarkul Government Primary School
11	91412040802	Panerchodha Government Primary School
12	91412040903	Dariyar Dighi Government Primary School
13	91412040303	Hasnakata Government Primary School
14	91412040503	Ramu Government Primary School
15	99412049002	Kajerbil Reg. Pvt. Primary School
16	99412049006	Ultakhali Reg. Pvt. Primary School
17	99412049010	Bado Jangchhadi Reg. Pvt. Primary School
18	99412049015	Farida Rashid Adarsh Reg. Pvt. Primary School
19	99412049203	Banolata Community Primary School
20	99412049022	Nasrat Aziya Reg. Pvt. Primary School

Annex 12. Evaluation Matrix

Table 11: Evaluation matrix

Research Questions	Key information areas and Indicators	Main Source of Data/ Information	Data Collection Method	Data Analysis Methods/ Triangulation	Evidence availability/re liability
RELEVANCE					
Did the project reach the intended beneficiaries with the right mix of assistance?	 Responsiveness of the programme in the context of Ukhiya and Kutubdia on the following aspects: Prevalent issues and concerns of affected population in light of education, nutrition, social aspects (for boys and girls) External administrative, social and political environment Infrastructure availability (water supply, toilets) and access for students (for boys and girls) 	•	Document review Workshop/ Key informant interviews (KII) with WFP programme staff, implementing partners, representatives MoPME, DPE, parents and school staff FGD with Parents and SMC members	 Narrative/ thematic analysis of secondary data Analysis of Qualitative data (KIIs and FGDs) Comparing views of GoB, WFP, implementing partners, parents and SMC members 	Strong
Is the project aligned with national government's policies and strategies including education, school feeding, safety net and national five years plan?	 Consideration of school feeding programme priorities and interventions within GoB's policy and planning frameworks such as, National School Meal policy, NPAN 2, Vision 2021, 7th five year plan and the national COVID response strategy Number of interventions and activities that fulfil the institutional and capacity building needs, supports provision of 	 NPAN 2 National School Meal policy Vision 2021 GoB COVID-19 response strategy 7th five year plan National Nutrition Policy National Social Security Strategy 	Document review Workshop/ Key informant interviews (KII) with WFP programme staff, implementing partners, representatives MoPME, DPE	Narrative/ thematic analysis of secondary data Analysis of Qualitative data (KIIs) Comparing the views of GoB and WFP.	Strong

Is the project perceived as relevant in addressing the needs of target population? Is the project perceived to be relevant during a pandemic such as COVID-19?	education, school feeding, safety net services as identified by National Nutrition Policy, National Social Security Strategy. Does the Capacity Building component address the capacity needs of the functionaries at the MoPME to implement the School Feeding Programme? Activities strengthening GoB's ongoing initiatives Considering the COVID-19 context, did the project adapt /realign its activities to support GoB in responding to the challenges? Stakeholder perceptions regarding the degree to which needs of different groups were addressed appropriately Modifications made in the implementation strategy to make the activities more responsive during the pandemic Stakeholder perceptions of relevance of the project, in the COVID-19 crisis	Data from Key Informant Interviews Data from Key Informant Interviews WFP monitoring reports	Document review IDI/FGD with parents and teachers IDI with WFP and implementing partners	Narrative/ thematic analysis of secondary data Analysis of Qualitative data (KIIs and FGDs) Comparing views of GoB, WFP, implementing partners, parents and teachers	Strong
Does the project complement other donor-funded and government initiatives?	 Extent to which the school feeding programme activities complement GoB's ongoing initiatives. Extent to which project initiatives complement initiatives undertaken by other development partners. Extent to which project initiatives complement initiatives undertaken by 	Action plans and assessment reports on activities undertaken by other development partners Data from Key Informant Interviews	Document review Workshop/ Key informant interviews (KII) with WFP programme staff, implementing partners, representatives	 Narrative/ thematic analysis of secondary data Analysis of Qualitative data (KIIs) Comparing the views of GoB, WFP, 	Fair

EFFECTIVENESS	other development partners as a response to COVID-19		MoPME, DPE and other development partners	implementing partners	
To what extent the outputs led to the realization of the expected results and outcomes – were the set targets achieved?	 Results of activities planned and undertaken (as per action plan) Results of engagement with GoB and other development partners Extent to which the capacities of representatives, GoB have been developed on: Preparation of operational guidelines for the national school feeding programme Preparation of monitoring and reporting framework for scaling up national school feeding programme Use of online database for reporting on school feeding programme for programme strengthening Operationalizing multi-sectoral committee on school feeding Integration of complementary components such as WASH, Health, Nutrition and Dietary Practices and Literacy in programme planning (at the govt. level) Developing community participation strategy and plan for implementation 	 USDA approved work plan Monthly/quarterly reports from implementing partners School attendance and enrolment records Biscuit distribution and receipt records Programme Implementation Plan (PIP and Action plan) Baseline and midterm data Programme monitoring reports SMC minutes of meetings Data from quantitative survey with school staff, teachers and parents Data from focused group discussions with mothers, and SMC members Data from Key Informant Interviews with WFP staff, representatives MoPME, DPE, implementing partners SABER-SF Country Report 2020 	Document review Workshop/ Key informant interviews (KII) with WFP programme staff, implementing partners, representatives MoPME, DPE, implementing partners Focus group discussions with mothers and SMC members Outcome reports of other similar programmes Quantitative survey with the store keeper, teachers, headmaster and parents	 Narrative/ thematic analysis of secondary data Qualitative and quantitative analysis of primary data (Klls) Methodological triangulation (Quantitative and Qualitative) Comparing the data on attendance from schools records with information received from parents Comparing the response from WFP and GoB Comparing the information on availability of infrastructure with response from parents Comparison of end term values with baseline values Analysis of school attendance, biscuit 	Strong

What was the output and were all the project activities carried out as planned? • Key enablers and barriers (both internal and external) towards achievement of results • Stakeholders' awareness and perceptions about programme interventions • Encouragement of reading habits in school and at home • Perception of parents on the read-play festival • Degree to which parents perceive that the use of new teaching techniques has aided their child's understanding of school curriculum • Perception of parents on adequacy of • Perception of parents on adequacy of • Comparison of data on performance indicators (standard and custom) with the baseline and targets (disaggregated by sex). • Monthly/quarterly endors from implementing partners • School and attendance and enrolment records • Biscuit distribution and receive the care deplay and external) towards achievement of reading habits in school and at home • Encouragement of reading habits in school and the mentor of festival • Degree to which parents perceive that the use of new teaching techniques has aided their child's understanding of primary education • Perception of parents on adequacy of • USDA approved work plan • Monthly/quarterly reports from implementing partners • School and attendance and and receiveds • Stateholders' awareness and perceptions and external) towards achievement of reports of primary education • Encouragement of reading habits in school and thome • Perception of parents on the read-play featival in the store septiments and solve the store keeper, teachers, headmaster and parents • Data from Guerdina device work plan • Nonthly/quarterly exports • School and attendance and and trecords • Biscuit distribution and received from pumplementation Plan (PlP implementation Plan (PlP implementa					distribution and	
indicators (standard and custom) with the project activities carried out as planned? • Key enablers and barriers (both internal and external) towards achievement of results • Stakeholders' awareness and perceptions about programme interventions • Stakeholders' awareness and perceptions about programme interventions • Encouragement of reading habits in school and at home o Perception of perents to read books (apart from textbooks) o Degree to which parents perceive that the use of new teaching techniques has aided their child's understanding of school curriculum • Percent of parents in target communities who can name at least three benefits of primary education • Perception of parents on adequacy of • Monthly/quarterly reports from timplementing partners. • School attendance and enrolment records of institution and receipt records • Stool attendance and enrolment records of institution and receipt records • Stakeholders' awareness and perceptions about programme interventions • Stakeholders' awareness and perceptions about programme interventions • Stakeholders' awareness and perceptions about programme interventions • Essaeline and targets (lotaggregated by sex). • Monthly/quarterly from implementing partners • School attendance and enrolment records • Biscuit distribution and receipt records • Programme • Pocus group discussions with mothers and SMC members • Outcome reports of other similar programmes • Quantitative and quantitative analysis of primary education • Porgramme monitoring reports • Programme monitoring reports • Programme monitoring reports • Data from quantitative analysis of primary education • Programme monitoring reports • Programme monitoring reports • Data from focused group discussions with mothers and SMC members • Data from focused group discussions with mothers and service and quantitative anal quanti					· · · · · · · · · · · · · · · · · · ·	
teaching materials and methods DPE, implementing Degree to which parents are satisfied with the teaching methods in school Perceptions regarding Read Play Festival,	and were all the project activities carried out as	 indicators (standard and custom) with the baseline and targets (disaggregated by sex). Key enablers and barriers (both internal and external) towards achievement of results Stakeholders' awareness and perceptions about programme interventions Encouragement of reading habits in school and at home Perception of parents on the read-play festival Degree to which parents perceive that such events have encouraged students to read books (apart from textbooks) Degree to which parents perceive that the use of new teaching techniques has aided their child's understanding of school curriculum Percent of parents in target communities who can name at least three benefits of primary education Perception of parents on adequacy of teaching materials and methods Degree to which parents are satisfied with the teaching methods in school 	 Monthly/quarterly reports from implementing partners School attendance and enrolment records Biscuit distribution and receipt records Programme Implementation Plan (PIP and Action plan) Baseline data and midterm data Programme monitoring reports SMC minutes of meetings Data from quantitative survey with, school staff, teachers and parents Data from focused group discussions with mothers, and SMC members Data from Key Informant Interviews with WFP staff, representatives MoPME, DPE, implementing partners 	Workshop/ Key informant interviews (KII) with WFP programme staff, implementing partners, representatives MoPME, DPE, implementing partners Focus group discussions with mothers and SMC members Outcome reports of other similar programmes Quantitative survey with the store keeper, teachers, headmaster	receipt records Narrative/ thematic analysis of secondary data Qualitative and quantitative analysis of primary data (KIIs) Methodological triangulation (Quantitative) Comparing the data on attendance from schools records with information received from parents Participation of women in highlighting and resolving issues during the SMC meetings. Comparing the response from school and WFP regarding community participation with response from	Strong

	effect on children and community; demand for other such provisions Degree to which programme activities have influenced parents to demand better quality of education services Degree to which parents perceive that training on health, hygiene and nutrition has influenced adoption of better health, hygiene and nutrition practices Degree to which GoB perceives the interventions from WFP have been useful in building their capacities to implement the programme independently Degree to which SMC members perceive increase in involvement and participation of women in decision-making			regarding use of new teaching techniques with response from parents • Comparison of midterm/end-term values with baseline values • Analysis of school attendance, biscuit distribution and receipt records	
In what ways was the project affected as a result of COVID-19?	 Changes in activities planned and undertaken (as per action plan), if any Changes in timelines for engagement with GoB and other development partners Effect of COVID-19 on the achievement of intended outputs and outcomes 	 Data from Key Informant Interviews with WFP staff, representatives MoPME, DPE, implementing partners WFP monitoring reports 	Document review Workshop/ Key informant interviews (KII) with WFP programme staff, implementing partners, representatives MoPME, DPE, implementing partners	 Narrative/ thematic analysis of secondary data Comparison of endterm values with midterm and baseline values Analysis of school attendance, biscuit distribution and receipt records 	
EFFICIENCY			'	,	
What was the efficiency of the programme, in terms	 Timely and complete disbursement of funds (year wise) as per the programme implementation plan 	Biscuit distribution and receipt records	Document review Workshop/ Key informant interviews	Narrative/ thematic analysis of secondary data	Strong

		1	1	,	
of transfer cost, cost per beneficiary, logistics, and timeliness of delivery?	 Timely and complete achievement of the programme outputs (year wise) Timely and complete utilization of resources by the intervention areas (geographic and thematic) Timely submission and approvals of monthly/quarterly/yearly action plans Inventory planning for biscuits and demand forecasting Timely supply (from WFP and implementing partners) and receipt (by implementing partners and schools) Use of systems and processes for monitoring interventions and feedback Degree to which implementing partners perceive the biscuit distribution process as efficient (timely availability and distribution) What effect did the COVID-19 crisis have on utilisation of resources (financial as well as human capital)? What was the effect of reallocation (if any) on the project's implementation and results? 	 Programme monitoring reports(including data from MIS) Data from quantitative survey with school staff, teachers and parents Data from Key Informant Interviews with WFP staff, representatives MoPME, DPE, implementing partners Data from focused group discussions with mothers and SMC members Financial Disbursement and Utilization Report 	(KII) with WFP programme staff, implementing partners, representatives MoPME, DPE • Quantitative survey with the store keeper, teachers, headmaster and parents • Focus group discussions with mothers and SMC members	Qualitative and quantitative analysis of primary data (KIIs), survey and FGDs Methodological triangulation (Quantitative and Qualitative analysis) Analysis of biscuit distribution, receipt records	
How efficient the operation and approach are in terms of capacity building of government towards eventual handover?	 Timely completion of planned capacity building activities Use of online MIS for (resource) planning, implementation and decision-making 	Data from Key Informant Interviews with WFP staff, representatives MoPME, DPE.	Document review Workshop/ Key informant interviews (KII) with WFP programme staff, implementing partners, representatives MoPME, DPE	 Narrative/ thematic analysis of secondary data Analysis of Qualitative data (KIIs) Comparing the views of GoB and WFP. 	Strong
SUSTAINABILITY					
What remains to be do	ne in order to achieve a full handover and nation	nally-owned school feeding p	rogramme?		_
		, 01			

Is the programme • Ownership and commitment of governme		• KII with representatives	• Narrative/ thematic	Strong
sustainable in the and school officials to take forward or add	pt • School Feeding Policy and	of MoPME and WFP	analysis of	
following areas: best practices or innovations from t	he other policy documents	• Desk Review of	secondary data	
strategy for initiative	• Programme documents	government document,	• Analysis of data	
sustainability; sound • Institutionalisation of delivery model a	nd and monitoring reports	policies and action plan	through KIIs and FGDs	
policy alignment; approaches within existing administrati	,	• Workshop/ Key	 Comparing views of 	
stable funding and structures at national and subnational levels	Interviews with WFP staff,	informant interviews	GoB and WFP	
budgeting ; quality • Capacity of the line departments at	nd representatives MoPME,	(KII) with WFP		
programme design; functionaries to ensure that the programm	ne DPE	programme staff,		
institutional functions independently	 Data from focused group 	implementing		
arrangements; local • Institutionalization of coordination	on discussions with mothers	partners,		
production and mechanisms for the independe	nt and SMC members	representatives		
sourcing; partnership implementation of the school feedi	ng	MoPME, DPE		
and coordination; programme at national and sub-nation	nal	 Focus group discussions 		
community levels		with mothers and SMC		
participation and • Institutionalization and use of online databa	se	members		
ownership? for real-time tracking at national and su	b-			
national levels				
Availability of a post-project sustainability pl	an			
(exit strategy)				
• Key enablers and barriers (both internal a	nd			
external) towards sustainability of t	he			
programme				
Effect of COVID-19 on exit strategy				
• In the context of a pandemic, how does W	FP			
plan to ensure sustainability of the project				
What progress has • Progress after approval of National Scho	ool • NPAN 2	KII with representatives	Narrative/ thematic	Strong
the government Meals Policy	 School Feeding Policy and 	of MoPME and WFP	analysis of	
made toward a) Preparation of action plan f	or other policy documents	• Desk Review of	secondary data	
developing and implementation of National School Mea		government document,	• Comparing views of	
implementing a Policy	and monitoring reports	policies and action plan	GoB and WFP	
National School Meals b) Inclusion of programme components		• Workshop/ Key		
Programme? govt. priorities/policies (NPAN2)	Interviews with WFP staff,	informant interviews		
	representatives MoPME,	(KII) with WFP		
	DPE	programme staff,		

Are local communities fully involved in and contributing toward school feeding and education activities?	 Budgetary provisions/commitments by GoB to implement the programme independently (inclusion in revenue budget) to ensure a) Provision of hot meals b) Supporting infrastructure requirements at school level (kitchen, storeroom/WASH infrastructure) What changes (if any) have been made to the timelines and modalities in the process of handing over to GoB, after the advent of the pandemic? Preparation and operationalization of community engagement strategy Community involvement in monitoring and existence/use of feedback mechanism Community participation in school management and biscuit distribution 	NPAN 2 School Feeding Policy and other policy documents Programme documents and monitoring reports Data from Key Informant Interviews with WFP staff, representatives MoPME, DPE Data from focused group discussions with mothers and SMC members	 KII with representatives of MoPME and WFP Desk Review of government document, policies and action plan Workshop/ Key informant interviews (KII) with WFP programme staff, implementing partners, representatives MoPME, DPE Focus group discussions with mothers and SMC members 	Narrative/ thematic analysis of secondary data Analysis of data through KIIs and FGDs Comparing views of GoB and WFP Comparing views of WFP and schools with SMC and parents	Strong
IMPACT					
How did the project contribute to observed impacts? Have there been any unintended	 Number of students regularly (80%) attending USDA supported classrooms/schools Number of school administrators and officials in target schools who demonstrate use of new techniques or tools as a result of USDA assistance 	 School attendance and enrolment records Biscuit distribution and receipt records 	 Document review Storeroom observation Workshop/ Key informant interviews (KII) with WFP programme staff, 	 Narrative/ thematic analysis of secondary data Qualitative and quantitative analysis of primary data (KIIs) 	Strong

outcomes. either positive or negative? What internal and external factors affected the project's ability to deliver impact? Have the outcomes been specifically affected by COVID-19? What are spillover effects of the project? Are local communities (PTA, farmers groups, etc.) fully involved in and contributing toward school feeding?

- Number of teachers/educators/teaching assistants in target schools who demonstrate use of new and quality teaching techniques or tools as a result of USDA assistance
- Number of students enrolled in school receiving USDA assistance
- Number of public-private partnerships formed as a result of USDA assistance
- Value of new public and private sector investments leveraged as a result of USDA assistance
- Number of social assistance beneficiaries participating in productive safety nets as a result of USDA assistance
- Number of individuals who demonstrate use of new child health and nutrition practices as a result of USDA assistance
- Number of individuals who demonstrate use of new safe food preparation and storage practices as a result of USDA assistance
- Number of schools using an improved water source
- Number of schools with improved sanitation facilities
- Percent of students who, by the end of two grades of primary schooling, demonstrate that they can read and understand the meaning of grade level text
- Degree to which community and school administration perceives the impact of programme activities in improving attendance, reading abilities, increased adoption of better health, hygiene and nutrition practices

- Programme Implementation Plan (PIP and Action plan)
- Baseline and midterm evaluation report
- Programme monitoring reports
- SMC minutes of meetings
- Data from quantitative survey with school staff, teachers and parents
- Data from focused group discussions with mothers, and SMC members
- Data from Key Informant Interviews with WFP staff, representatives MoPME, DPE, implementing partners

- implementing partners, representatives MoPME, DPE, implementing partners
- Focus group discussions with mothers and SMC members
- Outcome reports of other similar programmes
- Quantitative survey with the store keeper, teachers, headmaster and parents

- Methodological triangulation (Quantitative and Qualitative)
- Comparing the data on attendance from schools records with information received from parents
- Comparing the data received from school on storage management practices with observation
- Comparing the response from WFP and GoB
- Comparing the information on availability of infrastructure with response from parents
- Comparison of end term values with midterm with baseline values
- Analysis of school attendance, biscuit distribution and receipt records
- Analysis of SMC minutes of meeting

Support from GoB to ensure infrastructural		
availability (for creating an enabling		
environment) to achieve impact		
• Extent of community engagement by		
SMC/school administration for supporting SFP		
activities and achievement of desired results		
• Extent of community involvement in		
supporting SFP activities and achievement of		
desired results		
• Unintended impact on any difference of		
impact on girls and boys		

Annex 13. Data Collection Tools

The table below maps the indicators with the type of tools and the questions. The quantitative and qualitative tools have also been presented in this annex.

It is important to highlight that on account of schools being closed and students not considered as a respondent category, it will be difficult to collect data on some of the indicators. For such indicators, it is proposed that midterm values are considered for the end term evaluation. Since interactions with children will not be carried out during data collection, tools such as the student questionnaire, student FGD guide, EGRA tool and Classroom Observation will not be administered.

*Indicators for which values collected during the mid-term will be used for the end-term evaluation

Table 12: Mapping of the indicators with the type of tools and the questions

	apping of the indicators with the ty			
Standard Indicator	Performance Indicator	Source	Type of	Question No.
Number			Questionnaire	
	Number of students regularly	Drim any cum (a)	School	Questions 96, 97
1	Number of students regularly (80%) attending USDA supported	Primary survey	Questionnaire	Questions 86, 87
	classrooms/schools		Questionnaire	
2	Number of textbooks and other	WFP monitoring	School	Questions 7,8
	teaching and learning materials	reports	Questionnaire	Questions 7,0
	provided as a result of USDA	Primary survey	Teacher	Question 14
	assistance	Trimary Sarvey	Questionnaire	Question 14
3	Number of school administrators	WFP monitoring	School	Question 85
	and officials in target schools who	reports	Questionnaire	Q
	demonstrate use of new	Primary survey	Headmaster	Questions 4,5
	techniques or tools as a result of		Questionnaire	,
	USDA assistance			
4	Number of school administrators	WFP monitoring	School	Questions 85
	and officials trained or certified as	reports	Questionnaire	
	a result of USDA assistance	Primary survey	Headmaster	Questions 2,3
			Questionnaire	
5	Number of	Primary survey	School	Question 85
	teachers/educators/teaching		Questionnaire	
	assistants in target schools who		Teacher	Questions 11, 12, 13
	demonstrate use of new and		Questionnaire	Questions 4,5
	quality teaching techniques or		Headmaster	
	tools as a result of USDA assistance		Questionnaire	
6	Number of	WFP monitoring	School	Question 85
	teachers/educators/teaching	reports	Questionnaire	Question os
	assistants trained or certified as a	Primary survey	Teacher	Questions 9, 10
	result of USDA assistance	33,703	Questionnaire	Questions 2,3
			Headmaster	
			Questionnaire	
7	Number of educational facilities	WFP monitoring	School	Questions 14, 20, 21,55
	(i.e. school buildings, classrooms,	reports	Questionnaire	
	and latrines)	Primary survey		
	rehabilitated/constructed as a			
	result of USDA assistance			
8	Number of students enrolled in	WFP monitoring	School	Questions 80, 81
	school receiving USDA assistance	reports	Questionnaire	
		Primary survey		

9	Number of Parent-Teacher Associations (PTAs) or similar "school" governance structures supported as a result of USDA assistance	Primary survey	School Questionnaire	Questions 57,58,71,72
10	Number of public-private partnerships formed as a result of USDA assistance	Secondary; WFP monitoring reports		
11	Value of new public and private sector investments leveraged as a result of USDA assistance	Secondary; WFP monitoring reports		
12	Number of educational policies, regulations and/or administrative procedures in each of the following stages of development as a result of USDA assistance: Stage 1: Analysed Stage 2: Drafted and presented for public/stakeholder consultation Stage 3: Presented for legislation/decree Stage 4: Passed/Approved Stage 5: Passed for which	Secondary; WFP monitoring reports		
15	implementation has begun Number of daily school meals (breakfast, snack, lunch) ¹¹¹ provided to school-age children	Primary survey	School Questionnaire Storekeeper	Questions 53,79 Question 37
16	as a result of USDA assistance Number of school-age children receiving daily school meals (breakfast, snack, lunch) ¹¹² as a result of USDA assistance	Primary survey	Questionnaire School Questionnaire Storekeeper Questionnaire	Questions 53,83 Question 37
17	Number of social assistance beneficiaries participating in productive safety nets as a result of USDA assistance	Secondary; WFP monitoring reports		
18	Number of individuals trained in child health and nutrition as a result of USDA assistance	Primary Survey WFP; monitoring reports	School Questionnaire Parents Questionnaire	Questions 34,39,40,41,54, 85 Questions40,41
19	*Number of individuals who demonstrate use of new child health and nutrition practices as a result of USDA assistance	Primary survey Mid Term value	Parent Questionnaire	Questions 33,34,35,37
20	Number of individuals trained in safe food preparation and storage as a result of USDA assistance	WFP monitoring reports Primary survey	School Questionnaire Store Keeper Questionnaire	Question 85 Questions 9,10
21	Number of individuals who demonstrate use of new safe food preparation and storage practices as a result of USDA assistance	WFP monitoring reports Primary survey	School Questionnaire Store Keeper Questionnaire	Question 85 Questions 7,8,11

¹¹¹ School Feeding Programme in Bangladesh provides biscuits. Hence, data will be obtained is for number of biscuits provided to school age children as a result of USDA.

112 Data will be collected for number of children receiving biscuits as a result of USDA assistance.

22	Number of schools using an improved water source	WFP monitoring reports Primary survey	School Questionnaire	Question 10
23	Number of schools with improved sanitation facilities	WFP monitoring reports Primary survey	School Questionnaire	Question 17
24	Number of students receiving deworming medication(s)	WFP monitoring reports Primary survey	School Questionnaire	Questions 54
26	*Percent of students who, by the end of two grades of primary schooling, demonstrate that they can read and understand the meaning of grade level text	Secondary; RtR monitoring reports Midterm Value		
27	Number of individuals benefiting directly from USDA-funded interventions	WFP monitoring reports		
28	Number of individuals benefiting indirectly from USDA-funded interventions	WFP monitoring reports		
Custom				
2	Percent of teachers in target schools who attend and teach school at least 90 percent of scheduled school days per school year	WED monitoring	The data for this indicator could not be collected in midline evaluation due to government's circular that restricts access of teacher's attendance data outside the education department. For the end term evaluation as well no data can be reported.	Question 6.7.9
	Number of classroom libraries (book shelves with books) established as a result of USDA assistance	WFP monitoring reports Primary survey	School Questionnaire	Question 6,7,8
3	*Percent of students in classrooms identified as attentive by their teachers	Midterm value		
4	*Average number of school days missed by each student due to illness (for each school and in aggregate)	Midterm value		
5	Percent of parents in target communities who can name at least three benefits of primary education	Primary survey	Parent Questionnaire	Question 12

		<u> </u>	Г	
6	*Percent of students who can identify at least three key health and hygiene practices	Midterm value		
7	Percent of storekeepers who can identify at least three safe storage practices	Primary survey	Storekeeper Questionnaire	Questions 11, 29-36
9	Number of 'Little Doctor' students supported by WFP	WFP monitoring reports Primary survey	School Questionnaire	Question 38
11	Number of meetings/workshops/training sessions held for institutional capacity to implement SF as a result of USDA assistance	Secondary; WFP monitoring reports		
12	Number of pilot initiatives supported to design SF modalities as a result of USDA assistance	Secondary; WFP monitoring reports		
13	Number of government staff trained as a result of USDA assistance	Secondary; WFP monitoring reports		
14	Number of technical training for system development for service/food procurement, quality control, supply chain, and strengthened online database system and gender mainstreaming in programme as a result of USDA assistance	Secondary; WFP monitoring reports		
15	Number of schools supported by the Government with school feeding as a result of USDA assistance	Secondary; WFP monitoring reports		
16	Number of social mobilization/community meetings as a result of USDA assistance	Secondary; WFP monitoring reports		
17	Number of community mobilization workshops organized as a result of USDA assistance	Secondary; WFP monitoring reports		
18	Number of teachers, parents and school management committee members attended the community mobilization workshops	Secondary; WFP monitoring reports Primary Survey	Parents Questionnaire Teachers Questionnaire	Question 39 Questions 22

1. SCHOOL QUESTIONNAIRE

	TOOL QUESTIONNAIRE					
IN	TERVIEW INFORMATION					
		Ukhiya	1			
A1.	Name of the sub-district/Upazila	Kutubdia	2			
		Ramu	3			
A2.	Name of the village					
A3.	Name of the school					
A4.	School code					
		Pre-school	1			
	Number of grades in the school	Class 1	2			
A5.		Class 2	3			
A5.	Multiple responses possible	Class 3	4			
		Class 4	5			
		Class 5	6			
			В	oys Girls		
	Number of children in the cabool	Pre-school				
A6.	Number of children in the school (Please note from school records) Primary					
			N	lale Female		
A7.	Number of teachers	Pre-school				
,	Trainiber of teachers	Primary				
A8.	Date of visit (dd/mm/yy)					
A9.	Time of survey (in am/pm)	Morning	1			
A3.	Time of survey (in annipin)	Afternoon	2			
A10.	Name of the supervisor					
A11.	Name of the enumerator					
	Designation of the person being interviewed	School princ master	ipal/head	1		
A12.	(Multiple responses possible)	School vice-princip	al	2		
		School teacher		3		
A13.	Name of the head master / teacher					
A14.	Phone number of the headmaster					
		Urban	1	1		
A15.	Area type	Rural		2		
		Peri-urban	3	3		

SC	HOOL FACILITIES			
S.No.	Question	Options	Codes	Skip
Fo	r each facility that is present, OBSERVE the		de accordingly.	
Asi	k For Both Programme And Comparison School	S		
1.	Number of classrooms in the school			
	Does the school have a separate classroom	Yes	1	Go to 4
2.	for each grade? (considering 2 shifts separately)	No	2	
0	If no, then how many such grades are	Morning	!	No.
3.	sharing their classroom with other grades?	Afternoon	!	No.
4.	Does the school have a Library?	Yes	1	
		No	2	Go to 6
5.	If yes, how many supplementary books does the school have in the library? (No. of books from the library records)			
6.	Does the school have Classroom Libraries?	Yes	1	
		No	2	
7.	Has the school received books from any	Yes	1	
	organization?	No	2	Go to 9
		RtR/WFP/MA/ PSA ¹¹³	RIC/Y 1	
		Government	2	
		Institutes/Coll	eges 3	
8.	If yes, what is the name of the organization?	Donated individuals/ar other NGOs	by 4	
		Don't Know	5	
		Others (specif	īy)	
		Inside s premises	chool 1	
9.	Does the school have a source of drinking water for students near or at school?	•	chool 2	
		No drinking facility	water 3	Go to 13
		Tap water	1	
		Bottled water		
		RO plant v	within 3	
10.	What is the main source of drinking water?	Borehole	4	
- •		Protected dug		
		Unprotected		
		Protected spr		
		Unprotected	spring 8	

¹¹³ RtR: Room to Read, WFP: World Food Programme, MA: Muslim Aid, YPSA: Young Power in Social Action, Resource Integration Centre

		Rainwater	9	
		collection		
		Rivers or ponds	10	
		Vendor-provided	11	
		water		
		Tanker truck water	12	
		Other (Specify)		
		Yes	1	
11.	Has the water been treated for drinking by	No	2	
11.	boiling etc.?	Don't know	3	
		Not required	4	
	Is this drinking water available during all	Only available during	1	
12	times of the day as well?	lunch hour		
	(Ask as well as observe by going to the	Available during all	2	
	drinking water facility)	times of the day		
		Buy Bottled water	1	
	If No how do the majority of students ===	from shops	<u> </u>	
	If No, how do the majority of students get	Children carry water	2	
13.	drinking water during school hours?	from home		
13.		Cot water from		
		Get water from	3	
		neighbours		
		Other (Specify)		
	Has any water supply systems been		1	
1.4	Has any water supply systems been	Yes	1	
14.	rehabilitated / constructed with	No	2	
	WFP/support?	No	2	
15.	Does the school have a common Hand	Yes	1	
13.	Washing facility?	No	2	
	Do the students wash their hands using the	Yes	1	
16.	Hand Washing facility at school? (as per	No	2	
	your observation)	INU	۷	
17	Does the school have a functioning toilet	Yes	1	
17.	for the students?	No	2	
10	Are there separate toilets for boys and	Yes	1	
18.	girls?	No	2	
10	How many toilets are thora?	A. Total toilets /		
19.	How many toilets are there?	B. Functional toilets		
	Are there toilets which have been	Yes	1	
20.	rehabilitated / constructed with WFP			
	support?	No	2	
	Has the school been provided with needed	Yes	1	
21	pumps and motors to improve water	103	•	
	systems through WFP support?	No	2	
		110	۷	

22. For eac	h functioning toilet, ask the fo	ollowing set of questi	ons (WASH) Red	cord through	Observation					
Functioning Toilet	Type of toilet 1. Flush or pour/flush facilities connected to a: (Piped sewer, septic, pit latrine) 2. pour/flush toilets without a sewer connection toi 3. Pit latrines with a slab gir 4. Pit latrines Bo without Gir	the ilet for Is the ys or toilet	Does the water in use? Yes, pip connection Yes, water container	toilet have nside for ed water on1 r kept in a	Does the toilet have a mug?		Do the toilets have hand washing facilities within the school? Yes: 1 No: 2	Does the hand washing facility have continuous water supply? Yes: 1 No: 2	Does the hand washing facility have soap? Yes: 1 No: 2	How often is it a challenge to have sufficient water for the hand washing facility? Never=1 Rarely=2 Sometimes =3 Always=4
2										
3										
4										
5										
		nin the No vashing Yes		1 2 1		Go to 27		1	l	
	24. facility have cont water supply?	tinuous No		2						

25	Does the hand washing	Yes	1	
25.	facility have soap?	No	2	
		Never	1	
	How often is it a challenge to have sufficient water for the	Rarely	2	
	hand washing facility?	Sometimes	3	
)	Always	4	

SC	SCHOOL GARDEN and LITTLE DOCTORS					
S.No.	Question	Options	Code s	Skip		
0	l nly Ask For Programme Schools. Not to B	Be Asked in Comparison Schools				
27	Does the school have a vegetable garden? Ask the school head to show you the school garden. Only after observing the school garden, mark the correct answer.	Yes	1			
27.		No	2	Go to 41		
28.	Has there been any training on establishing and maintenance of	Yes	1			
20.	vegetable garden?	No	2	Go to 30		
29.	If yes, who has provided the training?	WFP/MA/YPSA/RIC Government Any other, please specify	2			
30.	Is there any vegetable/fruit sown or	Yes	1			
50.	growing in the garden	No	2	Go to 32		
31.	Write the names of the vegetables/fruits that you see have planted in the school garden.					
		Soil is not fertile	1			
		Don't have anyone to take care of the garden	2			
		Have not received any training	3			
32.	If no, What are the reasons?	There was no protection from cattle The training content	4			
		was not enough to learn gardening	5			
		Trainer was not good Any other, please specify	6			
33.	What is the source of water for irrigating the school garden?	Water supply not available River/stream/canal Pond within the school Pond outside of the school premises Rainwater Piped water from the district administration	1 2 3 4 5 6			
24		Others (specify)	4			
34.		Never	1			

	How often is it a challenge to have	Rarely	2	
	sufficient water for the garden?	Sometimes	3	
	Samelent water for the garden:	Always	4	
35.	Have any "Little Agriculturists" been identified for vegetable —	Yes	1	
<i>33</i> .	gardens?	No	2	Go to 41
		Boys (in 2020)		
		Boys (in 2019)		
36.	If yes, how many? (Specify number). Also capture the same for previous	Boys (in 2018)		
50.	years	Girls (in 2020)		
		Girls (in 2019)		
		Girls (in 2018)		
37.	Has there been any training	Yes	1	
	provided to the little agriculturists?	No MEDIMA (VDSA /DIC	2	
	Who has provided training to Little	WFP/MA/YPSA/RIC Government	2	
38.	Who has provided training to Little Agriculturists?	Any other, please		
	063.63555.	specify		
		Cultivation practices, setting up and maintenance of school garden	1	
39.	On what all aspects have they been provided training?	Nutritional value of fruits and vegetables	2	
		Healthy meal preparation	3	
		Any other, please specify		
		Setting up and maintenance of school garden	1	
40.	What are the activities that Little Agriculturists perform?	Disseminating information of nutritional value of fruits and vegetables	2	
	(Multiple responses possible)	Supporting healthy meal preparation	3	
		Any other, please specify		
41.	Have any "Little Doctors" been identified in the school?	Yes	1	
		No	2	Go to 48
		Boys (in 2020)		
	If yes how many? (Specify number)	Boys (in 2019)		
42.	If yes, how many? (Specify number). Also capture the same for previous	Boys (in 2018)		
⊤∠.	years	Girls (in 2020)		
		Girls (in 2019)		_
		Girls (in 2018)		

	Has there been any training	Yes	1	
43.	Has there been any training provided to Little Doctors?	No	2	Go to 46
		WFP/MA/YPSA/RIC	1	
44.	Who has provided training to Little	Government	2	
44.	Doctors?	Any other, please specify		
		Health and hygiene practices	1	
45.	On what all aspects have they been provided training?	Delivery and administration of deworming tablets	2	
	(Multiple response possible)	Conducting health check ups	3	
		Any other, please specify		
	What are the activities that Little	Support in delivery and administration of deworming tablets	1	
46.	Doctors perform? (Multiple response possible)	Support in Health Check-ups	2	
		Any other, please specify		
		Once a month	1	
47.		Once in 3 months	2	
	What is the frequency of support?	Once in 6 months	3	
	villacis the frequency of support:	Once in a year	4	
		Any other, please specify		

SCHOOL FEEDING PROGRAMME								
S.No.	Question	Options	Codes	Skip				
On	nly Ask For Programme Schools. Not 1	To Be Asked To Comparison Schools.						
48.	How many days was the school open in the January 2020? (before COVID-19)	Days						
49.	In the month of January 2020, how many days were school biscuits provided to the students?	Days						
		No biscuits available due to delay in delivery of stock	1					
	What are the main challenges your school has faced in regularly providing fortified	No adequate supply of biscuits	2					
50.	biscuits? (pre COVID-19)	Students do not like the biscuits	3					
	Multiple responses possible.	Frequent absenteeism of storekeeper	4					
		Others (specify)						
51.	Have you faced any challenges in regular supply of biscuits to	No biscuits available due to delay in delivery of stock	1					
	school during COVID-19 period?	No adequate supply of biscuits	2					

	Is yes, what were the main challenges					
	Multiple responses possible.					
	Does your school have a separate	Yes, within th Yes, outside		chool	1	
52.	storage room/facility to store the fortified biscuits?	premises	e the so	Chool	2	
		No			3	
		In a class roo	m		1	
		In teacher's r	oom		2	
53.	If no, then where are the biscuits stored?	Open space			3	
	Multiple response possible	In the house head/teacher		hool/	4	
		Neighbour's l	nouse		5	
		Others (Speci	ify)		6	
54.	Does the school have a Pest Management Plan for their food	Yes			1	
	storage facilities?	No			2	
	Does the storage room have	Yes			1	
55.	wooden pallets above the ground for storage of	No			2	
33.	commodities? (through observation)	Could not ob	serve		3	
	Has the storage room/s been	Yes			1	
56.	rehabilitated / constructed with WFP/USDA support?	No			2	
57.	Since when is the school receiving support from the school feeding programme supported by WFP? Ask for the year in which the WFP support started. Accordingly calculate the number of years till the time of survey (that is 2019).	ear and m Year ars Mo	!	months, have not	for years and if the school received any yet, but will	
58.	What type of support is the school year? (Ask the Headmaster about all the additional support)	_				
59.	Type of support		Yes=1	No=2	2:	ernment R/MA/YPSA.RI rs
	1. Fortified biscuits for the stude	1	2			
	2. Textbooks		1	2		
	3. School gardening support		1	2		

5. Infrastructure (library/playground/classroom etc.) 6. Teaching materials / guidelines 7. Water supply for drinking 8. Water supply for toilets 9. Water supply for school garden 10. Training for teachers / administrators / support 11. Receiving deworming medication(s) 12. Training for students / parents / others 13. Any other, specify Other than WFP/YPSA/RtR/MA/RIC is this school currently benefitting from any other project with a partner, for example an MGO, charity, private company or the government? Water, hygiene and sanitation (WASH) Education / enrolment (general) Education / enrolment (girls) What type of project or projects is the school participating in? Multiple responses possible School Management Committee Ask For Both Programme And Comparison Schools Does the school have a School Management Committee (SMC)? Ask For Both Programme And Comparison Schools Does the school have a School Management Committee (SMC)? All Has the SMC received any form of training/workshop? No 2 Go to 67 WEP/YPSA/MA/RtR/RIC 1		4. Infrastructure support (toilet/s	store roo	om etc.)	1	2	
(library/playground/classroom etc.) 6. Teaching materials / guidelines 7. Water supply for drinking 1 2 8. Water supply for toilets 1 2 9. Water supply for school garden 1 1 2 10. Training for teachers / administrators / support staff 11. Receiving deworming medication(s) 1 2 12. Training for students / parents / others 1 3. Any other, specify Other than WFP/YPSA/RtR/MA/RIC is this school currently benefitting from any other project with a partner, for example and NGO, charity, private company or the government? Water, hygiene and sanitation (WASH)) 1 Education / enrolment (general) 1 Education / enrolment (general) 2 Education / enrolment (girls) What type of project or projects is the school participating in? Multiple responses possible Nutrition 4 Anti-malaria or anti-Dengue (mosquito nets etc.) Others (specify) School Management Committee Ask For Both Programme And Comparison Schools 62. Management Committee (SMC)? 63. How many members are there in the SMC? Male Female Total Female Total No 2 Go to 67 No 2 Go to 67 No 2 Go to 67		5. Infrastructure			1		
7. Water supply for drinking 8. Water supply for toilets 9. Water supply for school garden 10. Training for teachers / administrators / support staff 11. Receiving deworming medication(s) 12. Training for students / parents / others 13. Any other, specify Other than WFP/YPSA/RER/MA/RIC is this school currently benefitting from any other project with a partner, for example an NGO, charity, private company or the government? No 2 Water, hygiene and sanitation (WASH)) Education / enrolment (general) [f yes, then ask: What type of project or projects is the school participating in? Multiple responses possible If yes, then ask: What type of project or projects is the school participating in? Multiple responses possible School Management Committee Ask For Both Programme And Comparison Schools Does the School have a School Management Committee (SMC)? 62. Management Committee Ask For Both Programme And Comparison Schools No 2 School Management Committee Ask For Both Programme And Comparison Schools No 2 63. How many members are there in the SMC? 64. Has the SMC received any form of training/workshop? If yes, who has provided the WEP/YPSA/MA/RtR/RIC WEP/YPSA/MA/RtR/RIC 1			1	2			
8. Water supply for toilets 9. Water supply for school garden 10. Training for teachers / administrators / support staff 11. Receiving deworming medication(s) 12. Training for students / parents / others 13. Any other, specify Other than WFP/YPSA/RtR/MA/RIC is this school currently benefitting from any other project with a partner, for example an NGO, charity, private company or the government? No Water, hygiene and sanitation (WASH)) Education / enrolment (general) Education / enrolment (general) Education / enrolment (girls) Nutrition 4 Anti-malaria or anti-Dengue (mosquito nets etc.) Others (specify) School Management Committee Ask For Both Programme And Comparison Schools Does the school have a School Management Committee (SMC)? 63. How many members are there in the SMC? 64. Has the SMC received any form of training/workshop? If yes, who has provided the WEP/YPSA/MA/RtR/RIC 1			1	2			
9. Water supply for school garden 10. Training for teachers / administrators / support staff 11. Receiving deworming medication(s) 12. Training for students / parents / others 13. Any other, specify Other than WFP/YPSA/RtR/MA/RIC is this school currently benefitting from any other project with a partner, for example an NGO, charity, private company or the government? No 2 Water, hygiene and sanitation (WASH) Education / enrolment (general) Education / enrolment (grifs) What type of project or projects is the school participating in? Multiple responses possible School Management Committee Ask For Both Programme And Comparison Schools Does the school have a School Management Committee (SMC)? Both Water Nygiene and sanitation (WASH) Education / enrolment (grifs) Nutrition Anti-malaria or anti-Dengue (mosquito nets etc.) Others (specify) School Management Committee Ask For Both Programme And Comparison Schools Ves 1 No 2 Male Female Total Has the SMC received any form of training/workshop? If yes, who has provided the WEP/YPSA/MA/RtR/RIC 1							
10. Training for teachers / administrators / support staff 11. Receiving deworming medication(s) 12. Training for students / parents / others 13. Any other, specify Other than WFP/YPSA/RtR/MA/RIC is this school currently benefitting from any other project with a partner, for example and sanitation (WASH) If yes, then ask: What type of project or projects is the school participating in? Multiple responses possible Water, hygiene and sanitation (WASH) Education / enrolment (girls) Education / enrolment (girls) Nutrition 4 Anti-malaria or anti-Dengue (mosquito nets etc.) Others (specify) School Management Committee Ask For Both Programme And Comparison Schools Does the school have a School Management Committee (SMC? 63. How many members are there in the SMC? Has the SMC received any form of training/workshop? If yes, who has provided the WFP/YPSA/MA/RtR/RIC 1 2 2 3 Water, hygiene and sanitation (WASH) Education / enrolment (girls) Anti-malaria or anti-Dengue (mosquito nets etc.) Others (specify)					•		
staff 11. Receiving deworming medication(s) 12. Training for students / parents / others 13. Any other, specify Other than WFP/YPSA/RtR/MA/RIC is this school currently benefitting from any other project with a partner, for example and sanitation (WASHI) If yes, then ask: What type of project or projects is the school participating in? Multiple responses possible School Management Committee Ask For Both Programme And Comparison Schools Does the school have a School Management Committee (SMC)? 63. How many members are there in the SMC? If yes, who has provided the WFP/YPSA/MA/RtR/RIC 1 2 Water, hygiene and sanitation (WASHI) Education / enrolment (girls) 1 2 Water, hygiene and sanitation (WASHI) Education / enrolment (girls) 1 2 Water, hygiene and sanitation (WASHI) Education / enrolment (girls) 1 2 Water, hygiene and sanitation (WASHI) Education / enrolment (girls) 1 2 Water, hygiene and sanitation (WASHI) Education / enrolment (girls) 1 2 Water, hygiene and sanitation (WASHI) 1 2 Water, hygiene and sanitation (WASHI) Education / enrolment (girls) School Management (girls) Others (specify) School Management Committee Ask For Both Programme And Comparison Schools Ves 1 No 2 Male Female Total 1 3 Water, hygiene and sanitation (WASHI) 1 4 Anti-malaria or anti-Dengue (mosquito nets etc.) Others (specify) School Management Committee (SMC)? Wes 1 No 2 Go to 67				/ support	1 	2	
12. Training for students / parents / others 1 2 13. Any other, specify Other than WFP/YPSA/RtR/MA/RIC is this school currently benefitting from any other project with a partner, for example an NGO, charity, private company or the government? No 2 Water, hygiene and sanitation (WASH) Education / enrolment (general) Education / enrolment (girls) Nutrition 4 Anti-malaria or anti-Dengue (mosquito nets etc.) Others (specify) School Management Committee Ask For Both Programme And Comparison Schools Does the school have a School Management Committee (SMC)? Yes 1 1 Yes 1 1 Yes 1 Anti-malaria or anti-Dengue (mosquito nets etc.) Others (specify) School Management Committee Ask For Both Programme And Comparison Schools Per I Management Committee Ask For Both Programme And Comparison Schools And I Management Committee Ask For Both Programme And Comparison Schools Total And I Male Female Total Yes 1 No 2 Go to 67 If yes, who has provided the WEP/YPSA/MA/RtR/RIC 1			Strators	7 Support	1	2	
13. Any other, specify Other than WFP/YPSA/RtR/MA/RIC is this school currently benefitting from any other project with a partner, for example an NGO, charity, private company or the government? No Water, hygiene and sanitation (WASH)) Education / enrolment (general) What type of project or projects is the school participating in? Multiple responses possible School Management Committee Ask For Both Programme And Comparison Schools Does the school have a School Management Committee (SMC)? No 2 Water, hygiene and sanitation (WASH)) Education / enrolment (girls) Nutrition 4 Anti-malaria or anti-Dengue (mosquito nets etc.) Others (specify) School Management Committee Ask For Both Programme And Comparison Schools No 2 Male Female Total How many members are there in the SMC? No 2 Go to 67		11. Receiving deworming medicat	tion(s)		1	2	
Other than WFP/YPSA/RtR/MA/RIC is this school currently benefitting from any other project with a partner, for example an NGO, charity, private company or the government? If yes, then ask: What type of project or projects is the school participating in? Multiple responses possible Wes Management Committee		12. Training for students / parents	s / other	·S	1	2	
school currently benefitting from any other project with a partner, for example an NGO, charity, private company or the government? No 2 No 2		13. Any other, specify					
government? No 2 Water, hygiene and sanitation (WASH)) 1 Education / enrolment (general) 2 Education / enrolment (girls) 3 Multiple responses possible Multiple responses possible Nutrition 4 Anti-malaria or anti-Dengue (mosquito nets etc.) Others (specify) School Management Committee Ask For Both Programme And Comparison Schools Yes 1 No 2 No 2 Male Female Total Total No 2 Go to 67 If yes, who has provided the WFP/YPSA/MA/RtR/RIC 1 Water, hygiene and sanitation (WASH)) 1	60.	school currently benefitting from other project with a partner, for exa	n any ample	Yes			1
Sanitation (WASH))			or the	No			2
Education / enrolment (general) 2 Education / enrolment (general) 3 3							1
If yes, then ask: What type of project or projects is the school participating in? Multiple responses possible Nutrition 4			-	Education / enrolment			2
What type of project or projects is the school participating in? Anti-malaria or anti-Dengue (mosquito nets etc.)		Mary discounts	-	Education / enrolment			3
Anti-malaria or anti- Dengue (mosquito nets etc.) School Management Committee Ask For Both Programme And Comparison Schools Does the school have a School Management Committee (SMC)? 43. How many members are there in the SMC? How many members are there in the SMC? Has the SMC received any form of training/workshop? If yes, who has provided the Management Committee (SMC) No 2 Go to 67	61.	What type of project or projects i	-			4	
School Management Committee Ask For Both Programme And Comparison Schools Does the school have a School Management Committee (SMC)? How many members are there in the SMC? Has the SMC received any form of training/workshop? Has the SMC received any form of training/workshop? If yes, who has provided the WFP/YPSA/MA/RtR/RIC No Schools Yes 1 No 2 Go to 67				Dengue (mosquito nets			5
Ask For Both Programme And Comparison Schools Does the school have a School Management Committee (SMC)? How many members are there in the SMC? Has the SMC received any form of training/workshop? If yes, who has provided the Does the school have a School Yes 1 No 2 Male Female Total Yes 1 No 2 Go to 67			Other	s (specify)			
62. Does the school have a School Management Committee (SMC)? 63. How many members are there in the SMC? 64. Has the SMC received any form of training/workshop? 65. If yes, who has provided the Management Committee No 2 Male Female Total No 2 Go to 67	School	Management Committee					
62. Management Committee (SMC)? No 2 63. How many members are there in the SMC? Female Total 64. Has the SMC received any form of training/workshop? Yes 1 No 2 Go to 67 If yes, who has provided the WFP/YPSA/MA/RtR/RIC 1	Ask For	Both Programme And Comparison S	Schools				
(SMC)? No 2 Male Female Total Has the SMC received any form of training/workshop? If yes, who has provided the No 2 Male Female Total Yes 1 No 2 Go to 67	62		Yes			1	
63. How many members are there in the SMC? Female Total Has the SMC received any form of training/workshop? If yes, who has provided the Female Total Yes No 2 Go to 67	62.		No			2	
63. in the SMC? Total Has the SMC received any form of training/workshop? If yes, who has provided the WFP/YPSA/MA/RtR/RIC 1		How many members are there	-				
64. Has the SMC received any form of training/workshop? Has the SMC received any form of training/workshop? Yes	63.						
64. of training/workshop? No 2 Go to 67 If yes, who has provided the WFP/YPSA/MA/RtR/RIC 1		Has the SMC received any form				1	
ii yes, wile has provided the	64.					2	Go to 67
65 training/conducted the Government 2			-		/RIC		1
workshop? Others, please specify 3	65.	training/conducted the Go					
66. Health, Hygiene and Nutrition awareness	66.	, - - -	Health	, Hygiene	and		

		Cabaaliafiaatii	1 2		1
		School infrastructure	2	_	
		School Feeding	3		
		Programme Ouglity of education	4	_	
	If provided by	Quality of education Environment		\dashv	
	WFP/YPSA/MA/RtR/RIC what	Education	5		
	were the aspects?	Gender	6	=	
		School Management	7	=	
		Any others, please		=	
		specify			
	Does the CMC have plant for	Yes	1		
67.	Does the SMC have plans for regular meetings?			6.4	60
	regular meetings?	No	2	Go to	69
			No. of		
	What is the frequency of		planned		
68.	planned meeting per		meeting		
	academic year?		s		
60	How many times did the				
69.	committee actually meet in				
	the last one year? How many members				
70.	How many members attended the last meeting?				
	How many female members				
71.	attended the last meeting?				
	Do you maintain minutes of				
	the meeting?				
	the meeting.	Yes	1		
72.	Please validate it by checking				
	the minutes of the meeting from				
	the record book and collect	No	2		
	copy of the same				
		Health, Hygiene and	1		
		Nutrition awareness			
		School infrastructure	2		
	What are the topics discussed	School Feeding	3		
73.	during SMC meetings?	Programme			
		Quality of education	4	_	
		Environment	5		
		Education		_	
		Others (Specify)			
		Non-functional /			
		Provides no support	1		
	In consent from a U.	to the school.		_	
	In general, how would you	Somewhat functional /Provides some			
74.	describe the functionality of the SMC?		2		
/4.	THE SIVIC!	support to the school			
	Only one response	Highly functional /		=	
	Only one response	Provides strong			
		support	3		
		to the school			
0	nly Ask For Programme Schools. Not		on Schools		
		-			
	What is the kind of support that the SMC provides to the school	Management of be stock	JISCUILS	1	
75.	feeding programme?		Parent		
	recard programme:	Teacher Association		2	
	l	reaction Association	(1 17)		

	Multiple responses possible	Coordination with DtD		
		Coordination with RtR to execute the activities streamlined under the programme	3	
		Grievance redressal of provision of fortified biscuits related issues	4	
		Disseminate materials to visualize good hygiene practises	5	
		Improvement in School infrastructure	6	
		Community Engagement- facilitating participation of community in school activities	7	
		No support	8	
		Others (specify)		
76.	Does the school have Parent	Yes	1	
	Teacher Association (PTA)?	No	2	
77.	How many members are there?	Male(number) Female(number)		
	Have the PTA members	Yes	1	
78.	received any training from WFP/RtR/MA/YPSA/RIC	No	2	
		Health, Hygiene and Nutrition awareness	1	
		School Feeding Programme	2	
		Quality of education	3	
		Environment Education	4	
79.	If yes, on what all aspects have	Gender	5	
	PTA members received training	School Management	6	
		Community Engagement- facilitating participation of community in school activities Any others, please specify	7	
80.	What is the frequency of planned meeting per academic year?	y, p		
81.	How many times did the PTA actually meet in the last one year?			
		Health, Hygiene and Nutrition 1 awareness		
	Miles A sup Alexander 1	School 2 infrastructure		
82.	What are the topics discussed during PTA meetings?	School Feeding 3	1	
		Quality of 4 education	1	
		Environment 5 Education 5		

Grievance redressal of provision of fortified biscuits related issues	6	
Others (Specify) "		

	FOOD UTILISATION DATA									
ONLY FOR PROGRAMME SCHOOLS. NOT TO BE FILLED FOR COMPARISON SCHOOLS										
	S.No. Question Options Codes Skip									
83.		Does the school have information	Yes	1						
		for biscuit utilization at school level?	No	2						
	If coded 2 in Q.78, then skip to Q80									
	Enter "888" if data is not available									

S.No	Months	Number of stu	udents receiving da	ily school biscuits	Number of days in the month when the school biscuits were provided
		Total	Male	Female	
#	84.	84.1	84.2	84.3	84.4
1	September 2019				
2	October 2019				
3	November 2019				
4	December 2019				
5	January 2020				
6	February 2020 while the schools were closed (during last of months)				

STUDENT ENROLMENT AND ATTENDANCE									
Students Current Enrolment and Attendance Data									
To Be Asked To Both Programme And Comparison Schools									
S.No.	Question	Options							
	Does the school have records	Yes complete records	1						
85.	of Student Enrolment for past	Yes partial records	2						
	academic years?	No	3						
If coded 3 in Q.80, then skip to the next section									
86. ENROLMENT FOR 2019 AND 2020 ACADEMIC SCHOOL YEARS									

 ENROLMENT FOR 2019 AND 2020 ACADEMIC SCHOOL YEAR: Complete for Pre-school and Primary only (Grades 1-5)

Enter "999" if the class does not exist Enter "888" if data is not available

Academic year	Enroln start acadei school			mber of present nt)	Total number of students absent			Transfers or deceased		without ut)
	Boys	Girls	Boys	Girls	Boys	Girls	Boys	Girls	Boys	Girls
2019	a.	b.	C.	d.	e.	f.	g.		h.	
Pre-										
school										
1										

2											
3											
4											
5											
2020	2020										
Pre-											
school											
1											
2											
3											
4						·					
5						·					

Students Attendance Data in the last 1 year							
TO BE ASKED TO BOTH PROGRAMME AND COMPARISON SCHOOLS							
S.No.	Question	Options	Code	Skip			
	Question	Options	S	511.15			
	Does the school have records of	Yes complete records	1				
87.	Student Attendance for last	Yes partial records	2				
	academic years?	No	3				

If coded 3 in Q.82 then skip to the next section

If coded 1 or 2 in Q.82, then Complete this section for Pre-school and Primary (grades 1-5) only Enter "999" if the class does not exist

Enter "888" if data is not available

First, enter the total number of school days for each month (not including holidays or school closures). Then, from the attendance records (2019) write the attendance for students selected for the survey. Enter the number of days the students attended school each month.

				1	
			September 2019	October 2019	November 2019
			1	2	3
88. Number of schools da	ys				
Grade	Student code	Sex (male=1 female=2)	September 2019	October 2019	November 2019
a.	b	С	d	d	е
1(In Grade 2 in 2020, Grade 1 in 2019) 2 (In Grade 3 in 2020, Grade 2 in 2019)					
3(In Grade 4 in 2020, Grade 3 in 2019)					
4 (In Grade 5 in 2020, Grade 4 in 2019					

			TE	ACHERS T	RAINING								
89.			Tea	achers Tr	aining Data	in the last	1 year						
a.	b.	C.	d.	e.	f.	g	h.	i.	j.	k.	l.		m.
						(Have from If the ask r	ners training of the teacher WFP? answer is a eason for the esponse sepa	no, enume	erator to	(Use c	of training receiv	/ed)	Source
Teacher ID	Teacher's Name (start with Head teacher's information))	Sex 1. Male 2. Femal e	Position in the school 1. Head teacher/ principal 2. Deputy head teacher 3. Teacher	Full time/ Part time 1. Full- time 2. Part- time	Which grade does the teacher teach?	Storage practices	Teaching / Learning technique s (at least 2 days or 16 hours)	Hygiene and WASH	Child health and nutrition	If trained, whether the teacher is using storage practices?	If trained, does s/he demonstrat e use of new and quality teaching techniques or improved literacy instruction identified by his / her supervisor/ head teacher?	If trained, does he/she demonstrat e use of child health and nutrition practices?	Code 1: Government 2: WFP 3:Others
1													
3													
4													
5													
6													
7													

2. TEACHER QUESTIONNAIRE

Inte	rview Information			
		Ukhiya	1	
A1.	Name of the sub-district/Upazila	Kutubdia	2	
		Ramu	3	
A2.	Name of the village			
A3.	Name of the school			
A4.	School code			
A5.	Date of visit (dd/mm/yy)			
A6.	Time of survey (in am/pm)	Morning	1	
Αυ.	Time of survey (in arm/pm)	Afternoon	2	3
A7.	Name of the supervisor			
A8.	Name of the enumerator			
4.0	Has the teacher given her/his consent to participate in the	Yes		1
A9.	interview?	No		2
If the	teacher says no, then thank them and proceed to the next teach	er on your list.	<u> </u>	

S.No.	Question	Options	Codes	Skip
1.	What is your name?		•	
2.	Sex	Male	1	
۷.	(Observe only)	Female	2	
3.	How many years have you been teaching?	Number of years		
4.	For how many years have you been teaching in this school?	Number of years		
		Head teacher/principal	1	
		Assistant/ Deputy head teacher	2	
	<u> </u>	Senior Teacher	3	
	What position do you hold in this	Teacher (permanent/regular)	4	
	school?	Teacher (paid contract)	5	
		Number of years	6	
		Others		
		MSc or higher	1	
		Bachelor	2	
		Diploma	3	
		Higher/Advanced diploma	4	
	What is your highest educational	Technical/vocational	5	
6.	qualification?	Secondary (G9-G11)	6	
	-	Middle (G6-G8)	7	
		Primary (G1-G5)	8	
		Untrained	9	
		Other	1	
		Otriei	0	
	Which grades do you teach?	Class/grade 1	1	
7.	Willen grades do you teach:	Class/grade 2	2	
	Multiple responses possible	Class/grade 3	3	
	, , ,	Class/grade 4	4	

		Cl	ass/grad	e 5				5	
		1 !4	oratura	/	ro (Done	Jii		1	
				/ Languag / Languag			foreign	ı	
	What subject do you toach at school?		nguage)	Languag	ge (Lingiis	ii / Otilei	ioreign	2	
	What subject do you teach at school?		ience			3			
	Multiple responses possible/	Mathematics						4	
8.	martiple responses possible.		cial scier					5	
		History						6	
		Religion						7	
		Ar	ts / Paint	ing				8	
			e skills			9			
			hers (spe	ecify)					
		Ye	S					1	
9.	Have you received any training from	NI.	_						
	RtR/WFP?	No	No			2			
		Teachin	ng	l ib va v		Leader	ship		
		instruct	_	Library manage		and	school		
		training	5		·	manag	ement		
10.	On what all aspects have you	Traini	Manu	Traini	Manu	Traini	Manu		
10.	received training and a manual?	ng 1 V	al	ng	al	ng	al		
		1 Yes 2 No	1 Yes 2 No	1 Yes 2 No	1 Yes 2 No	1 Yes 2 No	1 Yes 2 No		
		2 NO	2 100	2 110	2110	2110	ZINO		
		Traini	Manu	Traini	Manu	Traini	Manu		
		Traini	Manu al	Traini ng	Manu al	Traini ng	Manu al		
11	Do you find these trainings and	ng 1 Yes	1 Yes	1 Yes	1 Yes	1 Yes	1 Yes		
11.	manuals useful?	2 No	2 No	2 No	2 No	2 No	2 No		
1.0	Do you apply the learnings (received	Yes						1	
12.	from the trainings and manuals)?	No						2	
	How often do you apply these	All th	e time (fo	or all stud	lents and	l all topic	s)	1	
13.	learnings?		for certa	•				2	
	10011111651			student	5			3	
		None		,				1	
	What proportion of students in your		than 25%)				2	
14.	classroom has the required	25-50 50-75						3	
14.	textbook/s for the class?	75-99						5	
		100%						6	
			Know					7	
		None						1	
		Less 1	than 25%)				2	
		25-50						3	
15	What proportion of students in your	50-75						4	
15.	class has a desk and chair?	75-99						5	
		100%	1					6	
		Don't	Know					7	
16.	Only to be asked for intervention schools.	Yes						1	
		No						2	

	Do you think that since the school feeding programme has started, children are more attentive in class?	Don't Know	3		
	Do you think that the provision of	Yes	1		
17.	biscuits increases the number of	No	2		
	children coming to school?	Don't Know	3		
	For intervention schools, ask According to you, if the provision of	No consequence, attendance will remain the same	1		
	biscuits stopped from today, what	Attendance will drop by 25%	2	1	
	would be the consequence of	Attendance will drop between 25% and 50%	3		
18.	students' attendance?	Attendance will go up by more than 50%	4	-	
	For comparison schools where provision of biscuits is not going on ask, According to you, if the biscuits are provided from today, what would be the result on student attendance?	Don't Know	5		
	For intervention schools, ask	No consequence, enrolment will remain the same	1		
	According to you, if the provision of biscuits stopped from today, what	Enrolment will drop by 25%	2		
	would be the consequence on	Enrolment will drop between 25% and 50%	3		
19.	student enrolment? For comparison schools where	Enrolment go up by more than 25%	4		
	provision of biscuits is not going on, ask According to you, if the biscuits are provided from today, what would be the consequence on student enrolment?	Don't Know	5		
		Type of training	No. of trainin	Durat	Utilizati
	Only to be asked to intervention schools	31	gs	ion	on (Y/N)
20.	What type of trainings have you	Teaching / Learning techniques (at least 2 days or 16 hours)	gs	ion	on (Y/N)
20.	What type of trainings have you received from WFP/RtR on the	Teaching / Learning techniques (at least 2 days or	gs	ion	on (Y/N)
20.	What type of trainings have you received from WFP/RtR on the	Teaching / Learning techniques (at least 2 days or 16 hours) Storage practices Hygiene and WASH	gs	ion	on (Y/N)
20.	What type of trainings have you received from WFP/RtR on the	Teaching / Learning techniques (at least 2 days or 16 hours) Storage practices	gs	ion	on (Y/N)
20.	What type of trainings have you received from WFP/RtR on the following Only to be asked to intervention schools	Teaching / Learning techniques (at least 2 days or 16 hours) Storage practices Hygiene and WASH	gs	ion	on (Y/N)
20.	What type of trainings have you received from WFP/RtR on the following Only to be asked to intervention	Teaching / Learning techniques (at least 2 days or 16 hours) Storage practices Hygiene and WASH	gs	ion	on (Y/N)
	What type of trainings have you received from WFP/RtR on the following Only to be asked to intervention schools Are you aware of any of these community mobilisation initiatives?	Teaching / Learning techniques (at least 2 days or 16 hours) Storage practices Hygiene and WASH	gs 1	ion	on (Y/N)
20.	What type of trainings have you received from WFP/RtR on the following Only to be asked to intervention schools Are you aware of any of these	Teaching / Learning techniques (at least 2 days or 16 hours) Storage practices Hygiene and WASH Child health and nutrition Yes No	1 2	ion	on (Y/N)
	What type of trainings have you received from WFP/RtR on the following Only to be asked to intervention schools Are you aware of any of these community mobilisation initiatives?	Teaching / Learning techniques (at least 2 days or 16 hours) Storage practices Hygiene and WASH Child health and nutrition Yes No Yes	1 2 1	ion	on (Y/N)
	What type of trainings have you received from WFP/RtR on the following Only to be asked to intervention schools Are you aware of any of these community mobilisation initiatives? 1. Read Play Festival	Teaching / Learning techniques (at least 2 days or 16 hours) Storage practices Hygiene and WASH Child health and nutrition Yes No Yes No	1 2 1 2	ion	on (Y/N)
	What type of trainings have you received from WFP/RtR on the following Only to be asked to intervention schools Are you aware of any of these community mobilisation initiatives? 1. Read Play Festival	Teaching / Learning techniques (at least 2 days or 16 hours) Storage practices Hygiene and WASH Child health and nutrition Yes No Yes No Yes No Yes	1 2 1 2	ion	on (Y/N)
	What type of trainings have you received from WFP/RtR on the following Only to be asked to intervention schools Are you aware of any of these community mobilisation initiatives? 1. Read Play Festival 2. Grade-I Reception Day 3. Healthy Meal Preparation Day	Teaching / Learning techniques (at least 2 days or 16 hours) Storage practices Hygiene and WASH Child health and nutrition Yes No Yes No	1 2 1 2	ion	on (Y/N)
21.	What type of trainings have you received from WFP/RtR on the following Only to be asked to intervention schools Are you aware of any of these community mobilisation initiatives? 1. Read Play Festival 2. Grade-I Reception Day 3. Healthy Meal Preparation Day 4. Other, please specify	Teaching / Learning techniques (at least 2 days or 16 hours) Storage practices Hygiene and WASH Child health and nutrition Yes No Yes No Yes No Yes	1 2 1 2	ion	on (Y/N)
	What type of trainings have you received from WFP/RtR on the following Only to be asked to intervention schools Are you aware of any of these community mobilisation initiatives? 1. Read Play Festival 2. Grade-I Reception Day 3. Healthy Meal Preparation Day	Teaching / Learning techniques (at least 2 days or 16 hours) Storage practices Hygiene and WASH Child health and nutrition Yes No Yes No Yes No Yes	1 2 1 2	ion	on (Y/N)
21.	What type of trainings have you received from WFP/RtR on the following Only to be asked to intervention schools Are you aware of any of these community mobilisation initiatives? 1. Read Play Festival 2. Grade-I Reception Day 3. Healthy Meal Preparation Day 4. Other, please specify Have you attended any of the	Teaching / Learning techniques (at least 2 days or 16 hours) Storage practices Hygiene and WASH Child health and nutrition Yes No Yes No Yes No Yes	1 2 1 2	ion	on (Y/N)

2 Crade Recention Day	Yes	1	
2. Grade-l Reception Day	No	2	
2 Healthy Meal Propagation Day	Yes	1	
3. Healthy Meal Preparation Day	No	2	
4. Other, please specify			

3. PARENT QUESTIONNAIRE

Intervie	w Information		
		Ukhiya	1
A1.	Name of the sub-district/Upazila	Kutubdia	2
		Ramu	3
A2.	Name of the village		
A3.	Name of the school in which the child is studying		
A4.	School code		
A5.	Student name for which the parent is being interviewed.		
A6.	Respondents name		
A7.	Household address		
A8.	Household size		
A9.	Date of visit (dd/mm/yy)		
A10.	Time of survey (in am/pm)	Morning	1
ATU.	Time of survey (in am/pm)	Afternoon	2
A11.	Name of the supervisor		
A12.	Name of the enumerator		
	Has the parent given consent for the	Yes	1
A13.	interview?	No	2
	If the parent says no, then thank them and proceed	d to the next parent on your	list.

So	cio-Demographics Characteristics				
S. No.	Question	Options		Codes	Skip
		Father		1	
1	Relationship of the respondent	Mother		2	
1.	with the child	Both		3	
		Others (Specify)			
2.	What is the total number of school aged children in the household? (age 5-18 years)	Boys Girls			
3.	Number of children in primary	Boys			
<i>3</i> .	school in the household	Girls			
		ITEMS	Yes	No	
		Radio	1	2	
		Electricity	1	2	
		Refrigerator	1	2	
	Which of the following items do	Bicycle	1	2	
4.	you have in your household?	Toilet	1	2	
		Mobile Phone	1	2	
		Television	1	2	
		Motorbike	1	2	
		Car	1	2	
		Tractor	1	2	
		Tubewell	1		
5.	What is the main source of	Piped water into the house	2		
٥.	drinking water?	Piped water to yard/plot of the hou	3		
		Surface water (river, lake, stream, c	anal, etc.)	4	

		Protected well	5	
		Unprotected well	6	
		Protected spring	7	
		Unprotected spring	8	
		Bore well	9	
		Rainwater	10	
		Bottled water/water vendor	11	
		Tanker	12	
		Others (Specify)	13	
6.	What is your relationship to the head of the household?		See code	
7.	What is the highest level of education of the household head?		See code	
8.	What is the main occupation of the head of the household?		See code	
9.	What is his/her average monthly income (either in cash or kind or both)?	Amount in taka		
10.	How many members in the household earn an income (including farming)?			

S.No.	Member	Relationship to the child	Sex	Education (Code)	Main Occupation (Code)	Monthly income
1	2	3	4	5	6	7

QUESTIONS	CODES		
9, 13 (3): Relationship: What is your relationship to the household head?	1= head, 2 = spouse, 3 = child,, 4 = sibling,, 5 = son/daughter -in-law, 6 = other (specify)		
10, 13 (5): Education - What is the highest level of education?	0= no schooling, 1-12=last Grade passed, 13= higher diploma; 14= technical/ vocational diploma, 15= Bachelor or equivalent, 16= Master or equivalent, 17=Pre-primary/Just enrolled, 18= Don't know, 19=Other (and specify)		
11, 13 (6): Main Occupation What is your / their main occupation?	 Unemployed, 1=Farmer, 2=Casual, 3=Fishing, 4=Petty trade business, 5=Official employee (public /private service), 6=Livestock: Poultry rearing; 7=Cottage industry /handicraft 8=Domestic maid, 9=Rickshaw/van push cart, 10=Transport worker (e.g. bus/truck), 11=Housewife, 12=Student, 19 = Too old or too young to work, Other (and specify) 		

Questions related to attitude/perspectives about the school/education					
S. No.	Question	Options	Codes	Skip	
11.	Do you think education is	Yes	1		
11.	important and beneficial?	No	2		
12.		Improves literacy rate	1		

	,			1
		Improves future opportunities of work for children	2	
		Helps child's skill development	3	
	If Yes, what according to you are the benefits of primary education?	Helps girls to remain in school and delay early marriage	4	-
	Multiple responses possible	Helps children from different social and ethnic groups to bond	5	-
	' '	Helps children learn more about the world	6	
		Helps break the cycle of poverty	7	1
		Others		-
12	Has your child been given	Yes	1	
13.	textbooks from school?	No	2	Go to 15
	If yes, who provided these –	WFP/RtR/MA/YPSA	1	
14.	textbooks?	Government	2	1
	textbooks:	Other, please specify		1
		We buy	1	
15.	If no how do you man and	We borrow from others	2	1
15.	If no, how do you manage?	Take used books from senior students	3	
	<u> </u>	Other, please specify		<u></u>
	At home, do you or someone in	Yes	1	
16.	your family help (name of the child) in studies or completing the school work?	No	2	
		Yes	1	
17	At home, do you or someone in your family read stories to (name of the child	No	2	
	Only to be asked for	My child is getting nutritious food for lunch	1	
	intervention schools According to you what are the	My child stays in school all day/improves attendance	2	
18.	benefits of the school feeding	The child does not stay hungry in school	3	
	programme?	The child can pay more attention in class	4	1
	Multiple responses possible	Less expense on food	5	
	·	Others		1
		They are taught by family member/ relatives	1	
4-	How are you managing your	Taught by private tutor/local hujur	2	1
19.	child's education while the schools	Use of online platforms	3	1
	are closed (due to COVID 19)?	Through radio/television broadcast	4	1
		Not being able to manage	5	1
20	ls there a Parent Teacher	Yes	1	
20.	Association (PTA) in your school?	No	2	1
	j	Can't say	3	1
21.	If yes, then are you a part of the	Yes	1	
	Parent Teacher Association (PTA)?	No	2	
22.	How many meetings have been conducted in the last one year?	Number of meetings		
23.	How many meetings have you attended in the last one year?	Number of meetings		
	,			1

24.	Are you aware of the existence of the School Management	Yes	1	-
	Committee (SMC)?	No	2	
25.	If yes, what is your perception of the SMC's involvement in the	High	1	
25.	school activities?	Medium	2	
	scribbi activities?	Low	3	
26	Are you aware about the	Yes	1	
26.	responsibilities of SMC?	No	2	Go to 28
		Improving quality of education	1	
	If yes, what all activities do they	Improving school infrastructure	2	
27.	perform?	Improving management of school	3	
	(Do not prompt)	Improving school feeding programme	4	
		Others, please specify		
	What is the perception on the role of SMC in?	Improving quality of education		
		Improving school infrastructure		
28.	Use code:	Improving management of school		
	1 = Useful, 2 = Satisfactory	Improving school feeding programme		
	3 = Not useful	Others		
		Meetings with SMC	1	
	Only to be asked for intervention	Meetings with School Administrators	2	
	schools What are the existing avenues	Suggestion Box	3	
29	through which you can get information or make complaints	Informal communication (verbal) with teachers / SMC members	4	
	on the school feeding	My child (student)	5	
	programme?	None	6	
		Others		

Qı	estions related to health and hygiene			
S. No.	Question	Options	Codes	Skip
	B h	Yes inside the dwelling	1	
30.	Do you have a toilet in your house?	Yes, inside the plot of the house	2	
		No	3	
	Do you have access to water inside	Yes, piped water	1	
31.	the toilet?	Yes, a container for water	2	
	cire conec.	No	3	
32.	Do the household members use the	Yes, all members	1	
<i>3</i> 2 .	toilet?	Yes, but only some members	2	
		No	3	
33.		Yes, tubewell	1	
	Do you have a hand washing facility inside your household/in the	Yes, water in a bucket or a container	2	
	yard/plot?	Yes, tippy tap	3	
		No	4	

34.	Do you use soap for hand washing	Yes		1	
	in your household?	No		2	
		Before eating a meal		1	
		After eating a meal		2	
		Before feeding a child		3	
	Can you tell me when someone	Before preparing/handling food	I	4	
35.	should wash their hands?	After using toilet		5	
	Multiple responses possible	After handling farm work/anima	als	6	
		Options	Code s	With soap yes-1	
			3	no-2	
	What are the times when you wash hands? (Ask with soap- yes or no for	Before eating a meal	1	-	
36.	each coded option)	After eating a meal	2		
	Multiple responses possible	Before feeding a child	3		
		Before preparing/handling food	4		
	<u> </u>	After using toilet	5		
		After handling farn work/animals	6		
		Others			
		Local health clinic/hospital		1	
		School Health and hygiene Broo	hures	2	
		School teachers		3	
		Community meetings		4	
	Where do you get your information	School PTA meetings		5	
	related to health, hygiene and	NGO/GoB Community health w	orkers	6	
37.	nutrition?	Poster and Pamphlet		7	
		Notice board/ wall magazii paintings/hording board	ne / Wal	8	
		Radio / Television		9	
		Video/Documentary Street Drar	na Show	10	
		Newspaper / Magazine		11	
		Others			

Qı	uestions related to the dietary diversity of the child	
38.	Food Items (In the last 24 hours (during the day and night), did (CHILD NAME) eat any of these food items? Ask about every single items and record the answer. If any items are consumed less than one tea spoon, record response "2. NO"; Only count them "1.YES" if consumed ≥1 teaspoon.)	1=Yes 2=No 9 = Don't know
1	Cereals, grains, roots and tubers (Food made from grains such as bread, rice, noodles, biscuits, or any other foods made from millet, sorghum, maize, rice, wheat, white potatoes, white yams, manioc, cassava, [other local root crops] or any other foods made from roots or tubers)	
2	Legumes/nuts (any foods made from beans, peas, or lentils, or foods made from nuts or seeds such as pumpkin flower seed)	

3	Milk and dairy products like cheese,	yogurt	
4	Meat, fish and eggs		
5	Vegetables and leaves (any dark gre	en leafy vegetables such as [local dark green leafy vegetables]	
6	Fruits (ripe mangoes, ripe papayas o	or [other local vitamin A-rich fruits] guava	
7	Foods made with red palm oil, red p	oalm nut, or red palm nut pulp sauce (Vitamin A rich oil), etc.	
Q	uestions related to community mol	oilisation initiatives (only for intervention school)	
S. No.	Question	Options	Codes
	Are you aware of any community mobilisation initiatives/the following events?		
	Read Play Festival	Yes No	1 2
39. -	Grade-l Reception Day	Yes No	1 2
-		Yes	1
	Other, please specify	No	2
	Have you attended any of the community mobilisation initiatives/events?		
Ī	Read Play Festival	Yes	1
40.	Reda Flay Festival	No	2
	Grade-I Reception Day	Yes	1

No

Yes

No

Yes

No

CHWs

WFP/RtR/YPSA/MA/RIC

Any other, please specify

Government officials

Grade-I Reception Day

you

hygiene and nutrition?

who

training/conducted the workshop?

training/workshop

received

on

provided

any

health,

Other

If yes,

Have

41.

42.

2

1

2

1

2

1

2

3

4. SCHOOL STOREKEEPER QUESTIONNAIRE

Interview Information					
A1.	Name of the district				
A2.	Name of the sub-district/Upazila	Ukhiya Kutubdia	1 2		
A3.	Name of the village				
A4.	School Name				
A5.	School Code				
A6.	Date of visit (dd/mm/yy)				
A7.	Time of survey (in am/pm)	Morning Afternoon	1 2		
A8.	Name of the supervisor				
A9.	Name of the enumerator				
A10	Has the storekeeper given her/his consent to	Yes	1		
A10.	participate in the interview?	No			

S.No.	Question	Options	Codes	Skip
1.	What is your name?			
2.	Gender (Observe only)	Male Female	1 2	
3.	Since when have you been appointed as the storekeeper?	Number of Years and nu months	mber of	
4.	As a store keeper, how much time do you spend on this role in a day?	Number of hour	·s	
		Yes	1	
5.	Do you have a record book where you keep a stock of the food? (Request if you could see the record book.)	No	2	If response is 2, Skip to Q7
		This week	1	
		Last week	2	
	When was the last time that the	Last month	3	
	record book was updated?	Two months back	4	
6.	Verify from the record book	More than 2 months back	5	
	Verify from the record book	Last year	6	
		No record found in the book	7	
7.	Does the school have a pest/insects	Yes	1	
/. 	management plan?	No	2	
8.	Does the school carry out pest/insects control measures?	Yes	1	
9.	Are you trained in safe food	Yes	1	If response is 2,
٥.	preparation and storage practices?	No	2	Skip to Q11
10.	If yes, who has provided training?	WFP/MA/YPSA	1	
10.	in yes, who has provided training:	Government	2	

S.No.	Question	Options	Codes	Skip
		Any other, please specify Keeping the store room	1Yes	
		properly ventilated?	2 No	
	What according to you constitute safe	Pest Control	1 Yes 2 No	
11.	storage practices? (Do not prompt)	Keeping the room dry and free from moisture	1 Yes 2 No	
		Stacking the stocks at an elevated level (using pallets)	1 Yes 2 No	
		Others, please specify		

S.No.	Question	Options	Codes	Skip
12.	How many such trainings did you receive in last one year?			Write 99 if does not remember
	Have you received a book about	Yes	1	
13.	Warehouse management within the	No	2	
	last one year?	Don't remember	3	
14.	Are you paid a salary for being a	Yes	1	
14.	storekeeper here?	No	2	
		Yes, within the school	1	
15.	Does your school have a dedicated	Yes, outside the school	2	
	store room for biscuits?	No	3	If response is 3, Skip to Q17
16.	If the store room is outside the school, then how far is the distance to the store room?	in km		
		ln a classroom	1	
		In teacher's room	2	
		Open space	3	
17.	If No, where are the biscuits stored?	In the house of head master/teacher	4	
		Neighbour's home	5	
		Others		
	Can the food storage room be	Yes	1	
18.	locked?	No	2	
		Head Master	1	
		Teacher	2	
19.	When you are on leave who manages biscuit distribution?	School Support Staff(non-teaching)	3	
		No one manages, room is locked	4	
		Every week	1	
	When do you reside now start.	Every 15 days	2	
20.	When do you receive new stock of biscuits	Every month	3	
	of biscuits	Once in two month	4	
		Any other please specify		

21.	How much time does it take to receive the biscuits, once the requisition is made	Stock is delivered before any requisition One week 15 days One month More than a month	1 2 3 4 5	
22.	Has there been an instance during the last one year when the stock delivered was less than quantity demanded	Yes No	1 2	Go to 24
23.	If yes, how many times this has happened in the last one year Enumerator to record reasons	Once 2 times More than 2 times	1 2 3	
S.No.	Question	Options	Codes	Skip
24.	Has there been an instance of stock out during the period September 2019-January 2020	Yes No	1 2	Go to 27
25.	If yes, how many times has this happened?	Once 2 times	1 2	
26.	Enumerator to record reasons What was the common reason for stock out	More than 2 times Delayed supply from MA/YPSA/WFP despite timely requisition Delay in requisition	1 2	
	Stock out	Supply of stock not fit for consumption	3	
		V.	4	Г
27.	Do you maintain buffer stock	Yes No	2	
		One week	1	
28.	If yes for how many days	15 days One month	2	
		3	,	<u> </u>

29. Biscuit Receipt Record (Demand and Supply)							
Month	Quantity of biscuits required	Quantity of biscuits received	Date request	of	Actual delivery date	Quantity biscuits distributed students*	of to
February 2020							
January 2020							
December 2019							
November 2019							
October 2019				·			
September 2019				·			

^{*}Please verify from the consumption record book and click a picture of the page

5. HEADMASTER QUESTIONNAIRE

Inter	Interview Information				
		Ukhiya	1		
A1.	Name of the sub-district/Upazila	Kutubdia	2		
		Ramu	3		
A2.	Name of the village				
A3.	School Name				
A4.	School code				
A5.	Sex	Male	1		
AJ.	Jex	Female	2		
A6.	Date of visit (dd/mm/yy)				
۸.7		Morning	1		
A7.	Time of survey (in am/pm)	Afternoon	2		
A8.	Name of the supervisor				
A9.	Name of the enumerator				

		Nothing	1	
	What does the school authority or administrator do to improve	Regular monitoring of teaching techniques of teachers	2	
1.	teaching/classroom environment? (Multiple Response)	Provide feedback to teachers for improvement of the quality and techniques	ω	
	(manapie nesponse)	Conduct regular training for teachers	4	
		Other (Specify)		
	Have the teachers in your school	Yes		
2.	received training from WFP/RtR in the last one year (for Intervention Schools Only)	No		
	If yes, on what all aspects have the teachers received training(last one	Teaching / Learning techniques (at least 2 days or 16 hours)	1	
3.	year)	Storage practices	2	
	(Multiple Response)	Hygiene and WASH	3	
		Child health and nutrition	4	
		Do nothing	1	
	How do you support adoption of new	Supplementary reading materials are made available to teachers	2	
4.	techniques by the teachers?	Encourage teachers to use audio-visual aid during class	3	
	(Multiple Response)	Encourage teachers to prepare handmade posters / locally made visual aids	4	
		Encourage teachers to adopt participatory teaching techniques (e.g. Role play /	5	

End-Term Evaluation of WFP School-Feeding USDA Mc Govern Dole Grant for FY 2017-2020

	End-Term Evaluation of WFP School-Fe	eeding USDA Mc Govern Dole Grant for FY	(2017-2020	ı
		Story telling /Group Discussion / Problem solving)		
		Reward/recognition for teachers	6	
		Other (Specify)		
		Do nothing	1	
	How do you monitor adoption of	Classroom observation	2	
5.	new techniques by teachers	Feedback from students	3	
	(Multiple Response)	Feedback from teachers	4	
		Feedback from parents	5	
		None	1	
		Less than 25%	2	
	What proportion of students in your	25-50%	3	
6.	school has the required textbook/s	50-75%	4	
	for the class?	75-99%	5	
		100%	6	
		Don't Know	7	
		None	1	
		Less than 25%	2	
7.	What proportion of students in your school has a desk and chair?	25-50%	3	
		50-75%	4	
		75-99%	5	
		100%	6	
		Don't Know	7	
	Only to be asked for intervention schools.	Yes	1	
	Schools.	No	2	
8.	Do you think that since the school feeding programme has started, children are more attentive in class?	Don't Know	3	
	Only to be asked for intervention	Yes	1	
	schools.	No	2	
9.	Do you think that the provision of biscuits increases the number of children coming to school?	Don't Know	3	
	For intervention schools, ask According to you, if the provision of	No consequence, attendance will remain the same	1	
	biscuits stopped from today, what would be the consequence of	Attendance will drop by 25%	2	
10.	students' attendance?	Attendance will drop between 25% and 50%	3	
10.	For comparison schools where provision of biscuits is not going on ask, According to you, if the biscuits are provided from today, what would be the result on student attendance?	Attendance will go up by more than 50%	4	
11.	For intervention schools, ask	No consequence, enrolment will remain the same	1	
		-		

 $End-Term\ Evaluation\ of\ WFP\ School-Feeding\ USDA\ Mc\ Govern\ Dole\ Grant\ for\ FY\ 2017-2020$

	According to you, if the provision of biscuits stopped from today, what	Enrolment will drop by 25%	2	
	would be the consequence on student enrolment?	Enrolment will drop between 25% and 50%	3	
		Enrolment go up by more than 25%	4	
	For comparison schools where provision of biscuits is not going on, ask According to you, if the biscuits are provided from today, what would be the consequence on student enrolment?			
		No	1	
		Cleanliness of the school surrounding	2	
	Are there measures in place/functional	Regular cleaning of classrooms	3	
12.	for improvement and maintenance of school infrastructure?	Regular cleaning of teacher's rooms	4	
12.	(Multiple Response)	Proper maintenance of school latrines	5	
		Proper maintenance of classroom and furniture	6	
		Availability of clean water for teachers and students	7	
		Other (specify)		

6. FOCUS GROUP DISCUSSIONS: PARENTS

Name of the School: Name of the Village: Name of the Upazila:			No. of (Primary Scho	Children in ool	
S. No	Name of the Parent	Age	Gender	Boy/s	Girl/s

Rapport Building

- 1. Do all children in your village go to school? Are there any households in your village where children do not go to school? If so, then why?
- 2. Why do you think it is important for children to go to school? (**Probe for: different reasons like understanding** the importance of education, or they want to keep them at school as they have to go to work, or they receive nutritious meals in the school, etc.)
- 3. Do you think the school is adequately addressing your expectations? If not, what more is required?
- 4. At home, who decides if a child should go to school or not? How many years of school would you like to see your own children complete and why? (**Probe for differences between boys and girls**)
- 5. How frequently have you attended parent-teacher meetings? Have there been any benefits?
- 6. Are you satisfied with the teaching quality in school? What more do you think they be done to benefit the children?
- 7. What according to you have been the benefits of the following activities? Please mention anything that you think could have been improved?
- Biscuit distribution
- Vegetable Gardens
- Healthy Meal Preparation Day
- Little Doctors
- Deworming Programme
- Book Captains
- Library Corners
- Remedial Classes in Bangla
- Read Play Festival

- 8. Where do you get your information regarding these activities? How often?(Probe: any community mobilisation activities like Read Play Festival, Healthy Meal Preparation Day, Grade 1 Reception Day)
- 9. Do you or anyone in the household help your child read story-books and complete homework?
- Does your child ask for this help?
- 10. Has the school conducted any training or activities for parents or the community? If yes, what are these and how do you think these trainings/activities have benefited the community. Please describe. (*Probe: Read Play Festival, awareness on adequate nutrition and hygiene practices, healthy meal preparation day etc.*)
- 11. How do you/would you like to contribute to these activities?
- 12. In order to do these, what additional support would you require? (Probe: training, workshops)
- 13. Do you think the trainings/activities initiated by the school has increased awareness on children's health, nutrition, education and WASH related issues? How? Please give examples.
- 14. How have these trainings/activities helped you? Can you illustrate any daily practice you may have changed as a result of these trainings?
- 15. Has this change in practice caused a change in your environment? If yes, how?
- 16. Where apart from schools do you/your child get information regarding adequate nutrition and healthy eating? (Probe: children's school, family, teachers, television, internet, IEC material, community health workers, community programmes etc.)
- 17. How have you been managing to continue your child's education since the closure of schools due to COVID-19?

7. FOCUS GROUP DISCUSSIONS: SCHOOL MANAGEMENT COMMITTEE (SMC)

Name of the School/SMC: Name of the Village: Name of the Upazila: No. of members:					
S. No	Name	Age	Gender	Position	

A. APPOINTMENT, ROLES & RESPONSIBILITIES

- 1. Details on formation, composition and frequency of meetings of SMCs to be collected by enumerator from school administration and copy MoMs need to be collected.
- 2. Have there been any instances where planned meetings have not been conducted? Kindly provide reasons.
- 3. How do you think the role of SMC has evolved in the last 3 years?
- 4. How do you think the SMC trainings have benefited the functioning of SMCs or the schools?
- Would you like to receive training on other aspects? Like what?
- 5. What have been the various challenges faced in the school? (*Probe: lack of infrastructure, facilities, high drop outs, absenteeism etc.*) How has the SMC contributed in addressing these? Please explain.
- 6. Has there been a change in the school's environment through the SMC's efforts? What has changes and how?
- 7. What support has the SMC provided in implementing SFP activities?
- 8. Has the SMC's roles and responsibilities been modified in any way since the inception of the programme? How?
- 9. Do you face any challenges in the programme's implementation? What were these?
- What steps were been taken to address these?
- 10. How do you think the programme has impacted the children? (*Probe: improved health and nutrition, improved attendance, improved reading abilities, improved awareness with regard to health etc.*) Please give examples. What has helped bring about this change?
- 11. Have you observed any change in the parent's/community's attitude in perceiving the importance of education and nutrition of their children? How? Please describe. What has helped bring about this change?
- 12. Do the parents/community support/participate in the programme in any way? If yes, how and on which occasions?
- 13. What measures have been taken to ensure the continuity in children's education during the closure of schools?

8. Checklist for Capacity Building Activities (GoB)

- 1. What has been the progress on the 'National School Meal Policy 2019' since its approval? Kindly elaborate on the following-
- a) Has an implementation plan for the policy been prepared?
- b) What challenges are foreseen in the adoption and implementation of the same?
- c) What support would MoPME, MoHFW and other ministries require from WFP to address some of these challenges?
- 2. What is the nature of responsiveness and involvement demonstrated by inter-agency committee members at the national and sub-national level?
- 3. What kind of dissemination of the NSMP has been undertaken so far? Specify platforms.
- 4. Has the dissemination and wider sharing of NSMP led to any feedback/actions? Please elaborate.
- 5. How do you think the technical workshops and support received by WFP has capacitated GoB to take up SFP independently?
- a) What more support is required for the government to be able to independently undertake such targeting for scale up?
- 6. Has the monitoring and reporting framework for the scale up areas been created? If yes, has it been agreed upon the various ministries and departments? (Request documents for the same)
- 7. Online Database and Monitoring
- a) How many districts are currently using the online MIS?
- b) How has the online monitoring helped improve the implementation of SFP?
- c) Are any challenges being faced in use of online MIS?
- d) What more is required to ensure its institutionalization?
- 8. What kind of support has WFP provided MoPME in ensuring selection of NGOs/implementing partners independently?
- a) Has DPE begun identifying implementing partners on their own?
- b) If yes, what kind of orientation activities have been undertaken and by whom?
- 9. Have any meetings with the Ministry of Finance been held for sustainable financing of NSMP? What is the progress on its inclusion in the revenue budget?
- 10. What other initiatives/ activities have been undertaken to strengthen and enhance engagement of local organizations and community groups? (Probe: training manuals for community mobilization/advocacy materials/IEC and media coverage)
- 11. What has been the response of the communities as a result of the same? (examples of engagement and involvement)
- 12. What have been some of the key learnings from the technical assistance provided by WFP to GoB/MoPME?
- a) Have these learnings been documented?
- b) How are these learnings being incorporated to inform future activities?
- 13. What changes (if any) have been made to the timelines and modalities for building capacity of GoB officials through the school feeding programme?
- 14. What remains to be done to initiate the roll out of the implementation strategy of the National School meals Programme?

9. Checklist for Capacity Building Activities (WFP)

- 1. What has been the progress on the 'National School Meal Policy 2019' since its preparation?
- 2. Do you think that the CB activities have led to increased ownership or a perception change of certain ministries? Kindly give examples
- 3. How have the findings/learnings of the SABER country report 2020 being incorporated in the operationalization of NSMP?
- 4. What has been the response of the Ministry of Finance to ensure sustainable financing of NSMP? What is the progress on its inclusion in the revenue budget?
- 5. What kind of challenges remain with regards to scale up and expansion of SFP?
- 6. What more support is required for the government to be able to independently implement the programme?
- 7. Has the monitoring and reporting framework for the scale up areas been created? If yes, has it been agreed upon the various ministries and departments? (Request documents for the same)
- 8. What kind of support has WFP provided MoPME in ensuring selection of NGOs/implementing partners independently? Has MoPME begun identifying implementing partners on their own?
- 9. If yes, what kind of orientation activities have been undertaken and by whom?
- 10. How is government integrating complementary components such as WASH, health, nutrition, dietary practices and literacy of school children in the hand-over areas?
- 11. How is the government working towards improving learning environment for children? (including feeding and nutrition support services for pre-school children and partnership with ECD network) Please provide details.
- 12. What initiatives/activities have been undertaken to strengthen and enhance engagement of local organizations and community groups? (Probe: Circular of functioning of PTA, training manuals for community mobilization/advocacy materials/IEC and media coverage)
- 13. What have been some of the key learnings from the technical assistance provided by WFP to GoB/MoPME?
- a) Have these learnings been documented?
- b) How are these learnings being incorporated to inform future activities?
- 14. What are the aspects that WFP will continue to provide support on and aspects it will stop supporting as a result of adequate capacities built?
- 15. Is there an exit strategy for the CB activities for GoB? If yes, has it been implemented?
- 16. What changes (if any) have been made to the timelines and modalities for building capacity of GoB officials through the school feeding programme?
- 17. How were the planned activities affected during COVID-19? What is the resultant change in the implementation strategy?
- 18. What remains to be done in order to achieve a full handover of the school feeding programme?
- 19. How has this strategy been affected by COVID 19? In the context of a pandemic, how does WFP plan to ensure sustainability of the project?

Annex 14. Evaluation Mission Schedule

Table 13: Evaluation mission schedule

Dates	Activity	Stakeholders	Locations/ Sites
Inception Phase- Scopi	ng Discussion		
16 th -25 th April 2020	 Meeting with WFP – CO team-Evaluation Manager, School Feeding Team, Government Capacity Strengthening Officer, Head of M&E unit Meeting with representatives of Implementation Partners Discussion with RBB representatives 	NRMC, WFP CO, Implementation Partners	New Delhi (Online)
Inception Phase- Incep	tion Report Preparation and Finalisation		
26 th April –7 th May 2019	Literature Review Preparation of quantitative and qualitative tools Finalization of evaluation approach and methodology Preparation and submission of Inception Report to WFP CO	NRMC	New Delhi
5 th October 2020	Preparation of revised inception report (with revisions in the methodology considering COVID-19)	NRMC	New Delhi
6 th October – 4 th November 2020	Review of Inception report and tools by WFP, DEQAS and USDA Incorporating comments in the report Finalization of the Inception report Identification of field enumerators and supervisors for data collection Translation of tool and coding into CAPI	NRMC, WFP CO, DEQAS, USDA	Dhaka, New Delhi
Training			
16 th December – 17 th December 2020	Training of field enumerators and field practice (Virtual).	NRMC, DMA	Cox's Bazar Delhi
19 th December 2020	Field Practice in three schools in Cox Bazar and debriefing with the data collection teams	1	Cox's Bazar

End-Term Evaluation of WFP School-Feeding USDA Mc Govern Dole Grant for FY 2017-2020

Data Collection				
20th December 2020- 7 th January 2021	Primary Qualitative and Quantitative Survey in treatment schools (Virtual) Debriefing of team at the end of each field day Quality Check of all filled questionnaires and data collected with the supervisors	NRMC	Delhi, Ukhiya, Kutubdia and Ramu	
	KIIs with representatives GoB (MoPME, DPE)	NRMC	Dhaka ,Delhi	
Data Analysis, Reporting and Dissemination Phase				
7 th January 2020 – 5 th March 2021	Quantitative data cleaning, data analysis, documentation of field notes and findings, development of analysis plan and report structure Preparation of draft evaluation report	NRMC	New Delhi	
5 th March 2021	Submission of Draft End- Term Evaluation Report to WFP	NRMC	New Delhi	
5 th March 2021 – 2 nd April 2021	Review of Draft End- Term Evaluation Report by WFP, DEQAS and USDA Incorporating comments in the report Preparation of Final End- Term Evaluation Report	NRMC, WFP CO, DEQAS, USDA	Dhaka, New Delhi	
2 nd April 2021	Submission of the Final End- Term Evaluation Report	NRMC	New Delhi	

Annex 15. Documents Gathered

WFP CO has shared a host of documents for the evaluation. The table below describes the nature of documents reviewed.

Table 14: Documents Gathered and Reviewed

Document Type	Comment / Titles & dates of documents received	Received Y/N (N/A)	Link to Evaluation matrix
Project related documents		Υ	
Appraisal mission report		N/A	
Project document (including Logical Framework in Annex F)	Country Strategic Plan, Bangladesh (2017-20), Project Agreement between the FAS and the WFP including the results framework	Y	Relevance
Standard Project Reports		Υ	
Budget Revisions	Financial Report	Υ	
Note for the record (NFR) from Programme Review Committee meeting (for original operation and budget revisions if any)		N/A	
Approved Excel budget (for original intervention and budget revisions if any)	Programme budget summary and narrative	Υ	Relevance, Efficiency
Intervention/Project Plan (breakdown of beneficiary figures and food requirements by region/activity/month and partners)	Project Agreement between the FAS and the WFP	Υ	Relevance, Effectiveness
Other			
Country Office Strategic Documents (if applicable)		N/A	
Country Strategy Document (if any)	Country Strategic Plan, Bangladesh (2017-20),	Υ	Relevance, Sustainability
Other			
Assessment Reports [if applicable]	SABER Country Report 2020	Υ	Effectiveness, Impact a Sustainability
Baseline Evaluation Report		Υ	
Comprehensive Food Security and Vulnerability Assessments		N/A	

End-Term Evaluation of WFP School-Feeding USDA Mc Govern Dole Grant for FY 2017-2020

Crop and Food Security Assessments (FAO/WFP)	boi-reeding usba Mt dovern boie drait for F1 2017	N/A	
Emergency Food Security Assessments		N/A	
Food Security Monitoring System Bulletins		N/A	
Market Assessments and Bulletins		N/A	
Joint Assessment Missions (UNHCR/WFP)		N/A	
Inter-Agency Assessments		N/A	
Rapid needs assessments		N/A	
Cash and voucher feasibility studies		N/A	
Other			
Monitoring & Reporting (if applicable)	MGD FY17 semi-annual report	Υ	Efficiency, Effectiveness
M&E Plan	Performance Monitoring Plan and New Monitoring Frameworks	Υ	Relevance, Effectiveness, Impact
M&E Policy	USDA Monitoring and Evaluation Policy	Υ	Relevance
M&E Indicators and Definitions	USDA and McGovern-Dole Indicators and Definitions	Υ	Effectiveness, Impact
Country Situation Report (SITREP)		N	
Country Executive Brief	WFP Bangladesh Country Brief	Υ	Relevance
Food Distribution and Post-distribution Monitoring Reports		N	Effectiveness, Impact
Monthly Monitoring Reports	Semi-annual project reports till March 2020	Υ	Effectiveness, Impact, Efficiency
Beneficiary Verification Reports		N/A	
Donor specific reports	Bangladesh FY 17 Semi-annual Report	Υ	Effectiveness, Impact
Output monitoring reports (if applicable)	Quarterly and Monthly Monitoring Reports of RtR and MA	Υ	Effectiveness, Efficiency
Actual and Planned beneficiaries by activity and district/ location by year	Actual and Planned beneficiaries by activity by year; location wise monitoring data is not available, USDA semi-annual reports	Υ	Effectiveness, Impact, Efficiency
Male vs. Female beneficiaries by activity and district/ location by year	Would be required to evaluate the gender component of the programme	N	
Beneficiaries by age group		N/A	

End-Term Evaluation of WFP School-Feeding USDA Mc Govern Dole Grant for FY 2017-2020

End-Term Evaluation of WFF Scho	Joi-reeding USDA MC GOVERN Dole Grant for F1 2017-	2020	
Actual and Planned tonnage distributed by activity by year	FY17 Semi-annual report	Υ	Effectiveness, Impact, Efficiency
Commodity type by activity		N/A	
Actual and Planned cash/voucher requirements (US\$) by activity by year		N/A	
Operational documents (if applicable)		N/A	
Organogram for main office and sub-offices	BDCO McGovern Dole Annual Work Plan FY2019	Υ	Effectiveness, Efficiency, Sustainability
Activity Guidelines		N	
Mission Reports		N	
Pipeline overview for the period covered by the evaluation		N	
Logistics capacity assessment		N/A	
Partners (if applicable)	Terms of Reference	Υ	
Annual reports from cooperating partners	From RtR, MA, YPSA, RIC (Project completion report, if any)	Υ	Effectiveness, Efficiency, Impact Sustainability
List of partners (Government, NGOs, UN agencies) by location/activity/ role/ tonnage handled	List of partners has been provided in ToR. Relevant documents have been shared for their roles.	Y	Effectiveness, Sustainability
Field level agreements (FLAs), Memorandum of Understanding (MOUs)	Roles and Responsibilities of various partners	Υ	Effectiveness, Efficiency Sustainability
Cluster/ Coordination meetings (if applicable)		N/A	-
Logistics/Food Security/nutrition cluster documents		N/A	
NFRs of coordination meetings		N	Sustainability
Other			
Evaluations/ Reviews		Y	Relevance, Effectiveness, Impact Sustainability
Evaluations/ reviews of past or on-going operation	USDA McGovern-Dole International Food for Education and Child Nutrition Programme's Support (2014-2016) to WFP Bangladesh Country Programme: Baseline and End Term Report FY17 Baseline report	Y	Relevance, Effectiveness, Impact, Sustainability

of recaing obbitive dovern bote draint for 11 2017 2		
	Υ	Efficiency, Effectiveness
	N	Efficiency, Effectiveness
	N/A	
	N	Efficiency, Effectiveness
	N	
	Υ	Relevance
BDCO McGovern Dole Annual Work Plan FY2019	Υ	Relevance
	N	
	N/A	
	N/A	
NPAN 2, End line evaluation of Reading Outcomes in Government Primary Schools (USAID's Reading Enhancement for Advancing Development (READ) Activity	Y	
	Υ	
	Υ	Effectiveness, Efficiency
	Υ	
	BDCO McGovern Dole Annual Work Plan FY2019 NPAN 2, End line evaluation of Reading Outcomes in Government Primary Schools (USAID's Reading Enhancement for	N N/A N N N N N N N N N N N N N N N N N

Annex 16. Ethical Considerations

- 1. NRMC understands the United Nations Evaluation Group (UNEG) norms, standards and ethical guidelines and aspires to strictly adhere to the same.
- 2. NRMC adheres to ethical practice and code of conduct during all its evaluations following its own ethical guidelines and that of the clients. Particularly, in relation to evaluations that cater to sensitive population groups such as women and girls, social and religious minorities, disaster affected populations, migratory populations, elderly, disabled and pregnant women, we ensure extra care in the process.
- 3. <u>The team for this assignment was guided by the UNEG ethical guidance principles</u> throughout, which ensured that no violations, like collecting data without consent, collecting data not pertaining to this assignment, accessing areas within the institution premises for which approval has not been taken etc., were committed during the data collection.
- 4. For the interviews, a verbal consent from the respondents was taken. Prior to the consent, the respondent was informed about their *voluntary participation* and *confidentiality of information* being collected. They were given assurance that the data will be kept confidential and no personal identifiers will be mentioned in the report.
- 5. The evaluation team as well as the data collection team adhered to the following three categories of ethical norms:
- **Informed consent:** All interviews were conducted with prior verbal consent of the respondents. The participants were clearly briefed on the intent of the discussions and the use of the findings from the interviews towards research purposes. *The respondents were informed of their right to decline their participation in the interview or not disclose any information that they did not want to reveal.*
- **Right to safeguard integrity:** No information obtained from the responses was made public at any stage of the surveys and thereafter. The database did not have the name of the respondent or family members. All such information was encrypted. A complete privacy of the respondent was maintained.
- Protection from physical, mental and emotional harm: During the survey, enumerators did not ask any
 questions or pose any cross-questions that were personal or sensitive, or that would have physically,
 mentally or emotionally harmed the respondent.
- Access to information regarding research: Data collectors provided all information related to the survey and its objectives. If the respondent wanted to seek more information, they were asked to contact the senior team members for answers.
- **Protection of privacy and well-being:** Personal information of the respondent was not shared with anyone and was kept confidential. It was used for evaluation purposes only.

Annex 17. NRMC's Internal Protocols



Integrity

The staff on payroll or contract always demonstrates honesty, integrity, and professionalism at all times.

The staff is aware of applicable statutes, regulations, practices, and ethical standards governing data collection and reporting.

The team reports information accurately and without bias.

The team is accountable, and holds others accountable, for ethical use of data.



Data Quality

The team promotes data quality by adhering to best practices and operating standards.

The team provides all relevant data, definitions, and documentation to promote comprehensive understanding and accurate analysis when releasing information.



Data Security

The team treats data systems as valuable organizational assets and hence data backup is a mandatory affair.

The team safeguards sensitive data to guarantee privacy and confidentiality as **our servers are accessible to limited staff only.**

- NRMC's Internal Quality Assurance procedures adhered to the following three categories of norms as follows:

 Our internal quality control measures were followed at each stage of our evaluations starting from design of tools, to hiring and training of field teams; from data collection in the field to monitoring of the process; from data analysis till the reporting stage. Some of our key measures undertaken to ensure data quality is as follows:
 - a. **A three-stage internal review process of key deliverables**: Our evaluation teams was structured in a manner that all deliverables including data collection tools, inception report, data analysis plans, and reports are reviewed by the project coordinator, the team leader and an external technical backstopping expert assigned internally for the project.
 - b. Our **evaluation teams travelled extensively** to the field work areas to ensure that the data quality is excellent. We engaged our core evaluation team members to travel for field visits especially for qualitative interviews with sensitive populations. We devised efficient and effective methods to deploy coordinators and supervisors to monitor the data collection process continuously.
 - c. **Assuring data quality during analysis:** Using interactive checking, validation of sample data, and data cleaning by our data analysts, NRMC ensured the quality of data from qualitative or quantitative methods. We ensured that transcripts of the qualitative interviews along with field notes are made available to the evaluation team for better analysis.
 - d. Strong support teams: Training for field teams was conducted by core team members (from the evaluation team). Our professional editor ensured that all reports are edited before sharing with the client. Our internal data processing team ensured that all errors are resolved quickly and thoroughly.

Annex 18. Team Composition and Specific Tasks

Table 15: Team Composition and Responsibilities

Core Team Members	Primary Role	Specific tasks within the Evaluation	Deliverables	Dates
Rahul Agrawal	Team Leader and Evaluation Manager	 Overall project backstopping and coordination of assignment including interaction with WFP CO Technical inputs on research design, development of research tools and conceptual framework, sampling design analysis of data, and quality assurance of the inception, draft, and final report Technical inputs on detailing results framework Oversee quality of deliverables to WFP CO, DEQAS and USDA Designing evaluation frameworks, key indicators and analytical frameworks Technical inputs on evaluation methods and tools Technical backstopping for research design implementation Field work quality assurance Training of data collection teams Tabulation plan, validation of tables and indicators Data analysis Report Writing and presentation 	Inception report, Draft report and Final report	As per the timelines in Annexe N.
Prof. Hafizur Rehman	Advisor- Primary Education	 Technical inputs and advisory on the development of the evaluation methodology Technical inputs on quantitative and qualitative tools Technical backstopping Technical inputs on detailing results framework Designing of EGRA tool and classroom observations 	Inception report, Draft report and Final report	As per the timelines in Annexe N.
Jayesh Bhatia	Quality Assurance Expert	 Defining quality assurance protocols for data collection, analysis and deliverables and ensuring its implementation 	Inception report, Draft report and Final report	As per the timelines in Annexe N.
Mrinalini	Gender Expert	 Development of conceptual framework and evaluation design with a specific focus on gender Development of evaluation indicators and tools Development of tools with inclusion of equity and gender components Contextual analysis of the data with a gender lens Data collection and monitoring of field work Tabulation plan, validation of tables and indicators Development of analytical framework and data analysis Report Writing 	Inception report, Draft report and Final report	As per the timelines in Annexe N.
Aditi Chordia	Research Manager	 Development of evaluation indicators and tools Training of data collection teams Data collection and monitoring of field work(including quality assurance) Tabulation plan, validation of tables and indicators Development of analytical framework and data analysis Report Writing 	Inception report, Draft report and Final report	As per the timelines in Annexe N.

Annex 19. The Training Schedule of the Data Collection Team

	e 16: Training Schedule		
S. No.	Time	Торіс	Responsibility
Day 4			
Day 1	9:30 am-10:00 am	Team Introductions	NRMC and DMA
2.	10:00 am- 10:30 am	Training on WHO norms and guidelines for COVID-19	NRMC
3.	10:30 am-11:30 am	Training of data collection teams on context of the programme, about the programme and the various components of the evaluation. Overview of the tools.	NRMC
4.	11:30 am-12:00 pm	Ethical guidelines to be followed during the evaluation survey	NRMC
5.	12:00 pm-1:30 pm	Training on School Questionnaire	NRMC and DMA
6.	1:30 pm-2:15 pm	Lunch break	
7.	2:15 pm-4:00 pm	Training of school questionnaire contd.	NRMC and DMA
8.	4:00 pm-4:15 pm	Break	
9.	4:00 pm-5:30 pm	Questionnaire for Parents, Headmaster	NRMC and DMA
10.	5:30pm-6:00 pm	Formation of groups (4 groups) basis on the exercise conducted to assess their capabilities	NRMC/DMA
Day 2			
1.	9:00 am-9:30 am	Recap of last day	NRMC and DMA
2.	9:30 am-11:00 am	Questionnaires Teacher, Storekeeper	NRMC and DMA
3.	11:00 am-11:15pm	Break	NRMC and DMA
4.	11:15 am-1:15pm	Mock calls of all questionnaires using CAPI	NRMC and DMA
5.	1:15 pm-2:00 pm	Lunch Break	
6.	2:00 pm-4:00 pm	Training on FGDs	NRMC and DMA
7.	4:00 pm-4:15 pm	Break	
8.	4:15 pm-5:30 pm	Mock calls and Revision for the day	NRMC and DMA
Day 3			
1.	7:30 am-12:30 pm	Field Practice	NRMC and DMA
2.	12:30 pm-1:00 pm	Lunch	
3.	1:00 pm-3:00 pm	Field practice	NRMC and DMA
4.	3:00 pm-4:00 pm	Field enumerators share experiences, lessons and queries	NRMC and DMA
5.	5:00 pm-6:00 pm	De-briefing of the team and query resolution	NRMC and DMA
6.	6:00 pm -6:30 pm	Finalize field movement plan	NRMC and DMA

Annex 20. End-Term Values of Key Indicators

Table 1

Result level (Indicator	Indicator	Source and measurement	Targets	Base Value		eline by sex	Mid Value ¹¹⁴		lline by sex	End Value	End line	Value by ex
no.)				Project	Male	Female	Project	Male	Female	Project	Male	Female
					Project	Project		Project	Project		Project	Project
SO1	Percent of students who, by the end of two grades of primary schooling, demonstrate that they can read and understand the meaning of the grade-level text	Students reading and understanding ability were assessed using the EGRA tool. The tool was administered with 420 students in intervention and 280 students in comparison schools in Grade 3. Students were categorised into emergent, beginner and reader categories with comprehension ability based on a subtest score, as recommended by EGRA guidelines. Students who can read more than 45 words and correctly answer 4-5	35%	6.9%	8.4%	5.5%	28%	25%	32%	28%	25%	32%

¹¹⁴ All midterm values are on the basis of WFP monitoring report and extrapolated on the basis of findings from the sample survey of the mid-term evaluation

		End-Term Evalua	HOH OF WEP 3	chool-reeding	OSDA MC GOV	ern Dole Gra	antior FY ZUI	7-2020				
		questions are indicated here.										
1.1	Number of school administrators and officials in target schools who demonstrate the use of new techniques or tools as a result of USDA assistance	No. of trained headmasters who reported using and demonstrating the use of new learning techniques and tools	116	0	0	0	78	68	10	88 (extrapo lated)	14	4
1.1	Number of teachers/educator s/teaching assistants in target schools who demonstrate the use of new and quality teaching techniques or tools as a result of USDA assistance	Teachers, educators, teaching assistants who have successfully completed a pre- or inservices training programme to teach in schools or equivalent non-school based settings over the past one year were then assessed on whether they are using the learned techniques. Use of techniques was assessed by asking their supervisors whether the teacher is using the techniques he/she learned in the classroom.	584	117	40	77	338	175	163	496 (extrapo lated)	39	63

		Enu-Term Evalua	CIOII OI VVII D	enoor recamp	ODDIT ME GOV	crit boic are	AIIC 101 1 1 201	7 2020				
1.1	Percent of teachers in target schools who attend and teach school at least 90 percent of scheduled school days per school year ¹¹⁵	Regular teacher attendance was defined as attending more than or equal to 90 percent of school days; teacher attendance was assessed using monthly school records of all the teacher from sample schools and the number of working days per month during the period July 2017-September 2017	75%	82.3%	90.9%	76.1%						
1.2	Percent of students in classrooms identified as attentive by their teachers	Attentiveness of students is based on the perception of teachers on the attentiveness of sampled students from each school	70%	70.3%	68.8%	71.7%	75.1%	71.4%	78.9%	75.1%	71.4%	78.9%
1.3	Number of students enrolled in school receiving USDA assistance	Student enrolment is based on monthly school records (pre- primary and primary) of the sample schools for the academic year commencing January 2018	47,586	268 (average per school) ¹¹⁶	125 (average per school)	142 (average per school)	322 (average per school) 47586 (from monitori ng report)	153 (average per school)	169 (average per school)	368 (average per school) 45062 (from monitor ing report)	173 (average per school) 20897 (from monitori ng report)	196 (average per school) 24165 (from monitor ing report)

¹¹⁵ The data for this indicator could not collected in midterm evaluation due to government's circular which restricts access to teacher's attendance data for anyone apart from education department.

¹¹⁶ Comparable values were not available as the presented number was derived from the sample of the baseline (data for all 146 schools was not available).

		End-Term Evalua		encor recamp						1	1	
1.3	Percent of students regularly (at least 80 percent of the school days) attending school	Student attendance was measured using the attendance record of fifteen randomly selected students from every sample school for the last academic semester (September 2017-February 2018).	82%	83.3%	84.4%	82.4%	85.2 %	82%	88.3%	88.7%	82.4%	94%
1.3	Average number of school days missed by each student due to illness	Data was collected by asking students the no. of school days missed in the last 1 week and out of the missed school days, how many were missed due to illness.	5	2	2	2	2	2	2	2	2	2
1.3	Percent of parents in target communities who can name at least three benefits of primary education	Data was collected through interviews with parents and asking them about the benefits of primary education.	70%	67.8%	61.3%	72.4%	73.2%	80%	66.4%	71%	80%	69%
2.1	Percent of students who can identify at least three key health and hygiene practices	Students who could identify three or more key health and hygiene practices during the primary survey	65%	25.1%	27.6%	22.7%	39.2%	39.6%	38.9%	39.2%	39.6%	38.9%
2.2	Number of individuals trained in safe food preparation and storage as a result	The data represents teachers, headmasters and storekeepers who reported having	322	0	0	0	94	66	28	94	66	28

		Eliu-Terili Evalua	0011 01 1111 0	choor recamb	ODDIT FIE GOV	crir boic are		7 2020				
	of USDA assistance	received training on storage practices										
2.2	Number of individuals who demonstrate the use of new safe food preparation and storage practices as a result of USDA assistance	This data was collected through observation in the storage facilities during the primary survey.	290	35	22	13	94	66	28	94	66	28
2.2	Percent of storekeepers who can identify at least three safe storage practices	This data was collected through the interviews with the storekeepers	50%	96.7%	NA	NA	100%	100%	100%	85%	92%	75%
2.4	Number of schools using an improved water source	Schools that had any of the following sources of water: Tap water, RO plant within the school, Borehole, protected dug well or Protected spring Data collected from WFP Monitoring report	146	26	NA	NA	96	NA	NA	134	NA	NA

2.4	Number of schools with improved sanitation facilities	Schools that have any of the following sanitation facilities: Flush or pour/flush facilities connected to a piped sewer/septic/pit latrine, flush or pour/flush toilets without a sewer connection, Pit latrine with a slab, Ventilated improved pit latrines or Composting toilets Data collected from WFP Monitoring report	146	11	NA	NA	99	NA	NA	134 ¹¹⁷	NA	NA
2.5	Number of individuals trained in child health and nutrition as a result of USDA assistance ¹¹⁸	Teachers and headmasters who received training on health, hygiene and nutrition	730	0	0	0	25 (as per survey) 1480 (from monitori ng report)	17	8	79 (46 head teacher and teacher and 33 parents)	22	57
SO2	Number of individuals who demonstrate the use of new child health and nutrition practices as a result of	Data for handwashing was collected from parents. The values represent those parents who were trained by WFP and among them who reported washing	28,600	114	NA	NA	204 (extrapol ated) 42 (25 head teachers and teachers	19	23	65 (46 head teachers and teachers + 19 parents)	22	43

¹¹⁷ WFP monitoring report Oct 19-Mar 20

¹¹⁸ Individuals consist of headmasters, teachers and parents for this indicator. While none of the individuals have been trained on child health and nutrition practices under this programme yet, the values given in the table represents the number of headmasters and teachers who have received training on health, hygiene, and nutrition from the GoB or any other source.

	USDA	hands for 4 or more		8			+ 17					
	assistance ¹¹⁹	out of 6 critical times					parents)					
		Adding to this, the										
		number of head										
		teachers and teachers										
		who demonstrated use										
		of child health and										
		nutrition practices.										
		Dietary diversity of										
		pupils was measured										
		through interviewing		4.0	4.0	4.0	4.07	4.06		4.05	4.00	4.00
		parents using 24 hours		4.2	4.2	4.3	4.97	4.96	4.99	4.85	4.88	4.82
		recall method. Mean										
		Dietary Diversity Score is presented here.										
		is presented here.										
2.5	Number of students receiving deworming medication(s)	This data was collected from the headmasters	47,486	0	0	0	47,000	22,266	24,734	44,491 120	-	-
1.3.3	Number of educational facilities (i.e. water systems and latrines) rehabilitated/cons tructed as a result	This data was collected from the headmasters through school questionnaires	35	N.A.	N.A.	N.A.	18 ¹²¹	NA	N.A.	32 ¹²²	NA	NA

¹¹⁹ Child health and nutrition practices were assessed using 3 parameters; Handwashing, Dietary Diversity and Deworming (data for deworming has been reported separately) ¹²⁰ Reported from WFP Monitoring Report (October 2019 to March 2020)

¹²¹ Schools that reported to receive support from WFP for rehabilitation/construction of toilets, storage facilities, water systems, library, playground, classroom etc.

¹²² Reported from WFP Monitoring Report (October 2019 to March 2020)

		End-Term Evalua	thon or with 5	chool-reculing	USDA MC UUV	ern Dole di	antion in 201	17-2020				
	of USDA											
	assistance											
SO1	Number of individuals benefitting directly from USDA-funded interventions	WFP Monitoring reports	43,438	N.A.	N.A.	N.A.	51,232 ¹²³	N.A.	N.A.	45,062 124	20,897	24,165
SO1	Number of individuals benefitting indirectly from USDA-funded interventions	WFP Monitoring Reports	175,044	N.A.	N.A.	N.A.	175,044 125	N.A.	N.A.	180248	N.A.	N.A.
2.4	Number of "Little Doctor" students supported by WFP	This was collected through school questionnaire	2,025	N.A.	N.A.	N.A.	2,093	N.A.	N.A.	2044	N.A.	N.A.
1.4.4	Number of Parent- Teacher Associations (PTAs) or similar "school" governance structures supported as a result of USDA assistance	This is based on an interview with headmasters on the existence of SMCs and PTAs in the school	334	59 ¹²⁶	NA	NA	189	NA	NA	189	NA	NA

¹²³ Individuals included in this indicator are students, headteacher, Grade I and Grade II Bangla teachers, Govt. officials, SRM teachers and SMC members.

¹²⁵ Individuals reported for this indicator includes parents of the students receiving school meals

¹²⁶ All these schools had school governance structures prior to commencement of activities under the current USDA grant

		Ena-Term Evalu	ation of Will B	choor recamb	ODDIT MC GOV	vern Doic an	ant 101 1 1 20.	17 2020				
1.4.4	Number of public- private partnerships formed as a result of USDA assistance	WFP monitoring reports	1	N.A.	N.A.	N.A.	N.A.	N.A.	N.A.	1	N.A.	N.A.
1.4.4	Value of new public and private sector investments leveraged as a result of USDA assistance	WFP Monitoring Reports	\$227.1	N.A.	N.A.	N.A.	USD 19 million dollars	N.A.	N.A.	USD 5.2 million dollars ¹²⁷ , 1.3. million dollars ¹²⁸	N.A.	N.A.
1.4.2	The number of educational policies, regulations and/or administrative procedures in each of the following stages of development as a result of USDA assistance: • Stage 1: Analysed • Stage 2: Drafted and presente d for public/sta	WFP Monitoring Reports	2	N.A.	N.A.	N.A.	2	N.A.	N.A.	2	N.A.	N.A.

¹²⁷ value of GoB in school feeding ¹²⁸ funding support from Japan and Danish Government

		Ena-Term Evalua	thom or will b	choor recamg	OSDII ME GOV	CITI DOIC GIA	1111101 1 1 201		7			
	keholder											
	consultati											
	on											
	• Stage 3:											
	Presented											
	for											
	legislation											
	/decree											
	• Stage 4:											
	Passed/A											
	pproved											
	Stage 5: Passed for											
	which											
	implementation											
	has begun											
	Number of											
	meetings/worksho											
	ps/training											
	sessions held for	WFP Monitoring										
1.4.4, 1.4.1	institutional	Reports	142	N.A.	N.A.	N.A.	6	N.A.	N.A.	139	N.A.	N.A.
	capacity to	Reports										
	implement SF as a											
	result of USDA											
	assistance											
	Number of											
	community											
	mobilization	WFP Monitoring										
1.4.4	workshops	Reports	38	N.A.	N.A.	N.A.	N.A.	N.A.	N.A.	N.A. ¹²⁹	N.A.	N.A.
	organized as a	Tieports										
	result of USDA											
	assistance											

¹²⁹ Planned activities like community mobilization workshop for parents and health and hygiene sessions for students had to be postponed as schools are closed since mid-March 2020.

		Liiu-Teriii Evalua		1								
	Number of pilot initiatives	WFP Monitoring Reports										
1.4.1, 1.4.2, 1.4.4	supported to design SF modalities as a result of USDA assistance	·	4	N.A.	N.A.	N.A.	N.A.	N.A.	N.A.	N.A.	N.A.	N.A.
1.4.1	Number of government staff trained as a result of USDA assistance	WFP Monitoring Reports	20,400	N.A.	N.A.	N.A.	837	N.A.	N.A.	5,227		
2.2, 1.4.1,	Number of technical training for system development for service/food procurement, quality control, supply chain, and strengthened online database system and gender mainstreaming in the programme as a result of USDA assistance	WFP Monitoring Reports	284	N.A.	N.A.	N.A.	30 ¹³⁰	N.A.	N.A.			
SO1, SO1	Number of schools supported by the Government with school feeding as a	WFP Monitoring Reports	13,482	N.A.	N.A.	N.A.		N.A.	N.A.			

¹³⁰ From WFP monitoring reports

		Ena Term Evalue										
	result of USDA assistance											
1.4.4	Number of social mobilization/com munity meetings as a result of USDA assistance	WFP Monitoring Reports	84	N.A.	N.A.	N.A.	N.A.	N.A.	N.A.	N.A.	N.A.	N.A.
1.4.4	Number of teachers, parents and school management committee members attended the community mobilization workshops	WFP Monitoring Reports	1,168	N.A.	N.A.	N.A.	N.A.	N.A.	N.A.	N.A.	N.A.	N.A.
1.2.1.1 & 1.3.1.1	Number of social assistance beneficiaries participating in productive safety nets as a result of USDA assistance	WFP Monitoring Reports	41,334	N.A.	N.A.	N.A.	47,586	22,588	24,998	45,062	20,897	24,165

Table 2

			Base	value		Value	by sex		Mid	value		Value b	y sex		End v	/alue		Value	by sex	
Result level	Indicator	Source and measurement	Proj	Com pari	N	//ale	Fei	male	Proj	Comp ariso	Ma	ale	Fen	nale	Project	Comp ariso	M	lale	Fen	nale
			ect	son	Pro ject	Comp ariso n	Proj ect	Comp ariso n	ect	n	Project	Compa rison	Proje ct	Comp ariso n		n	Proje ct	Compa rison	Project	Comp arison
SO1	Percent of students who, by the end of two grades of primary schooling, demonstr ate that they can read and understan d the meaning of the grade-level text	students reading and understanding ability were assessed using the EGRA tool. The tool was administered with 420 students in intervention and 280 students in comparison schools in Grade 3. Students were categorised into emergent, beginner and reader categories with comprehensio n ability based on a sub-test score, as recommended by EGRA guidelines. Students who	6.90 %	13.6 0%	8.4 0%	11.70 %	5.50 %	15.40 %	28%	17%	25%	12%	32%	23%	28%	17%	25%	12%	32%	23%

		can read more than 45 words and correctly answer 4-5 questions are indicated here.																		
1.1	Number of textbooks and other teaching and learning materials provided as a result of USDA assistance	Number of textbooks and other teaching materials provided	0	0	N.A	N.A	N.A	N.A	82,8 07	0	NA	NA	NA	NA	2,60,7 28	0	NA	NA	NA	NA
1.1	Number of school administr ators and officials trained or certified as a result of USDA assistance	No. of headmasters who have successfully completed a pre- or inservices training programme to teach in schools or equivalent non-school based settings over the past year.	0	0	0	0	0	0	88	0	68	0	20	0	97 (extra polate d) 20 (based on survey)		15 (base d on surve y)		5 (based on survey)	

1.1	schools who demonstr	No. of trained headmasters who reported using and demonstrating the use of new learning techniques and tools	0	0	0	0	0	0	78	0	68	0	10	0	88 (extra polate d) 18 (based on survey)	14 (base d on surve y)	4 (based on survey)	
1.1	Number of teachers/ educators /teaching assistants trained or certified as a result of USDA assistance	Teachers, educators, teaching assistants who have successfully completed a pre- or inservices training programme to teach in schools or equivalent non-school based settings over the past year.	0	0	0	0	0	0	404	0	209	0	195	0	550 (extra polate d) 113 (based on survey)	43 (as per surve y)	70 (as per survey)	

of teace edu /tea assi in ta scho who dem ate use new qua teace tech s or as a of U	nonstr the of vand	117	110	40	37	77	73	338	0	175	0	163	0	496 (extra polate d) 102 (based on survey)		39 (esti mate d base d on surve y findin gs)		63 (estim ated based on survey findin gs)	
---	-----------------------------	-----	-----	----	----	----	----	-----	---	-----	---	-----	---	--	--	---	--	--	--

1.1	Percent of teachers in target schools who attend and teach school at least 90 percent of scheduled school days per school year	Regular teacher attendance was defined as attending more than or equal to 90 percent of school days; teacher attendance was assessed using monthly school records of all the teacher from sample schools and the number of working days per month during the period July 2017- September 2017	82.3 0%	86.8 0%	90. 90 %	92.50 %	76.1 0%	83.10			-							-		
1.1	Number of classroom libraries (book shelves with books) establishe d as a result of	No. of schools that have classroom libraries within their premises	0	0	NA	NA	NA	NA	30	0	NA	NA	NA	NA	30	0	NA	0	NA	0

	USDA assistance																			
1.2	Number of daily school meals (breakfast, snack, lunch) provided to schoolage children as a result of USDA assistance	This data was collected from the school records	NA	NA	NA	NA	NA	NA	24,8 8,91 4	0	NA	0	NA	0	44,38, 900	0	NA	0	NA	0
1.2	Number of school-age children receiving daily school meals (breakfast, snack, lunch) as a result of USDA assistance	This data was collected from the school records	NA	NA	NA	NA	NA	NΑ	46,7 91	0	22,211	0	24,58 0	0	45,062	0	21,39	0	23,671	0
1.2	Percent of students in classroom s	Attentiveness of students is based on the perception of teachers on	70.3 0%	89.2 0%	68. 80 %	89.60 %	71.7 0%	88.90 %	75.1 0%	71.20 %	71.40 %	71.30 %	78.90 %	71%	75.10 %	71.20 %	71.40 %	71.30 %	78.90 %	71%

	identified as attentive by their teachers	the attentiveness of sampled students from each school																		
	Number	Student enrolment is	268	364	125	163	142	200	322	401	153	182	169	219	368	355	173	157	196	197
1.3	of students enrolled in school receiving USDA assistance	based on school records (pre-primary and primary) of the sample schools for the most recent academic year	(Ave rage per sam ple scho ol)	(Ave rage per sam ple scho ol)	(Av era ge per sa mp le sch ool)	(Aver age per samp le scho ol)	(Ave rage per sam ple scho ol)	(Aver age per samp le scho ol)	(Ave rage per sam ple scho ol)	(Aver age per samp le scho ol)	(Avera ge per sampl e school	(Avera ge per sampl e school	(Aver age per samp le scho ol)	(Aver age per samp le scho ol)	(Avera ge per sampl e school	(Aver age per samp le scho ol)	(Aver age per samp le scho ol)	(Avera ge per sampl e school	(Avera ge per sampl e school	(Avera ge per sampl e schoo l)
	Percent of students regularly (at least 80 percent of the school days) attending school	Student attendance was measured using the attendance record of fifteen randomly selected students from every sample school for the last academic semester (September 2017-February 2018).	83.3	91.8	84. 40 %	89.80	82.4 0%	93.80	85.2 0%	93.60	82%	92.70	88.30 %	94.60	88.70 %	96.00	82.4	97.40 %	93.90 %	95.20 %

1.3	Average number of school days missed by each student due to illness	Data was collected by asking students the no. of school days missed in the last 1 week and out of the missed school days, how many were missed due to illness.	2	2	2	2	2	2	2	2	2	2	2	2	2	2	2	2	2	2
1.3	Percent of parents in target communit ies who can name at least three benefits of primary education	Data was collected through interviews with parents and asking them about the benefits of primary education.	67.8 0%	66.0 0%	61. 30 %	63.20 %	72.4 0%	67.70 %	73.2 0%	70%	80%	85.70 %	66.40 %	69%	71%	77%	80%	65%	69%	80%
2.1	Percent of students who can identify at least three key health and hygiene practices	Students who could identify three or more key health and hygiene practices during the primary survey	25.1 0%	34.6 0%	27. 60 %	31.70 %	22.7	37.30 %	39.2 0%	38.80 %	39.60 %	37.20 %	38.90 %	40.50 %	39.20 %	38.80 %	39.60 %	37.20 %	38.90 %	40.50 %

2.2 Number of individual s trained in safe food preparatio n and storage as a result of USDA assistance	received training on storage practices	0	0	0	0	0	0	94	0	66	0	28	0	94	0	66	0	28	0
Number of individual s who demonstr ate the use of new safe food preparatio n and storage practices as a result of USDA assistance	This data was collected through observation in the storage facilities during the primary survey and the numbers of teachers and headmasters who reported to demonstrate the use of new safe food preparation and storage practices and represents the numbers out of the individuals who are trained	35	NA	22	NA	13	NA	94	0	66	0	28	0	94	0	66	0	28	0

2.2	Percent of storekeep ers who can identify at least three safe storage practices	This data was collected through interviews with storekeepers	96.7 0%	NA	NA	NA	NA	NA	100	0	100%	0	100%	0	85%	0	92.0 %	0	75.0%	0
2.4	Number of schools using an improved water source	Schools that had any of the following sources of water: Tap water, RO plant within the school, Borehole, protected dug well or Protected spring	26	14	NA	NA	NA	NA	30	20	NA	NA	NA	NA	30	20	NA	NA	NA	NA
2.4	Number of schools with improved sanitation facilities	Schools that have any of the following sanitation facilities: Flush or pour/flush facilities connected to a piped sewer/septic/pitlatrine, flush or pour/flush toilets without a sewer connection, Pitlatrine with a	11	17	NA	NA	NA	NA	29	20	NA	NA	NA	NA	29	20	NA	NA	NA	NA

		slab, Ventilated improved pit latrines or Composting toilets																		
2.5	Number of individual s trained in child health and nutrition as a result of USDA assistance	Teachers and headmasters who received training on health, hygiene and nutrition	0	0	0	0	0	0	25 (19) teac hers and 6 hea d teac hers) (as per surv ey)	0	17	0	8	0	79 (7 head teache rs and 39 teache rs and 33 parent s) (as per survey)	0	22 (16 teach ers and 4 head teach ers + 2 fathe rs) (as per surve y)	0	57 (23 teache rs and 3 head teache rs + 31 mothe rs) (as per survey)	0
2.5	Number of individual s who demonstr ate the use of new child health and nutrition practices as a result	Data for handwashing was collected from parents. The values represent those who are trained by WFP and among them who reported washing hands for 4 or more	114	43	NA	NA	NA	NA	42(2 5 hea d	0	19	0	23	0	65 (46 head teache rs and teache rs +19 parent s	0	20 head teach ers and teach ers + 2 fathe rs	0	26 head teache rs and teache r + 17 mothe rs	0

¹³¹ Individuals consist of headmasters, teachers and parents for this indicator. While none of the individuals have been trained on child health and nutrition practices under this programme yet, the values given in the table represents the number of headmasters and teachers who have received training on health, hygiene, and nutrition from the GoB or any other source.

	of USDA assistance	out of 6 critical times.																		
		Adding to this, the number of head teachers and teachers who demonstrated use of child health and nutrition practices.							teac hers and teac hers + 17 pare nts)											
		Dietary diversity of pupils was measured through interviewing parents using 24 hours recall method. Mean Dietary Diversity Score is presented here.	4.2	4.2	4.2	4.2	4.3	4.1	4.97	5.49	4.96	5.5	4.99	5.48	4.85	5.04	4.88	5.11	4.82	5
2.5	Number of students receiving dewormin g medicatio n(s)	This data was collected from the headmasters	0	0	0	0	0	0	47,0 00	29,64 4	22,266	14,257	24,73 4	15,38 7	44,491 (WFP monit oring report Oct 19 to March 20)		NA		NA	

¹³² Child health and nutrition practices were assessed using 3 parameters; Handwashing, Dietary Diversity and Deworming (data for deworming has been reported separately)

Founda tional results	Number of Parent- Teacher Associatio ns (PTAs) or similar "school" governanc e structures supported as a result of USDA assistance	This is based on an interview with headmasters on the existence of SMCs and PTAs in the school	59 133	40	N.A ·	N.A.	N.A.	N.A.	189	N.A.	N.A.	N.A.	N.A.	N.A.	320 (WFP monit oring report Oct 19 to Mar 20)	N.A.	N.A.	N.A.	N.A.	N.A.
-----------------------------	--	--	-----------	----	----------	------	------	------	-----	------	------	------	------	------	--	------	------	------	------	------

¹³³ All these schools had school governance structures prior to commencement of activities under the current USDA grant

Annex 21. Terms of Reference for Endterm Evaluation

The Terms of Reference (TOR) presented here are for the Fiscal Year (FY) 2017 – FY2020 McGovern-Dole International Food for Education and Child Nutrition Grant (McGovern-Dole) funded through the U.S. Department of Agriculture (USDA). This programme aims to reach 47,689 primary school aged children per year with fortified biscuits in two sub-districts of Cox's Bazar, Bangladesh. The sub-districts are Ukhiya and Kutubdia. The programme will target 146 government and non-government organization supported schools. The biscuits will be produced by a local biscuit factory using the wheat donated under this agreement. The biscuits will be fortified with vitamins and minerals to reduce micronutrient deficiencies in students. Complimentary activities aimed at improving literacy by increasing classroom instruction, awareness of health and hygiene practices, and community engagement in education complement the provision of biscuits to students.

The three-year programme was developed with support from the Ministry of Primary and Mass Education (MoPME), particularly with the soon to be approval of the School Feeding Programme in Poverty Prone Areas (SFPPA). WFP and MoPME have a close working relationship which entails four WFP staff seconded to MoPME to assist with capacity strengthening for managing the implementation of the School Feeding Programme. WFP and MoPME hold formal bi-monthly meetings with the SFPPA project director and four to five key government staff on the programme. The McGovern-Dole project will engage the sub-recipient Room to Read (RtR) to implement targeted education activities specifically designed to achieve McGovern-Dole's Strategic Objectives (SO). RtR will implement their innovative and nationally aligned early grade literacy activities and provide overall technical assistance to two local NGOs. Muslim Aid (MA) and Young Power in Social Action (YPSA) are two additional sub-recipients who will be implementing literacy, school meals, nutrition and capacity strengthening activities at the local and district level. MA will primarily work in Ukhiya whereas YPSA will work in Kutubdia. Both organizations were selected to work on the McGovern-Dole programme because they were already partners with WFP on school meals programmes prior to the McGovern-Dole award.

The purpose of this TOR is two-fold. Firstly, it provides key information to the evaluation team and helps guide them throughout the evaluation process; and secondly, it provides key information to stakeholders about the proposed evaluations. The evaluation process will be managed by an Evaluation Manager (WFP - EM) appointed by the WFP Bangladesh Office. The EM will be the main focal point for day to day contact with the hired evaluation firm during the evaluation period. The WFP - EM will be supported by the M&E Unit not associated with the implementation of the programme in the WFP Bangladesh country office. A competitive bidding process will result in an outside firm to be contracted to carry out the actual evaluation. Appropriate safeguards to ensure the impartiality and independence of the evaluation are outlined within this TOR.

The evaluation process entails three deliverables and will be commissioned by the Bangladesh Country Office. They will be undertaken in a single assignment (contract). The specific deliverables (timeframes mentioned are subject to change) include:

Evaluation	Date
Baseline evaluation report	January – June 2018
Midterm evaluation report	June – December 2019
End-line evaluation report	June – December 2020

The first deliverable will provide information about the pre-project situation, establish a baseline and review project targets. The second deliverable will provide an evidence-based assessment of the project outcome, independent evaluation of the operation and associated interventions about halfway through the project so that WFP-Bangladesh can adjust the project design/implementation for the remaining project period. The final deliverable will be a final evaluation of the three-year programme to inform any future project design, outcomes and lessons learned.

This FY2017 programme is located in a different district than the previous three-year funding support from USDA. As such, programme design, targeting and interventions are unique to this new cycle of funding. Noting these differences, the evaluation firm may wish to review previous programme evaluations and findings to support the evaluation design.

Bangladesh's School Meals Context and Subject

Bangladesh is one of the most densely populated and disaster-prone countries in the world. Its population is estimated at over 160 million and it is classified as a least-developed, low-income, food-deficit country. It falls in the low human development category, ranking 142 out of 185 countries on the Human Development Index. Despite significant gains in terms of macro-economic growth and human development over the past decade, Bangladesh continues to experience high levels of extreme poverty, and high rates of food insecurity and undernutrition. Forty-one percent of children under the age of five are stunted, 16% are wasted, and 36% are underweight; levels that are above public emergency thresholds. Bangladesh is also highly vulnerable to natural disasters, such as flooding and cyclones, which exacerbates food insecurity status of millions of people.

Bangladesh also faces the human development challenge of illiteracy. The national literacy rate is 50.5% (11-45 years) and among 11-14-year old, 19.5% are non-literate and 10.4% are semi-literate. In recent years, Bangladesh has made significant progress in its efforts to address illiteracy, especially with regard to increasing access to education and gender equity at the primary level, and is on track to reach the net enrolment target of Millennium

Development Goal 2, universal primary education, by 2015.

The gradua	tion of USDA fun	ded progr	ammes to	GoB
District	Upazila	No. schools	No. of children	Graduation Year/month
	Kurigram Sadar	177	45,846	12-Jun
	Ulipur	408	69,978	12-Jun
	Chilmari	146	24,943	14-Dec
	Rajarhat	36	1,074	14-Dec
Kurigram	Nageshwari	315	59,909	14-Dec
	Bhurungamari	153	34,819	12-Jun
	Fulbari	199	29,034	14-Dec
	Rowmari	142	36,175	14-Dec
	Rajibpur	69	16,494	14-Dec
Barisal	Bakergonj	348	86964	12-Feb
	Gobindhagonj	273	70002	14-Dec
	Saghata	182	45693	14-Dec
Gaibandha	Gaibandha Sadar	224	51,694	17-Dec
	Fulchari	116	26,992	17 Dec
	Sundarganj	226	69,267	17-Dec
Total		3,050	668,885	

Targeted Beneficiaries and Regions: In line with USDA and GoB priorities, the most vulnerable and food insecure areas of Bangladesh will be targeted by this McGovern-Dole programme. The programme will operate in two sub-districts of Cox's Bazar, Ukhiya and Kutubdia. Cox's Bazar has a poverty rate of 32% and an extreme poverty rate of 17% and is highly food insecure with over 34% of the population below the food consumption poverty line. The region is also experiencing a Level 3 emergency with the influx of over 600,000 ethnic Rohingya refugees from Myanmar.

The education system in Bangladesh consists of approximately 150,000 institutions, 40 million students, and a million

teachers. In addition, there are thousands of non-formal primary education centres and quomi (indigenous) faith-based madrasas not included in education statistics. There are approximately 18 million students and 80,000 institutions in primary education. Participation in education has expanded remarkably over the past two decades. The Government of Bangladesh has implemented several mechanisms for incentivizing school attendance, including a national school feeding programme for 2.5 million children with the support of WFP; the distribution of financial stipends to 13 million poor children and their families (including disabled children) under a cash for education programme; and the provision of free textbooks.

As a result, at the primary level, there is over 97% enrolment while gender parity in primary enrolment has also been achieved. The expansion in education (SDG4) has been widely celebrated but the quality of education remains a serious concern as are high drop-out rates, which increasingly affect young girls and boys dropping out of school to pursue economic activities. Significant education challenges remain however relating to attendance, completion, and a prevailing low national literacy rate (51.3%). These challenges are amplified in Cox's Bazar.

WFP has shifted from direct delivery of biscuits to supporting the government in managing the national school feeding programme. In 2007, WFP assisted directly two million children. This number reduced to one million in 2014 and was further reduced to 500,000 in 2016 as a result of the government gradually taking over from WFP. The graduation of McGovern-Dole supported schools to the Government of Bangladesh began in 2012. Since this time, 520,931 students in 2,448 schools have been handed over to the Government of Bangladesh. For specific district and school information, please see the chart above. Since the start of the SFPPA, WFP has been providing technical assistance to the Government to manage school feeding activities through an embedded Capacity Support Unit (CSU) in the Department of Primary Education.

Programme Interventions

The project will use McGovern-Dole commodities and cash funding to contribute directly towards both of the McGovern-Dole programme's highest-level Strategic Objectives, McGovern-Dole SO1: Improved Literacy of School-Aged Children and McGovern-Dole SO2: Increased Use of Health and Dietary Practices. WFP has developed a comprehensive programme to provide fortified biscuits at the early hour of school and complimentary educational interventions. The following activities will be undertaken and contribute toward the achievement of SO1 and SO2:

- Build Capacity: WFP will provide technical assistance to MoPME to finalize the SFPPA and strategy and support scaling up school feeding. WFP will develop an action plan for policy implementation and will conduct an assessment for the implementation strategy.
- Distribute Food: WFP in collaboration with the MoPME will provide fortified biscuits to school children in the Cox's Bazar District of Bangladesh. WFP will arrange for the fortified biscuits to be produced by local biscuit factories, using the wheat donated under this agreement.
- Improve Student Enrolment/Attendance: Through sub recipient, Room to Read, WFP will organize awareness campaigns on the importance of education at both the community and central level.
- Promote Improved Health: In cooperation with the NGOs Muslim Aid UK and Young Power in Social Action,
 WFP will improve water systems and latrine facilities in selected participating primary schools and provide
 the schools with the needed pumps and motors. The NGOs will organize parent gathering sessions at the
 school level to discuss topics related to health, hygiene and nutrition awareness; support deworming
 distribution and develop and disseminate information education materials to help visualize good hygiene
 practices.
- Promote Improved Nutrition: WFP will establish school gardens, school garden clubs, and provide training to SMC's, teachers, and community members on the establishment and maintenance of school gardens.
- Support Improved Literacy: Through the sub-recipient Room to Read, instruction materials will be
 developed and distributed to teachers and school administrators in grades 1 and 2 in all participating
 schools. School reading corners in all of the project schools will be established in grades 1-5. A variety of
 additional education related activities will also be implemented.
- Support Improved Safe Food Prep and Storage: WFP will train biscuit manufacturers in food safety standards for safe preparation of biscuits and appropriate storage practices. MoPME officials will be trained in monitoring the biscuit manufacturers. WFP will organize training on food storage practices for MoPME, school teachers, and administrators at the local level.

Project Population		
Participant		Approximate number
Number of Upazila/sub-district		2
Number of Schools		146
Student		47,689
Parents		95,378
School Administrators		146
Teacher		730
District &	Upazila/ sub-	10 (Cox's Bazar district & two Upazila
district level education officials		education officials)

Evaluation Criteria and Questions

The evaluations proposed will use the standard evaluation criteria of Relevance, Effectiveness, Efficiency, Sustainability, and Impact as well as Adequacy, Transparency, and Timeliness. Gender Equality and the Empowerment of Women (GEEW) should be mainstreamed throughout.

The FY17 mid-term and end-line evaluation will address the proposed key evaluation questions (see Annex III: Evaluation Criteria and Questions FY17 baseline, mid-term and end-line evaluations). These are only the key indicative questions and sub-questions, in order to provide the background to the evaluation team. The evaluation team is therefore required to further elaborate the questions and sub questions under each criterion during the inception phase of each evaluation.

Collectively, the questions aim at highlighting the existing circumstances, performance of school meal activities during the project period and key lessons learnt, which could inform future strategic and operational decisions. Evaluability is the extent to which an activity or a programme can be evaluated in a reliable and credible fashion. A preliminary evaluability assessment will be done by the Country Office at the initial stage of the project cycle, which will be deepened by the evaluation team in each inception package relating to deliverables. The evaluation team shall notably critically assess data availability and take evaluability limitations into consideration in its choice of evaluation methods. In doing so, the team will also critically review the evaluability of the gender aspects of the

operation, identify related challenges and mitigation measures and determine whether additional indicators are required to include gender empowerment and gender equality dimensions.

The evaluations will take a programme theory approach based on the results framework. It will draw on the existing body of documented data as far as possible and complement and triangulate this with information to be collected in the field.

Stakeholders and Users Stakeholders

A number of stakeholders both inside and outside of WFP have interests in the results of the evaluation and some of these will be asked to play a role in the evaluation process. Those include WFP Country Office, Regional Bureau, and WFP Washington Office, as well as key headquarters Divisions (Programme Policy Division, the Performance Management, and Monitoring Division and the Office of Evaluation among others). Externally, USDA including the Food Assistance Division in Washington, DC and the regional Agricultural Attaché, and other key project partners, including Government of Bangladesh, specifically the Ministry of Primary and Mass Education (MoPME), Directorate of Primary Education (DPE), Local Government Division (LGD), Department of Public Health and Engineering (DPHE), Ministry of Health and Family Welfare. In addition, NGOs and international organizations Room to Read, Muslim Aid-UK, YPSA, BRAC, GAIN (Global Alliance for Improved Nutrition), UNICEF and FAO also have a stake in the evaluation.

An Evaluation Reference Group (ERG) will be formed with representation from WFP CO, RBB, OEV HQ, and externally USDA, MoPME/DPE, Room to Read, Muslim Aid-UK, YPSA and UNICEF. The ERG members will review and comment on the draft evaluation products and act as key informants in order to safeguard against bias and influence.

Users

The primary users of this evaluation will be:

- WFP-Bangladesh and its government partner to adjust joint activities to implement a school feeding programme and to inform future project design and implementation
- USDA to inform changes in project strategy, results framework, and critical assumptions
- NGOs to inform current activities or future project design
- The GoB is expected to take over the management and monitoring of the school feeding programme over time, therefore, information on whether the programme is yielding the desired results is of primary importance
- The WFP Regional Bureau to provide strategic guidance, programme support, oversight, and extract lessons for sharing across the region
- WFP HQ for wider organizational learning and accountability
- Office of Evaluation to feed into evaluation syntheses
- Other COs may also benefit from the findings, which can contribute to corporate learning on the implementation of capacity development interventions

Documents for review could include previous evaluations of the school feeding programme, noting that such evaluations were in a different location and different combination of interventions. These documents may include the McGovern-Dole FY14 baseline study and mid-term evaluation of the School Meals Programme, the Country Programme 2013-2017 mid-term evaluation, and the recently commissioned outcome survey for the USDA funded McGovern-Dole programme in Gaibandha. Additional documents may include monitoring data currently available with the CO and partners. These will be made available separately to the Evaluation Team.

Annex 22. Bibliography

- 1. Ahmed, A. U. (2004). Impact of feeding children in school: Evidence from Bangladesh. Washington, DC: International Food Policy Research Institute.
- 2. Ahmed, Akhter. (2017). Strategic Review of Food Security and Nutrition in Bangladesh. 10.13140/RG.2.2.24673.71529.
- 3. Ahsan, K. Z., Streatfield, P. K., Ijdi, R. E., Escudero, G. M., Khan, A. W., & Reza, M. M. (2015). Fifteen years of sector-wide approach (SWAp) in Bangladesh health sector: an assessment of progress. *Health policy and planning*, *31*(5), 612-623.
- 4. Alston, M., & Akhter, B. (2016). Gender and food security in Bangladesh: the impact of climate change. Gender, Place & Culture, 23(10), 1450-1464.
- 5. Bangladesh Education Statistics 2018; BANBEIS
- 6. FAO, WFP and IFAD. 2012. The State of Food Insecurity in the World 2012. Economic growth is necessary but not sufficient to accelerate reduction of hunger and malnutrition. Rome, FAO.
- 7. Hasib, Md & Hassan, Md & Hasan, Mehedi & Khan, md. shafiqul islam. (2020). Effect of nutritional status on Rohingya under-five children in Bangladesh. International Journal of Public Health Science (IJPHS). 09. 101-106. 10.11591/ijphs.v9i4.20546.
- 8. Health SDG Profile: Bangladesh (2019)
- 9. Helen Keller International and James P. Grant School of Public Health). (2015). State of Food Security and Nutrition in Bangladesh: 2014. BRAC University: Dhaka
- Howlader, et al. (2012). Investing in Nutrition Now: A Smart Start for Our Children, Our Future. Estimates
 of Benefits and Costs of a Comprehensive Program for Nutrition in Bangladesh, 2011–2021. PROFILES
 and Nutrition Costing Technical Report. Washington, DC: Food and Nutrition Technical Assistance III
 Project (FANTA), FHI 360
- 11. Human Development Report 2016-Human Development for Everyone: Briefing note for countries on the 2016 Human Development Report
- 12. icddr,b, UNICEF, Bangladesh, Global Alliance for Improved Nutrition (GAIN), Institute of Public Health and Nutrition (IPHN) (2011-12). National Micronutrients Survey. Dhaka, Bangladesh
- 13. International Labour Organization, ILOSTAT database (2017)
- 14. Islam, M. S., & Hasan, M. N. (2017). Bangladesh. In The World Guide to Sustainable Enterprise (pp. 36-41). Routledge.
- 15. Ministry of Health and Family Welfare, GOB, 2017. Second National Plan of Action for Nutrition (NPAN-2)
- 16. Ministry of Health and Family Welfare, Government of Bangladesh, 2017. Second National Plan of Action for Nutrition (2016-2025)
- 17. Nutrition country profile accessed from www.globalnutritionreport.org Source: UNICEF/WHO/World Bank Group: Joint child malnutrition estimates. (2018)
- 18. Rahman, M. M. (2017). Biannually school-based deworming by Mebendazole 500mg has reduced the worm load drastically in Bangladesh. EC Bacteriology and Virology Research, 2, 113-114.
- 19. Terms of Reference (TOR) of Fiscal Year (FY) 2017 FY2020 McGovern-Dole International Food for Education and Child Nutrition Grant (McGovern-Dole)
- 20. The 'Global Water Supply and Sanitation Assessment' by World Health Organization (WHO), United Nations Children Fund (UNICEF), Water Supply and Sanitation Collaborative Council (WSSCC)
- 21. The Global Gender Gap Report benchmarks countries on their progress towards gender parity across four thematic dimensions: Economic Participation and Opportunity, Educational Attainment, Health and Survival, and Political Empowerment.
- 22. UN Renewed Efforts against Child Hunger (REACH), Undernutrition in Bangladesh A Common Narrative. 2014
- 23. UNEG Indicators on Gender Equality and Human Rights in UNEG Quality Checklist for Evaluation
- 24. United Nations Development Programme, Human development indices and indicators: 2018 Statistical update.
- 25. United Nations Development Programme. (2020). Human development indices and indicators: 2019 Statistical update.
- 26. World Health Organization. (2017). New perspectives on global health spending for universal health coverage (No. WHO/HIS/HGF/HF Working Paper/17.10). World Health Organization.
- 27. Retrieved from:
 - a. https://www.globalhungerindex.org/bangladesh.html
 - b. http://www.fao.org/3/CA3252EN/ca3252en.pdf

- c. https://washwatch.org/en/countries/bangladesh/summary/statistics/
- d. https://reliefweb.int/sites/reliefweb.int/files/resources/operation_presence_map_wash_sector_august_2018_ta_0.pdf
- e. http://www.dghs.gov.bd/images/docs/Publicaations/HealthBulletin2017Final13 01 2018.pdf
- f. http://app.dghs.gov.bd/localhealthBulletin2016/publish/publish.php?org=10000924&year=2016&lvl=1
- g. https://www.wateraid.org/bd/media/wateraid-launches-the-wash4urbanpoor-project-aiming-to-serve-450000-urban-poor-with-water
- h. https://info.undp.org/docs/pdc/Documents/BGD/UNGA_Booklet_2017.pdf
- i. $\frac{\text{http://documents.worldbank.org/curated/en/857071529206219039/pdf/BANGLADESH-QLEAP-PAD-05252018.pdf}{\text{http://documents.worldbank.org/curated/en/857071529206219039/pdf/BANGLADESH-QLEAP-PAD-05252018.pdf}$
- j. <u>https://knoema.com/atlas/Bangladesh/topics/Health/Nutrition/Prevalence-of-undernourishment</u>
- k. https://data.worldbank.org/indicator/SH.XPD.CHEX.GD.ZS?locations=85
- I. https://data.worldbank.org/indicator/SH.XPD.CHEX.GD.ZS?end=2017&name_desc=false&start=2000&view=chart
- m. http://hdr.undp.org/en/indicators/57506
- n. http://app.dghs.gov.bd/localhealthBulletin2016/publish/publish.php?org=10000924&year=2016&lvl=1
- o. https://www.ceicdata.com/en/bangladesh/education-statistics/bd-government-expenditure-on-education-total--of-government-expenditure
- p. http://www.xinhuanet.com/english/2019-02/27/c_137855105.htm
- q. <u>https://thefinancialexpress.com.bd/views/improving-quality-of-education-main-challenge-1580309749</u>
- r. https://www.humanitarianresponse.info/en/operations/bangladesh/document/j-msna-refugee-and-host-communities-preliminary-findings-october-2020
- s. https://data.unicef.org/topic/water-and-sanitation/wash-in-schools/
- t. https://www.humanitarianresponse.info/sites/www.humanitarianresponse.info/files/documents/files/cxb wash sector operation presence map january 2019 0.pdf
- u. https://data2.unhcr.org/en/documents/download/72273
- v. https://www.worldbank.org/en/news/feature/2019/04/29/social-safety-nets-in-bangladesh-help-reduce-poverty-and-improve-human-capital
- w. https://www.thedailystar.net/country/cabinet-okays-national-school-meal-policy-2019-1.5-crore-children-1787272
- x. https://www.fas.usda.gov/programs/food-progress
- y. https://www.feedthefuture.gov/country/bangladesh/
- z. https://www.usaid.gov/bangladesh/agriculture-and-food-security
- aa. https://www.foreignassistance.gov/explore/country/Bangladesh
- bb. https://www.worldbank.org/en/news/press-release/2020/09/25/world-bank-helps-bangladesh-ensure-safe-water-and-sanitation-in-rural-areas
- cc. https://www.lightcastlebd.com/insights/2020/12/how-dependent-is-bangladesh-on-development
 - aid#:~:text=In%20the%20beginning%20of%20FY,from%20the%20Covid%2D19%20fallout

List of Acronyms

ASPR	Annual Sector Performance Report (prepared by Directorate of Primary Education)
AUEOs	Assistant Upazila Education Officers
BANBEIS	Bangladesh Bureau of Educational Information and Statistics
BRAC	Bangladesh Rural Advancement Committee
COVID-19	Coronavirus Disease
CPD	Continuing Professional Development
CWW	Children Without Worms
DAE	Directorate of Agriculture Extension
DEQAS	Decentralized Evaluation Quality Assurance System
DGHS	Directorate General of Health Services
DHS	Demography and Health Survey
DID	Difference-in-Difference
DMA	Data Management Aid
DPE	Directorate of Primary Education
DPEd	Diploma in Primary Education
DPEOs	District Primary Education Officers
DPHE	Department of Public Health and Engineering
EGRA	Early Grade Reading Assessment
EiE	Education in Emergency
EQAS	Evaluation Quality Assurance System
FAS	Foreign Agricultural Service
FAO	Food and Agriculture Organisation
FGD	Focus Group Discussion
FY	Five Year
FYP	Five Year Plan
GAIN	Global Alliance for Improved Nutrition
GDI	Gender Development Index
GDP	Gross Domestic Product
GEEW	Gender Equality and Empowerment of Women
GHI	Global Hunger Index
GNI	Gross National Index
GoB	Government of Bangladesh
GPS	Government Primary School
HDI	Human Development Index
HDR	Human Development Report
HNP	Health, Nutrition and Population
IFAD	International Fund for Agricultural Development
ILO	International Labour Organisation
IQ	Intelligent Quotient
IR	Inception Report
KIIs	Key Informant Interviews
LGD	Local Government Division

M&E	Monitoring and Evaluation
MA	Muslim Aid
MGD	Mc Govern-Dole
MIS	Management Information System
MoA	Ministry of Agriculture
MoHFW	Ministry of Health and Family Welfare
MoPME	Ministry of Primary and Mass Education
MPI	Multidimensional Poverty Index
NCTB	National Curriculum and Textbooks Board
NER	Net Enrolment Rate
NGO	Non-Government Organization
NPAN2	National Plan of Action for Nutrition - 2
NRMC	NR Management Consultants India Pvt Ltd
NSFPPA	National School Feeding Programme in Poverty Prone Areas
NSFPS	National School Feeding Policy and Strategy
NSSS	National Social Security Strategy
OEV	Office of Evaluation, WFP
PEDP	Primary Education Development Programme
PESP	Primary Education Stipend Project
PTA	Parent Teacher Association
PTI	Primary Teachers Training Institute
QLEAP	Quality Learning for All Programme
RBB	Bangkok Regional Bureau
RIC	Resource Integration Centre
RtR	Room to Read
SABER	Systems Approach for Better Education Results
SDG	Sustainable Development Goals
SFP	School Feeding Programme
SFPPA	School Feeding Programme in Poverty Prone Areas
SMC	School Management Committee
SOs	Strategic Objectives
STH	Soil-transmitted helminth
SWAp	Sector-wide approach
ToR	Terms of Reference
ТоТ	Training of Trainer
TSER	Transforming Secondary Education for Results
UEOs	Upazila Education Officers
UN	United Nations
UNEG	United Nations Evaluation Group
UNICEF	United Nations International Children's Emergency Fund
URC	Upazila Resource Center
USAID	United States Agency for International Development
USDA	US Department of Agriculture
VAM	Vulnerability Assessment and Mapping
WASH	Water, Sanitation and Hygiene

[Dhaka, N
2021,
Draft
Final I
Report,
larch 2021, Draft Final Report, End-Term Evaluation Report]
m Evalı
noita
Report]

WFO HQ	WFP Head Quarter
WFP	World Food Programme
WFP-CO	WFP Country Office
WHO	World Health Organization
YPSA	Young Power in Social Action