

World Food Programme

SAVING LIVES CHANGING LIVES

# Price Monitoring Bulletin

WFP Philippines | June 202.

# **Snapshot**



Food and non alcoholic beverages inflation **6.0%** 



Headline inflation **6.1%** 



Average food expenditure PHP64,341 (FIES, June 2021)



Fuel Prices up 41% Gasoline 69% Diesel

# 71% Kerosene

### Headline Inflation Rate, Philippines (Jan-May 2022)



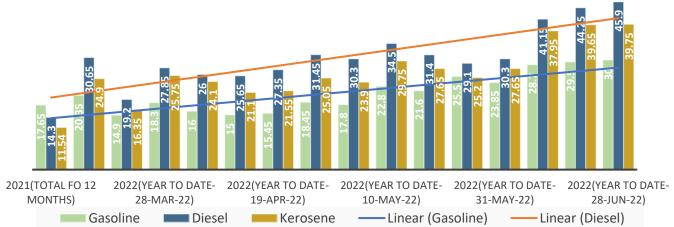
### Key highlights

- **Headline inflation**<sup>1</sup> in June 2022 **increased** to 6.1% from 5.4% in May and 4.9% in April. The uptrend is caused by the higher annual growth in the food and non-alcoholic beverages (PSA, 2022).
- **Prices of fuel are up** by 41% for gasoline, 69% for diesel, and 71% for kerosene.
- Fertilizer prices have tripled according to the Government sources.
- In the National Capital Region (NCR), the average retail prices of rice remained stable; meat and vegetables fluctuated, and cooking oil and brown sugar increased from January to May 2022.
- Due to significantly higher inputs costs, there is a high possibility that the **price of the next harvested rice may go up substantially**.
- Based on WFP's market monitoring in Typhoon Odette affected provinces, mixed retail price trends were observed across the four provinces of Bohol, Dinagat Islands, Southern Leyte, and Surigao del Norte.
- In these provinces, the **cost of a typical food basket increased** to USD144 in June 2022, from USD123 in January 2022 **a 17% increase**.
- Market characteristics: The majority (71%) of traders interviewed for the market assessment reported that the prices of the key commodities sold in June 2022 increased. To cope with the surge in prices, nearly two-third of the customers started buying fewer goods compared to usual and buying cheaper or less preferred goods.
- This shift in food consumption, if persisted, may lead to poor nutritional outcomes, especially among children and women.

<sup>&</sup>lt;sup>1</sup> PSA defines headline inflation as a measure of the changes in the cost of living based on movements in the prices of a specified basket of major commodities. It refers to the annual rate of change or the year-on-year change in the Consumer Price Index (CPI).

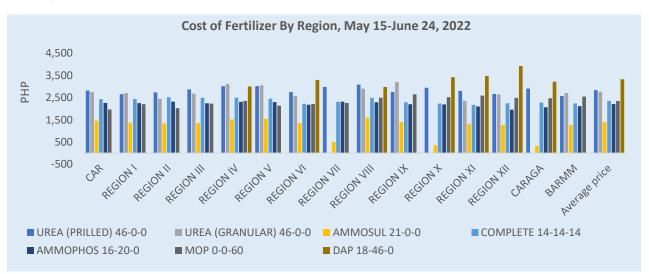
### **National Price Trends**

- The shock of the war in Ukraine pushed global energy and commodity prices to record highs, spilling over to domestic inflation in the Philippines. The headline inflation rate in the Philippines continue to rise since the start of the year. The 6.1% increase in June 2022 was reported by the Philippine Statistics Authority (PSA) as the **highest recorded inflation since December 2018.** The main commodity groups contributing to the increased **inflation** are **food and non-alcoholic beverages** which **recorded a 6.0% price surge**, and transport which registered a 31.7% price increase.
- **Prices of main commodities exhibited varying trends across the country**. Following are some of the key food price trends, based on PSA June data:
  - Increments in the average retail prices of a kilogram of well-milled rice, ranging from PHP 0.07 to PHP 0.71, were reported from eight trading centers during the second phase of June 2022.
  - The average retail price of a kilogram of dressed chicken rose by PHP 4.50 to PHP 15.00 in nine trading centers, whereas the retail price per kilogram eased down by PHP 5.00 in Cagayan de Oro City and by PHP 13.50 in Iloilo City during the same period.
  - A kilogram of bangus posted higher prices by PHP 6.74 to PHP 20.00 in six trading centers during the second phase of June 2022.
  - Lower prices of vegetables were noted in many trading centers during the second phase of June 2022.
  - Price hikes of a kilogram of red onion, ranging from PHP 2.68 to PHP 30.00, were reported in six trading centers during the second phase of June 2022.
  - Compared with their price levels in the first phase of June 2022, the average retail price of a kilogram of refined sugar increased by PHP 0.50 to PHP 7.00 in five trading centers during the second phase of June 2022.
- Fuel prices have risen by over 60% since the beginning of the year in the Philippines while fertilizer prices have tripled according to the Government, placing unprecedented stress on the agriculture sector and threatening productivity gains from major crops in the coming months.



Net Increases in key domestic oil products in Philippines (Department of Energy Data)

• The Philippines is a **net importer of fertilizers, at 95%**, and thus is highly dependent on international market conditions. The country requires an average of 2.6 million tons (MT) of various fertilizer grades annually.



- The production of fertilizers has been heavily affected by several disruptions since the Covid-19 pandemic with several plants shutting down due to high input costs.
- The **significant increase in the fertilizer price** is due to the demand driven by a strong emphasis on food security and government support for the agricultural sector. High agriculture commodity prices have gone up in the country, putting more pressure on farmers to maximize farm yields.
- In recent news, it is reported that the **price of chicken feed has increased by 30%**. Feed is 60-70% of the total cost of growing a chicken.
- Total imported goods in April 2022, which amounted to USD 10.90 billion, increased at an annual rate of 22.8%. The annual increment in the value of imported goods in April 2022 was due to the increase in eight of the top 10 major commodity groups which were led by mineral fuels, lubricants, and related materials with a 133.5% annual increase. This was followed by transport equipment which rose by 44.2% annually; and cereals and cereal preparations, 39.3%.
- The local currency has depreciated by 10% against the US dollar since the start of 2022. The Philippine peso is seen to weaken further against the US dollar as central banks continue to hike key rates to help address the elevated inflation rate and to withdraw pandemic-related measures.
- On July 13, 2022, the local currency almost touched the 55-level against the greenback when it depreciated to 56.318 mid-trade, its weakest in more than 16 years or since October 27, 2005, when it ended the trade at 55.08.

### **National Policy Environment**

In June 2022, the Department of Agriculture (DA), in partnership with the Land Bank of the Philippines (LandBank) and the Development Bank of the Philippines (DBP) facilitated the distribution of over PHP8.2 billion for the PHP5,000 in direct and unconditional cash aid each to over 1 million qualified small palay (unmilled rice) farmers. The cash assistance is part of the Rice Competitiveness Enhancement Fund (RCEF) generated through tariffs imposed on imported rice as mandated by the Rice Tariffication Law of 2019.

### Price Trends in the National Capital Region (NCR)

- Data from PSA show that the average retail price of rice in the NCR from the start of the year until May 2022 remained relatively stable, except for a big spike in February.
- The food group (meat, egg, and fish) which serves as a source of protein manifested erratic trends within the five months. The prices of dressed chicken, chicken eggs, and fresh fish started high in January then decreased in February and March before picking up again in April and dropping in May. On the other hand, the average retail price of pork started high at the start of the year, decreased in February, and then continued to increase from March to May.
- The average retail prices of cooking oil and brown sugar recorded an increasing pattern from the start of the year until May 2022.
- The average retail prices of vegetables in NCR showed a mixed trend from January to May 2022.
- Likewise, mixed retail prices were observed for fruits.

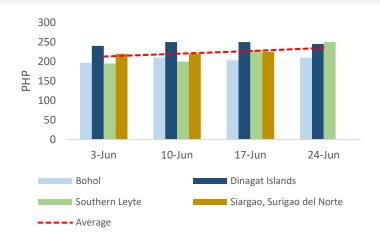


## **Commodity Price Trends**

This section features the price data collected by WFP weekly in the four provinces where it is currently implementing emergency operations in response to the impact of Typhoon Odette (Rai) which hit the country in December 2021.

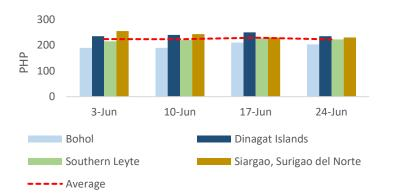
### **Price trend of rice**

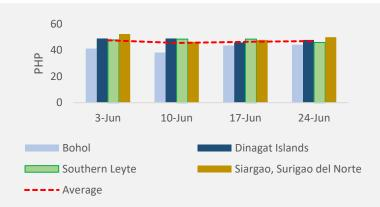
The average retail price of a kilo of rice (Jasmine) in Bohol and Siargao (Surigao del Norte) started high in the first week of the month, slipped in the second week, and increased in the next two weeks. For the provinces of Dinagat Islands and Southern Leyte, retail prices were stable in the first two weeks and fluctuated in the last two weeks of the month. The average change in the retail price of rice in the four provinces fell within the PHP 0.07 – PHP 0.71 increase in the eight trading centers in the country.



### Price trend of dried fish

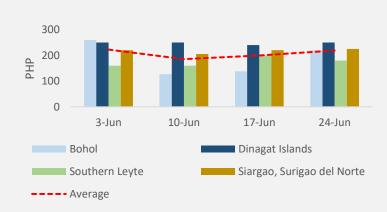
The average retail price of a kilo of dried fish in the four provinces recorded a slight decrease overall for June 2022. Across the provinces, the prices decreased by 15% in Bohol, remained stable in Dinagat Islands, and increased by 2.3% in Siargao (Surigao del Norte), and 12.5% in Southern Leyte. Overall, the prices were down in the second week and gradually increased in the third and fourth week of June 2022. The absence of major weather disturbance during the dry season (Apr-May) and people's access to the sea in the four provinces may have contributed to the lower prices in June 2022.





### Price trend of dressed chicken

The average retail price of dressed chicken in the four survey areas registered increasing trends in June 2022. The average retail price was lowest in Bohol, a little bit higher but stable in the first three weeks in Siargao (Surigao del Norte) and Dinagat Islands. In Southern Leyte, a continuous weekly increase in retail prices of dressed chicken was recorded. The average monthly increase of about PHP22 is higher than the PHP4.50 – PHP15 recorded a rise in the price of chicken at the national level.



### Price trend of fresh eggs

The average retail price of a tray (30 pieces) of fresh eggs in the four provinces covered by the survey recorded a small reduction of less than 1% in June 2022. The biggest drop in prices was observed in the province of Siargao (Surigao del Norte) at 9.8%. In Dinagat Islands, the retail prices virtually remained the same while in Southern Leyte and Bohol, the average retail price of a tray of eggs jumped by 3.5% and 7% respectively.

### Price trend of cooking oil

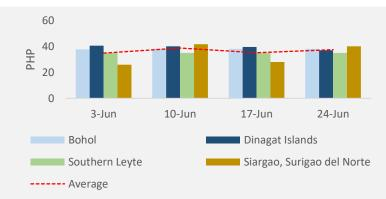
The average retail price of a liter of cooking oil in the four provinces showed a decreasing trend in June 2022. The biggest reduction in retail price was recorded in Siargao (Surigao del Norte) at 22.2% and Southern Leyte at 16.7%. On the other hand, retail prices in Bohol increased by 10% and in Dinagat Islands by 1.9%.



# 200 $\begin{array}{c} 200\\ 0\\ 3-Jun\\ 0 \end{array}$ Bohol Dinagat Islands Southern Leyte Average

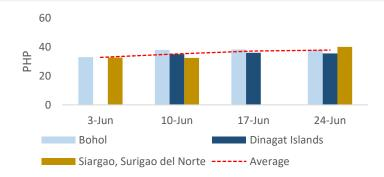
### Price trend of brown sugar

The average retail price of a kilo of brown sugar rose by 22% in Southern Leyte and by 3.3% in Bohol but remained almost stable for the provinces of Dinagat Islands and Siargao (Surigao del Norte) in June 2022.



### Price trend of corned beef

The retail price of a can (160 grams) of corned beef increased by 54.6% in Siargao (Surigao del Norte) and 0.9% in Bohol in June 2022. On the other hand, prices remained the same in Southern Leyte and decreased by 8.6% in Dinagat Islands.

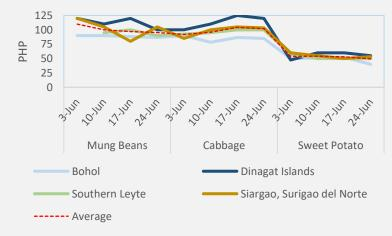


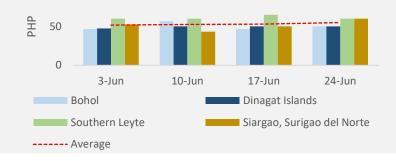
### **Price trend of canned tuna** The average retail price of a can (160 grams) of tuna

increased by 22.6% in Siargao (Surigao del Norte) between the first and last week of June 2022. The rate of increase was 15.2% in Bohol and 1.4% in Dinagat Islands.

### Price trend of vegetables

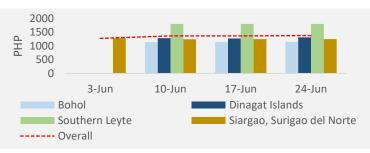
The average retail price of a kilo of mung beans dropped in all four provinces covered by the assessment. The average retail price of a kilo of sweet potato was also reduced in the assessment areas except in Dinagat Islands where the average retail price increased by 15.8%. On the other hand, retail prices of a kilo of cabbage exhibited diverging trends. Prices decreased in Bohol (5.6%) but increased in Siargao, Surigao del Norte (21.68%), Dinagat Islands (20%), and Southern Leyte (8.1%). The decrease in the retail prices of vegetables in the province was in synch with the drop in the prices of vegetables in most of the trading centers in the country.





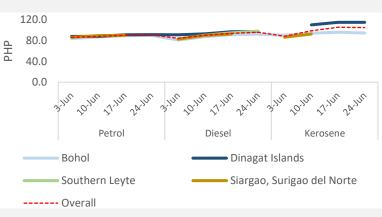
### Price trends of petrol, diesel, and kerosene

The average price of a liter of petroleum products recorded an upsurge in all the provinces covered by the assessment in June 2022. The price of a liter of petrol rose by 2.9%; kerosene by 6%, and diesel by 6.6%.



## Price trend of banana

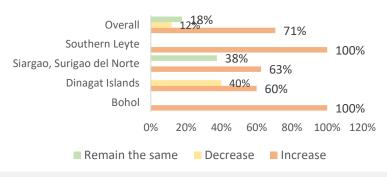
The average retail price of a kilo of banana showed an increasing trend in Siargao (Surigao del Norte) (14.3%), Bohol (7.1%), and Dinagat Islands (5.3%). In Southern Leyte, prices remained the same over the same period.



### Price trend of liquefied petroleum gas (LPG)

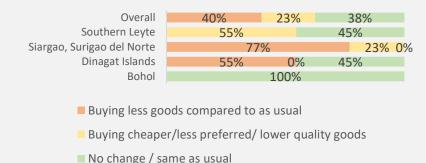
The average price of an 11-kg canister of LPG in Dinagat Islands jumped by 2.3% and in Bohol by 0.9%. On the other hand, the retail price in Southern Leyte remained the same while in Siargao (Surigao del Norte), it dropped by 2.2% in June 2022.

# Market Characteristics based on Trader's Interviews



**Customers buying habits** 

With most of the commodities increasing in price, 40% of the traders reported that customers began buying fewer goods compared to usual while 23% mentioned that customers bought cheaper or less preferred goods. Another 38% of traders reported no change in the buying habits of the customers. **Price trend of commodities sold in the markets** The majority (71%) of the traders mentioned that the prices of the key commodities they sold in June 2022 increased in prices; 18% said prices remained the same, and 12% of the traders said prices generally decreased. Across the provinces, all the traders in Southern Leyte and Bohol stated that prices have increased while in Dinagat Islands and Siargao, Surigao del Norte, 60% and 63% of the traders reported a surge in prices in their respective areas.



# Methodology and Coverage

To monitor the impact of COVID-19, global conflict, and natural hazards, WFP collects weekly price data of basic food and non-food commodities in the main public markets in the capital city or town of the provinces of Bohol, Dinagat Islands, Southern Leyte, and Surigao del Norte. Using a structured price monitoring checklist and a trader's questionnaire, five (5) traders at the minimum per market are surveyed every Friday of the week. All the data are collected through face-to-face interviews with retailers using a standardized smartphone application during the month of June 2022. **Annex 1:** Retail market price (median) of main commodities in the four Provinces of Bohol, Dinagat Islands, Southern Leyte, and Surigao del Norte where WFP is currently implementing an Emergency Operation (EMOP) in response to the impact of Typhoon Odette.

Drevines	Courses a dista		Averag	e Price			Price		
Province	Commodity	3-Jun	10-Jun	17-Jun	24-Jun	Change			
Bohol		41.3	38.3	43.7	44.3		7.3%		
Dinagat Islands		49.0	49.0	46.0	48.0	▼	-2.0%		
Southern Leyte	Rice	48.0	48.5	48.5	46.0		-4.2%		
Siargao, Surigao del Norte		52.5	46.5	48.0	50.0		-4.8%		
Overall		47.7	45.6	46.5	47.1		-1.3%		
Bohol		196.7	210.0	203.3	210.0		6.8%		
Dinagat Islands	en	240.0	250.0	250.0	245.0		2.1%		
Southern Leyte	Chicken	195.0	200.0	230.0	250.0		28.2%		
Siargao, Surigao del Norte	ch	220.0	220.0	225.0			2.3%		
Overall		212.9	220.0	227.1	235.0		10.4%		
Bohol		220.0	126.7	220.0	173.3		-21.2%		
Dinagat Islands	Fresh Fish		240.0		240.0		0.0%		
Southern Leyte	sh I		240.0	240.0	210.0		-12.5%		
Siargao, Surigao del Norte	Le	250.0	220.0	220.0	220.0		-12.0%		
Overall	-	235.0	206.7	226.7	210.8		-10.3%		
Bohol	Dried Fish	260.0	126.7	138.3	220.0		-15.4%		
Dinagat Islands		250.0	250.0	240.0	250.0	▼	0.0%		
Southern Leyte		160.0	160.0	200.0	180.0		12.5%		
Siargao, Surigao del Norte		220.0	205.0	220.0	225.0		2.3%		
Overall		222.5	185.4	199.6	218.8		-1.7%		
Bohol	t)	216.7		220.0	300.0		38.5%		
Dinagat Islands	Pork (Meat)	360.0	370.0		370.0		2.8%		
Southern Leyte	(N	360.0	355.0	355.0	365.0		1.4%		
Siargao, Surigao del Norte	ork	320.0	335.0	353.3	340.0		6.3%		
Overall	<b>d</b>	314.2	353.3	309.4	343.8		9.4%		
Bohol	S	190.0	190.0	210.0	203.3		7.0%		
Dinagat Islands	Eggs	235.0	240.0	250.0	235.0		0.0%		
Southern Leyte		215.0	220.0	227.5	222.5		3.5%		
Siargao, Surigao del Norte	Fresh	255.0	243.3	230.0	230.0		-9.8%		
Overall	-	223.8	223.3	229.4	222.7		-0.5%		
Bohol	F		198.3	48.3		▼	-75.6%		
Dinagat Islands	Wheat Flour								
Southern Leyte	at }								
Siargao, Surigao del Norte	vhe			60.0	70.0		16.7%		
Overall	>		198.3	54.2	70.0		-64.7%		
Bohol	ള	100.0	160.0	183.3	110.0		10.0%		
Dinagat Islands	Cooking Oil	132.5	135.0	150.0	135.0		1.9%		
Southern Leyte	Oil	120.0	100.0	100.0	100.0	▼	-16.7%		

Siargao, Surigao del Norte		180.0	180.0	125.0	140.0	▼	-22.2%
Overall		133.1	143.8	139.6	121.3		-8.9%
Bohol	L L	60.0	58.7	60.0	62.0		3.3%
Dinagat Islands	28 n	57.5	57.5	59.0	57.5		0.0%
Southern Leyte	n S	60.0	54.0	66.0	72.0		20.0%
Siargao, Surigao del Norte	Brown Sugar	60.0	57.5	66.7	60.0		0.0%
Overall	- B	59.4	56.9	62.9	62.9		5.9%
Bohol		25.3	24.0	24.0	24.0	▼	-5.3%
Dinagat Islands	e	28.0	22.1		24.0	▼	-14.3%
Southern Leyte	Coffee	25.0	24.0	22.5	22.5	▼	-10.0%
Siargao, Surigao del Norte	Ŭ	23.0	18.9		45.0		95.7%
Overall		25.3	22.2	23.3	28.9		14.0%
Bohol	СF С	37.7	38.0	38.0	38.0		0.9%
Dinagat Islands	Bee	40.5	40.0	39.5	37.0	▼	-8.6%
Southern Leyte	Corned Beef	35.0	35.0	35.0	35.0		0.0%
Siargao, Surigao del Norte	orn	25.9	41.6	28.0	40.0		54.6%
Overall	Ŭ	34.8	38.7	35.1	37.5		7.9%
Bohol	Canned Tuna	33.0	38.0	38.3	38.0		15.2%
Dinagat Islands			35.0	36.0	35.5		1.4%
Southern Leyte							
Siargao, Surigao del Norte		32.6	32.4		40.0		22.6%
Overall		32.8	35.1	37.2	37.8		15.2%
Bohol	SL	90.0	90.0	88.3	86.7	▼	-3.7%
Dinagat Islands	ear	120.0	110.0	120.0	100.0	▼	-16.7%
Southern Leyte	60 60		95.0	100.0	90.0	▼	-5.3%
Siargao, Surigao del Norte	Mung Beans	120.0	105.0	80.0	105.0	▼	-12.5%
Overall	2	110.0	100.0	97.1	95.4	▼	-13.3%
Bohol	a	60.0	60.0	60.0	56.7	▼	-5.6%
Dinagat Islands	Ampalaya	100.0	100.0	135.0	110.0		10.0%
Southern Leyte	ba	80.0	80.0	80.0	80.0		0.0%
Siargao, Surigao del Norte	Am	125.0	116.7	105.0	113.3	•	-9.3%
Overall		91.3	89.2	95.0	90.0		-1.4%
Bohol		90.0	78.3	86.7	85.0		-5.6%
Dinagat Islands	Cabbage	100.0	110.0	125.0	120.0		20.0%
Southern Leyte	qqı	92.5	95.0	100.0	100.0		8.1%
Siargao, Surigao del Norte	Ca	85.0	100.0	105.0	103.3		21.6%
Overall		91.9	95.8	104.2	102.1		11.1%
Bohol							
Dinagat Islands	colli						
Southern Leyte	Broccoli						
Siargao, Surigao del Norte	ā	250.0	250.0		230.0	•	-8.0%
Overall		250.0	250.0		230.0		-8.0%
Bohol	Okra	58.3	60.0	_	60.0		2.9%
Dinagat Islands	0	95.0	110.0	85.0	100.0		5.3%

Southern Leyte		80.0	80.0	100.0	80.0		0.0%
Siargao, Surigao del Norte		130.0	106.7	90.0	93.3		-28.2%
Overall		90.8	89.2	91.7	83.3		-8.3%
Bohol		93.3	90.0	100.0	100.0		7.1%
Dinagat Islands	ts	100.0	110.0	125.0	100.0		0.0%
Southern Leyte	Carrots	105.0	105.0	130.0	120.0		14.3%
Siargao, Surigao del Norte	Ca	130.0	113.3	101.7	93.3		-28.2%
Overall	-	107.1	104.6	114.2	103.3		-3.5%
Bohol		113.3	120.0	120.0	120.0		5.9%
Dinagat Islands	U	120.0	130.0	150.0	150.0		25.0%
Southern Leyte	Garlic	120.0	120.0	125.0	130.0		8.3%
Siargao, Surigao del Norte	9	175.0	133.3	123.3	120.0		-31.4%
Overall		132.1	125.8	129.6	130.0		-1.6%
Bohol		66.7	56.7	66.7	56.7		-15.0%
Dinagat Islands	ţ	95.0	120.0	135.0	90.0		-5.3%
Southern Leyte	Tomato	72.5	82.5	77.5	50.0		-31.0%
Siargao, Surigao del Norte	To	135.0	113.3	120.0	76.7		-43.2%
Overall		92.3	93.1	99.8	68.3		-26.0%
Bohol	Onion	93.3	96.7	113.3	100.0		7.1%
Dinagat Islands		120.0	145.0	150.0	125.0		4.2%
Southern Leyte		110.0	120.0	110.0	100.0		-9.1%
Siargao, Surigao del Norte		140.0	130.0	123.3	120.0		-14.3%
Overall		115.8	122.9	124.2	111.3		-4.0%
Bohol	SU	40.0	40.0	43.3	40.0		0.0%
Dinagat Islands	eal	90.0	95.0	90.0	100.0		11.1%
Southern Leyte	hgn	80.0	100.0	80.0	70.0	▼	-12.5%
Siargao, Surigao del Norte	Stringbeans	90.0	103.3	96.7	96.7		7.4%
Overall		75.0	84.6	77.5	76.7		2.2%
Bohol	ato	50.0	51.0	52.5	40.0	▼	-20.0%
Dinagat Islands	otä	47.5	60.0	60.0	55.0		15.8%
Southern Leyte	et P	57.5	50.0	50.0	50.0		-13.0%
Surigao del Norte	Sweet Potato	60.0	55.0	50.0	53.3		-11.1%
Overall	Ň	53.8	54.0	53.1	49.6		-7.8%
Bohol	S.	80.0	93.3	90.0	83.3		4.2%
Dinagat Islands	Calamansi	100.0	110.0	150.0	110.0		10.0%
Southern Leyte	lan	100.0	90.0	85.0	70.0	<b>•</b>	-30.0%
Siargao, Surigao del Norte	Ca	150.0	116.7	106.7	96.7	▼ -	-35.6%
Overall		107.5	102.5	107.9	90.0	•	-16.3%
Bohol Diagget Jelanda	-	125.0	123.3	120.0	143.3		14.7%
Dinagat Islands	180	110.0	120.0	125.0	130.0		18.2%
Southern Leyte	Mango	140.0	140.0	130.0	120.0		-14.3%
Siargao, Surigao del Norte		140.0	130.0	120.0	140.0	•	0.0%
Overall		128.8	128.3	123.8	133.3		3.6%
Bohol	Ba na na	46.7	56.7	46.7	50.0		7.1%

Dinagat Islands		47.5	50.0	50.0	50.0	5.3%
Southern Leyte		60.0	60.0	65.0	60.0	0.0%
Siargao, Surigao del Norte		52.5	43.3	50.0	60.0	14.3%
Overall		51.7	52.5	52.9	55.0	6.5%
Bohol	Apple	53.3	62.5	50.0	50.0	-6.2%
Dinagat Islands		62.5	68.8	56.3	68.8	10.0%
Southern Leyte		100.0	100.0	100.0	125.0	25.0%
Siargao, Surigao del Norte	A		62.5	80.0	110.0	76.0%
Overall	-	71.9	73.4	71.6	88.4	22.9%
Bohol		70.0		50.0		-28.6%
Dinagat Islands	ya	45.0	40.0		50.0	11.1%
Southern Leyte	Papaya	60.0	60.0	60.0	60.0	0.0%
Siargao, Surigao del Norte		50.0	50.0	50.0	55.0	10.0%
Overall		56.3	50.0	53.3	55.0	-2.2%

▲ Price increased ▼ Price Decreased ◀ Price Remained the Same

Note: Price change was computed by comparing the earliest and latest prices recorded within the month.

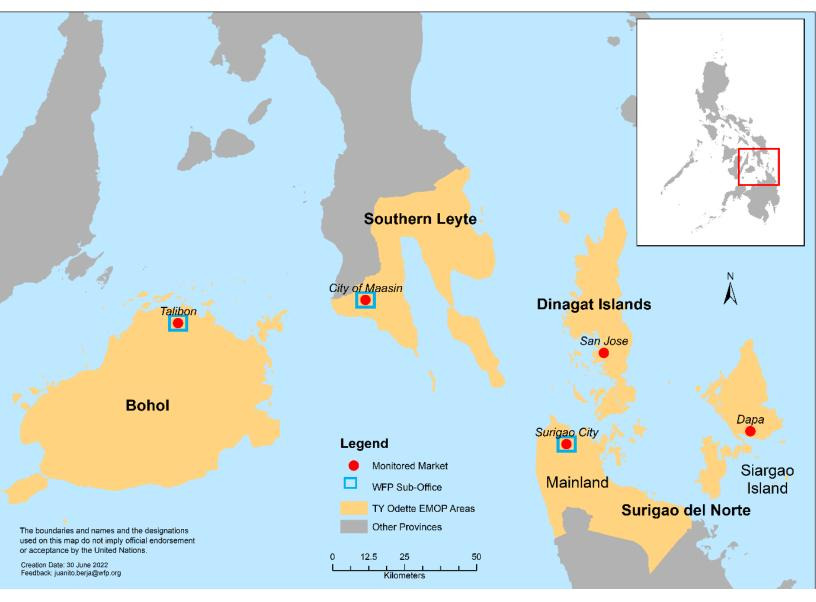
**Annex 2:** Retail market price (median) of main non-food commodities and agricultural in the four Provinces of Bohol, Dinagat Islands, Southern Leyte, and Surigao del Norte where WFP is currently implementing an emergency operation (EMOP) in response to the impact of Typhoon Odette.

Duquinas	Commenceditor		Averag	ge Price		Price				
Province	Commodity	3-Jun	10-Jun	17-Jun	24-Jun	C	hange			
Bohol	d									
Dinagat Islands	So		37.9		42.5		12.2%			
Southern Leyte	Bathing Soap Bar	25.0	35.5	35.5	35.5		42.0%			
Siargao, Surigao del Norte	athi	34.6	42.3		25.0	▼	-27.8%			
Overall	â	29.8	38.5	35.5	34.3		15.2%			
Bohol	de									
Dinagat Islands	So									
Southern Leyte	dry Bar	7.0	11.0	11.0	11.0		57.1%			
Siargao, Surigao del Norte	Laundry Soap Bar	10.8	10.8		24.0		123.3%			
Overall	La	8.9	10.9	11.0	17.5		97.2%			
Bohol										
Dinagat Islands	poo									
Southern Leyte	Firewood									
Siargao, Surigao del Norte		100.0	125.0	100.0	100.0		0.0%			
Overall		100.0	125.0	100.0	100.0		0.0%			
Bohol	Kerosene	90.0	94.0	96.0	94.5		0.5%			
Dinagat Islands			110.0	115.0	115.0		4.5%			
Southern Leyte										
Siargao, Surigao del Norte	Ker	86.3	92.5				7.1%			
Overall		88.2	98.8	105.5	104.8		6.0%			
Bohol		84.0	86.7	89.3	89.7		3.4%			
Dinagat Islands	-	88.0	88.0	91.0	91.5		4.0%			
Southern Leyte	Petrol									
Siargao, Surigao del Norte	đ	86.1	89.4	90.3			0.9%			
Overall		86.0	88.0	90.2	90.6		2.9%			
Bohol		81.0	87.3	91.4	92.2		5.7%			
Dinagat Islands	<del>D</del>	91.0	93.0	97.0	97.5		4.8%			
Southern Leyte	Diesel	82.7	90.2	94.9	98.2		8.9%			
Siargao, Surigao del Norte	Δ	82.7	89.9	92.5			2.9%			
Overall		84.3	90.1	93.9	96.0		6.6%			
Bohol			1140.0	1150.0	1150.0		0.9%			
Dinagat Islands			1285.0	1275.0	1315.0		2.3%			
Southern Leyte	LPG		1807.5	1807.5	1807.5	◄	0.0%			
Siargao, Surigao del Norte		1277.5	1245.0	1250.0	1250.0	▼	-2.2%			
Overall		1277.5	1369.4	1370.6	1380.6		8.1%			
Bohol	Assort ed Seeds	48.0	48.0	48.0	48.0		0.0%			
Dinagat Islands	Ass e Seé									

Southern Leyte			220.0	220.0	220.0		0.0%
Siargao, Surigao del Norte							
Overall		48.0	134.0	134.0	134.0	•	179.2%
Bohol							
Dinagat Islands	e						
Southern Leyte	tiliz		2500.0	2500.0	2500.0		0.0%
Siargao, Surigao del Norte	Fertilizer						
Overall			2500.0	2500.0	2500.0		0.0%
Bohol							
Dinagat Islands	de						
Southern Leyte	Pesticide		543.0	543.0	543.0		0.0%
Siargao, Surigao del Norte	Pes						
Overall							
Bohol							
Dinagat Islands	≥		50.0	50.0	50.0	▼	0.0%
Southern Leyte	Poultry		56.0	56.0	56.0	▼	0.0%
Siargao, Surigao del Norte	Po						
Overall			53.0	53.0	53.0	▼	0.0%
Bohol							
Dinagat Islands	Livestock						
Southern Leyte			450.0	450.0	450.0		0.0%
Siargao, Surigao del Norte							
Overall							
Bohol		32.7	36.0	32.7	32.7		0.0%
Dinagat Islands	S						
Southern Leyte	Pellets		23.0	23.0	23.0		0.0%
Siargao, Surigao del Norte	đ	37.0	39.0	37.0			0.0%
Overall		34.8	32.7	30.9	27.8	▼	-20.1%
Bohol		42.0	38.0	42.0	42.0		0.0%
Dinagat Islands	<u>s</u>	37.0	36.0	35.0	35.0		-5.4%
Southern Leyte	Feeds		39.0	39.0	39.0		0.0%
Siargao, Surigao del Norte	<u></u>	37.5	36.0	37.0		▼	-1.3%
Overall		37.3	37.0	37.0	37.0	▼	-0.7%
Bohol		54.0	48.0	54.0	54.0		0.0%
Dinagat Islands	Okra OPV	85.0	85.0			▼	0.0%
Southern Leyte	la C		28.0	28.0	28.0		0.0%
Siargao, Surigao del Norte	oki						
Overall	-	69.5	53.7	41.0	41.0		-41.0%
Bohol	2	66.5	48.0	66.5	66.5		0.0%
Dinagat Islands	Eggplant OPV	85.0	85.0				0.0%
Southern Leyte	ant						
Siargao, Surigao del Norte	d ag						
Overall	ал Ш	69.5	53.7	41.0	41.0	▼	-41.0%

Bohol	OPV	85.0	48.0	85.0	66.5		-43.5%
Dinagat Islands	0	85.0	85.0				0.0%
Southern Leyte	Polesitao						
Siargao, Surigao del Norte	esi						
Overall	Ро	85.0	66.5	85.0	66.5	▼	-21.8%
Bohol	/	66.5	48.0	66.5	66.5	▼	0.0%
Dinagat Islands	SquashOPV	85.0	85.0			▼	0.0%
Southern Leyte	ash		29.8	29.8	29.8	▼	0.0%
Siargao, Surigao del Norte	nb						0.0%
Overall	Ň	75.8	54.3	48.2	48.2	▼	-36.4%
Bohol	Ampalaya OPV	66.5	48.0	66.5	66.5	▼	0.0%
Dinagat Islands		85.0	85.0				0.0%
Southern Leyte			49.8	49.8	49.8		0.0%
Siargao, Surigao del Norte							
Overall	An	75.8	60.9	58.2	58.2	▼	-23.2%
Bohol	<b>b0</b>	910.0	970.0				6.6%
Dinagat Islands	s						
Southern Leyte	rdeni Tools						
Siargao, Surigao del Norte	Gardening Tools						
Overall	0	910.0	970.0				6.6%
Bohol		18065.0		14980.0	18065.0		0.0%
Dinagat Islands	Marine Gasoline Engine						
Southern Leyte			7000.0	7000.0	7000.0		0.0%
Siargao, Surigao del Norte		16500.0	34000.0				106.1%
Overall		17282.5	20500.0	10990.0	12532.5	▼	-27.5%

### **Coverage Map**



### **Contacts for further information:**

Juanito Berja, Programme Policy Officer, Vulnerability Analysis and Mapping (VAM) **juanito.berja@wfp.org** 

Sarah Cruz, Head of Research, Assessment and Monitoring (RAM) sarah.cruz@wfp.org

Thanks to Food Security and Agriculture Cluster (FSAC) and FAO for their contributions to the design of the assessment tools and for monitoring the prices of fertilizers.

Photo by Mary Ruth Llobrera/WFP