

## **Cameroon**

**Annual Country Report 2022** 

Country Strategic Plan 2018 - 2022

## **Table of contents**

| Overview                                                             |
|----------------------------------------------------------------------|
| Context and operations                                               |
| RISK MANAGEMENT                                                      |
| Partnerships                                                         |
| CSP Financial Overview                                               |
| Programme performance                                                |
| STRATEGIC OUTCOME 01                                                 |
| STRATEGIC OUTCOME 02                                                 |
| STRATEGIC OUTCOME 03                                                 |
| STRATEGIC OUTCOME 04                                                 |
| STRATEGIC OUTCOME 05                                                 |
| STRATEGIC OUTCOME 06                                                 |
| Cross-cutting results                                                |
| PROGRESS TOWARDS GENDER EQUALITY                                     |
| PROTECTION AND ACCOUNTABILITY TO AFFECTED POPULATIONS                |
| ENVIRONMENT                                                          |
| Data Notes                                                           |
| Annex                                                                |
| REPORTING ON BENEFICIARY INFORMATION IN WFP'S ANNUAL COUNTRY REPORTS |
| Figures and Indicators                                               |
| WFP CONTRIBUTION TO SDGS                                             |
| BENEFICIARIES BY SEX AND AGE GROUP                                   |
| BENEFICIARIES BY RESIDENCE STATUS                                    |
| BENEFICIARIES BY PROGRAMME AREA                                      |
| ANNUAL FOOD TRANSFER (MT)                                            |
| ANNUAL CASH BASED TRANSFER AND COMMODITY VOUCHER (USD)               |
| STRATEGIC OUTCOME AND OUTPUT RESULTS                                 |
| CROSS-CUTTING INDICATORS                                             |

## **Overview**

The conflict between non-state armed groups (NSAGs) and state forces in the Northwest and the Southwest regions that started in 2017, the NSAGs' insurgency in the Far North Region since 2014, and the Central African Republic (CAR) refugees crisis in the East, Adamawa, and North regions of Cameroon have resulted to more than 482,000 refugees, 930,000 internally displaced persons (IDPs), and 518,000 returnees (former IDPs), a less than one percent drop from the same time in 2021 mainly due to the decrease in IDPs[1]. The security situation in the Northwest and Southwest regions remained volatile in early 2022, with NSAGs directly attacking humanitarian actors and commodities, diverting WFP food trucks and temporarily detaining truck drivers. In the Eastern regions, the humanitarian situation remained stable. However, some security threats at the CAR border towns led to an influx of more than 3,500 refugees[2]. Nonetheless, a steady flow of asylum seekers continued. Similarly, about 4000 new refugees crossed the borders from Nigeria into the Far North Region.

Despite these complex crises, compounded by the protracted effects of the COVID-19 pandemic, WFP continued to support Government's efforts towards SDG 2 (Zero hunger) through emergency food and nutrition assistance and resilience-building activities as stipulated in its Country Strategic Plan, CSP [3] (January 2018-February 2022), reaching 71 percent of the planned beneficiaries. As a result of a funding shortfall, rations were maintained at 70 percent for refugees and 50 percent for IDPs, residents and returnees during this reporting period.

WFP distributed about 7,500 mt of food and USD 2.2 million to more than 595,000 beneficiaries, 54 percent of whom were women. Twenty-two percent of beneficiaries received cash assistance, as was the case in 2021. WFP also continued to support 46,000 people under the COVID-19 assistance in the Northwest and Southwest regions through cash transfers. Additionally, UN Humanitarian Air Service (UNHAS) transported 597 passengers from 51 partner organisations during this period.

This CSP set a solid foundation for implementing the second-generation CSP (March 2022-December 2026). This included the establishment of strong partnerships and capacity strengthening of CPs and the government. Agreements with Corporating partners also included clauses on accountability to affected persons and promoting gender equality.

In support of building global partnerships for sustainable development (SDG 17), WFP fostered its relationship with the government through the WFP/Ministry of External Relations Working Group. This group worked together to develop a work plan and a solid South-South Triangular Cooperation strategy, with of focus on exchange visits to countries with solid lessons on addressing the root causes of food insecurity to ensure sustainability. WFP also engaged the Ministry of Public Health in the working group reviewing the country's nutrition development framework. With the Ministry of Basic Education, WFP furthered discussions on elaborating a National School Feeding strategy. Additionally, WFP and the Ministry of Social Affairs carried out a scoping study that strengthened the building blocks of the national social protection system in policy, coordination and capacity, platforms and infrastructure, and programming.

In coordination with the Food and Agriculture Organisation (FAO) and the World Bank, WFP continued the articulation of a government programme to implement a multi-year 'Emergency Project to Combat the Food Crisis' (PULCCA[4]) funded by the World Bank. The project aims to reinforce food and nutrition security and increase resilience to climate shocks (droughts, floods, etc.), targeting severely food-insecure communities.

In February 2022, Humanitarian Coordination Centre, WFP and all Humanitarian stakeholders in NorthWest and SouthWest collaborated with the Governors' offices, transporters, and communities to develop and implement a protocol for communicating the movement of humanitarian food commodities. This was accompanied by strict adherence to humanitarian principles. WFP also started sharing a weekly security situational analysis with all WFP personnel, implementing partners and transporters.

Similarly, WFP scaled up visibility through donor field missions, joint missions with other UN agencies, and the production and distribution of bulletins (operational updates, crisis and activities factsheets and food security briefs) through different channels (by email, updates of corporate web pages and hard copies).

## 595,603



54% **female** 

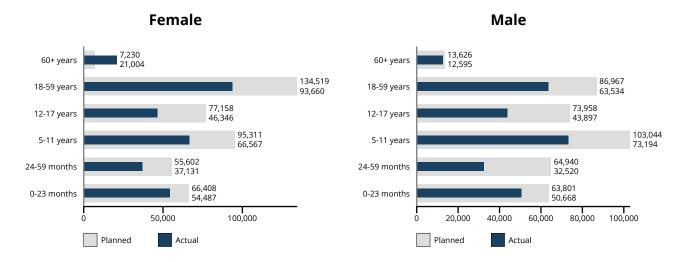


46% **male** 

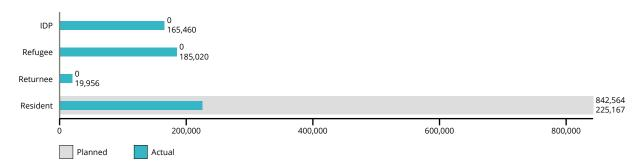
# Total beneficiaries in 2022

Estimated number of persons with disabilities: 10,246 (51% Female, 49% Male)

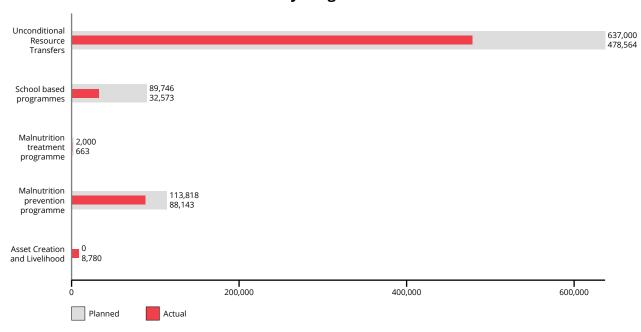
### **Beneficiaries by Sex and Age Group**



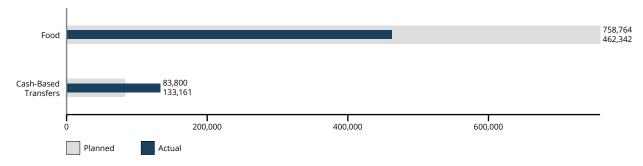
### **Beneficiaries by Residence Status**



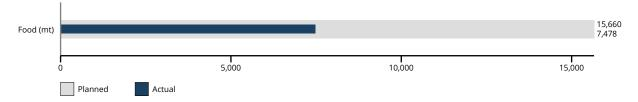
### **Beneficiaries by Programme Area**




### **Beneficiaries by Modality**

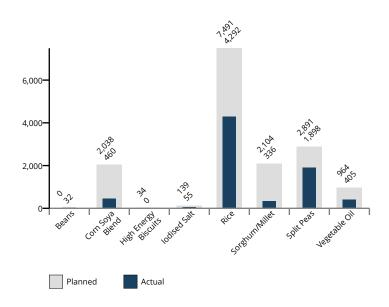


### **Total Transfers by Modality**

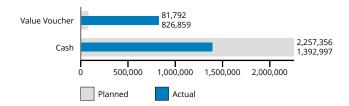




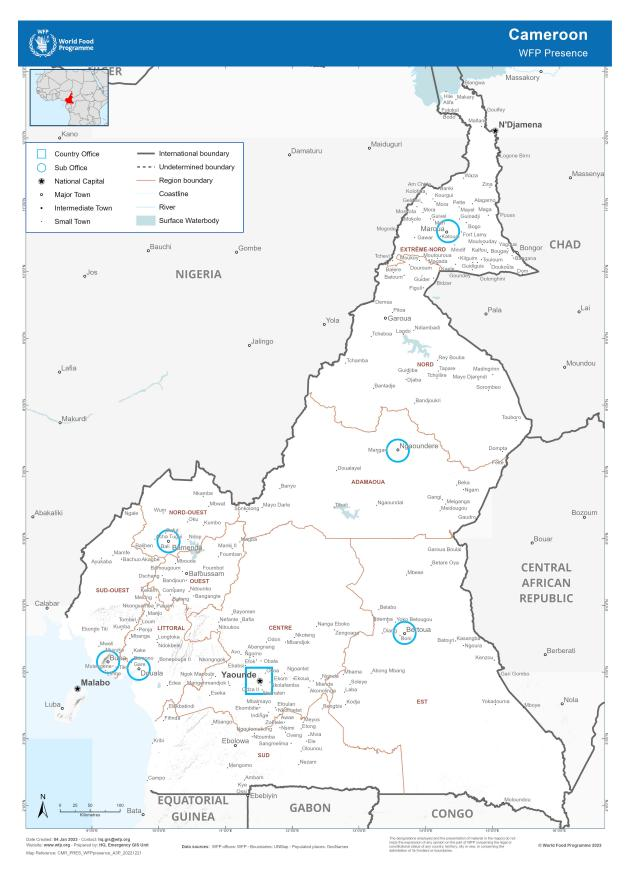
### **Annual Food Transfer (mt)**



### **Annual Cash Based Transfer and Commodity Voucher (USD)**



# **Context and operations**



With an estimated 27.9 million people, 42 percent of whom are under 15 years old [1], Cameroon has a high dependency ratio of 80 percent. Women comprise 50 percent of the population, and about 70 percent are engaged in the informal agricultural sector, yet only 13 percent of landowners with legal certificates are women. Cameroon was ranked 151st out of 191 countries in the 2021 Human Development Index. The gross domestic product (GDP) increased

from 0.5 percent in 2020 to 3.5 percent in 2021 due mainly to increased investments and non-oil economic growth activities. On the other hand, the inflation rate increased slightly from 2.4 percent in 2020 to 2.5 percent in 2021 and is projected to remain under three percent in 2022 because of the government's continued price control system. The country is vulnerable to recurrent flooding and droughts in the northern regions, deforestation, and uncertainty during rainy seasons. These conditions affect the agro-industry, which makes up 33 percent of the industry sector in Cameroon [2].

The country continued to face three complex crises:

- The Northwest and Southwest (NWSW) crisis escalated in September 2017, characterised by clashes between state and non-state armed groups (NSAGS).
- The Lake Chad Basin crisis affecting the Far North Region resulted from sporadic attacks by insurgent NSAG since 2009 and inter-communal clashes.
- The Central African Republic (CAR) refugee crisis escalated in 2014, affecting the East, Adamawa, and North regions.

As of February 2022, more than 1.9 million people were displaced in Cameroon as internally displaced persons (IDPs), returnees, or refugees.[3] There was a 9.5 percent decline in the number of IDPs, but refugee numbers increased by 8.4 percent compared to February 2021.

These crises, coupled with the effects of the COVID-19 pandemic, have contributed to food insecurity and malnutrition, mainly affecting vulnerable households. The conflicts, coupled with the impact of the pandemic, delayed the country's recovery efforts and heightened structural vulnerabilities. Nonetheless, as the country made efforts to recover from the pandemic, the number of people needing humanitarian assistance dropped from 4.4 million in 2021 to 3.9 million in 2022[4].

2.4 million people were estimated to be severely food insecure in Cameroon at the start of 2022, with a concentration in the Far North (15.7 percent of the population), Northwest (29 percent), and Southwest (17 percent) regions. Additionally, 53 percent of households had an acceptable food consumption score (FCS)\* as opposed to 37 percent borderline and 10 percent poor consumption [5], vulnerable to negative coping strategies such as reduction in number, portion size, and quality of meals. WFP's 2021 Fill the Nutrient Gap study in Cameroon revealed that 48 percent of households do not have the means to afford a nutritious diet, reaching up to 70 percent in the Far North and East regions. On average, only 11 percent of children under 2 have a minimum acceptable diet.

Furthermore, undernutrition remains a public health concern in Cameroon, with 29 percent of children under five classified as stunted (DHS, 2018). Likewise, the SMART[6] Survey (February 2021) results showed that chronic malnutrition prevalence among children under five remains very high, with an average rate of 36 percent in four of the six regions affected by crises (Adamawa, East, Far North, and North region).

Also, Cameroon is a UNAIDS Fast Track country with an HIV prevalence of 2.7 percent in people aged 15-49; DHS, 2018). However, the rate declined from 5.5 percent in 2004 to 3.4 percent in 2017, similarly for both sexes, with a steady female/male differential of 2:1. According to 2021 ENSAN,[7] food insecurity (14.5 percent) and wasting (5.6 percent) among PLHIV are worrisome.

In January and February 2022, WFP continued to support the national development strategy (NDS 30) and contributed towards achieving the objectives of SDG 2 and 17 as outlined in the first-generation plan (CSP).

Under Strategic Outcome 1, WFP provided emergency assistance to vulnerable people in the regions affected by the crises to help them meet their immediate needs for food and nutrition.

To lay the groundwork for carving sustainable pathways to resilience building and livelihood, WFP and the Ministry of Basic Education launched the pilot phase of the Home-Grown School Feeding Programme (HGSF) in the Adamawa and East regions. Through this programme, WFP provided learners with varied daily meals made from locally sourced products while at the same time boosting the productivity of local smallholder farmers and entrepreneurs. Likewise, under the same Strategic Outcome 2, WFP and partners supported communities to continue developing productive assets (agriculture and off-farm), particularly in the East and Adamawa regions, thereby creating opportunities for joint resilience building and social cohesion between host communities and refugees.

In response to the dire nutrition situation of children aged 6-59 months and pregnant and lactating women, WFP sustained its assistance by providing specialised nutritious meals to these groups to prevent and treat malnutrition under Strategic Outcome 3.

Under Strategic Outcome 4, WFP continued to provide smallholder agriculture marketing support (SAMS) by strengthening the technical capacities of over 3,900 smallholder farmers (62 percent women) who are members of producer organisations. Skill building was on post-harvest management, promoting cooperatives and connecting these

small-scale producers with potential buyers for market access. Literacy and digital inclusion trainings, improved stoves and village credit associations were also promoted.

WFP and the government worked together to analyse data from the food security assessment to elaborate the Cadre Harmonisé under Strategic Outcome 5. Furthermore, WFP continued to engage the government in revising the National Nutrition Policy and the National Social Protection Policy.

## **Risk Management**

In January and February 2022, WFP operations continued to face significant challenges and risks. The WFP Compliance Team used different avenues to consult on, and analyse operational risks, including team meetings and field visits. Risks and mitigation measures were registered in the risk register, and the Compliance Team and heads of field offices monitored their implementation. Regular operational risks such as misappropriation of entitlements by beneficiaries and sporadic armed clashes and roadblocks delaying operations were considered in planning distributions and monitoring exercises. Also, WFP invested time in managing stakeholder relationships during these transition months from the first-generation CSP to the second. Open and regular communication with partners and communities reduced their anxiety and clarified the changes and expectations.

Some significant risks that materialised during this period included food diversion by non-state armed groups in the Northwest and Southwest, increased attacks on humanitarian actors and commodity diversion or looting, access constraints due to conflicts in the Northwest/Southwest, and sporadic attacks in the Far North. Corruption is also a regular risk that shall be prevented by segregating duties and establishing multiple checking mechanisms. These reduced WFP's ability to effectively monitor activities and increased concerns about related protection risks to beneficiaries.

WFP employed the following mitigation measures, among others:

- Consistent communication with communities before and during distributions on the appropriate use of entitlements
- Clear communication with the government and all stakeholders to facilitate incident management
- Strengthening the capacity of field security officers and partners
- Use of armoured vehicles in insecure zones
- Pre-positioning commodities to mitigate the effects of seasonality
- Employing the services of third-party monitors in high risk areas
- Use of the complaint and feedback mechanism (CFM) for all activities.
- Segregation of duties, double-checking mechanisms, planning-approving cycles

## **Partnerships**

WFP continued to actively engage in partnerships with the Government, diplomatic missions, humanitarian and development actors, international financial institutions, and the private sector, as well as the beneficiaries, to address the food and nutrition needs of the most vulnerable people in Cameroon, and to support the Government's efforts in advancement towards the Sustainable Development Goals (SDGs) 2 and 17. These partnerships facilitated the implementation of activities under the six strategic outcomes). WFP informed partners about the transition to the second-generation CSP (March 2022 - December 2026), which foresees a more decisive role for WFP as an enabling actor in close alignment with the Government and a stronger focus on resilience building and livelihood interventions. WFP and diplomatic missions also organised joint field visits during this period, which allowed them to connect with WFP activities and project participants in the field and, most importantly, to appraise the changes their contributions are making in the lives of the most vulnerable. WFP used this opportunity to demonstrate to partners how it intends to leverage the gains already made in the transition to the second-generation CSP.

WFP continued strengthening its collaboration with line ministries under the WFP-Cameroon Government Working Group led by the Ministry of External Relations (MINREX). This working group comprising about ten Ministries, meet regularly to facilitate WFP's engagement with Government entities. During this reporting period, WFP and the Government discussed synergies vital for the success of WFP's new CSP in line with the implementation of the National Development Strategy 2030.

Also, WFP and the Ministry of Basic Education launched the pilot phase of the East region's Home-Grown School Feeding (HGSF) programme. Likewise, as usual, WFP was the Ministry of Agriculture and Rural Development (MINADER) 's key partner in analysing food security data collected for the Cadre Harmonisé, leading up to the release of the March 2022 *Cadre Harmonisé* results.

To ensure that beneficiaries received uninterrupted assistance during the transition months, WFP extended the field-level agreements of its cooperating partners until the end of February 2022, when the first-generation CSP concluded. As such, no new local or international partners were on-boarded during these months. The partners implemented general food distribution (Activity 1), school feeding (Activity 2), resilience building (Activity 4), and nutrition programming (Activity 6) in the regions affected by crises. As of 2021, 70 percent of the implementation partners were community-based organisations/local NGOs, and the rest were international non-governmental organisations.

WFP Cameroon continues to leverage the local and indigenous knowledge and capacity of local organisations to assist in the hardest-to-reach locations across the national territory, thanks to their community acceptance. These partnerships were critical to WFP's ability to deal with challenges related to accessing beneficiaries in the Far North, Northwest, and Southwest regions, such as local communication bottlenecks, physical access challenges, and security risks. Given the proximity of partners to the local communities, they helped to improve WFP's acceptance and engagement with communities and increase WFP's accountability to the beneficiaries. They participated in regional coordination meetings with donors and cluster meetings, bringing communities' perspectives and facilitating decision-making for WFP and its partners.

In 2022, WFP introduced the UN partner portal to enhance partnership opportunities for local organisations. To facilitate access and effective use of this platform, WFP organised training sessions which saw the participation of over 29 local organisations. By the end of February, over 32 local organisations had created profiles and expressed their interest in working with WFP.

Building on each agency's comparative advantage, WFP partnered with the UNHCR to implement the joint targeting and excellence hub. This partnership facilitates coordination between agencies in the assessments and monitoring of Nigerian refugees, engagement and targeting of CAR refugees, management of complaint and feedback mechanisms and data sharing. During this reporting period, both agencies elaborated a technical brief for targeting CAR refugees, and it emphasised a stratified targeting that would facilitate case-loading based on available resources.

WFP was also part of a working group that supported the rollout of the new UN Sustainable Development Cooperation Framework (UNSDCF 2022-2026) in Cameroon.

WFP co-chairs one of the four results groups, co-leads the protection against sexual exploitation and abuse (PSEA) working group, and leads the monitoring and evaluation working group. Within the humanitarian community in Cameroon, WFP leads the food security cluster meetings and actively participates in the external cash working groups at the national and regional levels.

WFP continued engaging with the Government of Cameroon, the Food and Agriculture Organisation (FAO) and the World Bank for its involvement in the "Emergency Project to Combat the Food Crisis in Cameroon". The project draws

upon each actor's expertise to address food insecurity through a cross-sectoral approach. Its activities will be anchored in a coherent and complementary process, responding to the essential needs of beneficiaries while progressively transitioning to tailored resilience-building activities. The project activities will converge in IPC3+ food-insecure communities.

WFP thanks its donors for their support of the CSP. Through their generous contributions and consistent and sustained financial support, WFP maintained timely assistance to the people in need and addressed the food and nutrition needs of the most vulnerable in Cameroon.

## **CSP Financial Overview**

WFP Cameroon went through a budget revision in 2021 that allowed the extension of the first-generation CSP to January and February 2022 to align the start of the implementation of the second-generation CSP with the United Nations Sustainable Development Cooperation Framework 2022-2026 (UNSDCF) and the National Development Strategy 2020-2030 (NDS). Therefore, no budget revision was performed in January and February 2022. The resources used during this period were carryovers from previous years, which were already earmarked for specific activities to ensure adequate support of targeted beneficiaries.

The overall CSP (January 2018-February 2022) was funded at 59 percent as of the project end date after the completion of resource transfer. Total resources allocated in 2021 amounted to USD 88 million, representing 62 percent of the operational needs. The CSP was funded at 22 percent of two months' needs-based plan, the resources consumed during January and February 2022.

Contributions from donors enabled uninterrupted emergency assistance, nutrition support and resilience-strengthening of beneficiaries in the crises-affected regions during the transition from the first CSP to the second.

In addition to multi-lateral, bilateral, and private donors, WFP received funds from the United Nations country-based funding mechanism for life-saving emergency assistance and nutrition support. As such, the United Nations Central Emergency Response Fund (UNCERF) enabled WFP to assist people in the Northwest and Southwest made vulnerable by COVID-19 (in addition to USAID/BHA[1]) through cash-based transfers. WFP also participated in the UN Country Joint Team on AIDS through which it received UBRAF[2] multi-year funds for resilience activities, counselling and providing specialized nutritious foods to anti-retroviral treatment clients and care groups in the East and Adamawa regions.

Over 50 percent of the available resources were earmarked for crisis response activities under Strategic Outcomes 1 and 2 (emergency assistance), WFP's most considerable portfolio in Cameroon. Likewise, malnutrition support was under-resourced, as in 2021. However, considering CSP closure, analysis of the different cost categories and activities expenditures, WFP made adjustments based on actual spending to ensure the appropriateness of actuals. These resulted in additional expenses posted against Strategic Outcomes 4 (support to smallholder farmers) and 5 (Government capacity strengthening) following donor earmarking and restrictions, which prevented reprogramming or transfer, and funds had to be consumed within the same activity.

In view of the start of implementation of the new CSP in March 2022, during January and February 2022, WFP increased advocacy with the Government, traditional and non-traditional partners to increase the level of funding for its operations and hence the ability to provide more assistance to people affected by the three crises in Cameroon.

## Annual CSP Financial Overview by Strategic Outcome (Amount in USD)

|                                                                                                                                                                                                                         | Needs Based<br>Plan | Implementation<br>Plan | Available<br>Resources | Expenditure |
|-------------------------------------------------------------------------------------------------------------------------------------------------------------------------------------------------------------------------|---------------------|------------------------|------------------------|-------------|
| SR 1. Everyone has access to food                                                                                                                                                                                       | 16,968,081          | 9,371,792              | 3,991,591              | 2,882,765   |
| SO01: Populations affected by disasters including refugees, IDPs, returnees and host populations in Cameroon have safe access to adequate and nutritious food during and after crises.                                  | 16,175,324          | 9,076,767              | 3,292,313              | 2,225,202   |
| Activity 01: Provide unconditional food assistance with accompanying social and behavioural change communication for vulnerable households affected by disaster.                                                        | 16,175,324          | 9,076,767              | 3,292,313              | 2,225,202   |
| Non-activity specific                                                                                                                                                                                                   | 0                   | 0                      | 0                      | 0           |
| SO02: Vulnerable households in protracted displacement and communities at risk in chronically food-insecure areas have safe year-round access to adequate and nutritious food, and increase their resilience to shocks. | 792,757             | 295,024                | 699,278                | 657,562     |
| Activity 02: Provide school feeding and a home-grown school feeding pilot for primary school children in target regions.                                                                                                | 792,757             | 295,024                | 177,338                | 177,338     |
| Activity 03: Provide targeted seasonal food assistance to food-insecure host populations during lean seasons to address short-term hunger gaps.                                                                         | 0                   | 0                      | 48,153                 | 6,437       |
| Activity 04: Provide food assistance to support early recovery and community resilience, environmental protection and adaptation in target communities.                                                                 | 0                   | 0                      | 473,785                | 473,785     |

| Activity 05: Provide food assistance to create productive assets and community market infrastructure, and support environmental protection and adaptation.                                                                                            | 0         | 0       | 0       | 0       |
|-------------------------------------------------------------------------------------------------------------------------------------------------------------------------------------------------------------------------------------------------------|-----------|---------|---------|---------|
| SR 2. No one suffers from malnutrition                                                                                                                                                                                                                | 1,603,611 | 293,066 | 654,412 | 654,412 |
| SO03: Children aged 6–59 months and vulnerable women and men in food-insecure prioritized districts have reduced malnutrition rates in line with national standards by 2020.                                                                          | 1,603,611 | 293,066 | 654,412 | 654,412 |
| Activity 06: Implement Malnutrition prevention activities including BSFP, MAM treatment, Care takers of children in undertaking treatment for SAM, Food by prescription for ART patients, and strengthening capacity.                                 | 1,603,611 | 293,066 | 654,412 | 654,412 |
| Activity 07: Train community health workers in malnutrition prevention through multi-sectoral coordination systems and partnerships, and enhance capacities in health districts to implement the joint action plan and support SUN.                   | 0         | 0       | 0       | 0       |
| Activity 08: Enhance capacities in health districts to implement the joint action plan and support SUN.                                                                                                                                               | 0         | 0       | 0       | 0       |
| SR 3. Smallholders have improved food security and nutrition                                                                                                                                                                                          | 48,183    | 38,546  | 84,644  | 84,644  |
| SO04: Food-insecure smallholders, especially women, in priority districts of Far North, North, Adamaoua and Eastern regions have sustainably increased incomes to enhance their self-reliance and livelihoods and improve their productivity by 2020. | 48,183    | 38,546  | 84,644  | 84,644  |

| Activity 09: Provide technical assistance for small-scale farmers and cooperatives – prioritizing women's representation and leadership – in post-harvest management and value-chain opportunities, in collaboration                                                                                                                                                                  | 48,183    | 38,546  | 84,644    | 84,644    |
|---------------------------------------------------------------------------------------------------------------------------------------------------------------------------------------------------------------------------------------------------------------------------------------------------------------------------------------------------------------------------------------|-----------|---------|-----------|-----------|
| SR 5. Countries have strengthened capacity to implement the SDGs                                                                                                                                                                                                                                                                                                                      | 45.000    |         |           |           |
| SO05: The Government's work to achieve zero hunger is supported by effective partnerships by 2030.                                                                                                                                                                                                                                                                                    | 15,000    | 12,000  | 170,922   | 170,922   |
| Activity 10: Provide technical expertise to Government and partners to plan and coordinate work for zero hunger, including early warning, preparedness and food security and nutrition response, national nutrition-sensitive, shock-responsive and gender-responsive safety net systems, and provide common management of information technology, warehouses and delivery corridors. | 15,000    | 12,000  | 170,922   | 170,922   |
| Activity 11: Provide technical expertise to partners and stakeholders in support of a national nutrition-sensitive, shock-responsive and gender-responsive safety net system, and provide common management of information technology, warehouses and delivery corridors.                                                                                                             | 0         | 0       | 0         | 0         |
| SR 8. Sharing of knowledge, expertise and technology strengthen global partnership support to country efforts to achieve the SDGs                                                                                                                                                                                                                                                     | 1,304,681 | 982,418 | 1,420,043 | 1,420,043 |
| SO06: Humanitarian and development partners in Cameroon have access to common services until appropriate and sustainable alternatives are available and reliable all year.                                                                                                                                                                                                            | 1,304,681 | 982,418 | 1,420,043 | 1,420,043 |

| Activity 12: Provide safe and reliable air services for the humanitarian community and development partners until alternatives are available. |            |             |           |            |
|-----------------------------------------------------------------------------------------------------------------------------------------------|------------|-------------|-----------|------------|
| alternatives are available.                                                                                                                   | 1,023,102  | 700,839     | 872,790   | 872,790    |
| Activity 13: Provide supply chain services to humanitarian and development partners, including transport, storage of food and                 |            |             |           |            |
| non food items.                                                                                                                               | 281,579    | 281,579     | 547,252   | 547,252    |
| Non-strategic result                                                                                                                          |            |             |           |            |
|                                                                                                                                               | 0          | 0           | 0         | 0          |
| Total Direct Operational Costs                                                                                                                | 19,939,558 | 10,697,824  | 6,321,614 | 5,212,787  |
| Direct Support Costs (DSC)                                                                                                                    | 1,075,702  | 1,071,522   | 1,069,313 | 1,069,313  |
| Total Direct Costs                                                                                                                            | 21,015,260 | 11,769,346  | 7,390,927 | 6,282,100  |
| Indirect Support Costs (ISC)                                                                                                                  | 1,346,701  | <del></del> | -193,526  | . <u> </u> |
| Grand Total                                                                                                                                   |            |             |           |            |
|                                                                                                                                               | 22,361,962 | 12,514,217  | 7,197,401 | 6,088,574  |

## **Programme performance**

Strategic outcome 01: Populations affected by disasters including refugees, IDPs, returnees and host populations in Cameroon have safe access to adequate and nutritious food during and after crises.



479,100 beneficiaries assisted (55 percent women) in January and February 2022 through unrestricted resource transfer



6,706 mt of food distributed to 354,663 people



USD 2.2 million distributed as cash transfers to 124,437 people (26 percent of overall beneficiaries)

WFP ensures that food-insecure populations affected by crises receive life-saving assistance to reduce their vulnerabilities, support communities toward early recovery (regain their self-sufficiency after a crisis) and strengthen their ability to withstand future shocks (for example, acquire skills to manage a crisis, build resource reserves for sustenance, etc.). Under this Strategic Outcome, WFP provides support through food distributions and cash transfers.

The three concurrent crises in Cameroon persist, leading to displacements of populations internally as well as refugees from CAR and Nigeria. Continued insecurity exists in the Northwest and Southwest regions and the Far North regions. The high refugee population in localities in the East, Adamawa, and North Regions has led to pressure on existing resources. Furthermore, the COVID-19 pandemic significantly reduced public and private revenues in Cameroon[1]. Thus, according to the November 2021 *Cadre Harmonisé*, an estimated 2.4 million people were severely food insecure in January and February 2022.

Under its crisis response operations in Cameroon, WFP reached 75 percent of planned beneficiaries as unconditional resource transfer (URT) in January and February 2022. Although funding shortfall accounts for this low performance, it is at par with January and February distributions over the years of this CSP. In these months, 26 percent of beneficiaries received cash assistance, which is higher than the average of 24 percent in 2021. Despite this increase, the share of people receiving humanitarian assistance in kind is still high (compared to the average for the RBD region). However, there is a regular progression towards cash assistance. During 2022 and thanks to the new CSP, the CO will continue to prioritise that transition towards more cash assistance. This would offer beneficiaries some flexibility in diversifying their food intake while encouraging local small businesses from which beneficiaries will purchase the commodities they need.

Thanks to funding for COVID-19 assistance, WFP provided cash assistance to households most affected by the pandemic in the Northwest and Southwest, spiking the number of cash beneficiaries to more than 160 percent of the planned beneficiaries. Due to funding shortfalls, WFP continued to apply the same ratio as in 2021: 70 percent for refugees and 50 percent for IDPs, residents and returnees.

WFP integrated gender and age considerations in every phase of the activities in this Strategic Outcome. In the set-up of the distribution site, WFP and partners put in place hygiene measures to reduce the chances of infectionsfor instance, water points, functional latrines, hand sanitisers, and spare masks. During distributions, household entitlements are usually given to women, while priority is accorded to older adults, people with disabilities, and pregnant and lactating women. WFP also works with beneficiaries with mobility disabilities that prevent them from going to distribution sites to designate proxies to collect their entitlement. Implementing partners also set up checks to ensure that the commodities get to the beneficiaries intact.

WFP also pays serious attention to feedback and queries from affected people to improve their service. As such, every distribution point has a complaints committee comprising at least 50 percent women, implementing partners set up the complaint and feedback desks at distribution sites, and communities are continuously sensitised to use the toll-free line to call and give feedback.

WFP upheld the dignity of all beneficiaries, men and women alike and ensured their participation in all the stages of the activity from targeting to participation in distribution and feedback committees. Data collection is disaggregated,

analysed and reported with particular attention to women's participation. Female-headed households are prioritised in cash transfers as they tend to be more food insecure than male-headed households. As a result of these, unconditional support earned a gender and age marker of 4.

### WFP GENDER AND AGE MARKER

| CSP ACTIVITY                                                                                                                                       | GAM MONITORING CODE |
|----------------------------------------------------------------------------------------------------------------------------------------------------|---------------------|
| Provide unconditional food assistance with accompanying social and behavioural change communication for vulnerable households affected by disaster | 4                   |
|                                                                                                                                                    |                     |

Strategic outcome 02: Vulnerable households in protracted displacement and communities at risk in chronically food-insecure areas have safe year-round access to adequate and nutritious food, and increase their resilience to shocks.



31,937 school children (37 percent girls) received warm meals in 148 schools in the Far North and East regions



**8,780 farmers and community members** (67 **percent** women) were
assisted in the maintenance of productive
assets such as farms and storage facilities



**USD 51,104** was injected into the local economy in the form of value vouchers

Through Strategic Outcome 2, WFP provides early response through resilience-building interventions to people affected by crises. WFP employs a community-centred approach that helps communities rebuild and sustain their assets and restore their livelihoods quickly. WFP also provides nutritious school meals to learners to increase their retention ability and motivate them to stay in school. Finally, WFP and its partners equip smallholder farmers with technical skills to effectively manage their livelihoods.

In January and February 2022, the main activities under this strategic outcome were the food for asset creation interventions (development of productive assets such as community farms, fishponds, construction of barns and drying areas, etc.) in the East Region and school feeding in the East, and Far North Regions.

In January 2022, WFP and the Ministry of Basic Education (MINEDUB) launched the home-grown school feeding (HGSF) programme in the East Region. Under the school feeding initiative, WFP provided warm meals made from locally-sourced products daily to more than 2,100 students in six schools and continued to provide warm meals to 145 schools in the Far North, reaching 29,800 children during the reporting period. These meals keep children in school, so they do not have to leave school to fend for themselves and their families, especially the girls. It also helps to minimise the risk of children (especially boys) being recruited by NSAGs or deliberately joining armed groups as a means of sustenance. Additionally, some food items are locally procured, thus injecting money to boost the local economy and motivate local producers and businesses.

As for food for asset activities, communities sought to consolidate the gains they had made in the previous years, focusing on food storage and reducing post-harvest losses. Communities continued to build drying areas and construct a small bridge in the East region to increase access to farms. These activities were crucial in ensuring that the crops harvested at the end of 2021 were properly preserved and stored to be sold when the market value increased.

This Strategic Outcome earned a gender and age marker of 4 because of the integration of gender in school feeding, and its contribution to promoting girls' education and keeping them in school.

#### WFP GENDER AND AGE MARKER

|                                                                                                           | GAM MONITORING<br>CODE |
|-----------------------------------------------------------------------------------------------------------|------------------------|
| Provide school feeding and a home-grown school feeding pilot for primary schoolchildren in target regions | 4                      |

# Strategic outcome 03: Children aged 6-59 months and vulnerable women and men in food-insecure prioritized districts have reduced malnutrition rates in line with national standards by 2020.



**82,285 children** aged 6-59 months received SNFs



**88,806 people** reached (54 **percent** women/girls) with **448 mt of SNFs** 



**52 infant and young child feeding** (IYCF) groups supported

Through this strategic outcome, WFP implements interventions that will help prevent malnutrition and contribute to the long-term resilience of the people served. WFP seeks to complement the government's efforts by prioritising integrated approaches to prevent acute and chronic malnutrition by improving the nutritional status of children aged 6-59 months.

Working with other stakeholders, WFP implemented malnutrition treatment and prevention programmes using the Targeted Supplementary Feeding Programme, which comprised the distribution of specialised nutritious food to children aged 6-23 months, pregnant and lactating women and girls (PLW/G) and people living with HIV (PLHIV). WFP also continued to implement complementary services at the nutrition sites, including education sessions and promoting required vaccines for children.

Capacity strengthening was integrated across interventions to ensure sustainability. WFP teamed up with the Joint United Nations Programme on HIV/AIDS (UNAIDS) and other partners to implement nutritional assessment, counselling, and support (NACS)to people on anti-retroviral therapy (ART) in nine government HIV treatment and care units in the East and Adamawa Regions. In addition, 845 PLHIV were trained to improve their economic access to nutritious food and prevent further malnutrition relapse.

WFP assisted 88,800 vulnerable people (54 percent female) with 448 mt of specialized nutritious food in the six regions affected by crises, almost twice the number reached in the same period in 2021. WFP also maintained its regular practice of offering a minimum package of complementary counselling in favour of maternal and child health and good hygiene practices in all 308 nutrition assistance sites.

Additionally, routine nutrition surveillance on distribution sites detected over 3,224 children suffering from Moderate Acute Malnutrition (MAM) and 96 children suffering from Severe Acute Malnutrition (SAM). With a success rate of 100 percent, the process ensured that children suffering from SAM were referred for treatment. At the distribution sites, partners sensitized about 110,000 parents and caregivers on infant and young child feeding practices (IYCF).

During January and February 2022, 52 IYCF support groups organised and held educational talks with more than 2,000 people (85 percent women) on various related themes, including hygiene, nutrition of breastfeeding women and young children, and the importance of exclusive breastfeeding for children under six months of age. These groups integrated cooking demonstrations of enriched porridge using locally available ingredients. To address some gender stereotypes that act as barriers to improving the nutritional status of children, participants discussed the impact of early marriage, girls' empowerment, and women's economic empowerment.

Groups that received support in 2021 for livelihood activities, including the establishment of vegetable gardens, community farms, and small businesses, continued their activities such as harvesting, vegetable cultivation, preparing the soil for the next planting season, and buying and reselling products including peanuts, eggs, and soap.

Following the introduction of the targeted supplementary feeding programme by WFP in the Mbonge health district in the Southwest region, WFP, in collaboration with its cooperating partner, trained nine Community Health Workers (CHWs, six men and seven women) on the causes and consequences of malnutrition, while equipping them with the techniques necessary for Mid Upper Arm Circumference (MUAC) measurement, data recording, referrals, culinary demonstrations, and IYCF in emergencies.

On the other hand, 518 caregivers (12 males and 506 females) were trained by cooperating partners and CHWs to use MUAC tapes to identify MAM and SAM cases within their communities and enable early identification and referral of patients. Empowering caregivers to evaluate the nutrition status of their children will quicken the malnutrition detection time, make treatment more accessible, and contribute to the project's sustainability.

Under the NACS programming implemented in nine care units, the nutritional status of 2,127 people living with HIV/AIDS (PLHIV), including 234 children aged between 6-59 months, was evaluated. 13 of the children were found to be suffering from severe acute malnutrition and referred to the treatment centre. In the same light, 633 PLHIV suffering from moderate acute malnutrition (73 percent of women) received nutritional inputs (super cereal plus).

Additionally, 404 nutrition education sessions were conducted with 3,741 participants (74 percent women) in the care units. The sessions focused on appropriate feeding practices, food and personal hygiene in the context of COVID-19, adherence to ARVs and medical appointments, and the preparation and conservation of their SNFs. Deliberate efforts were made to get more men involved and ensure that activities were gender sensitive.

Furthermore, 68 culinary demonstrations were conducted in all the care units using the SNFs, and in communities using locally-sourced ingredients to prepare enriched porridge, involving a total of 641 people (81 percent women)

Finally, WFP-trained psychosocial agents paid home visits to families to assess their compliance with the recommended health, nutrition, and hygiene practices and provide on-the-spot assistance to families experiencing challenges. To this end, 437 home visits were done, reaching out to 889 beneficiaries (73 percent women).

WFP carried out nutrition interventions through a partnership framework developed over the past years with local and international non-governmental organisations (NGOs), community-based organisations, UN sister agencies like UNICEF, UNFPA, and UNHCR, as well as government entities, particularly with the Ministries of Health, Agriculture and Rural Development, Women's Empowerment and the Family and Social Affairs. These collaborations were crucial in delivering comprehensive, complementary, and nutrition-sensitive services to assisted populations in various fields.

The nutritional needs of at-risk girls, boys, pregnant and breastfeeding women, and HIV patients were the focus of activities to prevent malnutrition. Interventions to promote social behaviour change addressed underlying gender-related causes of malnutrition, such as early or forced marriages, a rapid succession of births, the workload of women, and women's limited capacity for making decisions about their reproductive health. WFP and partners intentionally tried to involve men and advocate for their involvement and support for the targeted beneficiaries' adoption of nutrition practices, and healthy behaviours were also guaranteed.

The activities for Strategic Outcome 3 were implemented and monitored with consideration for gender and age, yielding a Gender and Age Marker score of 4.

#### WFP GENDER AND AGE MARKER

|                                                                                                                                                                                                          | GAM MONITORING<br>CODE |
|----------------------------------------------------------------------------------------------------------------------------------------------------------------------------------------------------------|------------------------|
| Implement Malnutrition prevention activities including BSFP, MAM treatment, Care takers of children in undertaking treatment for SAM, Food by prescription for ART patients, and strengthening capacity. | 4                      |

Strategic outcome 04: Food-insecure smallholders, especially women, in priority districts of Far North, North, Adamaoua and Eastern regions have sustainably increased incomes to enhance their self-reliance and livelihoods and improve their productivity by 2020.

Through this strategic outcome, WFP seeks to build the resilience of households in communities affected by the crises by creating productive assets and promoting income-generating activities using community-led, gender-responsive approaches. Additionally, WFP builds the capacity of smallholder farmers, especially women, to enhance their productivity and market access for improved livelihoods. Activities are implemented in the Adamawa, East, Far North, and North regions, to assist refugees, internally displaced persons (IDPs), and vulnerable host communities.

Providing technical support to smallholder farmers to boost their productivity, equip them to build new value chains, and improve their access to markets is the lynchpin activity for this strategic outcome. Given the plans to scale up this activity in the second generation CSP, WFP advocated for funds for enhanced support to smallholder farmers under the home-grown school feeding (HGSF) programme. The upscale will be at the level of the scope of activities, and also regionally to include all crisis-affected regions. Additionally, WFP proceeded with negotiations for purchase of food commodities like pulses and cereals with smallholder farmers, scheduled for later in the year.

In January and February 2022, WFP was in the process of renegotiating field level agreements with partners, and no activities were carried out in the field during that period.

# Strategic outcome 05: The Government's work to achieve zero hunger is supported by effective partnerships by 2030.

During these two months of transition from the first-generation to second-generation CSP, the need to strengthen existing operational and technical partnerships and forge new ones was greater. To contribute to the Government's efforts to reach the goals set in the National Development Strategy (NDS30) and SDGs 2 and 17, WFP collaborates with the Government and partners to increase the Government's capacity to use safety nets, learn from South-South learning, integrate data management for decision-making, reinforce the development and implementation of government policies.

The WFP country office in Cameroon continued to collaborate with the Ministry of Social Affairs (MINAS), other members of the Social Protection Development Partners Group (UNICEF, ILO, World Bank, GIZ, and WFP), and the Cash Voucher Assistance and Social Protection Linkages Group to strengthen WFP's position as a critical player in the process of strengthening the social protection system in Cameroon.

WFP's work in social protection aims to support establishing a nutrition-sensitive and shock-responsive social protection system in Cameroon. To this end, WFP continued exploring the entry points and opportunities presented by Cameroon's nascent social protection system. As such, in February 2022, WFP carried out a social protection scoping study with the support of RBD social protection officers. The scoping study combined a desk review that mapped out Cameroon's key social protection actors with interviews with key ministries, donors, IFIs, and partners.

The findings of WFP's social protection scoping study, coupled with the Government of Cameroon's prioritisation of social protection as a critical focus area in the National Development Strategy 2020-2030, highlighted the need for sustained capacity-strengthening support in this sector. The study's recommendations provided a contextualised focus on WFP's transversal support for strengthening the building blocks of the national social protection system in policy, coordination and capacity, platforms and infrastructure, and programme design and delivery.

WFP and partners in the Social Protection development partners (WFP, UNICEF, ILO and GIZ) and the Cash Voucher Assistance and Social Protection Linkages Working Group worked together to develop the terms of reference for the working group. They discussed harmonising initiatives to support the national social protection system within the humanitarian-development-peace nexus framework and inter-sectoral cash coordination structure.

WFP continued to support the government in vulnerability assessment design, data collection, analysis, and communication of the results. In this light, WFP provided technical and financial support to carry out a nationwide Food Security Monitoring System (FSMS) survey, the *Cadre Harmonisé* training, and the *Cadre Harmonisé* analysis workshop in February 2022. The output was the preliminary results of the food security situation in the country from March to May 2022 and for the projected period of June to August 2022. Likewise, under the strategic collaboration with the Ministry of Agriculture and Rural Development (MINADER), WFP is paying for the Food Security Working Group Coordinator (recruited by WFP. This person coordinates national food security assessments such as the FSMS, the national food and nutrition security survey, ENSAN, and the *Cadre Harmonisé*. WFP also held several meetings with MINADER in January and February to prepare for the next Comprehensive Food Security and Vulnerability Analysis (CFSVA).

At the beginning of 2022, WFP, in collaboration with the FAO, continued to hold several meetings with the government and the World Bank to provide input for developing the World Bank-funded Emergency Food Security Response Project (PULCCA).

On the other hand, WFP and UNHCR continued to strengthen their collaboration around the WFP Joint Programme Excellence and Targeting Hub. WFP is fully aware of the expertise it brings to the Hub, such as the plan to transition beneficiaries from emergency response to resilience building as outlined in the WFP resilience strategy for CAR refugees. Other essential strengths WFP brings to the table include the upscaling of the HGSF programme and support to smallholder farmers; diverse staff capacity, including technical abilities in research, assessments, analysis, and data management; technical staff presence in the field and support from the Regional Bureau.

At the beginning of 2022, the Hub held discussions to plan the year based on the five deliverables in the joint work plan:

- Joint Assessment Mission (JAM) for Nigerian refugees
- JAM for Central African Republic (CAR) refugees
- Common complaint and feedback mechanism (CFM)
- Coordinated engagement strategy for CAR refugees
- Data sharing and beneficiary data management.

Likewise, in January 2022, WFP and UNHCR drafted a technical brief for CAR refugees. WFP stipulated that targeting should include a beneficiaries' stratification approach under the unconditional resource transfer modality for CAR refugees, which would help in the face of dwindling donor support.

In mid-February 2022, as part of the research partnership with the Sub-Regional Institute of Statistics and Applied Economy (ISSEA, Institut Sous Régionale de Statistique et d'Economie Appliquée), WFP received two new students as interns in the Research, Assessment and Monitoring Unit for four months.

WFP's key partner for this Strategic Outcome was the government through its line ministries, particularly MINADER and MINAS. The collaboration with other UN and international agencies such as UNICEF, ILO, UNHCR, and the German Cooperation (GIZ) was crucial in gaining traction with the government. Finally, the partnership agreement between WFP and ISSEA continued to provide a fair exchange between both organisations as WFP provided an opportunity for professional experience to students from the institute.

# Strategic outcome 06: Humanitarian and development partners in Cameroon have access to common services until appropriate and sustainable alternatives are available and reliable all year.



**597 passengers** transported on **77 flights to 04 destinations** 

(Maroua, N'Djamena-Chad, Bafoussam and Yaounde)



**51 humanitarian agencies** served by UNHAS in January and February 2022

Through this strategic outcome, WFP leverages its expertise and uniqueness in providing fast, safe and affordable services to the humanitarian community to provide timely assistance to people in remote areas. The United Nations Humanitarian Aviation Service (UNHAS), managed by WFP, enables humanitarian organisations to reach remote beneficiary groups and support achieving Cameroon's SDG priorities. WFP also provides its supply chain management and logistics capabilities to the government and partners.

UNHAS provided the humanitarian community with safe, reliable, efficient, cost-effective air transport services. The partners comprised mainly NGOs, UN agencies, the Red Cross/Crescent movement, donor organizations, diplomatic missions, government officials, and implementing partners engaged in the humanitarian response. UNHAS served Maroua and N'Djamena (Chad) from its base in Yaounde and Bamenda through the Bafoussam airport, with an average of two weekly flights to each destination.

Unlike previous years, UNHAS operated under stricter conditions following the imposition of a 72-hour clearance period before flights - which restricted flexibility for last-minute changes in case of an emergency. The Cameroon Civil Aviation Authority (CCAA) limited the number of passengers to twenty on the Yaounde Maroua route. The Bamenda airport was closed for security reasons to worsen the situation further. These conditions significantly affected the number of passengers from an average of 390 to 298 per month. Consequently, UNHAS transported 597 passengers from 51 agencies and about 2.42 metric tons of cargo between January and February 2022.

Additionally, WFP held several meetings with the National Malaria Control Programme (PNLP) and the National Vaccination Programme (PEV) to understand the logistical support WFP can provide. With the PNLP, WFP planned the implementation of a project (*MILDA*[1] Project) to transport 15 million long-lasting mosquito nets (LLMNs) to health areas across the country in 2022/23. similarly, with the PEV, WFP provided technical guidance on the logistics around the Saving Lives and Livelihoods (SLL) initiative, which will be implemented jointly with Africa Centers for Disease Control and Prevention (CDC) to improve Cameroon's access to vaccines against COVID-19.

Regarding logistical support, WFP continued to provide storage and stock management services to the IOM in Maroua, giving storage for approximately 65 metric tons (equivalent to 325 cubic meters) of various non-food items in WFP warehouses in Maroua.

The government, through the Ministry of Public Health, was WFP's main partner. WFP also collaborated with the IOM for the warehousing and stock management support it is providing the IOM in Maroua. UNHAS, on the other hand, has established a long-lasting relationship with over 70 organisations comprising UN agencies, international and local non-governmental organisations, donor agencies, diplomatic missions and embassies, humanitarian organisations in general, and the government of Cameroon. UNHAS effectively served 51 agencies in January and February 2022.

## **Cross-cutting results**

## **Progress towards gender equality**

# Improved gender equality and women's empowerment among WFP-assisted population

Cameroon has demonstrated significant progress toward promoting gender equality and reducing gender gaps. The country was ranked 126th out of 170 countries in the 2021 Women's Peace Security Index, a 5-point increase from 2020's ranking. There were improvements in women's inclusion, justice, security, political representation, education, employment inclusion, and social cohesion among refugees and host communities.

According to an assessment by WFP in 2020, child marriages and intimate partner violence continue to be the most reported forms of gender-based violence (GBV). WFP followed through with the recommendations for improving gender mainstreaming, community sensitisation, and communication with communities on the equal participation of women and men in intra-household food distribution. The study's findings and recommendations guided the review of the 2nd Generation Country Strategic Plan and the development of the Gender Equality and Women's Empowerment Plan for WFP Cameroon.

The WFP's post-distribution monitoring (PDM) surveys showed an increase in joint decision-making (by women) within households on the use of cash assistance in comparison to 2020. About one out of two women hold leadership positions in families. In addition, about 36 percent of women reported making decisions alone about receiving assistance. In the North-West and South-West regions, 45 percent of the food assistance decision-making members (committees, boards, teams, etc.) were women.

The post-distribution monitoring also revealed that, on average, over 80 percent of beneficiaries declared that WFP's assistance was provided to them dignifiedly, and 96 percent of the same beneficiaries reported receiving assistance without safety challenges. Eighty-eight percent said they walked less than two hours to the distribution point, and 83 percent were satisfied with the communication and sensitization session concerning the distributions. Regarding food commodity quality and quantity, 80 percent of beneficiaries reported being satisfied with the entitlement received from WFP assistance.

The key activities that WFP engaged in included advocacy against GBV, support for girls' education complementary to the existing School Feeding Programme, and innovative collaborations during the 16 Days of Activism against Gender-Based Violence Campaign and the commemoration of the International Rural Women's Day together with the Ministry of Women Empowerment and Promotion of the Family.

WFP has engaged with the government at different levels to address food insecurity and promote women's economic and social empowerment. WFP Cameroon joined other partners to support the Cameroon Ministry of Women's Empowerment and the Family in the technical review of its National Gender Policy (2021-2030) and elaborating a Multi-Sector Gender Action Plan. WFP also provided training for cooperating partners and WFP staff on the importance of using a gender lens and how to develop gender-transformative interventions.

Within the humanitarian community in Cameroon, WFP was appointed the lead agency on the Protection from Sexual Exploitation and Abuse (PSEA) and contributed to the restitution of the annual survey on facts and perceptions of UN Cameroon personnel related to the prohibitions of SEA 2021 findings. Further, WFP is also the chair of the AAP task force. WFP held monthly meetings with partner organisations to strengthen partner staff capacities for their continuing education on gender.

# Protection and accountability to affected populations

Affected populations are able to benefit from WFP programmes in a manner that ensures and promotes their safety, dignity and integrity. Affected populations are able to hold WFP and partners accountable for meeting their hunger needs in a manner that reflects their views and preferences

The humanitarian space continues to be volatile, primarily due to insecurity, attacks on humanitarian actors, and limited physical access leading to untimely assistance. The issues around access have worsened the food security situation in the country, further aggravating protection issues that were already common in the country, such as discriminatory social and cultural practices such as domestic violence, forced prostitution, early and forced marriages, etc.

There are frequent NSAG incursions in the Far North Region, especially along the Nigerian border, which displaced almost 90 percent of the IDP population (HNO[1], 2022). This situation has aggravated the weak public infrastructure and social services, generalised poverty, lack of natural resources and a drastic regression in agriculture and livestock activities. In the fight for survival, this region has a history of intercommunal clashes, mainly between herders and the general population, over water resources and farmland use. HNO classified protection threats in the Far North into five main categories: family separation, arbitrary arrests and illegal detentions, the killing of civilians and physical injuries during NSAG incursions, extorsion and destruction of property and abductions. In 2022, 435,000 people in the Far North needed protection services. (HNO, 2022)

The civilian population of the Northwest and Southwest are caught between different NSAG groups and state forces. There are frequent restrictions on their freedom of movement from various parties, including the long-standing lockdown every Monday that stifle businesses and operations. Furthermore, many checkpoints are often associated with intimidation and extorsion. These restrictions limit access to services and assistance and deny the affected populations opportunities to engage in socio-economic activities and build sustainable livelihoods. An estimated 600,000 people in the Northwest and Southwest needed protection services in 2022 (HNO, 2022).

Like in the other crises, the lack of civil documentation, particularly among the refugees in the East Region, limits their access to essential services such as education and health care. Some UN agencies and NGOs are working with the government to regularise the status of refugees and ensure the protection rights of children. However, there are insufficient child protection partners to deal with specialised cases, such as unaccompanied and separated minors, who are vulnerable and exposed to exploitation and abuse, human trafficking, recruitment into armed groups and gender-based violence. According to the 2022 HNO, 977,000 children required protection services.

WFP Cameroon is finalising its Protection and Accountability Strategy in response to the gender and protection study conducted in 2021. The country office also developed a 2021 disability inclusion evaluation, which set the groundwork for a well-informed disability inclusion strategy. Targeting committees comprise members of different groups represented in the community (gender, age groups, residence status, ability status, income levels, etc.). WFP and implementing partners continue to prioritise equality, ensuring that every beneficiary is treated fairly and with dignity. A key focus of WFP's engagement with local organisations was strengthening their ability to manage the community feedback mechanisms and how to prevent sexual abuse and protect beneficiaries from being exploited.

WFP partners work with proxies recommended by beneficiaries to deliver the entitlements of the elderly and those living with acute disabilities to their homes or provide a transport means for them on distribution day. Distribution sites are safe, with volunteer community members ensuring the security of beneficiaries. These sites are also close to beneficiary communities to reduce the walking time that could expose them to risks.

All distribution locations have community feedback desks and posters with the toll-free call line inscribed. The Community Feedback Mechanism (CFM) received 2,693 complaints/feedback in January and February 2022, ranging from requests for information on rations and distribution dates (60 percent), feedback on challenges faced and appreciating WFP for its assistance. Beneficiaries calling the toll-free number also have the option to speak to a member of the call team.

In the face of access and other challenges, WFP collaborated with implementing partners and transporters to seek alternative routes to reach vulnerable populations, especially in the Northwest and Southwest. WFP reviewed access protocol in the Northwest and Southwest following the seizure of commodities by NSAGs, including measures such as cut-off time for truck movements (before dark) and systematic access negotiations before any movements of

commodities and distributions.

In 2022, WFP Chaired the Humanitarian Country Team's (HCT) Accountability to Affected Persons task force and co-chaired the PSEA Task forces at the country level. WFP actively ensured that the Inter-Agency Standing Committee's (IASC) protection policy was reflected in both task forces' annual action plans. Finally, WFP hired a PSEA coordinator who sits in the Resident Coordinator's office.

## **Environment**

## Targeted communities benefit from WFP programmes in a manner that does not harm the environment

Climate change effects contribute to the severity of the food insecurity situation in Cameroon.

The Far North Region is considered the poorest in the country, with 74.3 percent of its population living below the poverty line<sup>[1]</sup>. Yet the region suffers the most from environmental degradation and climate-related conflicts, and as such, is part of the 2018-2020 United Nations Support Plan for the Sahel. Rainfall in this region has become more erratic over the years; average temperatures have increased, affecting the inhabitants' food security. Indeed, according to the Cadre Harmonisé (October 2022), 16.7 percent of the population is severely food insecure. Prolonged drought reduces agricultural production, which is heavily dependent on rainfall.

On the other hand, the short period of rainfall is characterised by floods that destroy entire villages and thousands of hectares of farmland and kill thousands of livestock. Smallholder farmers produce 80 percent of the food consumed in Cameroon, yet they need to be equipped to deal with these challenges. The consequences are seen in the growing number of people facing severe food insecurity, from ten percent in 2020 to 13 percent in 2022.

WFP Cameroon promotes climate-adaptive interventions in its resilience activities. WFP and partners work with communities to create integrated farms and water systems. Stone cords are constructed around community gardens to reduce soil water flow and erosion. Water points are built close to the farms, separate for watering the gardens/livestock consumption and household use. Dykes are constructed where there is a stream to supply the farms for off-season agriculture.

[1] World Bank databankfiles

## **Data Notes**

### **Overview**

[1] UNHCR

[2] UNHCR Cameroon - Statistics - January 2022

[3] Country Strategic Plan 2022-2026 is the framework under which WFP implements activities in Cameroon, developed consultatively with all stakeholders and aligned to the National Development Plan (NDS 30) and the United Nations Sustainable Development Cooperation Framework (UNSDCF) 2022-2026.

[4] (French) Projet d'Urgence de Lutte Contre la Crise Alimentaire

### **Partnerships**

European Commission, Finland, France, Germany, Japan, Netherlands, Norway, private donors, Republic of Korea, Russian Federation, Switzerland, United Nations Central Emergency Response Fund, United Kingdom, and USA

### **CSP Financial Overview**

[1] United States Agency for International Development/ Bureau of Humanitarian Assistance

[2] Unified Budget Results and Accountability Framework

### Strategic outcome 01

[1] Cameroon-2022-humanitarian-response-plan

### Strategic outcome 04

Activities were not implemented during these months, thus gender and age marker was not evaluated during this period

### **Strategic outcome 05**

Given that January and February 2022 were transition months for the CSP, the activities under this Strategic Outcome did not require data collection that could inform gender and age marker score.

### **Strategic outcome 06**

[1] MILDA (french): Mostiquaires Imprégnées de Longue Durée d'Action (LLMN in English)

### Protection and accountability to affected populations

[1] Humanitarian Needs Overview

## **Annex**

# Reporting on beneficiary information in WFP's annual country reports

To produce estimates of the total number of unique beneficiaries WFP has assisted yearly, the data from all activities and transfer modalities must be adjusted to eliminate overlaps and add new beneficiaries. Further background information is provided in the summary tables annex of the ACR.

The final estimated number of beneficiaries assisted in each country is validated by country offices and entered in COMET at the end of every year:

- the total number of beneficiaries, which is the sum of all direct beneficiaries reached under all country level activities, based on the adjusted totals that seek to eliminate overlap;
- the total number of beneficiaries receiving food transfers, cash-based transfers and commodity vouchers or capacity strengthening, the sum of all direct beneficiaries reached under the activities for each of these transfer modalities, based on the adjusted estimates that seek to eliminate overlap;
- the total number of beneficiaries assisted under each programme area, the sum of all direct beneficiaries reached under WFP's eight programme areas at the country level;
- the number of schoolchildren assisted under school-based programmes, the sum of all participants assisted under the school-based programmes, adjusted to exclude overlaps and activity supporters such as teachers and cooks.

Although WFP conducts quality assurance to provide beneficiary data which are as accurate as possible, numerous challenges remain regarding data collection, verification, entry and processing. Beneficiary numbers in ACRs should be considered "best estimates", subject to over- and under- estimation.

For the 2022 reporting period, disability data has been collected using a variety of approaches; head counts in single activities, disaggregation of data from post distribution monitoring reports (PDMs) and other data sources from UN agencies and National Census data. As standardized guidance was not available in WFP prior to 2020, these methods have varied according to the existing needs, capacity, and experience of various WFP activities and operational contexts. Moving forward, as part of the 2020 Disability Inclusion Road Map, WFP is building on continued efforts to mainstream and standardize disability data collection methodologies, aligning with international standards and best practices.

# **Figures and Indicators**

### WFP contribution to SDGs

| WFP Strategic Goal                                                                                                 |                  |         |      |         |      | WFP Contribution (by WFF                                                                                                                                             | or by gov | vernments | or partner | s with WFP ! | Support) |
|--------------------------------------------------------------------------------------------------------------------|------------------|---------|------|---------|------|----------------------------------------------------------------------------------------------------------------------------------------------------------------------|-----------|-----------|------------|--------------|----------|
| SDG Indicator                                                                                                      | National I       | Results |      |         |      | SDG-related indicator                                                                                                                                                | Direct    |           |            |              | Indirect |
|                                                                                                                    | Unit             | Female  | Male | Overall | Year |                                                                                                                                                                      | Unit      | Female    | Male       | Overall      |          |
| Prevalence of<br>undernourishment                                                                                  | %                | 9.9     | 12.2 | 11      | 2018 | Number of people<br>reached (by WFP, or by<br>governments or partners<br>with WFP support) in the<br>context of emergency<br>and protracted crisis<br>response       | Number    | 332,367   | 271,938    | 604,305      |          |
|                                                                                                                    |                  |         |      |         |      | Number of people<br>reached (by WFP, or by<br>governments or partners<br>with WFP support) to<br>improve their food<br>security                                      | Number    | 332,367   | 271,938    | 604,305      |          |
| Prevalence of<br>malnutrition<br>among children<br>under 5 years of<br>age, by type<br>(wasting and<br>overweight) | % overw<br>eight | 9.9     | 12.2 | 11      | 2018 | Number of people reached (by WFP, or by governments or partners with WFP support) with interventions to prevent and treat malnutrition (micronutrient programmes)    | Number    | 44,110    | 36,091     | 80,201       |          |
| Prevalence of malnutrition among children under 5 years of age, by type (wasting and overweight)                   | %<br>wasting     | 27      | 31   | 29      | 2018 | Number of people reached (by WFP, or by governments or partners with WFP support) with interventions to prevent and treat malnutrition (moderate acute malnutrition) | Number    | 47,737    | 39,058     | 86,795       |          |

## Beneficiaries by Sex and Age Group

| Beneficiary Category | Gender       | Planned | Actual  | % Actual vs. Planned |  |  |  |  |
|----------------------|--------------|---------|---------|----------------------|--|--|--|--|
| Total Beneficiaries  | male         | 406,336 | 276,408 | 68%                  |  |  |  |  |
|                      | female       | 436,228 | 319,195 | 73%                  |  |  |  |  |
|                      | total        | 842,564 | 595,603 | 71%                  |  |  |  |  |
| By Age Group         | By Age Group |         |         |                      |  |  |  |  |
| 0-23 months          | male         | 63,801  | 50,668  | 79%                  |  |  |  |  |
|                      | female       | 66,408  | 54,487  | 82%                  |  |  |  |  |
|                      | total        | 130,209 | 105,155 | 81%                  |  |  |  |  |

| Beneficiary Category | Gender | Planned | Actual  | % Actual vs. Planned |
|----------------------|--------|---------|---------|----------------------|
| 24-59 months         | male   | 64,940  | 32,520  | 50%                  |
|                      | female | 55,602  | 37,131  | 67%                  |
|                      | total  | 120,542 | 69,651  | 58%                  |
| 5-11 years           | male   | 103,044 | 73,194  | 71%                  |
|                      | female | 95,311  | 66,567  | 70%                  |
|                      | total  | 198,355 | 139,761 | 70%                  |
| 12-17 years          | male   | 73,958  | 43,897  | 59%                  |
|                      | female | 77,158  | 46,346  | 60%                  |
|                      | total  | 151,116 | 90,243  | 60%                  |
| 18-59 years          | male   | 86,967  | 63,534  | 73%                  |
|                      | female | 134,519 | 93,660  | 70%                  |
|                      | total  | 221,486 | 157,194 | 71%                  |
| 60+ years            | male   | 13,626  | 12,595  | 92%                  |
|                      | female | 7,230   | 21,004  | 291%                 |
|                      | total  | 20,856  | 33,599  | 161%                 |

## Beneficiaries by Residence Status

| Residence Status | Planned | Actual  | % Actual vs. Planned |
|------------------|---------|---------|----------------------|
| Resident         | 842,564 | 225,167 | 27%                  |
| Returnee         | 0       | 19,956  | -                    |
| Refugee          | 0       | 185,020 | -                    |
| IDP              | 0       | 165,460 | -                    |

## Beneficiaries by Programme Area

| Programme Area                    | Planned | Actual  | % Actual vs. Planned |
|-----------------------------------|---------|---------|----------------------|
| Asset Creation and Livelihood     | 0       | 8,780   | -                    |
| Malnutrition prevention programme | 113,818 | 88,143  | 77%                  |
| Malnutrition treatment programme  | 2,000   | 663     | 33%                  |
| School based programmes           | 89,746  | 32,573  | 36%                  |
| Unconditional Resource Transfers  | 637,000 | 478,564 | 75%                  |

## Annual Food Transfer (mt)

| Commodities                 | Planned Distribution (mt) | Actual Distribution (mt) | % Actual vs. Planned |
|-----------------------------|---------------------------|--------------------------|----------------------|
| Everyone has access to food |                           |                          |                      |
| Strategic Outcome 01        |                           |                          |                      |
| Beans                       | 0                         | 32                       | -                    |
| Corn Soya Blend             | 1,140                     | 13                       | 1%                   |
| High Energy Biscuits        | 11                        | 0                        | 0%                   |

| Commodities                      | Planned Distribution (mt) | Actual Distribution (mt) | % Actual vs. Planned |
|----------------------------------|---------------------------|--------------------------|----------------------|
| lodised Salt                     | 131                       | 44                       | 34%                  |
| Rice                             | 7,060                     | 4,049                    | 57%                  |
| Sorghum/Millet                   | 2,100                     | 336                      | 16%                  |
| Split Peas                       | 2,786                     | 1,831                    | 66%                  |
| Vegetable Oil                    | 916                       | 402                      | 44%                  |
| Strategic Outcome 02             |                           |                          |                      |
| Beans                            | 0                         | 0                        | 0%                   |
| Corn Soya Blend                  | 130                       | 0                        | 0%                   |
| High Energy Biscuits             | 23                        | 0                        | 0%                   |
| lodised Salt                     | 8                         | 11                       | 142%                 |
| Rice                             | 430                       | 243                      | 56%                  |
| Sorghum/Millet                   | 0                         | 0                        | 0%                   |
| Split Peas                       | 104                       | 67                       | 65%                  |
| Vegetable Oil                    | 45                        | 3                        | 7%                   |
| No one suffers from malnutrition |                           |                          |                      |
| Strategic Outcome 03             |                           |                          |                      |
| Corn Soya Blend                  | 768                       | 448                      | 58%                  |
| lodised Salt                     | 0                         | 0                        | 0%                   |
| Sorghum/Millet                   | 4                         | 0                        | 0%                   |
| Split Peas                       | 1                         | 0                        | 0%                   |
| Vegetable Oil                    | 3                         | 0                        | 0%                   |

## Annual Cash Based Transfer and Commodity Voucher (USD)

| Modality                            | Planned Distribution (CBT) | Actual Distribution (CBT) | % Actual vs. Planned |
|-------------------------------------|----------------------------|---------------------------|----------------------|
| Strategic result 01: Everyone has a | ccess to food              |                           |                      |
| Strategic Outcome 01                |                            |                           |                      |
| Cash                                | 2,257,356                  | 1,392,997                 | 62%                  |
| Value Voucher                       | 0                          | 760,979                   | -                    |
| Strategic Outcome 02                |                            |                           |                      |
| Value Voucher                       | 81,792                     | 65,880                    | 81%                  |

### Strategic Outcome and Output Results

Strategic Outcome 01: Populations affected by disasters including refugees, IDPs, returnees and host populations in Cameroon have safe access to adequate and nutritious food during and after crises.

|  |  | sul |  |
|--|--|-----|--|
|  |  |     |  |

Activity 01: Provide unconditional food assistance with accompanying social and behavioural change communication for vulnerable households affected by disaster.

| Detailed Indicator                                | Beneficiary Group          | Sub Activity                | Unit of measure                | Planned                              | Actual                               |
|---------------------------------------------------|----------------------------|-----------------------------|--------------------------------|--------------------------------------|--------------------------------------|
| A.1: Beneficiaries receiving cash-based transfers | All                        | General<br>Distribution     | Female<br>Male<br><b>Total</b> | 38,658<br>37,142<br><b>75,800</b>    | 73,582<br>50,319<br><b>123,901</b>   |
| A.1: Beneficiaries receiving cash-based transfers | Students (primary schools) | School feeding<br>(on-site) | Female<br>Male<br><b>Total</b> | 0<br>0<br><b>0</b>                   | 259<br>277<br><b>536</b>             |
| A.1: Beneficiaries receiving food transfers       | All                        | General<br>Distribution     | Female<br>Male<br><b>Total</b> | 286,212<br>274,988<br><b>561,200</b> | 187,796<br>166,867<br><b>354,663</b> |
| A.2: Food transfers                               |                            |                             | MT                             | 14,144                               | 6,706                                |
| A.3: Cash-based transfers                         |                            |                             | US\$                           | 2,257,356                            | 2,153,976                            |

#### **Output Results**

Activity 01: Provide unconditional food assistance with accompanying social and behavioural change communication for vulnerable households affected by disaster.

| vulnerable households affected by disaste                                         | er.                                                                              |                     |                |          |
|-----------------------------------------------------------------------------------|----------------------------------------------------------------------------------|---------------------|----------------|----------|
| Output indicator                                                                  | Detailed indicator                                                               | Unit of measure     | Planned        | Actual   |
| A: Women, men, girls, boys, communities at basic food and nutrition requirements. | risk and refugees and IDPs in crisis-affected are                                | eas receive food as | sistance to me | et their |
| General Distribution                                                              |                                                                                  |                     |                |          |
| A.5: Quantity of non-food items distributed                                       | A.5.17: Quantity of inputs for GFD activities (e.g. weighing scales) distributed | non-food item       | 2              | 1        |
| A.6: Number of institutional sites assisted                                       | A.6.11: Number of institutional sites assisted                                   | site                | 15             | 14       |
| A.6: Number of institutional sites assisted                                       | A.6.21: Number of refugee/IDP sites assisted                                     | site                | 15             | 14       |
| A.6: Number of institutional sites assisted                                       | A.6.27: Number of villages assisted                                              | village             | 15             | 14       |
| A.7: Number of retailers participating in cash-based transfer programmes          | A.7.1: Number of retailers participating in cash-based transfer programmes       | retailer            | 14             | 13       |
| A.8: Number of rations provided                                                   | A.8.1: Number of rations provided                                                | ration              | 1,115          | 1,111    |

#### **Outcome Results**

Activity 01: Provide unconditional food assistance with accompanying social and behavioural change communication for vulnerable households affected by disaster.

| vullerable flousefloids affected by disaster. |                  |                    |             |             |                         |             |           |            |
|-----------------------------------------------|------------------|--------------------|-------------|-------------|-------------------------|-------------|-----------|------------|
| Outcome Indicator                             | Sex              | Baseline           | End-CSP     | 2022        | 2022                    | 2021        | 2020      | source     |
|                                               |                  |                    | Target      | Target      | Follow-up               | Follow-up   | Follow-up |            |
| Target Group: Host Population - Location      | <b>n</b> : Camer | oon - <b>Mod</b> a | ality: Cash | - Subactivi | i <b>ty</b> : General D | istribution |           |            |
| Consumption-based Coping Strategy             | Female           | 16                 | <7          | <7          | 13                      | 13          |           | WFP        |
| Index (Percentage of households with          | Male             | 16                 | <7          | <7          | 14                      | 14          |           | programme  |
| reduced CSI)                                  | Overall          | 16                 | <7          | <7          | 13                      | 13          |           | monitoring |
|                                               |                  |                    |             |             |                         |             |           | WFP        |
|                                               |                  |                    |             |             |                         |             |           | programme  |
|                                               |                  |                    |             |             |                         |             |           | monitoring |
|                                               |                  |                    |             |             |                         |             |           | WFP        |
|                                               |                  |                    |             |             |                         |             |           | programme  |
|                                               |                  |                    |             |             |                         |             |           | monitoring |

| Male                                                                                                                                                                                                                                                                                                                                                                                                                                                                                                                                                                                                                                                                                                                                                                                                                                                                                                                                                                                                                                                                                                                                                                                                                                                                                                                                                                                                                                                                                                                                                                                                                                                                                                                                                                                                                                                                                                                                                                                                                                                                                                                           |                                       |         |      |            |            |      |      |      |            |
|--------------------------------------------------------------------------------------------------------------------------------------------------------------------------------------------------------------------------------------------------------------------------------------------------------------------------------------------------------------------------------------------------------------------------------------------------------------------------------------------------------------------------------------------------------------------------------------------------------------------------------------------------------------------------------------------------------------------------------------------------------------------------------------------------------------------------------------------------------------------------------------------------------------------------------------------------------------------------------------------------------------------------------------------------------------------------------------------------------------------------------------------------------------------------------------------------------------------------------------------------------------------------------------------------------------------------------------------------------------------------------------------------------------------------------------------------------------------------------------------------------------------------------------------------------------------------------------------------------------------------------------------------------------------------------------------------------------------------------------------------------------------------------------------------------------------------------------------------------------------------------------------------------------------------------------------------------------------------------------------------------------------------------------------------------------------------------------------------------------------------------|---------------------------------------|---------|------|------------|------------|------|------|------|------------|
| Overall                                                                                                                                                                                                                                                                                                                                                                                                                                                                                                                                                                                                                                                                                                                                                                                                                                                                                                                                                                                                                                                                                                                                                                                                                                                                                                                                                                                                                                                                                                                                                                                                                                                                                                                                                                                                                                                                                                                                                                                                                                                                                                                        | Dietary Diversity Score               | Female  | 5.38 | >7         | >7         | 4.65 | 4.65 |      | WFP        |
| Food Consumption Score: Percentage of Pemale   72.4   2.80   2.80   40.5   40.5   72.4   WFP programme monitoring with Acceptable Food   Male   71.9   2.80   2.80   42.6   42.6   71.9   programme monitoring with Acceptable Food   Male   71.9   2.80   2.80   41.4   41.4   72.1   monitoring with Acceptable Food   Male   79.5   2.80   2.80   41.4   41.4   72.1   monitoring with Acceptable Food   79.5   2.80   2.80   41.4   41.4   72.1   monitoring with Acceptable Food   79.5   79.5   79.5   79.5   79.5   79.5   79.5   79.5   79.5   79.5   79.5   79.5   79.5   79.5   79.5   79.5   79.5   79.5   79.5   79.5   79.5   79.5   79.5   79.5   79.5   79.5   79.5   79.5   79.5   79.5   79.5   79.5   79.5   79.5   79.5   79.5   79.5   79.5   79.5   79.5   79.5   79.5   79.5   79.5   79.5   79.5   79.5   79.5   79.5   79.5   79.5   79.5   79.5   79.5   79.5   79.5   79.5   79.5   79.5   79.5   79.5   79.5   79.5   79.5   79.5   79.5   79.5   79.5   79.5   79.5   79.5   79.5   79.5   79.5   79.5   79.5   79.5   79.5   79.5   79.5   79.5   79.5   79.5   79.5   79.5   79.5   79.5   79.5   79.5   79.5   79.5   79.5   79.5   79.5   79.5   79.5   79.5   79.5   79.5   79.5   79.5   79.5   79.5   79.5   79.5   79.5   79.5   79.5   79.5   79.5   79.5   79.5   79.5   79.5   79.5   79.5   79.5   79.5   79.5   79.5   79.5   79.5   79.5   79.5   79.5   79.5   79.5   79.5   79.5   79.5   79.5   79.5   79.5   79.5   79.5   79.5   79.5   79.5   79.5   79.5   79.5   79.5   79.5   79.5   79.5   79.5   79.5   79.5   79.5   79.5   79.5   79.5   79.5   79.5   79.5   79.5   79.5   79.5   79.5   79.5   79.5   79.5   79.5   79.5   79.5   79.5   79.5   79.5   79.5   79.5   79.5   79.5   79.5   79.5   79.5   79.5   79.5   79.5   79.5   79.5   79.5   79.5   79.5   79.5   79.5   79.5   79.5   79.5   79.5   79.5   79.5   79.5   79.5   79.5   79.5   79.5   79.5   79.5   79.5   79.5   79.5   79.5   79.5   79.5   79.5   79.5   79.5   79.5   79.5   79.5   79.5   79.5   79.5   79.5   79.5   79.5   79.5   79.5   79.5   79.5   79.5   79.5   79.5   79.5   79.5   |                                       |         |      |            |            |      |      |      |            |
| Food Consumption Score: Percentage of Female   72.4   ×80   ×80   ×80   ×40.5   ×40.5   72.4   ×80   ×80   ×80   ×40.5   ×40.6   ×70.9   programme monitoring with Acceptable Food   Male   71.9   ×80   ×80   ×40.6   ×40.6   ×70.9   programme monitoring with Acceptable Food   Verall   79.5   ×80   ×80   ×40.6   ×40.6   ×70.9   programme monitoring with Portional Programme monitoring with Borderline Food   Male   24.6   ×15   ×15   36.8   36.8   23.7   WFP programme monitoring with Borderline Food   Male   24.6   ×15   ×15   36.8   36.8   23.7   WFP programme monitoring with Borderline Food   Male   24.6   ×15   ×15   35.1   35.1   24.2   monitoring with Portional Programme monitoring with    |                                       | Overan  | 3.27 | ,          | ,          | 1.03 | 1.03 |      | _          |
| Female                                                                                                                                                                                                                                                                                                                                                                                                                                                                                                                                                                                                                                                                                                                                                                                                                                                                                                                                                                                                                                                                                                                                                                                                                                                                                                                                                                                                                                                                                                                                                                                                                                                                                                                                                                                                                                                                                                                                                                                                                                                                                                                         |                                       |         |      |            |            |      |      |      | programme  |
| Female   F   |                                       |         |      |            |            |      |      |      |            |
| Female                                                                                                                                                                                                                                                                                                                                                                                                                                                                                                                                                                                                                                                                                                                                                                                                                                                                                                                                                                                                                                                                                                                                                                                                                                                                                                                                                                                                                                                                                                                                                                                                                                                                                                                                                                                                                                                                                                                                                                                                                                                                                                                         |                                       |         |      |            |            |      |      |      |            |
| Property    |                                       |         |      |            |            |      |      |      |            |
| Novembrooks   Name   Consumption Score   Overall   71.9   280   280   42.6   42.6   71.9   Programme monitoring with programme monitoring with sorderline Food   Name   Consumption Score   Percentage of Female   23.7   415   415   32.6   32.6   32.6   24.6   Programme monitoring with Borderline Food   Name   Consumption Score   Overall   14.2   415   415   35.1   35.1   35.1   24.2   Minimum   Overall   14.2   415   415   35.1   35.1   24.2   Minimum   Overall   7.3   45   45   45   45   45   45   45   4                                                                                                                                                                                                                                                                                                                                                                                                                                                                                                                                                                                                                                                                                                                                                                                                                                                                                                                                                                                                                                                                                                                                                                                                                                                                                                                                                                                                                                                                                                                                                                                                   | Food Consumption Score: Percentage of | Female  | 72 4 | >80        | >80        | 40.5 | 40 5 | 72 4 | _          |
| Consumption Score                                                                                                                                                                                                                                                                                                                                                                                                                                                                                                                                                                                                                                                                                                                                                                                                                                                                                                                                                                                                                                                                                                                                                                                                                                                                                                                                                                                                                                                                                                                                                                                                                                                                                                                                                                                                                                                                                                                                                                                                                                                                                                              |                                       |         |      |            |            |      |      |      |            |
| Programme monitoring   Productions   Production   Programme monitoring   Production   Production   Programme monitoring   Production   Production   Programme monitoring   Programme monitoring   Production   Programme monitoring   Programme monitoring   Production   Programme monitoring   Production   Programme monitoring   Programme   | Consumption Score                     | Overall | 79.5 | ≥80        | ≥80        | 41.4 | 41.4 | 72.1 |            |
| Food Consumption Score   Percentage of Female   23.7   <15   <15   36.8   36.8   23.7   WFP                                                                                                                                                                                                                                                                                                                                                                                                                                                                                                                                                                                                                                                                                                                                                                                                                                                                                                                                                                                                                                                                                                                                                                                                                                                                                                                                                                                                                                                                                                                                                                                                                                                                                                                                                                                                                                                                                                                                                                                                                                    |                                       |         |      |            |            |      |      |      |            |
| Female                                                                                                                                                                                                                                                                                                                                                                                                                                                                                                                                                                                                                                                                                                                                                                                                                                                                                                                                                                                                                                                                                                                                                                                                                                                                                                                                                                                                                                                                                                                                                                                                                                                                                                                                                                                                                                                                                                                                                                                                                                                                                                                         |                                       |         |      |            |            |      |      |      |            |
| Female                                                                                                                                                                                                                                                                                                                                                                                                                                                                                                                                                                                                                                                                                                                                                                                                                                                                                                                                                                                                                                                                                                                                                                                                                                                                                                                                                                                                                                                                                                                                                                                                                                                                                                                                                                                                                                                                                                                                                                                                                                                                                                                         |                                       |         |      |            |            |      |      |      | _          |
| Food Consumption Score: Percentage of Female 23.7                                                                                                                                                                                                                                                                                                                                                                                                                                                                                                                                                                                                                                                                                                                                                                                                                                                                                                                                                                                                                                                                                                                                                                                                                                                                                                                                                                                                                                                                                                                                                                                                                                                                                                                                                                                                                                                                                                                                                                                                                                                                              |                                       |         |      |            |            |      |      |      |            |
| Nouseholds with Borderline Food   Consumption Score   Overall   14.2   <15   <15   <15   32.6   32.6   24.6   Programme monitoring   WFP   Programme monitoring   Programme monitoring   Pro   |                                       |         |      |            |            |      |      |      | monitoring |
| Consumption Score  Consumption Score  Consumption Score  Overall  14.2                                                                                                                                                                                                                                                                                                                                                                                                                                                                                                                                                                                                                                                                                                                                                                                                                                                                                                                                                                                                                                                                                                                                                                                                                                                                                                                                                                                                                                                                                                                                                                                                                                                                                                                                                                                                                                                                                                                                                                                                                                                         |                                       |         |      |            |            |      |      |      |            |
| Food Consumption Score: Percentage of Female   3.9   <5   <5   22.7   22.7   3.9   WFP                                                                                                                                                                                                                                                                                                                                                                                                                                                                                                                                                                                                                                                                                                                                                                                                                                                                                                                                                                                                                                                                                                                                                                                                                                                                                                                                                                                                                                                                                                                                                                                                                                                                                                                                                                                                                                                                                                                                                                                                                                         |                                       |         |      |            |            |      |      |      |            |
| Female   43.7   Cape   Consumption Score: Percentage of households with Poor Food   Permane   Assembly   Consumption Score   Percentage of households with Poor Food   Male   3.6   Cape   Cape   Assembly   Consumption Score   Percentage of households with Poor Food   Male   3.6   Cape      | Consumption Score                     | Overall | 14.2 | <15        | <15        | 35.1 | 35.1 | 24.2 | _          |
| Female   43.7   August   Aug   |                                       |         |      |            |            |      |      |      |            |
| Food Consumption Score: Percentage of Female 3.9 <5 <5 22.7 22.7 3.9 WFP households with Poor Food Male 3.6 <5 <5 32.6 24.8 3.6 programme monitoring WFP programme monitori |                                       |         |      |            |            |      |      |      |            |
| Food Consumption Score: Percentage of households with Poor Food Consumption Score  Male 3.6 3.6 3.5 3.6 3.6 3.6 3.7 3.7 3.7 3.7 3.7 3.7 3.7 3.7 3.7 3.7                                                                                                                                                                                                                                                                                                                                                                                                                                                                                                                                                                                                                                                                                                                                                                                                                                                                                                                                                                                                                                                                                                                                                                                                                                                                                                                                                                                                                                                                                                                                                                                                                                                                                                                                                                                                                                                                                                                                                                        |                                       |         |      |            |            |      |      |      |            |
| Food Consumption Score: Percentage of households with Poor Food Male 3.6 <5 <5 32.7 22.7 3.9 programme monitoring WFP with the programme monitoring WFP programme monitorin |                                       |         |      |            |            |      |      |      |            |
| households with Poor Food Consumption Score Overall 7.3 < 5 < 5 < 32.6                                                                                                                                                                                                                                                                                                                                                                                                                                                                                                                                                                                                                                                                                                                                                                                                                                                                                                                                                                                                                                                                                                                                                                                                                                                                                                                                                                                                                                                                                                                                                                                                                                                                                                                                                                                                                                                                                                                                                                                                                                                         | Food Consumption Scores Descentage of | Famala  | 2.0  | <b>-</b> F | <b>-</b> E | 22.7 | 22.7 | 2.0  |            |
| Consumption Score  Overall 7.3 < 5 < 5 23.5 23.5 1.3 monitoring WFP programme monitoring WFP w                                                                                                                                                                                                                                                                                                                                                                                                                                                                                                                                                                                                                                                                                                                                                                                                                                                                                                                                                                                                                                                                                                                                                                                                                                                                                                                                            |                                       |         |      |            |            |      |      |      |            |
| Food Expenditure Share  Female 43.7                                                                                                                                                                                                                                                                                                                                                                                                                                                                                                                                                                                                                                                                                                                                                                                                                                                                                                                                                                                                                                                                                                                                                                                                                                                                                                                                                                                                                                                                                                                                                                                                                                                                                                                                                                                                                                                                                                                                                                                                                                                                                            | Consumption Score                     |         |      |            |            |      |      |      | · -        |
| Food Expenditure Share  Female                                                                                                                                                                                                                                                                                                                                                                                                                                                                                                                                                                                                                                                                                                                                                                                                                                                                                                                                                                                                                                                                                                                                                                                                                                                                                                                                                                                                                                                                                                                                                                                                                                                                                                                                                                                                                                                                                                                                                                                                                                                                                                 |                                       |         |      |            |            |      |      |      | WFP        |
| Food Expenditure Share  Female Male Overall 40.3 40.3 40.0 40.0 17.9 17.9 17.2 37.2 WFP Male Overall 40.3 40.3 40.0 40.0 15.0 16.3 24.9 programme monitoring WFP with the standard of |                                       |         |      |            |            |      |      |      |            |
| Food Expenditure Share  Female 43.7 <40 <40 17.9 17.9 37.2 WFP Male 41.4 <40 <40 15 16.3 24.9 programme Overall 40.3 <40 17.2 17.2 17.2 30.3 monitoring WFP programme monitoring WFP                                                                                                                                                                                                                                                                                                                                                                                                                                                                                                                                                                                                                                                                                                                                                                                                                                                                                                                                                                                                                                                                                                                                                                                                                                                                 |                                       |         |      |            |            |      |      |      | _          |
| Food Expenditure Share  Female Male 41.4 < 40 < 40                                                                                                                                                                                                                                                                                                                                                                                                                                                                                                                                                                                                                                                                                                                                                                                                                                                                                                                                                                                                                                                                                                                                                                                                                                                                                                                                                                                                                                                                                                                                                                                                                                                                                                                                                                                                                                                                                                                                                                                                                                                                             |                                       |         |      |            |            |      |      |      |            |
| Male 41.4 <40 <40 15 16.3 24.9 programme Male Overall 40.3 <40 17.2 17.2 30.3 Monitoring WFP programme monitoring WFP                                                                                                                                                                                                                                                                                                                                                                                                                                                                                                                                                                                                                                                                                                                                                                                                                                                                                                                                                                                                                                                                                                                                                                                                                                                     |                                       |         |      |            |            |      |      |      | monitoring |
| Overall 40.3 <40 <40 17.2 17.2 30.3 monitoring WFP programme monitoring WFP survey Target Group: Host Population - Location: Cameroon - Modality: Food - Subactivity: General Distribution  Consumption-based Coping Strategy Index (Percentage of households with Male 12 <7 <7 11 11 9 WFP programme reduced CSI) Overall 13 <7 <7 14 15 9 programme monitoring WFP                                                                                                                                                                                                                                                                                                                                                                                                                                                                                                                                                                                                                                                                                                                                                                                                                                                                                                                                                                                                                                                                                                                                                                                                                                                                                                                                                                                                                                              | Food Expenditure Share                | Female  | 43.7 | <40        | <40        |      |      | 37.2 | WFP        |
| WFP programme monitoring Minimum Dietary Diversity – Women Overall 47.8 >50 >50 28.4 28.4 WFP survey Target Group: Host Population - Location: Cameroon - Modality: Food - Subactivity: General Distribution  Consumption-based Coping Strategy Female 16 <7 <7 11 11 9 WFP Index (Percentage of households with Male 12 <7 <7 14 15 9 programme reduced CSI) Overall 13 <7 <7 13 13 9 monitoring WFP                                                                                                                                                                                                                                                                                                                                                                                                                                                                                                                                                                                                                                                                                                                                                                                                                                                                                                                                                                                                                                                                                                                                                                                                                                                                                                                                                                                                                                                                                                                                                                                                                      |                                       |         |      |            |            |      |      |      |            |
| programme monitoring WFP programme monitoring WFP programme monitoring WFP programme monitoring WFP programme monitoring Minimum Dietary Diversity – Women Overall 47.8 >50 >50 28.4 28.4 WFP survey Target Group: Host Population - Location: Cameroon - Modality: Food - Subactivity: General Distribution  Consumption-based Coping Strategy Index (Percentage of households with reduced CSI)  Female 16 <7 <7 11 11 9 WFP programme monitoring WFP Male 12 <7 <7 14 15 9 programme monitoring WFP                                                                                                                                                                                                                                                                                                                                                                                                                                                                                                                                                                                                                                                                                                                                                                                                                                                                                                                                                                                                                                                                                                                                                                                                                                                                                                                                                                                                                                                                                                                                                                                                                         |                                       | Overall | 40.3 | <40        | <40        | 17.2 | 17.2 | 30.3 |            |
| Minimum Dietary Diversity – Women Overall 47.8 >50 >50 28.4 28.4 WFP survey  Target Group: Host Population - Location: Cameroon - Modality: Food - Subactivity: General Distribution  Consumption-based Coping Strategy Index (Percentage of households with reduced CSI)  Female 16 <7 <7 11 11 9 WFP survey  Male 12 <7 <7 14 15 9 programme programme reduced CSI)  WFP Survey  WFP                                                                                                                                                                                                                                                                                                                                                                                                                                                                                                                                                                                                                                                                                                                                                                                                                                                                                                                                                                                                                                                                                                                                                                                                                                                                                                                                                                                                                                                                                                                                                                                                                                                                                                     |                                       |         |      |            |            |      |      |      |            |
| Minimum Dietary Diversity – Women Overall 47.8 >50 >50 28.4 28.4 WFP survey  Target Group: Host Population - Location: Cameroon - Modality: Food - Subactivity: General Distribution  Consumption-based Coping Strategy Index (Percentage of households with reduced CSI)  Minimum Dietary Diversity – Women Overall 47.8 >50 >50 28.4 28.4 WFP survey  WFP survey  Target Group: Host Population - Location: Cameroon - Modality: Food - Subactivity: General Distribution  WFP survey  1 1 1 1 9 WFP programme of households with Male 12 <7 <7 14 15 9 programme of households with Poverall 13 <7 <7 13 13 13 9 monitoring WFP                                                                                                                                                                                                                                                                                                                                                                                                                                                                                                                                                                                                                                                                                                                                                                                                                                                                                                                                                                                                                                                                                                                                                                                                                                                                                                                                                                                                                                                                                             |                                       |         |      |            |            |      |      |      |            |
| Minimum Dietary Diversity – Women Overall 47.8 >50 >50 28.4 28.4 WFP survey  Target Group: Host Population - Location: Cameroon - Modality: Food - Subactivity: General Distribution  Consumption-based Coping Strategy Index (Percentage of households with reduced CSI)  WFP survey  47.8 >50 >50 28.4 28.4 WFP survey  Target Group: Host Population - Location: Cameroon - Modality: Food - Subactivity: General Distribution  WFP survey  47  11  11  9 WFP programme  48  7  7  14  15  9 programme  49  80  80  80  80  80  80  80  80  80  8                                                                                                                                                                                                                                                                                                                                                                                                                                                                                                                                                                                                                                                                                                                                                                                                                                                                                                                                                                                                                                                                                                                                                                                                                                                                                                                                                                                                                                                                                                                                                                           |                                       |         |      |            |            |      |      |      |            |
| Minimum Dietary Diversity – Women Overall 47.8 >50 >50 28.4 28.4 WFP survey  Target Group: Host Population - Location: Cameroon - Modality: Food - Subactivity: General Distribution  Consumption-based Coping Strategy Index (Percentage of households with reduced CSI)  Male 12 <7 <7 11 11 9 WFP programme reduced CSI)  Overall 13 <7 <7 13 13 9 monitoring WFP                                                                                                                                                                                                                                                                                                                                                                                                                                                                                                                                                                                                                                                                                                                                                                                                                                                                                                                                                                                                                                                                                                                                                                                                                                                                                                                                                                                                                                                                                                                                                                                                                                                                                                                                                           |                                       |         |      |            |            |      |      |      |            |
| Target Group: Host Population - Location: Cameroon - Modality: Food - Subactivity: General Distribution  Consumption-based Coping Strategy Index (Percentage of households with reduced CSI)  Female 16 <7 <7 11 11 9 WFP Food - Subactivity: General Distribution  WFP  WFP  WFP  WFP  WFP  WFP                                                                                                                                                                                                                                                                                                                                                                                                                                                                                                                                                                                                                                                                                                                                                                                                                                                                                                                                                                                                                                                                                                                                                                                                                                                                                                                                                                                                                                                                                                                                                                                                                                                                                                                                                                                                                               | Minimum Dietary Diversity – Women     | Overall | 47.8 | >50        | >50        | 28.4 | 28.4 |      |            |
| Consumption-based Coping Strategy Female 16 <7 <7 11 11 9 WFP Index (Percentage of households with reduced CSI) Overall 13 <7 <7 14 15 9 programme WFP WFP                                                                                                                                                                                                                                                                                                                                                                                                                                                                                                                                                                                                                                                                                                                                                                                                                                                                                                                                                                                                                                                                                                                                                                                                                                                                                                                                                                                                                                                                                                                                                                                                                                                                                                                                                                                                                                                                                                                                                                     | -                                     |         |      |            |            |      |      |      | sarvey     |
| Index (Percentage of households with reduced CSI)  Male  12  47  47  47  14  15  9 programme  7  7  13  13  9 monitoring  WFP                                                                                                                                                                                                                                                                                                                                                                                                                                                                                                                                                                                                                                                                                                                                                                                                                                                                                                                                                                                                                                                                                                                                                                                                                                                                                                                                                                                                                                                                                                                                                                                                                                                                                                                                                                                                                                                                                                                                                                                                  |                                       |         |      | -          |            | -    |      | ۵    | \//ED      |
| reduced CSI) Overall 13 <7 <7 13 13 9 monitoring WFP                                                                                                                                                                                                                                                                                                                                                                                                                                                                                                                                                                                                                                                                                                                                                                                                                                                                                                                                                                                                                                                                                                                                                                                                                                                                                                                                                                                                                                                                                                                                                                                                                                                                                                                                                                                                                                                                                                                                                                                                                                                                           | Index (Percentage of households with  |         |      |            |            |      |      |      |            |
|                                                                                                                                                                                                                                                                                                                                                                                                                                                                                                                                                                                                                                                                                                                                                                                                                                                                                                                                                                                                                                                                                                                                                                                                                                                                                                                                                                                                                                                                                                                                                                                                                                                                                                                                                                                                                                                                                                                                                                                                                                                                                                                                | reduced CSI)                          |         |      |            |            |      |      |      |            |
|                                                                                                                                                                                                                                                                                                                                                                                                                                                                                                                                                                                                                                                                                                                                                                                                                                                                                                                                                                                                                                                                                                                                                                                                                                                                                                                                                                                                                                                                                                                                                                                                                                                                                                                                                                                                                                                                                                                                                                                                                                                                                                                                |                                       |         |      |            |            |      |      |      |            |
|                                                                                                                                                                                                                                                                                                                                                                                                                                                                                                                                                                                                                                                                                                                                                                                                                                                                                                                                                                                                                                                                                                                                                                                                                                                                                                                                                                                                                                                                                                                                                                                                                                                                                                                                                                                                                                                                                                                                                                                                                                                                                                                                |                                       |         |      |            |            |      |      |      | programme  |
| monitoring WFP                                                                                                                                                                                                                                                                                                                                                                                                                                                                                                                                                                                                                                                                                                                                                                                                                                                                                                                                                                                                                                                                                                                                                                                                                                                                                                                                                                                                                                                                                                                                                                                                                                                                                                                                                                                                                                                                                                                                                                                                                                                                                                                 |                                       |         |      |            |            |      |      |      | _          |
| programme                                                                                                                                                                                                                                                                                                                                                                                                                                                                                                                                                                                                                                                                                                                                                                                                                                                                                                                                                                                                                                                                                                                                                                                                                                                                                                                                                                                                                                                                                                                                                                                                                                                                                                                                                                                                                                                                                                                                                                                                                                                                                                                      |                                       |         |      |            |            |      |      |      |            |
| monitoring                                                                                                                                                                                                                                                                                                                                                                                                                                                                                                                                                                                                                                                                                                                                                                                                                                                                                                                                                                                                                                                                                                                                                                                                                                                                                                                                                                                                                                                                                                                                                                                                                                                                                                                                                                                                                                                                                                                                                                                                                                                                                                                     |                                       |         |      |            |            |      |      |      | monitoring |

| Dietary Diversity Score                                                | Female<br>Male  | 4.55<br>4.56 | >7<br>>7   | >7<br>>7   | 4.92<br>4.8  | 4.92<br>4.8  | 5.11<br>5.13 | WFP programme        |
|------------------------------------------------------------------------|-----------------|--------------|------------|------------|--------------|--------------|--------------|----------------------|
|                                                                        | Overall         | 4.50         | >7         | >7         | 4.85         | 4.85         | 5.12         | monitoring           |
|                                                                        |                 |              |            |            |              |              |              | WFP programme        |
|                                                                        |                 |              |            |            |              |              |              | monitoring           |
|                                                                        |                 |              |            |            |              |              |              | WFP programme        |
|                                                                        |                 |              |            |            |              |              |              | monitoring           |
| Food Consumption Score: Percentage of                                  | Female          | 67.6         | ≥80        | ≥80        | 40.6         | 40.6         | 57.4         | WFP                  |
| households with Acceptable Food                                        | Male            | 60.4         | ≥80        | ≥80        | 41.4         | 41.4         | 69           | programme            |
| Consumption Score                                                      | Overall         | 63.2         | ≥80        | ≥80        | 41           | 41           | 64.3         | monitoring<br>WFP    |
|                                                                        |                 |              |            |            |              |              |              | programme            |
|                                                                        |                 |              |            |            |              |              |              | monitoring           |
|                                                                        |                 |              |            |            |              |              |              | WFP programme        |
|                                                                        |                 |              |            |            |              |              |              | monitoring           |
| Food Consumption Score: Percentage of                                  |                 | 23.4         | <15        | <15        | 46.9         | 46.9         | 37.5         | WFP                  |
| households with Borderline Food<br>Consumption Score                   | Male<br>Overall | 29.1<br>26.9 | <15<br><15 | <15<br><15 | 44.5<br>45.5 | 44.5<br>45.5 | 26.2<br>30.8 | programme monitoring |
| Consumption score                                                      | Overall         | 20.9         | 113        | 113        | 45.5         | 43.3         | 30.6         | WFP                  |
|                                                                        |                 |              |            |            |              |              |              | programme            |
|                                                                        |                 |              |            |            |              |              |              | monitoring<br>WFP    |
|                                                                        |                 |              |            |            |              |              |              | programme            |
|                                                                        |                 |              |            |            |              |              |              | monitoring           |
| Food Consumption Score: Percentage of                                  |                 | 9            | <5         | <5         | 12.5         | 12.5         | 5.1          | WFP                  |
| households with Poor Food<br>Consumption Score                         | Male<br>Overall | 10.4<br>9.9  | <5<br><5   | <5<br><5   | 14.1<br>13.5 | 14.1<br>13.5 | 4.8<br>4.9   | programme monitoring |
| eonsumption seore                                                      | Overan          | 5.5          |            |            | 13.3         | 13.3         |              | WFP                  |
|                                                                        |                 |              |            |            |              |              |              | programme            |
|                                                                        |                 |              |            |            |              |              |              | monitoring<br>WFP    |
|                                                                        |                 |              |            |            |              |              |              | programme            |
|                                                                        |                 |              |            |            |              |              |              | monitoring           |
| Food Expenditure Share                                                 | Female          | 40           | <40        | <40        | 29.4         | 29.4         | 26.6         | WFP                  |
|                                                                        | Male<br>Overall | 45<br>42.5   | <40<br><40 | <40<br><40 | 25.7<br>27.2 | 25.7<br>27.2 | 19.7<br>22.5 | programme monitoring |
|                                                                        |                 |              |            |            |              |              |              | WFP                  |
|                                                                        |                 |              |            |            |              |              |              | programme            |
|                                                                        |                 |              |            |            |              |              |              | monitoring<br>WFP    |
|                                                                        |                 |              |            |            |              |              |              | programme            |
|                                                                        |                 |              |            |            |              |              |              | monitoring           |
| Target Group: IDPs - Location: Cameroo                                 |                 |              |            |            |              |              |              |                      |
| Consumption-based Coping Strategy Index (Percentage of households with | Female<br>Male  | 21<br>22     | <7<br><7   | <7<br><7   | 14<br>16     | 14<br>16     | 8            | WFP                  |
| reduced CSI)                                                           | Overall         | 21           | <7<br><7   | <7         | 15           | 15           | 7<br>8       | programme monitoring |
| •                                                                      |                 |              |            |            |              |              |              | WFP                  |
|                                                                        |                 |              |            |            |              |              |              | programme            |
|                                                                        |                 |              |            |            |              |              |              | monitoring<br>WFP    |
|                                                                        |                 |              |            |            |              |              |              | programme            |
|                                                                        |                 |              |            |            |              |              |              | monitoring           |

| Dietary Diversity Score                                                                                                           | Female<br>Male            | 4.69<br>4.56         | >7<br>>7          | >7<br>>7          | 4.76<br>4.84         | 4.76<br>4.84         | 4.78        | WFP                                                                        |
|-----------------------------------------------------------------------------------------------------------------------------------|---------------------------|----------------------|-------------------|-------------------|----------------------|----------------------|-------------|----------------------------------------------------------------------------|
|                                                                                                                                   | Overall                   | 4.6                  | >7<br>>7          | >/<br>>7          | 4.84                 | 4.8                  | 4.81<br>4.8 | programme monitoring WFP programme monitoring WFP programme monitoring     |
| Food Consumption Score – Nutrition: Percentage of households that consumed Hem Iron rich food daily (in the last 7 days)          | Female<br>Male<br>Overall | 2.9<br>5.6<br>4.1    | ≥80<br>≥80<br>≥80 | ≥80<br>≥80<br>≥80 | 3.3<br>8<br>5.8      | 3.3<br>8<br>5.8      |             | WFP programme monitoring WFP programme monitoring WFP programme monitoring |
| Food Consumption Score – Nutrition:<br>Percentage of households that<br>consumed Vit A rich food daily (in the<br>last 7 days)    | Female<br>Male<br>Overall | 82.7<br>82.2<br>82.5 | ≥90<br>≥90<br>≥90 | ≥90<br>≥90<br>≥90 | 17.1<br>36.2<br>27.3 | 17.1<br>36.2<br>27.3 |             | WFP programme monitoring WFP programme monitoring WFP programme monitoring |
| Food Consumption Score – Nutrition:<br>Percentage of households that<br>consumed Protein rich food daily (in the<br>last 7 days)  | Female<br>Male<br>Overall | 25.9<br>35.5<br>30.1 | ≥85<br>≥85<br>≥85 | ≥85<br>≥85<br>≥85 | 30.9<br>36.2<br>33.7 | 30.9<br>36.2<br>33.7 |             | WFP programme monitoring WFP programme monitoring WFP programme monitoring |
| Food Consumption Score – Nutrition:<br>Percentage of households that never<br>consumed Hem Iron rich food (in the<br>last 7 days) | Female<br>Male<br>Overall | 72.7<br>60.7<br>67.5 | <1<br><1<br><1    | <1<br><1<br><1    | 34.2<br>29.9<br>31.9 | 34.2<br>29.9<br>31.9 |             | WFP programme monitoring WFP programme monitoring WFP programme monitoring |
| Food Consumption Score – Nutrition:<br>Percentage of households that never<br>consumed Protein rich food (in the last 7<br>days)  | Female<br>Male<br>Overall | 16.5<br>10.3<br>13.8 | <6<br><6<br><6    | <6<br><6<br><6    | 15.1<br>5.2<br>9.8   | 15.1<br>5.2<br>9.8   |             | WFP programme monitoring WFP programme monitoring WFP programme monitoring |

| Food Consumption Score – Nutrition:                                         | Female          | 1.4          | <1         | <1         | 16.4         | 16.4         |            | WFP                            |
|-----------------------------------------------------------------------------|-----------------|--------------|------------|------------|--------------|--------------|------------|--------------------------------|
| Percentage of households that never consumed Vit A rich food (in the last 7 | Male<br>Overall | 1.9<br>1.6   | <1<br><1   | <1<br><1   | 10.3<br>13.2 | 10.3<br>13.2 |            | programme<br>monitoring<br>WFP |
| days)                                                                       |                 |              |            |            |              |              |            | programme                      |
|                                                                             |                 |              |            |            |              |              |            | monitoring                     |
|                                                                             |                 |              |            |            |              |              |            | WFP programme                  |
|                                                                             |                 |              |            |            |              |              |            | monitoring                     |
| Food Consumption Score – Nutrition:                                         | Female          | 24.5         | >19        | >19        | 62.5         | 62.5         |            | WFP                            |
| Percentage of households that                                               | Male            | 33.6         | >19        | >19        | 62.1         | 62.1         |            | programme                      |
| sometimes consumed Hem Iron rich food (in the last 7 days)                  | Overall         | 28.5         | >19        | >19        | 62.3         | 62.3         |            | monitoring<br>WFP              |
|                                                                             |                 |              |            |            |              |              |            | programme                      |
|                                                                             |                 |              |            |            |              |              |            | monitoring<br>WFP              |
|                                                                             |                 |              |            |            |              |              |            | programme                      |
|                                                                             |                 |              |            |            |              |              |            | monitoring                     |
| Food Consumption Score – Nutrition:                                         | Female<br>Male  | 57.6<br>54.2 | >14        | >14        | 53.9         | 53.9<br>58.6 |            | WFP                            |
| Percentage of households that sometimes consumed Protein rich food          | Overall         | 54.2         | >14<br>>14 | >14<br>>14 | 58.6<br>56.4 | 56.4         |            | programme<br>monitoring        |
| (in the last 7 days)                                                        |                 |              |            |            |              |              |            | WFP                            |
|                                                                             |                 |              |            |            |              |              |            | programme<br>monitoring        |
|                                                                             |                 |              |            |            |              |              |            | WFP                            |
|                                                                             |                 |              |            |            |              |              |            | programme                      |
| 5 16 ii 6 Niiii                                                             | - 1             | 45.0         | . 0        | . 0        | 66.4         | 66.4         |            | monitoring                     |
| Food Consumption Score – Nutrition: Percentage of households that           | Female<br>Male  | 15.8<br>15.9 | >9<br>>9   | >9<br>>9   | 66.4<br>53.4 | 66.4<br>53.4 |            | WFP programme                  |
| sometimes consumed Vit A rich food (in                                      | Overall         | 15.9         | >9         | >9         | 59.5         | 59.5         |            | monitoring                     |
| the last 7 days)                                                            |                 |              |            |            |              |              |            | WFP programme                  |
|                                                                             |                 |              |            |            |              |              |            | monitoring                     |
|                                                                             |                 |              |            |            |              |              |            | WFP                            |
|                                                                             |                 |              |            |            |              |              |            | programme<br>monitoring        |
| Food Consumption Score: Percentage of                                       | Female          | 72.4         | ≥80        | ≥80        | 43.4         | 43.4         | 60.9       | WFP                            |
| households with Acceptable Food                                             | Male            | 78.2         | ≥80        | ≥80        | 60.9         | 60.9         | 72.6       |                                |
| Consumption Score                                                           | Overall         | 76           | ≥80        | ≥80        | 52.8         | 52.8         | 68.2       | monitoring<br>WFP              |
|                                                                             |                 |              |            |            |              |              |            | programme                      |
|                                                                             |                 |              |            |            |              |              |            | monitoring<br>WFP              |
|                                                                             |                 |              |            |            |              |              |            | programme                      |
|                                                                             |                 |              |            |            |              |              |            | monitoring                     |
| Food Consumption Score: Percentage of                                       |                 | 22.2         | <15        | <15        | 38.2         | 38.2         | 26.7       | WFP                            |
| households with Borderline Food Consumption Score                           | Male<br>Overall | 15.7<br>18.1 | <15<br><15 | <15<br><15 | 30.5<br>34   | 30.5<br>34   | 21<br>23.1 | programme<br>monitoring        |
|                                                                             | 2.2.3           |              | .3         | .3         | 3.           | 31           | 23.1       | WFP                            |
|                                                                             |                 |              |            |            |              |              |            | programme                      |
|                                                                             |                 |              |            |            |              |              |            | monitoring<br>WFP              |
|                                                                             |                 |              |            |            |              |              |            | programme                      |
|                                                                             |                 |              |            |            |              |              |            | monitoring                     |

| Food Consumption Score: Percentage of<br>households with Poor Food<br>Consumption Score                                           | Female<br>Male<br>Overall | 5.4<br>6.1<br>5.9       | <5<br><5<br><5    | <5<br><5<br><5    | 18.4<br>8.6<br>13.2  | 18.4<br>8.6<br>13.2  | 12.4<br>6.5<br>8.7   |                                                                            |
|-----------------------------------------------------------------------------------------------------------------------------------|---------------------------|-------------------------|-------------------|-------------------|----------------------|----------------------|----------------------|----------------------------------------------------------------------------|
| Food Expenditure Share                                                                                                            | Female<br>Male<br>Overall | 55<br>52.3<br>53.1      | <40<br><40<br><40 | <40<br><40<br><40 | 11.2<br>19.5<br>15.6 | 11.2<br>19.5<br>15.6 | 68.6<br>71.5<br>70.4 |                                                                            |
| Minimum Dietary Diversity – Women                                                                                                 | Overall                   | 38.2                    | >50               | >50               | 39.6                 | 39.6                 |                      | WFP survey                                                                 |
| Target Group: IDPs - Location: Cameroo                                                                                            |                           |                         |                   |                   |                      | 47                   | 4.4                  | MED                                                                        |
| Consumption-based Coping Strategy<br>Index (Percentage of households with<br>reduced CSI)                                         | Female<br>Male<br>Overall | 32.81<br>26.68<br>29.99 | <7<br><7<br><7    | <7<br><7<br><7    | 17<br>18<br>17       | 17<br>18<br>17       | 14<br>14<br>14       | programme                                                                  |
| Dietary Diversity Score                                                                                                           | Female<br>Male<br>Overall | 4.77<br>4.63<br>4.7     | >7<br>>7<br>>7    | >7<br>>7<br>>7    | 4.32<br>4.59<br>4.47 | 4.32<br>4.59<br>4.47 | 4.78<br>4.81<br>4.8  | WFP survey<br>WFP survey<br>WFP survey                                     |
| Food Consumption Score – Nutrition:<br>Percentage of households that<br>consumed Hem Iron rich food daily (in<br>the last 7 days) | Female<br>Male<br>Overall | 6.67<br>1.94<br>4.48    | ≥80<br>≥80<br>≥80 | ≥80<br>≥80<br>≥80 | 0.8<br>4<br>2        | 0.8<br>3.7<br>2.4    |                      | WFP programme monitoring WFP programme monitoring WFP programme monitoring |
| Food Consumption Score – Nutrition: Percentage of households that consumed Vit A rich food daily (in the last 7 days)             | Female<br>Male<br>Overall | 80.83<br>64.08<br>73.09 | ≥85<br>≥85<br>≥85 | ≥85<br>≥85<br>≥85 | 40<br>36<br>37       | 39.5<br>36.4<br>37.2 | 33.8<br>33.6<br>33.6 | WFP programme monitoring WFP programme monitoring WFP programme monitoring |
| Food Consumption Score – Nutrition:<br>Percentage of households that<br>consumed Protein rich food daily (in the<br>last 7 days)  | Female<br>Male<br>Overall | 22.5<br>20.39<br>21.52  | ≥90<br>≥90<br>≥90 | ≥90<br>≥90<br>≥90 | 16<br>29<br>22       | 16.3<br>26.8<br>22.2 | 35.9<br>43.7<br>41.1 | WFP programme monitoring WFP programme monitoring WFP programme monitoring |

| Food Consumption Score – Nutrition:<br>Percentage of households that never | Female<br>Male | 60.83<br>66.02 | <5<br><5   | <5<br><5   | 54<br>44 | 58.1<br>43.9 | 34.6<br>32.9 | WFP programme                  |
|----------------------------------------------------------------------------|----------------|----------------|------------|------------|----------|--------------|--------------|--------------------------------|
| consumed Hem Iron rich food (in the last 7 days)                           | Overall        | 63.29          | <5         | <5         | 50       | 50.2         | 33.5         | monitoring<br>WFP<br>programme |
|                                                                            |                |                |            |            |          |              |              | monitoring<br>WFP<br>programme |
|                                                                            |                |                |            |            |          |              |              | monitoring                     |
| Food Consumption Score – Nutrition:<br>Percentage of households that never | Female<br>Male | 1.67<br>0.97   | <1<br><1   | <1<br><1   | 16<br>8  | 16.3<br>7.9  | 5.9<br>8.2   | WFP programme                  |
| consumed Protein rich food (in the last 7 days)                            | Overall        | 1.35           | <1         | <1         | 11       | 11.6         | 7.4          | monitoring<br>WFP<br>programme |
|                                                                            |                |                |            |            |          |              |              | monitoring<br>WFP<br>programme |
|                                                                            |                |                |            |            |          |              |              | monitoring                     |
| Food Consumption Score – Nutrition: Percentage of households that never    | Female<br>Male | 2.5<br>4.85    | <1<br><1   | <1<br><1   | 9        | 8.5<br>11    | 8.4<br>9.1   | WFP programme                  |
| consumed Vit A rich food (in the last 7 days)                              | Overall        | 3.59           | <1         | <1         | 10       | 9.9          | 8.8          | monitoring<br>WFP              |
|                                                                            |                |                |            |            |          |              |              | programme<br>monitoring<br>WFP |
|                                                                            |                |                |            |            |          |              |              | programme<br>monitoring        |
| Food Consumption Score – Nutrition: Percentage of households that          | Female<br>Male | 32.5<br>32.04  | >15<br>>15 | >15<br>>15 | 41<br>52 | 41.1<br>52.4 | 55.2<br>52.7 | WFP programme                  |
| sometimes consumed Hem Iron rich food (in the last 7 days)                 | Overall        | 32.29          | >15        | >15        | 47       | 47.4         | 53.6         | monitoring<br>WFP<br>programme |
|                                                                            |                |                |            |            |          |              |              | monitoring<br>WFP              |
|                                                                            |                |                |            |            |          |              |              | programme<br>monitoring        |
| Food Consumption Score – Nutrition:<br>Percentage of households that       | Female<br>Male | 75.83<br>78.64 | >9<br>>9   | >9<br>>9   | 67<br>66 | 67.4<br>66.2 | 58.2<br>48.1 | WFP programme                  |
| sometimes consumed Protein rich food (in the last 7 days)                  | Overall        | 77.13          | >9         | >9         | 66       | 66.2         | 51.5         | monitoring<br>WFP              |
|                                                                            |                |                |            |            |          |              |              | programme<br>monitoring<br>WFP |
|                                                                            |                |                |            |            |          |              |              | programme<br>monitoring        |
| Food Consumption Score – Nutrition:<br>Percentage of households that       | Female<br>Male | 16.67<br>31.07 | >14<br>>14 | >14<br>>14 | 52<br>54 | 51.9<br>53.7 | 57.9<br>57.4 | WFP programme                  |
| sometimes consumed Vit A rich food (in the last 7 days)                    | Overall        | 23.32          | >14        | >14        | 53       | 52.9         | 57.5         | monitoring<br>WFP              |
|                                                                            |                |                |            |            |          |              |              | programme<br>monitoring<br>WFP |
|                                                                            |                |                |            |            |          |              |              | programme<br>monitoring        |

| Food Consumption Score: Percentage of<br>households with Acceptable Food<br>Consumption Score | Female<br>Male<br>Overall | 68.33<br>61.17<br>65.02 | ≥80<br>≥80<br>≥80  | ≥80<br>≥80<br>≥80 | 32.6<br>53<br>44   | 32.6<br>53<br>44   | 58.1<br>63.8<br>61.8 | monitoring<br>WFP                                 |
|-----------------------------------------------------------------------------------------------|---------------------------|-------------------------|--------------------|-------------------|--------------------|--------------------|----------------------|---------------------------------------------------|
|                                                                                               |                           |                         |                    |                   |                    |                    |                      | programme<br>monitoring<br>WFP                    |
|                                                                                               |                           |                         |                    |                   |                    |                    |                      | programme<br>monitoring                           |
| Food Consumption Score: Percentage of<br>households with Borderline Food<br>Consumption Score | Female<br>Male<br>Overall | 31.67<br>37.86<br>34.53 | <15<br><15<br><15  | <15<br><15<br><15 | 55<br>40.3<br>46.8 | 55<br>40.3<br>46.8 | 34.2<br>29.9<br>31.3 | WFP programme monitoring WFP programme monitoring |
|                                                                                               |                           |                         |                    |                   |                    |                    |                      | WFP programme monitoring                          |
| Food Consumption Score: Percentage of                                                         | Female                    | 0                       | <0                 | <0                | 12.4               | 12.4               | 7.7                  | WFP                                               |
| households with Poor Food                                                                     | Male                      | 0.97                    | <0                 | <0                | 6.7                | 6.7                | 6.4                  | programme                                         |
| Consumption Score                                                                             | Overall                   | 0.45                    | <0                 | <0                | 9.2                | 9.2                | 6.8                  | monitoring<br>WFP                                 |
|                                                                                               |                           |                         |                    |                   |                    |                    |                      | programme<br>monitoring<br>WFP                    |
|                                                                                               |                           |                         |                    |                   |                    |                    |                      | programme<br>monitoring                           |
| Food Expenditure Share                                                                        | Female                    | 40                      | <40                | <40               | 34.9               | 34.9               | 25.9                 | WFP                                               |
|                                                                                               | Male<br>Overall           | 40<br>40                | <40<br><40         | <40<br><40        | 29.3<br>31.7       | 29.3<br>31.7       | 23.6<br>24.4         | programme<br>monitoring<br>WFP                    |
|                                                                                               |                           |                         |                    |                   |                    |                    |                      | programme<br>monitoring<br>WFP                    |
|                                                                                               |                           |                         |                    |                   |                    |                    |                      | programme<br>monitoring                           |
| Minimum Dietary Diversity – Women                                                             | Overall                   | 55.4                    | >60                | >60               | 39.9               | 39.9               |                      | WFP survey                                        |
| Target Group: IDPs - Location: Cameroo                                                        | on - <b>Moda</b>          | <b>lity</b> : Value \   | Voucher - <b>S</b> | Subactivity       | : General Dist     | tribution          |                      |                                                   |
| Consumption-based Coping Strategy                                                             | Female                    | 20                      | <7                 | <7                | 20                 | 20                 |                      | WFP                                               |
| Index (Percentage of households with reduced CSI)                                             | Male<br>Overall           | 17<br>18                | <7<br><7           | <7<br><7          | 16<br>17           | 16<br>17           |                      | programme<br>monitoring<br>WFP                    |
|                                                                                               |                           |                         |                    |                   |                    |                    |                      | programme<br>monitoring<br>WFP                    |
|                                                                                               |                           |                         |                    |                   |                    |                    |                      | programme<br>monitoring                           |
| Dietary Diversity Score                                                                       | Female                    | 5.15                    | >7                 | >7                | 4.05               | 4.05               |                      | WFP                                               |
|                                                                                               | Male<br>Overall           | 5.45<br>5.34            | >7<br>>7           | >7<br>>7          | 4.14<br>4.1        | 4.14<br>4.1        |                      | programme<br>monitoring<br>WFP                    |
|                                                                                               |                           |                         |                    |                   |                    |                    |                      | programme<br>monitoring<br>WFP                    |
|                                                                                               |                           |                         |                    |                   |                    |                    |                      | programme<br>monitoring                           |

| Food Consumption Score – Nutrition: Percentage of households that consumed Hem Iron rich food daily (in the last 7 days)          | Female<br>Male<br>Overall | 0 0 0          | 0 0 0                | WFP programme monitoring WFP programme monitoring WFP programme monitoring |
|-----------------------------------------------------------------------------------------------------------------------------------|---------------------------|----------------|----------------------|----------------------------------------------------------------------------|
| Food Consumption Score – Nutrition:<br>Percentage of households that<br>consumed Vit A rich food daily (in the<br>last 7 days)    | Female<br>Male<br>Overall | 58<br>60<br>59 | 58.2<br>59.5<br>59   | WFP programme monitoring WFP programme monitoring WFP programme monitoring |
| Food Consumption Score – Nutrition: Percentage of households that consumed Protein rich food daily (in the last 7 days)           | Female<br>Male<br>Overall | 25<br>50<br>32 | 24.5<br>50.3<br>32.4 | WFP programme monitoring WFP programme monitoring WFP programme monitoring |
| Food Consumption Score – Nutrition:<br>Percentage of households that never<br>consumed Hem Iron rich food (in the<br>last 7 days) | Female<br>Male<br>Overall | 76<br>63<br>68 | 75.5<br>63.1<br>67.5 | WFP programme monitoring WFP programme monitoring WFP programme monitoring |
| Food Consumption Score – Nutrition:<br>Percentage of households that never<br>consumed Protein rich food (in the last 7<br>days)  | Female<br>Male<br>Overall | 15<br>13<br>14 | 14.5<br>13.3<br>13.8 | WFP programme monitoring WFP programme monitoring WFP programme monitoring |
| Food Consumption Score – Nutrition:<br>Percentage of households that never<br>consumed Vit A rich food (in the last 7<br>days)    | Female<br>Male<br>Overall | 6<br>12<br>10  | 5.5<br>11.8<br>9.5   | WFP programme monitoring WFP programme monitoring WFP programme monitoring |

| Food Consumption Score – Nutrition:    | Female  |    |     |     | 25   | 24.5 | WFP                     |
|----------------------------------------|---------|----|-----|-----|------|------|-------------------------|
| Percentage of households that          | Male    |    |     |     | 37   | 36.9 | programme               |
| sometimes consumed Hem Iron rich       | Overall |    |     |     | 32   | 32.5 | monitoring              |
| food (in the last 7 days)              |         |    |     |     |      |      | WFP                     |
|                                        |         |    |     |     |      |      | programme               |
|                                        |         |    |     |     |      |      | monitoring<br>WFP       |
|                                        |         |    |     |     |      |      | programme               |
|                                        |         |    |     |     |      |      | monitoring              |
| Food Consumption Score – Nutrition:    | Female  |    |     |     | 61   | 60.9 | WFP                     |
| Percentage of households that          | Male    |    |     |     | 36   | 36.4 | programme               |
| sometimes consumed Protein rich food   | Overall |    |     |     | 45   | 45.2 | monitoring              |
| (in the last 7 days)                   |         |    |     |     |      |      | WFP                     |
|                                        |         |    |     |     |      |      | programme               |
|                                        |         |    |     |     |      |      | monitoring<br>WFP       |
|                                        |         |    |     |     |      |      | programme               |
|                                        |         |    |     |     |      |      | monitoring              |
| Food Consumption Score – Nutrition:    | Female  |    |     |     | 36   | 36.4 | WFP                     |
| Percentage of households that          | Male    |    |     |     | 29   | 28.7 | programme               |
| sometimes consumed Vit A rich food (in | Overall |    |     |     | 32   | 31.5 | monitoring              |
| the last 7 days)                       |         |    |     |     |      |      | WFP                     |
|                                        |         |    |     |     |      |      | programme               |
|                                        |         |    |     |     |      |      | monitoring<br>WFP       |
|                                        |         |    |     |     |      |      | programme               |
|                                        |         |    |     |     |      |      | monitoring              |
| Food Consumption Score: Percentage of  | Female  | 67 | ≥80 | ≥80 | 46.4 | 46.4 | WFP                     |
| households with Acceptable Food        | Male    | 66 | ≥80 | ≥80 | 61   | 61   | programme               |
| Consumption Score                      | Overall | 67 | ≥80 | ≥80 | 55.7 | 55.7 | monitoring              |
|                                        |         |    |     |     |      |      | WFP                     |
|                                        |         |    |     |     |      |      | programme<br>monitoring |
|                                        |         |    |     |     |      |      | WFP                     |
|                                        |         |    |     |     |      |      | programme               |
|                                        |         |    |     |     |      |      | monitoring              |
| Food Consumption Score: Percentage of  |         | 25 | <15 | <15 | 49.1 | 49.1 | WFP                     |
| households with Borderline Food        | Male    | 26 | <15 | <15 | 31.8 | 31.8 | programme               |
| Consumption Score                      | Overall | 25 | <15 | <15 | 38   | 38   | monitoring<br>WFP       |
|                                        |         |    |     |     |      |      | programme               |
|                                        |         |    |     |     |      |      | monitoring              |
|                                        |         |    |     |     |      |      | WFP                     |
|                                        |         |    |     |     |      |      | programme               |
|                                        |         |    |     |     |      |      | monitoring              |
| Food Consumption Score: Percentage of  |         | 9  | <0  | <0  | 4.5  | 4.5  | WFP                     |
| households with Poor Food              | Male    | 5  | <0  | <0  | 7.2  | 7.2  | programme               |
| Consumption Score                      | Overall | 8  | <0  | <0  | 6.2  | 6.2  | monitoring<br>WFP       |
|                                        |         |    |     |     |      |      | programme               |
|                                        |         |    |     |     |      |      | monitoring              |
|                                        |         |    |     |     |      |      | WFP                     |
|                                        |         |    |     |     |      |      | programme               |
|                                        |         |    |     |     |      |      | monitoring              |

| Food Expenditure Share                                               | Female<br>Male<br>Overall | 44.4<br>45.2<br>44.9 | <40<br><40<br><40 | <40<br><40<br><40    | 90<br>85.1<br>86.9 | 90<br>85.1<br>86.9 |   | WFP programme monitoring     |
|----------------------------------------------------------------------|---------------------------|----------------------|-------------------|----------------------|--------------------|--------------------|---|------------------------------|
|                                                                      |                           |                      |                   |                      |                    |                    |   | WFP programme monitoring WFP |
|                                                                      |                           |                      |                   |                      |                    |                    |   | programme<br>monitoring      |
| Minimum Dietary Diversity – Women                                    | Overall                   | 34.7                 | >50               | >50                  | 20                 | 20                 |   | Joint survey                 |
| Target Group: Refugees - Location: Can                               | neroon - <b>N</b>         | <b>lodality</b> : Ca | ash - <b>Suba</b> | <b>ctivity</b> : Ger | neral Distribut    | tion               |   |                              |
| Consumption-based Coping Strategy                                    | Female                    | 8                    | <7                | <7                   | 10                 | 10                 | 8 | WFP                          |
| Index (Percentage of households with                                 | Male                      | 8                    | <7                | <7                   | 9                  | 9                  | 7 | programme                    |
| reduced CSI)                                                         | Overall                   | 8                    | <7                | <7                   | 9                  | 9                  | 8 | monitoring                   |
|                                                                      |                           |                      |                   |                      |                    |                    |   | WFP programme                |
|                                                                      |                           |                      |                   |                      |                    |                    |   | monitoring                   |
|                                                                      |                           |                      |                   |                      |                    |                    |   | WFP                          |
|                                                                      |                           |                      |                   |                      |                    |                    |   | programme                    |
|                                                                      |                           |                      | -                 | _                    |                    |                    |   | monitoring                   |
| Dietary Diversity Score                                              | Female<br>Male            | 5.21<br>5.13         | ≥6<br>≥6          | ≥6<br>≥6             | 4.93<br>4.89       | 4.93<br>4.89       |   | WFP programme                |
|                                                                      | Overall                   | 5.16                 | ≥6<br>≥6          | ≥6                   | 4.89               | 4.83               |   | monitoring                   |
|                                                                      |                           |                      |                   |                      |                    |                    |   | WFP                          |
|                                                                      |                           |                      |                   |                      |                    |                    |   | programme                    |
|                                                                      |                           |                      |                   |                      |                    |                    |   | monitoring<br>WFP            |
|                                                                      |                           |                      |                   |                      |                    |                    |   | programme                    |
|                                                                      |                           |                      |                   |                      |                    |                    |   | monitoring                   |
| Food Consumption Score – Nutrition:                                  | Female                    | 4.8                  | ≥80               | ≥80                  |                    | 6.1                |   | WFP                          |
| Percentage of households that                                        | Male                      | 7.6                  | ≥80               | ≥80                  |                    | 3.9                |   | programme                    |
| consumed Hem Iron rich food daily (in the last 7 days)               | Overall                   | 6.4                  | ≥80               | ≥80                  |                    | 4.9                |   | monitoring<br>WFP            |
| the last / days)                                                     |                           |                      |                   |                      |                    |                    |   | programme                    |
|                                                                      |                           |                      |                   |                      |                    |                    |   | monitoring                   |
|                                                                      |                           |                      |                   |                      |                    |                    |   | WFP                          |
|                                                                      |                           |                      |                   |                      |                    |                    |   | programme<br>monitoring      |
| Food Consumption Score – Nutrition:                                  | Female                    | 61.1                 | ≥80               | ≥80                  |                    | 46.9               |   | WFP                          |
| Percentage of households that                                        | Male                      | 66.1                 | ≥80               | ≥80                  |                    | 52.8               |   | programme                    |
| consumed Vit A rich food daily (in the                               | Overall                   | 63.9                 | ≥80               | ≥80                  |                    | 50.2               |   | monitoring                   |
| last 7 days)                                                         |                           |                      |                   |                      |                    |                    |   | WFP programme                |
|                                                                      |                           |                      |                   |                      |                    |                    |   | monitoring                   |
|                                                                      |                           |                      |                   |                      |                    |                    |   | WFP                          |
|                                                                      |                           |                      |                   |                      |                    |                    |   | programme                    |
|                                                                      |                           |                      |                   |                      |                    |                    |   | monitoring                   |
| Food Consumption Score – Nutrition:<br>Percentage of households that | Female<br>Male            | 55<br>56.8           | ≥80<br>≥80        | ≥80<br>≥80           |                    | 54.4<br>56.1       |   | WFP programme                |
| consumed Protein rich food daily (in the                             |                           | 56                   | ≥80               | ≥80                  |                    | 55.4               |   | monitoring                   |
| last 7 days)                                                         |                           |                      |                   |                      |                    |                    |   | WFP                          |
|                                                                      |                           |                      |                   |                      |                    |                    |   | programme                    |
|                                                                      |                           |                      |                   |                      |                    |                    |   | monitoring<br>WFP            |
|                                                                      |                           |                      |                   |                      |                    |                    |   | programme                    |
|                                                                      |                           |                      |                   |                      |                    |                    |   | monitoring                   |
|                                                                      |                           |                      |                   |                      |                    |                    |   |                              |

| Food Consumption Score – Nutrition:<br>Percentage of households that never                                   | Female<br>Male            | 31.8<br>23.7         | <5<br><5          | <5<br><5          | 37.4<br>33.9       | WFP programme                  |
|--------------------------------------------------------------------------------------------------------------|---------------------------|----------------------|-------------------|-------------------|--------------------|--------------------------------|
| consumed Hem Iron rich food (in the last 7 days)                                                             | Overall                   | 27.3                 | <5                | <5                | 35.5               | monitoring WFP programme       |
|                                                                                                              |                           |                      |                   |                   |                    | monitoring<br>WFP<br>programme |
| Food Consumption Score – Nutrition:                                                                          | Female                    | 4.8                  | <2                | <2                | 4.1                | monitoring<br>WFP              |
| Percentage of households that never consumed Protein rich food (in the last 7 days)                          | Male<br>Overall           | 6.2<br>5.6           | <2<br><2          | <2<br><2          | 3.3<br>3.7         | programme<br>monitoring<br>WFP |
|                                                                                                              |                           |                      |                   |                   |                    | programme<br>monitoring<br>WFP |
|                                                                                                              |                           |                      |                   |                   |                    | programme monitoring           |
| Food Consumption Score – Nutrition:<br>Percentage of households that never                                   | Female<br>Male            | 8<br>1               | <5<br><5          | <5<br><5          | 12.2<br>11.1       | WFP programme                  |
| consumed Vit A rich food (in the last 7 days)                                                                | Overall                   | 9                    | <5                | <5<br><5          | 11.6               | monitoring<br>WFP              |
|                                                                                                              |                           |                      |                   |                   |                    | programme<br>monitoring<br>WFP |
|                                                                                                              |                           |                      |                   |                   |                    | programme monitoring           |
| Food Consumption Score – Nutrition:<br>Percentage of households that                                         | Female<br>Male            | 63.4<br>68.7         | ≤15<br>≤15        | ≤15<br>≤15        | 56.5<br>62.2       | WFP                            |
| sometimes consumed Hem Iron rich food (in the last 7 days)                                                   | Overall                   | 66.4                 | ≤15               | ≤15               | 59.6               | programme<br>monitoring<br>WFP |
|                                                                                                              |                           |                      |                   |                   |                    | programme<br>monitoring<br>WFP |
|                                                                                                              |                           |                      |                   |                   |                    | programme monitoring           |
| Food Consumption Score – Nutrition:<br>Percentage of households that<br>sometimes consumed Protein rich food | Female<br>Male<br>Overall | 40.2<br>37.1<br>38.4 | ≤18<br>≤18<br>≤18 | ≤18<br>≤18<br>≤18 | 41.5<br>40.6<br>41 | WFP programme monitoring       |
| (in the last 7 days)                                                                                         |                           |                      |                   |                   |                    | WFP<br>programme               |
|                                                                                                              |                           |                      |                   |                   |                    | monitoring<br>WFP<br>programme |
| Food Concumption Scare Nutrition                                                                             | Female                    | 38.9                 | ≤15               | ≤15               | 40.8               | monitoring                     |
| Food Consumption Score – Nutrition: Percentage of households that sometimes consumed Vit A rich food (in     | Male<br>Overall           | 32.9<br>35.2         | ≤15<br>≤15<br>≤15 | ≤15<br>≤15<br>≤15 | 36.1<br>38.2       | programme<br>monitoring        |
| the last 7 days)                                                                                             |                           |                      |                   |                   |                    | WFP<br>programme<br>monitoring |
|                                                                                                              |                           |                      |                   |                   |                    | WFP programme                  |
|                                                                                                              |                           |                      |                   |                   |                    | monitoring                     |

| Food Consumption Score: Percentage of<br>households with Acceptable Food<br>Consumption Score | Female<br>Male<br>Overall | 74.3<br>65.1<br>68.8  | ≥80<br>≥80<br>≥80 | ≥80<br>≥80<br>≥80   | 71.4<br>68.3<br>69.7 | 71.4<br>68.3<br>69.7 | 79.5<br>80.8<br>80.3 | monitoring<br>WFP                                         |
|-----------------------------------------------------------------------------------------------|---------------------------|-----------------------|-------------------|---------------------|----------------------|----------------------|----------------------|-----------------------------------------------------------|
|                                                                                               |                           |                       |                   |                     |                      |                      |                      | programme<br>monitoring<br>WFP<br>programme<br>monitoring |
| Food Consumption Score: Percentage of<br>households with Borderline Food<br>Consumption Score | Female<br>Male<br>Overall | 19.2<br>26.7<br>23.7  | <15<br><15<br><15 | <15<br><15<br><15   | 23.8<br>26.7<br>25.4 | 23.8<br>26.7<br>25.4 | 19.2<br>17.5<br>18.2 | WFP programme monitoring WFP programme                    |
|                                                                                               |                           |                       |                   |                     |                      |                      |                      | monitoring<br>WFP<br>programme<br>monitoring              |
| Food Consumption Score: Percentage of                                                         |                           | 6.5                   | <5                | <5                  | 4.8                  | 4.8                  | 1.3                  | WFP                                                       |
| households with Poor Food                                                                     | Male                      | 8.2                   | <5                | <5                  | 5                    | 5                    | 1.7                  | programme                                                 |
| Consumption Score                                                                             | Overall                   | 7.5                   | <5                | <5                  | 4.9                  | 4.9                  | 1.5                  | monitoring<br>WFP                                         |
|                                                                                               |                           |                       |                   |                     |                      |                      |                      | programme<br>monitoring<br>WFP                            |
|                                                                                               |                           |                       |                   |                     |                      |                      |                      | programme<br>monitoring                                   |
| Food Expenditure Share                                                                        | Female<br>Male            | 63.4<br>51.4          | <40<br><40        | <40<br><40          | 45.6<br>53.9         | 45.6<br>53.9         | 68.6<br>71.5         | WFP programme                                             |
|                                                                                               | Overall                   | 56.2                  | <40               | <40                 | 50.2                 | 50.2                 | 70.4                 | monitoring<br>WFP                                         |
|                                                                                               |                           |                       |                   |                     |                      |                      |                      | programme<br>monitoring<br>WFP                            |
|                                                                                               |                           |                       |                   |                     |                      |                      |                      | programme<br>monitoring                                   |
| Minimum Dietary Diversity – Women                                                             | Overall                   | 45.4                  | >50               | >50                 | 39.8                 | 39.8                 |                      | WFP survey                                                |
| Target Group: Refugees - Location: Cam                                                        | neroon - <b>N</b>         | <b>/lodality</b> : Fo | ood - <b>Suba</b> | <b>ctivity</b> : Ge | neral Distribu       | tion                 |                      |                                                           |
| Consumption-based Coping Strategy                                                             | Female                    | 14.28                 | <7                | <7                  | 10                   | 10                   | 16                   | WFP                                                       |
| Index (Percentage of households with reduced CSI)                                             | Male<br>Overall           | 14.05<br>14.23        | <7<br><7          | <7<br><7            | 12<br>11             | 12<br>11             | 16<br>16             | programme<br>monitoring<br>WFP                            |
|                                                                                               |                           |                       |                   |                     |                      |                      |                      | programme<br>monitoring<br>WFP                            |
|                                                                                               |                           |                       |                   |                     |                      |                      |                      | programme<br>monitoring                                   |
| Dietary Diversity Score                                                                       | Female                    | 4.43                  | ≥6                | ≥6                  | 4.41                 | 4.41                 | 4.76                 | WFP                                                       |
|                                                                                               | Male                      | 4.22                  | ≥6                | ≥6                  | 4.65                 | 4.65                 | 4.69                 | programme                                                 |
|                                                                                               | Overall                   | 4.35                  | ≥6                | ≥6                  | 4.52                 | 4.52                 | 4.72                 | monitoring<br>WFP<br>programme                            |
|                                                                                               |                           |                       |                   |                     |                      |                      |                      | monitoring<br>WFP                                         |
|                                                                                               |                           |                       |                   |                     |                      |                      |                      | programme<br>monitoring                                   |

| Food Consumption Score – Nutrition:<br>Percentage of households that                | Female<br>Male  | 1.55<br>2.29   | ≥80<br>≥80     | ≥80<br>≥80     | 2.2<br>1.1   |      | WFP programme                                                                               |
|-------------------------------------------------------------------------------------|-----------------|----------------|----------------|----------------|--------------|------|---------------------------------------------------------------------------------------------|
| consumed Hem Iron rich food daily (in<br>the last 7 days)                           | Overall         | 1.39           | ≥80            | ≥80            | 1.7          | 5.9  | monitoring WFP programme monitoring WFP programme monitoring                                |
| Food Consumption Score – Nutrition:                                                 | Female          | 48.26          | ≥90            | ≥90            | 56.5         | 63.4 |                                                                                             |
| Percentage of households that consumed Vit A rich food daily (in the last 7 days)   | Male<br>Overall | 45.14<br>47.47 | ≥90<br>≥90     | ≥90<br>≥90     | 58.3<br>57.3 |      | monitoring WFP programme monitoring WFP programme                                           |
| Food Consumption Scare Mutrition                                                    | Female          | 20.21          | <b>&gt;0</b> F | <b>&gt;0</b> F | 38.2         | 4.4  | monitoring<br>WFP                                                                           |
| Food Consumption Score – Nutrition:<br>Percentage of households that                | Male            | 30.31<br>27.43 | ≥85<br>≥85     | ≥85<br>≥85     | 41.7         |      |                                                                                             |
| consumed Protein rich food daily (in the last 7 days)                               | Overall         | 29.58          | ≥85            | ≥85            | 39.9         | 43.6 | monitoring<br>WFP<br>programme                                                              |
|                                                                                     |                 |                |                |                |              |      | monitoring<br>WFP                                                                           |
|                                                                                     |                 |                |                |                |              |      | programme<br>monitoring                                                                     |
| Food Consumption Score – Nutrition:<br>Percentage of households that never          | Female<br>Male  | 67.37<br>57.14 | <2<br><2       | <2<br><2       | 56.5<br>53.7 |      | WFP programme                                                                               |
| consumed Hem Iron rich food (in the last 7 days)                                    | Overall         | 64.79          | <2             | <2             | 55.1         | 43.4 |                                                                                             |
| Food Consumption Score - Nutrition:                                                 | Female          | 20.46          | <1             | <1             | 17.2         |      | WFP                                                                                         |
| Percentage of households that never consumed Protein rich food (in the last 7 days) | Male<br>Overall | 13.14<br>18.61 | <1<br><1       | <1<br><1       | 10.3<br>13.9 | 9.4  | programme<br>monitoring<br>WFP<br>programme<br>monitoring<br>WFP<br>programme<br>monitoring |
| Food Consumption Score – Nutrition:<br>Percentage of households that never          | Female<br>Male  | 7.92<br>5.71   | <2<br><2       | <2<br><2       | 10.2<br>12   |      | WFP programme                                                                               |
| consumed Vit A rich food (in the last 7 days)                                       | Overall         | 7.36           | <2             | <2             | 11.1         | 4.1  | monitoring WFP programme monitoring WFP programme                                           |
|                                                                                     |                 |                |                |                |              |      | monitoring                                                                                  |

| Food Consumption Score – Nutrition:                                   | Female          | 31.27          | >18          | >18          |              | 41.4         | 46.7         | WFP                     |
|-----------------------------------------------------------------------|-----------------|----------------|--------------|--------------|--------------|--------------|--------------|-------------------------|
| Percentage of households that sometimes consumed Hem Iron rich        | Male<br>Overall | 40.57<br>33.62 | >18<br>>18   | >18<br>>18   |              | 45.1<br>43.2 | 53.7<br>50.8 |                         |
| food (in the last 7 days)                                             | Overall         | 33.02          | /10          | /10          |              | 45.2         | 30.6         | monitoring<br>WFP       |
| ( the last / days,                                                    |                 |                |              |              |              |              |              | programme               |
|                                                                       |                 |                |              |              |              |              |              | monitoring              |
|                                                                       |                 |                |              |              |              |              |              | WFP                     |
|                                                                       |                 |                |              |              |              |              |              | programme               |
|                                                                       |                 |                |              |              |              |              |              | monitoring              |
| Food Consumption Score – Nutrition:                                   | Female          | 49.23          | >14          | >14          |              | 44.6         | 48.9         | WFP                     |
| Percentage of households that sometimes consumed Protein rich food    | Male<br>Overall | 59.43<br>51.8  | >14<br>>14   | >14<br>>14   |              | 48<br>46.3   | 45.7<br>47   | programme               |
| (in the last 7 days)                                                  | Overall         | 31.0           | /14          | /14          |              | 40.5         | 4/           | monitoring<br>WFP       |
| (iii the last / days)                                                 |                 |                |              |              |              |              |              | programme               |
|                                                                       |                 |                |              |              |              |              |              | monitoring              |
|                                                                       |                 |                |              |              |              |              |              | WFP                     |
|                                                                       |                 |                |              |              |              |              |              | programme               |
|                                                                       |                 |                |              |              |              |              |              | monitoring              |
| Food Consumption Score – Nutrition:                                   | Female          | 43.82          | >8           | >8           |              | 33.3         | 35           | WFP                     |
| Percentage of households that sometimes consumed Vit A rich food (in  | Male<br>Overall | 49.14<br>45.17 | >8<br>>8     | >8<br>>8     |              | 29.7<br>31.6 | 24.4<br>28.9 | programme<br>monitoring |
| the last 7 days)                                                      | Overan          | 45.17          | 7.0          | 70           |              | 31.0         | 20.5         | WFP                     |
| ,                                                                     |                 |                |              |              |              |              |              | programme               |
|                                                                       |                 |                |              |              |              |              |              | monitoring              |
|                                                                       |                 |                |              |              |              |              |              | WFP                     |
|                                                                       |                 |                |              |              |              |              |              | programme               |
|                                                                       |                 |                |              |              |              |              |              | monitoring              |
| Food Consumption Score: Percentage of                                 |                 | 48.65          | ≥80          | ≥80          | 48.4         | 48.4         | 70.9         | WFP                     |
| households with Acceptable Food Consumption Score                     | Male<br>Overall | 52<br>49.49    | ≥80<br>≥80   | ≥80<br>≥80   | 56.5<br>52.4 | 56.5<br>52.4 | 71.6<br>71.3 | programme<br>monitoring |
| consumption score                                                     | Overan          | 43.43          | _00          | _00          | 32.4         | 32.4         | 71.5         | WFP                     |
|                                                                       |                 |                |              |              |              |              |              | programme               |
|                                                                       |                 |                |              |              |              |              |              | monitoring              |
|                                                                       |                 |                |              |              |              |              |              | WFP                     |
|                                                                       |                 |                |              |              |              |              |              | programme<br>monitoring |
| Food Consumption Search Personters of                                 | Fomale          | 27.45          | <i>-</i> 1 ┏ | <i>-</i> 1 F | 20.2         | 20.2         | 25.2         | WFP                     |
| Food Consumption Score: Percentage of households with Borderline Food | Male            | 37.45<br>32.57 | <15<br><15   | <15<br><15   | 38.2<br>32.6 | 38.2<br>32.6 | 25.2<br>25   |                         |
| Consumption Score                                                     | Overall         | 36.22          | <15          | <15          | 35.4         | 35.4         | 25.1         | monitoring              |
| ·                                                                     |                 |                |              |              |              |              |              | WFP                     |
|                                                                       |                 |                |              |              |              |              |              | programme               |
|                                                                       |                 |                |              |              |              |              |              | monitoring              |
|                                                                       |                 |                |              |              |              |              |              | WFP programme           |
|                                                                       |                 |                |              |              |              |              |              | monitoring              |
| Food Consumption Score: Percentage of                                 | Female          | 13.9           | <5           | <5           | 13.4         | 13.4         | 3.9          | WFP                     |
| households with Poor Food                                             | Male            | 15.48          | <5<br><5     | <5           | 10.9         | 10.9         | 3.4          |                         |
| Consumption Score                                                     | Overall         | 14.29          | <5           | <5           | 12.2         | 12.2         | 3.6          | monitoring              |
|                                                                       |                 |                |              |              |              |              |              | WFP                     |
|                                                                       |                 |                |              |              |              |              |              | programme               |
|                                                                       |                 |                |              |              |              |              |              | monitoring<br>WFP       |
|                                                                       |                 |                |              |              |              |              |              |                         |
|                                                                       |                 |                |              |              |              |              |              |                         |
|                                                                       |                 |                |              |              |              |              |              | programme<br>monitoring |

| Food Expenditure Share                                                 | Female<br>Male  | 80           | <40        | <40        | 72.6         | 72.6         | 84.6         | WFP                     |
|------------------------------------------------------------------------|-----------------|--------------|------------|------------|--------------|--------------|--------------|-------------------------|
|                                                                        | Overall         | 75<br>77.5   | <40<br><40 | <40<br><40 | 70.9<br>71.7 | 70.9<br>71.7 | 79.3<br>81.5 | programme<br>monitoring |
|                                                                        |                 |              |            |            |              |              |              | WFP                     |
|                                                                        |                 |              |            |            |              |              |              | programme<br>monitoring |
|                                                                        |                 |              |            |            |              |              |              | WFP                     |
|                                                                        |                 |              |            |            |              |              |              | programme               |
|                                                                        |                 |              |            |            | 40.0         |              |              | monitoring              |
| Minimum Dietary Diversity – Women                                      | Overall         | 37.2         | >50        | >50        | 48.8         | 44.8         |              | WFP survey              |
| Target Group: Refugees - Location: Can                                 |                 |              |            |            |              |              |              |                         |
| Consumption-based Coping Strategy Index (Percentage of households with | Female<br>Male  | 8<br>7       | <7<br><7   | <7<br><7   | 12<br>10     | 12<br>10     |              | WFP programme           |
| reduced CSI)                                                           | Overall         | 8            | <7         | <7         | 11           | 11           |              | monitoring              |
|                                                                        |                 |              |            |            |              |              |              | WFP                     |
|                                                                        |                 |              |            |            |              |              |              | programme               |
|                                                                        |                 |              |            |            |              |              |              | monitoring<br>WFP       |
|                                                                        |                 |              |            |            |              |              |              | programme               |
|                                                                        |                 |              |            |            |              |              |              | monitoring              |
| Dietary Diversity Score                                                | Female          | 5.28         | ≥6         | ≥6         | 5.01         | 5.01         |              | WFP                     |
|                                                                        | Male<br>Overall | 5.44<br>5.37 | ≥6<br>≥6   | ≥6<br>≥6   | 4.84<br>4.91 | 4.84<br>4.91 |              | programme<br>monitoring |
|                                                                        | Overan          | 3.37         |            |            | 1.51         | 1.51         |              | WFP                     |
|                                                                        |                 |              |            |            |              |              |              | programme               |
|                                                                        |                 |              |            |            |              |              |              | monitoring<br>WFP       |
|                                                                        |                 |              |            |            |              |              |              | programme               |
|                                                                        |                 |              |            |            |              |              |              | monitoring              |
| Food Consumption Score: Percentage of                                  |                 |              | ≥80        | ≥80        | 62.3         | 62.3         |              | WFP                     |
| households with Acceptable Food Consumption Score                      | Male<br>Overall |              | ≥80<br>≥80 | ≥80<br>≥80 | 65.7<br>63.8 | 65.7<br>63.8 |              | programme<br>monitoring |
| Consumption score                                                      | Overall         |              | 200        | 200        | 03.0         | 03.8         |              | WFP                     |
|                                                                        |                 |              |            |            |              |              |              | programme               |
|                                                                        |                 |              |            |            |              |              |              | monitoring<br>WFP       |
|                                                                        |                 |              |            |            |              |              |              | programme               |
|                                                                        |                 |              |            |            |              |              |              | monitoring              |
| Food Consumption Score: Percentage of                                  |                 |              | <15        | <15        | 28.4         | 28.4         |              | WFP                     |
| households with Borderline Food                                        | Male            |              | <15        | <15        | 26.6         | 26.6         |              | programme               |
| Consumption Score                                                      | Overall         |              | <15        | <15        | 27.6         | 27.6         |              | monitoring<br>WFP       |
|                                                                        |                 |              |            |            |              |              |              | programme               |
|                                                                        |                 |              |            |            |              |              |              | monitoring              |
|                                                                        |                 |              |            |            |              |              |              | WFP programme           |
|                                                                        |                 |              |            |            |              |              |              | monitoring              |
| Food Consumption Score: Percentage of                                  | Female          |              | <5         | <5         | 9.3          | 9.3          |              | WFP                     |
| households with Poor Food                                              | Male            |              | <5         | <5         | 7.7          | 7.7          |              | programme               |
| Consumption Score                                                      | Overall         |              | <5         | <5         | 8.6          | 8.6          |              | monitoring<br>WFP       |
|                                                                        |                 |              |            |            |              |              |              | programme               |
|                                                                        |                 |              |            |            |              |              |              | monitoring              |
|                                                                        |                 |              |            |            |              |              |              | WFP programme           |
|                                                                        |                 |              |            |            |              |              |              | monitoring              |
|                                                                        |                 |              |            |            |              |              |              |                         |

| Food Expenditure Share                                                                                                            | Female<br>Male<br>Overall | 68.6<br>71.7<br>70.4 | <40<br><40<br><40   | <40<br><40<br><40 | 74.9<br>66.4<br>71.2 | 74.9<br>66.4<br>71.2 | WFP programme monitoring WFP programme monitoring WFP programme monitoring            |
|-----------------------------------------------------------------------------------------------------------------------------------|---------------------------|----------------------|---------------------|-------------------|----------------------|----------------------|---------------------------------------------------------------------------------------|
| Minimum Dietary Diversity – Women                                                                                                 | Overall                   | 40.4                 | >50                 | >50               | 50                   | 50                   | WFP survey                                                                            |
| Target Group: Returnees - Location: Car                                                                                           | meroon - I                | Modality: (          | Cash - <b>Sub</b> a | activity: Ge      | eneral Distribu      | ıtion                |                                                                                       |
| Food Consumption Score – Nutrition:<br>Percentage of households that<br>consumed Hem Iron rich food daily (in<br>the last 7 days) | Female<br>Male<br>Overall |                      |                     |                   | 5<br>13<br>9         | 7.4<br>9.9<br>9      | WFP programme monitoring WFP programme monitoring WFP programme monitoring            |
| Food Consumption Score – Nutrition: Percentage of households that consumed Vit A rich food daily (in the last 7 days)             | Female<br>Male<br>Overall |                      |                     |                   | 17<br>21<br>19       | 24<br>22<br>22.8     | WFP programme monitoring WFP programme monitoring WFP programme monitoring            |
| Food Consumption Score – Nutrition:<br>Percentage of households that<br>consumed Protein rich food daily (in the<br>last 7 days)  | Female<br>Male<br>Overall |                      |                     |                   | 18<br>29<br>27       | 36.4<br>47.6<br>43.3 | WFP programme monitoring WFP programme monitoring WFP programme monitoring            |
| Food Consumption Score – Nutrition:<br>Percentage of households that never<br>consumed Hem Iron rich food (in the<br>last 7 days) | Female<br>Male<br>Overall |                      |                     |                   | 47<br>39<br>48       | 33.9<br>28.8<br>30.8 | WFP programme monitoring WFP programme monitoring WFP programme monitoring            |
| Food Consumption Score – Nutrition:<br>Percentage of households that never<br>consumed Protein rich food (in the last 7<br>days)  | Female<br>Male<br>Overall |                      |                     |                   | 3<br>4<br>4          | 9.1<br>11.5<br>10.6  | WFP programme monitoring WFP programme monitoring WFP programme monitoring monitoring |

| Food Consumption Score – Nutrition:<br>Percentage of households that never<br>consumed Vit A rich food (in the last 7<br>days)        | Female<br>Male<br>Overall |                  |                   |                   | 7<br>6<br>7    | 9.9<br>13.1<br>11.9  |                    | WFP programme monitoring WFP programme monitoring WFP programme monitoring            |
|---------------------------------------------------------------------------------------------------------------------------------------|---------------------------|------------------|-------------------|-------------------|----------------|----------------------|--------------------|---------------------------------------------------------------------------------------|
| Food Consumption Score – Nutrition:<br>Percentage of households that<br>sometimes consumed Hem Iron rich<br>food (in the last 7 days) | Female<br>Male<br>Overall |                  |                   |                   | 38<br>48<br>43 | 58.7<br>61.3<br>60.3 |                    | WFP programme monitoring WFP programme monitoring WFP programme monitoring            |
| Food Consumption Score – Nutrition:<br>Percentage of households that<br>sometimes consumed Protein rich food<br>(in the last 7 days)  | Female<br>Male<br>Overall |                  |                   |                   | 78<br>67<br>73 | 54.5<br>40.8<br>46.2 |                    | WFP programme monitoring WFP programme monitoring WFP programme monitoring            |
| Food Consumption Score – Nutrition:<br>Percentage of households that<br>sometimes consumed Vit A rich food (in<br>the last 7 days)    | Female<br>Male<br>Overall |                  |                   |                   | 76<br>73<br>74 | 66.1<br>64.9<br>65.4 |                    | WFP programme monitoring WFP programme monitoring WFP programme monitoring monitoring |
| Food Consumption Score: Percentage of<br>households with Acceptable Food<br>Consumption Score                                         | Female<br>Male<br>Overall | 70<br>65<br>65   | ≥80<br>≥80<br>≥80 | ≥80<br>≥80<br>≥80 |                |                      | 16.7<br>25<br>31.5 | WFP programme monitoring WFP programme monitoring WFP programme monitoring monitoring |
| Food Consumption Score: Percentage of<br>households with Borderline Food<br>Consumption Score                                         | Female<br>Male<br>Overall | 20<br>10<br>30.5 | <15<br><15<br><15 | <15<br><15<br><15 |                |                      | 33.3<br>62.5<br>55 | WFP programme monitoring WFP programme monitoring WFP programme monitoring            |

|                                                                                                                                   | I                         |                      |                    |                   |                 |                      |                      |                                                                  |
|-----------------------------------------------------------------------------------------------------------------------------------|---------------------------|----------------------|--------------------|-------------------|-----------------|----------------------|----------------------|------------------------------------------------------------------|
| Food Consumption Score: Percentage of households with Poor Food                                                                   | Female<br>Male            | 5<br>5               | <1                 | <1<br><1          |                 |                      | 50<br>12.5           | WFP                                                              |
| Consumption Score                                                                                                                 | Overall                   | 5                    | <1<br><1           | <1                |                 |                      | 12.5<br>13.6         | programme<br>monitoring<br>WFP                                   |
|                                                                                                                                   |                           |                      |                    |                   |                 |                      |                      | programme<br>monitoring<br>WFP                                   |
|                                                                                                                                   |                           |                      |                    |                   |                 |                      |                      | programme monitoring                                             |
| Target Group: Returnees - Location: Car                                                                                           | meroon -                  | Modality: [          | ood - <b>Sub</b> a | activity: Ge      | eneral Distribi | ution                |                      | mornicoring                                                      |
| Consumption-based Coping Strategy                                                                                                 | Female                    | 11                   | <7                 |                   | 14              | 14                   | 11                   | WFP                                                              |
| Index (Percentage of households with                                                                                              | Male                      | 9                    | <7                 | <7                | 14              | 14                   | 9                    | programme                                                        |
| reduced CSI)                                                                                                                      | Overall                   | 10                   | <7                 | <7                | 14              | 14                   | 10                   | monitoring WFP programme monitoring WFP programme monitoring     |
| Dietary Diversity Score                                                                                                           | Female                    | 5.17                 | >7                 | >7                | 4.99            | 4.99                 | 5.17                 | WFP survey                                                       |
|                                                                                                                                   | Male                      | 5.42                 | >7                 | >7                | 5.04            | 5.04                 | 5.42                 | WFP survey                                                       |
|                                                                                                                                   | Overall                   | 5.34                 | >7                 | >7                | 5.02            | 5.02                 | 5.34                 | WFP survey                                                       |
| Food Consumption Score – Nutrition:                                                                                               | Female<br>Male            | 6.1<br>9.5           | ≥50<br>≥50         |                   |                 | 5.3<br>13            | 6.1<br>9.5           | WFP                                                              |
| Percentage of households that consumed Hem Iron rich food daily (in the last 7 days)                                              | Overall                   | 8.4                  | ≥50<br>≥50         | ≥50<br>≥50        |                 | 9.3                  | 9.5<br>8.4           | programme<br>monitoring<br>WFP<br>programme<br>monitoring        |
|                                                                                                                                   |                           |                      |                    |                   |                 |                      |                      | WFP programme monitoring                                         |
| Food Consumption Score – Nutrition:<br>Percentage of households that<br>consumed Vit A rich food daily (in the<br>last 7 days)    | Female<br>Male<br>Overall | 23.4<br>29.7<br>27.6 | ≥80<br>≥80<br>≥80  | ≥80<br>≥80<br>≥80 |                 | 17.1<br>21.1<br>19.2 | 23.4<br>29.7<br>27.6 | WFP programme monitoring WFP programme monitoring                |
|                                                                                                                                   |                           |                      |                    |                   |                 |                      |                      | WFP programme monitoring                                         |
| Food Consumption Score – Nutrition:<br>Percentage of households that<br>consumed Protein rich food daily (in the<br>last 7 days)  | Female<br>Male<br>Overall | 30<br>48.7<br>42.5   | ≥70<br>≥70<br>≥70  | ≥70<br>≥70<br>≥70 |                 | 18.4<br>28.6<br>23.6 | 30<br>48.7<br>42.5   | WFP<br>programme<br>monitoring<br>WFP<br>programme<br>monitoring |
|                                                                                                                                   |                           |                      |                    |                   |                 |                      |                      | WFP programme monitoring                                         |
| Food Consumption Score – Nutrition:<br>Percentage of households that never<br>consumed Hem Iron rich food (in the<br>last 7 days) | Female<br>Male<br>Overall | 17.3<br>10.2<br>12.5 | <1<br><1<br><1     | <1<br><1<br><1    |                 | 57.2<br>38.5<br>47.6 | 17.3<br>10.2<br>12.5 | monitoring WFP programme monitoring WFP programme                |
|                                                                                                                                   |                           |                      |                    |                   |                 |                      |                      | monitoring                                                       |

| Food Consumption Score – Nutrition:                                                           | Female          | 5.3          | <1         | <1         |              | 3.3          | 5.3          | WFP                                                       |
|-----------------------------------------------------------------------------------------------|-----------------|--------------|------------|------------|--------------|--------------|--------------|-----------------------------------------------------------|
| Percentage of households that never consumed Protein rich food (in the last 7 days)           | Male<br>Overall | 3.8          | <1<br><1   | <1<br><1   |              | 4.3<br>3.8   | 3.8          | programme<br>monitoring<br>WFP<br>programme<br>monitoring |
|                                                                                               |                 |              |            |            |              |              |              | WFP programme monitoring                                  |
| Food Consumption Score – Nutrition: Percentage of households that never                       | Female<br>Male  | 4<br>2.1     | >1<br>>1   | >1<br>>1   |              | 7.2<br>6.2   | 4<br>2.1     | WFP programme                                             |
| consumed Vit A rich food (in the last 7 days)                                                 | Overall         | 2.7          | >1         | >1         |              | 6.7          | 2.7          | monitoring<br>WFP<br>programme                            |
|                                                                                               |                 |              |            |            |              |              |              | monitoring<br>WFP<br>programme<br>monitoring              |
| Food Consumption Score – Nutrition:                                                           | Female          | 76.6         | ≤12        | ≤12        |              | 37.5         | 76.6         | WFP                                                       |
| Percentage of households that                                                                 | Male            | 80.3         | ≤12        | ≤12        |              | 48.4         | 80.3         |                                                           |
| sometimes consumed Hem Iron rich food (in the last 7 days)                                    | Overall         | 79.1         | ≤12        | ≤12        |              | 43.1         | 79.1         | monitoring<br>WFP<br>programme                            |
|                                                                                               |                 |              |            |            |              |              |              | monitoring<br>WFP                                         |
|                                                                                               |                 |              |            |            |              |              |              | programme<br>monitoring                                   |
| Food Consumption Score – Nutrition:                                                           | Female          | 64.6         | ≤10        | ≤10        |              | 78.3         | 64.6         | WFP                                                       |
| Percentage of households that<br>sometimes consumed Protein rich food<br>(in the last 7 days) | Male<br>Overall | 48.3<br>53.7 | ≤10<br>≤10 | ≤10<br>≤10 |              | 67.1<br>72.5 | 48.3<br>53.7 | programme<br>monitoring<br>WFP                            |
|                                                                                               |                 |              |            |            |              |              |              | programme<br>monitoring<br>WFP                            |
|                                                                                               |                 |              |            |            |              |              |              | programme<br>monitoring                                   |
| Food Consumption Score – Nutrition: Percentage of households that                             | Female<br>Male  | 72.6<br>68.3 | ≤12<br>≤12 | ≤12<br>≤12 |              | 75.7<br>72.7 | 72.6<br>68.2 | WFP programme                                             |
| sometimes consumed Vit A rich food (in the last 7 days)                                       | Overall         | 69.7         | ≤12        | ≤12        |              | 74.1         | 69.7         | monitoring                                                |
|                                                                                               |                 |              |            |            |              |              |              | programme                                                 |
|                                                                                               |                 |              |            |            |              |              |              | WFP programme monitoring                                  |
| Food Consumption Score: Percentage of                                                         | Female          | 61.4         | ≥80        | ≥80        | 37.5         | 37.5         | 61.4         |                                                           |
| households with Acceptable Food<br>Consumption Score                                          | Male<br>Overall | 74.9<br>70.4 | ≥80<br>≥80 | ≥80<br>≥80 | 57.2<br>47.6 | 57.2<br>47.6 | 74.9<br>70.4 | monitoring                                                |
|                                                                                               |                 |              |            |            |              |              |              | WFP programme                                             |
|                                                                                               |                 |              |            |            |              |              |              | monitoring<br>WFP                                         |
|                                                                                               |                 |              |            |            |              |              |              | programme<br>monitoring                                   |

| Food Consumption Score: Percentage of | Female  | 37.3 | <15 | <15 | 55.3 | 55.3 | 37.3 | WFP                                                          |
|---------------------------------------|---------|------|-----|-----|------|------|------|--------------------------------------------------------------|
| households with Borderline Food       | Male    | 23.8 | <15 | <15 | 36.6 | 36.6 | 23.8 | programme                                                    |
| Consumption Score                     | Overall | 28.2 | <15 | <15 | 45.7 | 45.7 | 28.2 | monitoring WFP programme monitoring WFP programme monitoring |
| Food Consumption Score: Percentage of | Female  | 1.3  | <1  | <1  | 7.2  | 7.2  | 1.3  | WFP                                                          |
| households with Poor Food             | Male    | 1.3  | <1  | <1  | 6.2  | 6.2  | 1.3  | programme                                                    |
| Consumption Score                     | Overall | 1.3  | <1  | <1  | 6.7  | 6.7  | 1.3  | monitoring WFP programme monitoring WFP programme monitoring |
| Food Expenditure Share                | Female  | 56   | <40 | <40 | 45.4 | 45.4 | 21.3 | WFP                                                          |
|                                       | Male    | 50   | <40 | <40 | 31.1 | 31.1 | 17.6 | programme                                                    |
|                                       | Overall | 53   | <40 | <40 | 38   | 38   | 18.8 | monitoring WFP programme monitoring WFP programme monitoring |

Strategic Outcome 02: Vulnerable households in protracted displacement and communities at risk in chronically food-insecure areas have safe year-round access to adequate and nutritious food, and increase their resilience to shocks.

|                                                                              | Outmut D                   | a a vilta                                |                                |                                   |                                   |
|------------------------------------------------------------------------------|----------------------------|------------------------------------------|--------------------------------|-----------------------------------|-----------------------------------|
|                                                                              | Output R                   |                                          |                                |                                   |                                   |
| Activity 02: Provide school feeding and a                                    | home-grown school feed     |                                          | ry school children i           | n target regio                    | ns.                               |
| Detailed Indicator                                                           | Beneficiary Group          | Sub Activity                             | Unit of measure                | Planned                           | Actual                            |
| A.1: Beneficiaries receiving cash-based transfers                            | All                        | School feeding<br>(take-home<br>rations) | Female<br>Male<br><b>Total</b> | 3,840<br>4,160<br><b>8,000</b>    | 0<br>0<br><b>0</b>                |
| A.1: Beneficiaries receiving cash-based transfers                            | Students (primary schools) | School feeding (on-site)                 | Female<br>Male<br><b>Total</b> | 0<br>0<br><b>0</b>                | 1,037<br>1,082<br><b>2,119</b>    |
| A.1: Beneficiaries receiving food transfers                                  | All                        | School feeding<br>(take-home<br>rations) | Female<br>Male<br><b>Total</b> | 36,179<br>39,194<br><b>75,373</b> | 0<br>0<br><b>0</b>                |
| A.1: Beneficiaries receiving food transfers                                  | Students (primary schools) | School feeding (on-site)                 | Female<br>Male<br><b>Total</b> | 2,740<br>3,633<br><b>6,373</b>    | 11,817<br>18,001<br><b>29,818</b> |
| A.2: Food transfers                                                          |                            |                                          | MT                             | 739                               | 282                               |
| A.3: Cash-based transfers                                                    |                            |                                          | US\$                           | 81,792                            | 14,777                            |
| Activity 04: Provide food assistance to su adaptation in target communities. | pport early recovery and   | community resilie                        | ence, environmenta             | l protection a                    | and                               |
| Detailed Indicator                                                           | Beneficiary Group          | Sub Activity                             | Unit of measure                | Planned                           | Actual                            |
| A.1: Beneficiaries receiving cash-based transfers                            | All                        | Food assistance for asset                | Female<br>Male<br><b>Total</b> | 0<br>0<br><b>0</b>                | 4,132<br>2,473<br><b>6,605</b>    |
| A.1: Beneficiaries receiving food transfers                                  | All                        | Food assistance for asset                | Female<br>Male<br><b>Total</b> | 0<br>0<br><b>0</b>                | 1,777<br>398<br><b>2,175</b>      |
| A.2: Food transfers                                                          |                            |                                          | MT                             | 0                                 | 43                                |
| A.3: Cash-based transfers                                                    |                            |                                          | US\$                           | 0                                 | 51,104                            |

|                                                          | Output Results                                                                                                          |                     |                |         |
|----------------------------------------------------------|-------------------------------------------------------------------------------------------------------------------------|---------------------|----------------|---------|
| Activity 02: Provide school feeding and a h              | nome-grown school feeding pilot for primar                                                                              | y school children i | n target regio | ons.    |
| Output indicator                                         | Detailed indicator                                                                                                      | Unit of measure     | Planned        | Actual  |
| A: Food-insecure women, men, boys and girl requirements. | s in communities at risk receive food assistanc                                                                         | e to meet their bas | ic food and nu | trition |
| Food assistance for asset                                |                                                                                                                         |                     |                |         |
| A.6: Number of institutional sites assisted              | A.6.20: Number of primary schools assisted by WFP                                                                       | school              | 2              |         |
| A.6: Number of institutional sites assisted              | A.6.21: Number of refugee/IDP sites assisted                                                                            | site                | 2              |         |
| A.6: Number of institutional sites assisted              | A.6.24: Number of schools supported through home-grown school feeding model                                             | school              | 1              |         |
| A.6: Number of institutional sites assisted              | A.6.27: Number of villages assisted                                                                                     | village             | 5              |         |
| A.6: Number of institutional sites assisted              | A.6.2: Number of WFP-assisted schools with gender-targeted programmes or initiatives                                    | school              | 2              |         |
| A.6: Number of institutional sites assisted              | A.6.34: Number of WFP-assisted schools with adequate hand washing stations                                              | school              | 2              |         |
| A.6: Number of institutional sites assisted              | A.6.35: Number of WFP-assisted schools with adequate safe water for drinking                                            | school              | 2              |         |
| A.6: Number of institutional sites assisted              | A.6.36: Number of WFP-assisted schools with adequate sanitary facilities                                                | school              | 2              |         |
| A.6: Number of institutional sites assisted              | A.6.43: Number of school children benefitting from the distribution of school equipment                                 | child               | 2              |         |
| A.6: Number of institutional sites assisted              | A.6.45: Number of technical support activities provided in schools                                                      | activity            | 2              |         |
| A.6: Number of institutional sites assisted              | A.6.50: Number of WFP-assisted schools supported with government deworming tablets                                      | school              | 2              |         |
| A.6: Number of institutional sites assisted              | A.6.MGD1.1.4: Number of teachers/educators/teaching assistants trained or certified                                     | Individual          | 4              |         |
| A.6: Number of institutional sites assisted              | A.6.MGD1.1.5: Number of school administrators and officials trained or certified                                        | Individual          | 4              |         |
| A.6: Number of institutional sites assisted              | A.6.MGD1.4.4: Number of Parent-Teacher<br>Associations (PTAs) or<br>similar "school" governance structures<br>supported | structure           | 2              |         |
| A.6: Number of institutional sites assisted              | A.6.MGD2.4.B: Number of schools with improved sanitation facilities                                                     | school              | 2              |         |
| School feeding (on-site)                                 |                                                                                                                         |                     |                |         |
| A.5: Quantity of non-food items distributed              | A.5.17: Quantity of inputs for GFD activities (e.g. weighing scales) distributed                                        | non-food item       | 1              |         |
| A.5: Quantity of non-food items distributed              | A.5.3: Number of buckets (20 litres) distributed                                                                        | non-food item       | 4              |         |
| A.6: Number of institutional sites assisted              | A.6.11: Number of institutional sites assisted                                                                          | site                | 6              |         |
| A.6: Number of institutional sites assisted              | A.6.20: Number of primary schools assisted by WFP                                                                       | school              | 3              |         |
| A.6: Number of institutional sites assisted              | A.6.21: Number of refugee/IDP sites assisted                                                                            | site                | 7              |         |
| A.6: Number of institutional sites assisted              | A.6.23: Number of schools assisted by WFP                                                                               | school              | 2              |         |
| A.6: Number of institutional sites assisted              | A.6.24: Number of schools supported through home-grown school feeding model                                             | school              | 3              |         |

| A.6: Number of institutional sites assisted                              | A.6.25: Number of schools with revitalised school gardens                                                               | school     | 1  | 1  |
|--------------------------------------------------------------------------|-------------------------------------------------------------------------------------------------------------------------|------------|----|----|
| A.6: Number of institutional sites assisted                              | A.6.27: Number of villages assisted                                                                                     | village    | 30 | 28 |
| A.6: Number of institutional sites assisted                              | A.6.2: Number of WFP-assisted schools with gender-targeted programmes or initiatives                                    | school     | 3  | 2  |
| A.6: Number of institutional sites assisted                              | A.6.32: Number of WFP-assisted schools that have school gardens for learning or complementary food input                | school     | 1  | 1  |
| A.6: Number of institutional sites assisted                              | A.6.33: Number of WFP-assisted schools that promote health, nutrition and hygiene education                             | school     | 2  | 1  |
| A.6: Number of institutional sites assisted                              | A.6.34: Number of WFP-assisted schools with adequate hand washing stations                                              | school     | 3  | 2  |
| A.6: Number of institutional sites assisted                              | A.6.35: Number of WFP-assisted schools with adequate safe water for drinking                                            | school     | 3  | 2  |
| A.6: Number of institutional sites assisted                              | A.6.36: Number of WFP-assisted schools with adequate sanitary facilities                                                | school     | 2  | 1  |
| A.6: Number of institutional sites assisted                              | A.6.37: Number of assisted schools that procure fresh food items                                                        | school     | 2  | 1  |
| A.6: Number of institutional sites assisted                              | A.6.39: Number of school gardens established                                                                            | garden     | 1  | 1  |
| A.6: Number of institutional sites assisted                              | A.6.43: Number of school children benefitting from the distribution of school equipment                                 | child      | 2  | 1  |
| A.6: Number of institutional sites assisted                              | A.6.45: Number of technical support activities provided in schools                                                      | activity   | 2  | 1  |
| A.6: Number of institutional sites assisted                              | A.6.47: Number of education awareness events organized in programme schools                                             | instance   | 38 | 36 |
| A.6: Number of institutional sites assisted                              | A.6.48: Number of schools with WASH coordination committees formed                                                      | school     | 2  | 1  |
| A.6: Number of institutional sites assisted                              | A.6.50: Number of WFP-assisted schools supported with government deworming tablets                                      | school     | 2  | 1  |
| A.6: Number of institutional sites assisted                              | A.6.52: Number of community canteens assisted                                                                           | canteen    | 2  | 1  |
| A.6: Number of institutional sites assisted                              | A.6.MGD1.1.4: Number of teachers/educators/teaching assistants trained or certified                                     | Individual | 4  | 3  |
| A.6: Number of institutional sites assisted                              | A.6.MGD1.1.5: Number of school administrators and officials trained or certified                                        | Individual | 4  | 3  |
| A.6: Number of institutional sites assisted                              | A.6.MGD1.4.4: Number of Parent-Teacher<br>Associations (PTAs) or<br>similar "school" governance structures<br>supported | structure  | 2  | 1  |
| A.6: Number of institutional sites assisted                              | A.6.MGD2.2.1: Number of individuals (female) trained in safe food preparation and storage                               | Individual | 6  | 5  |
| A.6: Number of institutional sites assisted                              | A.6.MGD2.4.B: Number of schools with improved sanitation facilities                                                     | school     | 2  | 1  |
| A.6: Number of institutional sites assisted                              | A.6.MGD2.4: Number of schools using an improved water source                                                            | school     | 2  | 1  |
| A.7: Number of retailers participating in cash-based transfer programmes | A.7.1: Number of retailers participating in cash-based transfer programmes                                              | retailer   | 14 | 13 |

| A.8: Number of rations provided                                                                                                                         | A.8.1: Number of rations provided                                                                                                                         | ration                   | 483              | 481    |
|---------------------------------------------------------------------------------------------------------------------------------------------------------|-----------------------------------------------------------------------------------------------------------------------------------------------------------|--------------------------|------------------|--------|
| N*: Food-insecure women, men, boys and girrequirements.                                                                                                 | rls in communities at risk receive food assistar                                                                                                          | nce to meet their ba     | sic food and nut | rition |
| School feeding (on-site)                                                                                                                                |                                                                                                                                                           |                          |                  |        |
| N*.1: Feeding days as percentage of total school days                                                                                                   | N*.1.1: Feeding days as percentage of total school days                                                                                                   | %                        | 20               | 20     |
| N*.2: Average number of school days per<br>month on which multi-fortified or at least 4<br>food groups were provided<br>(nutrition-sensitive indicator) | N*.2.1: Average number of school days per<br>month on which multi-fortified or at least 4<br>food groups were provided<br>(nutrition-sensitive indicator) | Days                     | 5                | 4      |
| N*.5: Number of schools with infrastructure rehabilitated or constructed                                                                                | N*.5.1: Number of school gardens established                                                                                                              | garden                   | 2                | 1      |
| N*.6: Number of children covered by<br>Home-Grown School Feeding (HGSF)                                                                                 | N*.6.1: Number of children covered by<br>Home-Grown School Feeding (HGSF)                                                                                 | Number                   | 483              | 481    |
|                                                                                                                                                         | port early recovery and community resilie                                                                                                                 | nce, environmenta        | l protection an  | d      |
| adaptation in target communities.                                                                                                                       |                                                                                                                                                           |                          |                  |        |
| Output indicator                                                                                                                                        | Detailed indicator                                                                                                                                        | Unit of measure          | Planned          | Actual |
|                                                                                                                                                         | reas participate in asset creation and product<br>d, in the long term, to improve their productive<br>eneration of ecosystems.                            |                          |                  |        |
| A.5: Quantity of non-food items distributed                                                                                                             | A.5.13: Quantity of agricultural inputs (seeds, fertilizer) distributed                                                                                   | non-food item            | 515              | 511    |
| A.5: Quantity of non-food items distributed                                                                                                             | A.5.14: Quantity of agricultural tools distributed                                                                                                        | non-food item            | 105              | 101    |
| A.5: Quantity of non-food items distributed                                                                                                             | A.5.15: Quantity of equipment (computers, furniture) distributed                                                                                          | non-food item            | 1                | 1      |
| A.5: Quantity of non-food items distributed                                                                                                             | A.5.24: Value of non-food items distributed                                                                                                               | US\$                     | 750              | 700    |
| A.5: Quantity of non-food items distributed                                                                                                             | A.5.30: Number of agro-processing units provided to established food-processing cooperatives                                                              | non-food item            | 2                | 1      |
| A.5: Quantity of non-food items distributed                                                                                                             | A.5.35: Quantity of livestock distributed                                                                                                                 | Number                   | 50               |        |
| A.8: Number of rations provided                                                                                                                         | A.8.1: Number of rations provided                                                                                                                         | ration                   | 102              | 101    |
| short-term food gaps during lean seasons an<br>environmental changes and support the rege<br>Food assistance for asset                                  |                                                                                                                                                           | vity and food securit    | y, to adapt to   |        |
| D.1: Number of assets built, restored or maintained by targeted households and communities, by type and unit of measure                                 | D.1.103: Number of water springs developed                                                                                                                | Number                   | 2                | 1      |
| D.1: Number of assets built, restored or maintained by targeted households and communities, by type and unit of measure                                 | D.1.107: Volume (m3) of compost produced/prepared                                                                                                         | m3                       | 14               | 13     |
| D.1: Number of assets built, restored or maintained by targeted households and communities, by type and unit of measure                                 | D.1.138: Number of fish fingerlings distributed                                                                                                           | n fingerlings Number 400 |                  | 400    |
| D.1: Number of assets built, restored or maintained by targeted households and communities, by type and unit of measure                                 | D.1.13: Hectares (ha) of community woodlots/forest planted, maintained or protected                                                                       | На                       | 2                | 1      |
| D.1: Number of assets built, restored or maintained by targeted households and communities, by type and unit of measure                                 | D.1.145: Number of new animal diptanks constructed                                                                                                        | Number                   | 3                | 2      |

| D.1.147: Number of concrete bridges constructed                                                                       | Number                                                                                                                                                                                                                                                                                                                                                                                                                                                                                                                                                                                                                                                                                                                                                                                                                                                                                                                                               | 3                                                                                                                                                                                                                                                                                                                                                                                                                                                                                                                                                                                                                                                                                                                                                                                                                                                                                                                                                                                              | 2                                                                                                                                                                                                                                                                                                                                                                                                                                                                                                                                                                                                                                                                                                                                                                                                                                                                            |
|-----------------------------------------------------------------------------------------------------------------------|------------------------------------------------------------------------------------------------------------------------------------------------------------------------------------------------------------------------------------------------------------------------------------------------------------------------------------------------------------------------------------------------------------------------------------------------------------------------------------------------------------------------------------------------------------------------------------------------------------------------------------------------------------------------------------------------------------------------------------------------------------------------------------------------------------------------------------------------------------------------------------------------------------------------------------------------------|------------------------------------------------------------------------------------------------------------------------------------------------------------------------------------------------------------------------------------------------------------------------------------------------------------------------------------------------------------------------------------------------------------------------------------------------------------------------------------------------------------------------------------------------------------------------------------------------------------------------------------------------------------------------------------------------------------------------------------------------------------------------------------------------------------------------------------------------------------------------------------------------------------------------------------------------------------------------------------------------|------------------------------------------------------------------------------------------------------------------------------------------------------------------------------------------------------------------------------------------------------------------------------------------------------------------------------------------------------------------------------------------------------------------------------------------------------------------------------------------------------------------------------------------------------------------------------------------------------------------------------------------------------------------------------------------------------------------------------------------------------------------------------------------------------------------------------------------------------------------------------|
| D.1.148: Number of concrete bridges rehabilitated                                                                     | Number                                                                                                                                                                                                                                                                                                                                                                                                                                                                                                                                                                                                                                                                                                                                                                                                                                                                                                                                               | 2                                                                                                                                                                                                                                                                                                                                                                                                                                                                                                                                                                                                                                                                                                                                                                                                                                                                                                                                                                                              | 1                                                                                                                                                                                                                                                                                                                                                                                                                                                                                                                                                                                                                                                                                                                                                                                                                                                                            |
| D.1.149: Number of 50kg sacks harvested                                                                               | Number                                                                                                                                                                                                                                                                                                                                                                                                                                                                                                                                                                                                                                                                                                                                                                                                                                                                                                                                               | 195                                                                                                                                                                                                                                                                                                                                                                                                                                                                                                                                                                                                                                                                                                                                                                                                                                                                                                                                                                                            | 193                                                                                                                                                                                                                                                                                                                                                                                                                                                                                                                                                                                                                                                                                                                                                                                                                                                                          |
| D.1.155: MT of staple food produced by WFP assisted households/communities                                            | MT                                                                                                                                                                                                                                                                                                                                                                                                                                                                                                                                                                                                                                                                                                                                                                                                                                                                                                                                                   | 1                                                                                                                                                                                                                                                                                                                                                                                                                                                                                                                                                                                                                                                                                                                                                                                                                                                                                                                                                                                              |                                                                                                                                                                                                                                                                                                                                                                                                                                                                                                                                                                                                                                                                                                                                                                                                                                                                              |
| D.1.159: Hectares (ha) of land brought under plantation                                                               | На                                                                                                                                                                                                                                                                                                                                                                                                                                                                                                                                                                                                                                                                                                                                                                                                                                                                                                                                                   | 14                                                                                                                                                                                                                                                                                                                                                                                                                                                                                                                                                                                                                                                                                                                                                                                                                                                                                                                                                                                             | 13                                                                                                                                                                                                                                                                                                                                                                                                                                                                                                                                                                                                                                                                                                                                                                                                                                                                           |
| D.1.17: Hectares (ha) of land cleared                                                                                 | На                                                                                                                                                                                                                                                                                                                                                                                                                                                                                                                                                                                                                                                                                                                                                                                                                                                                                                                                                   | 15                                                                                                                                                                                                                                                                                                                                                                                                                                                                                                                                                                                                                                                                                                                                                                                                                                                                                                                                                                                             | 14                                                                                                                                                                                                                                                                                                                                                                                                                                                                                                                                                                                                                                                                                                                                                                                                                                                                           |
| D.1.21: Hectares (ha) of staple food planted                                                                          | На                                                                                                                                                                                                                                                                                                                                                                                                                                                                                                                                                                                                                                                                                                                                                                                                                                                                                                                                                   | 2                                                                                                                                                                                                                                                                                                                                                                                                                                                                                                                                                                                                                                                                                                                                                                                                                                                                                                                                                                                              | 1                                                                                                                                                                                                                                                                                                                                                                                                                                                                                                                                                                                                                                                                                                                                                                                                                                                                            |
| D.1.22: Hectares (ha) of gardens created                                                                              | На                                                                                                                                                                                                                                                                                                                                                                                                                                                                                                                                                                                                                                                                                                                                                                                                                                                                                                                                                   | 8                                                                                                                                                                                                                                                                                                                                                                                                                                                                                                                                                                                                                                                                                                                                                                                                                                                                                                                                                                                              | 7                                                                                                                                                                                                                                                                                                                                                                                                                                                                                                                                                                                                                                                                                                                                                                                                                                                                            |
| D.1.45: Number of assets built, restored or maintained by targeted communities                                        | Number                                                                                                                                                                                                                                                                                                                                                                                                                                                                                                                                                                                                                                                                                                                                                                                                                                                                                                                                               | 3                                                                                                                                                                                                                                                                                                                                                                                                                                                                                                                                                                                                                                                                                                                                                                                                                                                                                                                                                                                              | 2                                                                                                                                                                                                                                                                                                                                                                                                                                                                                                                                                                                                                                                                                                                                                                                                                                                                            |
| D.1.47: Number of bales of hay produced                                                                               | Number                                                                                                                                                                                                                                                                                                                                                                                                                                                                                                                                                                                                                                                                                                                                                                                                                                                                                                                                               |                                                                                                                                                                                                                                                                                                                                                                                                                                                                                                                                                                                                                                                                                                                                                                                                                                                                                                                                                                                                | 2                                                                                                                                                                                                                                                                                                                                                                                                                                                                                                                                                                                                                                                                                                                                                                                                                                                                            |
| D.1.55: Number of community gardens established                                                                       | garden                                                                                                                                                                                                                                                                                                                                                                                                                                                                                                                                                                                                                                                                                                                                                                                                                                                                                                                                               | 3                                                                                                                                                                                                                                                                                                                                                                                                                                                                                                                                                                                                                                                                                                                                                                                                                                                                                                                                                                                              | 2                                                                                                                                                                                                                                                                                                                                                                                                                                                                                                                                                                                                                                                                                                                                                                                                                                                                            |
| D.1.64: Square metres (m2) of existing nurseries supported                                                            | m2                                                                                                                                                                                                                                                                                                                                                                                                                                                                                                                                                                                                                                                                                                                                                                                                                                                                                                                                                   | 3                                                                                                                                                                                                                                                                                                                                                                                                                                                                                                                                                                                                                                                                                                                                                                                                                                                                                                                                                                                              | 2                                                                                                                                                                                                                                                                                                                                                                                                                                                                                                                                                                                                                                                                                                                                                                                                                                                                            |
| D.1.67: Number of fish ponds constructed                                                                              | Number                                                                                                                                                                                                                                                                                                                                                                                                                                                                                                                                                                                                                                                                                                                                                                                                                                                                                                                                               | 2                                                                                                                                                                                                                                                                                                                                                                                                                                                                                                                                                                                                                                                                                                                                                                                                                                                                                                                                                                                              | 1                                                                                                                                                                                                                                                                                                                                                                                                                                                                                                                                                                                                                                                                                                                                                                                                                                                                            |
| D.1.7: Hectares (ha) of community woodlots                                                                            | На                                                                                                                                                                                                                                                                                                                                                                                                                                                                                                                                                                                                                                                                                                                                                                                                                                                                                                                                                   | 1                                                                                                                                                                                                                                                                                                                                                                                                                                                                                                                                                                                                                                                                                                                                                                                                                                                                                                                                                                                              | 0.25                                                                                                                                                                                                                                                                                                                                                                                                                                                                                                                                                                                                                                                                                                                                                                                                                                                                         |
| D.1.85: Square metres (m2) of new nurseries established                                                               | m2                                                                                                                                                                                                                                                                                                                                                                                                                                                                                                                                                                                                                                                                                                                                                                                                                                                                                                                                                   | 21                                                                                                                                                                                                                                                                                                                                                                                                                                                                                                                                                                                                                                                                                                                                                                                                                                                                                                                                                                                             | 20                                                                                                                                                                                                                                                                                                                                                                                                                                                                                                                                                                                                                                                                                                                                                                                                                                                                           |
| D.1.8: Hectares (ha) of land under crops                                                                              | На                                                                                                                                                                                                                                                                                                                                                                                                                                                                                                                                                                                                                                                                                                                                                                                                                                                                                                                                                   | 10                                                                                                                                                                                                                                                                                                                                                                                                                                                                                                                                                                                                                                                                                                                                                                                                                                                                                                                                                                                             | 9                                                                                                                                                                                                                                                                                                                                                                                                                                                                                                                                                                                                                                                                                                                                                                                                                                                                            |
| D.1.98: Number of tree seedlings produced/provided                                                                    | Number                                                                                                                                                                                                                                                                                                                                                                                                                                                                                                                                                                                                                                                                                                                                                                                                                                                                                                                                               | 1,090                                                                                                                                                                                                                                                                                                                                                                                                                                                                                                                                                                                                                                                                                                                                                                                                                                                                                                                                                                                          | 1,087                                                                                                                                                                                                                                                                                                                                                                                                                                                                                                                                                                                                                                                                                                                                                                                                                                                                        |
| D.1.9: Hectares (ha) of cultivated land treated and conserved with physical soil and water conservation measures only | На                                                                                                                                                                                                                                                                                                                                                                                                                                                                                                                                                                                                                                                                                                                                                                                                                                                                                                                                                   | 2                                                                                                                                                                                                                                                                                                                                                                                                                                                                                                                                                                                                                                                                                                                                                                                                                                                                                                                                                                                              | 1                                                                                                                                                                                                                                                                                                                                                                                                                                                                                                                                                                                                                                                                                                                                                                                                                                                                            |
|                                                                                                                       | constructed  D.1.148: Number of concrete bridges rehabilitated  D.1.149: Number of 50kg sacks harvested  D.1.155: MT of staple food produced by WFP assisted households/communities  D.1.159: Hectares (ha) of land brought under plantation  D.1.17: Hectares (ha) of land cleared  D.1.21: Hectares (ha) of staple food planted  D.1.22: Hectares (ha) of gardens created  D.1.45: Number of assets built, restored or maintained by targeted communities  D.1.47: Number of bales of hay produced  D.1.55: Number of community gardens established  D.1.64: Square metres (m2) of existing nurseries supported  D.1.67: Number of fish ponds constructed  D.1.7: Hectares (ha) of community woodlots  D.1.85: Square metres (m2) of new nurseries established  D.1.8: Hectares (ha) of land under crops  D.1.98: Number of tree seedlings produced/provided  D.1.9: Hectares (ha) of cultivated land treated and conserved with physical soil and | constructed  D.1.148: Number of concrete bridges rehabilitated  D.1.149: Number of 50kg sacks harvested  D.1.155: MT of staple food produced by WFP assisted households/communities  D.1.159: Hectares (ha) of land brought under plantation  D.1.17: Hectares (ha) of staple food planted  D.1.21: Hectares (ha) of staple food planted  D.1.22: Hectares (ha) of gardens created  Ha  D.1.45: Number of assets built, restored or maintained by targeted communities  D.1.47: Number of bales of hay produced  Number  D.1.55: Number of community gardens established  D.1.64: Square metres (m2) of existing nurseries supported  D.1.67: Number of fish ponds constructed  Number  D.1.81: Hectares (ha) of community woodlots  Ha  D.1.82: Square metres (m2) of new nurseries m2  established  D.1.83: Hectares (ha) of land under crops  Ha  D.1.98: Number of tree seedlings produced/provided  D.1.91: Hectares (ha) of cultivated land treated and conserved with physical soil and | Constructed  D.1.148: Number of concrete bridges rehabilitated  D.1.149: Number of 50kg sacks harvested  D.1.155: MT of staple food produced by WFP assisted households/communities  D.1.159: Hectares (ha) of land brought under Ha  D.1.17: Hectares (ha) of land cleared  D.1.21: Hectares (ha) of staple food planted  D.1.22: Hectares (ha) of staple food planted  D.1.22: Hectares (ha) of gardens created  Ha  D.1.47: Number of assets built, restored or maintained by targeted communities  D.1.47: Number of bales of hay produced  D.1.55: Number of community gardens established  D.1.64: Square metres (m2) of existing m2  D.1.67: Number of fish ponds constructed  D.1.7: Hectares (ha) of community woodlots  D.1.8: Square metres (m2) of new nurseries established  D.1.8: Hectares (ha) of land under crops  Ha  10  D.1.98: Number of tree seedlings |

|                                                                              |                 |                   | utcome Re           |                |               |             |              |                       |
|------------------------------------------------------------------------------|-----------------|-------------------|---------------------|----------------|---------------|-------------|--------------|-----------------------|
| Activity 02: Provide school feeding and                                      |                 |                   |                     |                |               |             |              |                       |
| Outcome Indicator                                                            | Sex             | Baseline          | End-CSP             | 2022<br>Target | 2022          | 2021        | 2020         | source                |
|                                                                              | <b>.</b>        | <b>N.A.</b> 1 124 | Target              | Target         | Follow-up     | Follow-up   | Follow-up    |                       |
| Farget Group: All Food - Location: Extrê                                     |                 | _                 |                     | -              |               |             |              |                       |
| Enrolment rate                                                               | Female<br>Male  | 94.37             | ≥85<br>>05          | ≥85<br>>05     | -2            | -2          | 7            | WF                    |
|                                                                              | Overall         | 94.25<br>94.31    | ≥85<br>≥85          | ≥85<br>≥85     | 2             | 2           | 2            |                       |
|                                                                              | 010.0           | 3 1.3 1           | _00                 | _00            |               | · ·         |              | WF                    |
|                                                                              |                 |                   |                     |                |               |             |              | programm              |
|                                                                              |                 |                   |                     |                |               |             |              | monitorin<br>WF       |
|                                                                              |                 |                   |                     |                |               |             |              | programm              |
|                                                                              |                 |                   |                     |                |               |             |              | monitorin             |
| Gender ratio                                                                 | Overall         | 0.94              | ≥0.6                | ≥0.6           | 41            | 41          | 0.42         | WF                    |
|                                                                              |                 |                   |                     |                |               |             |              | programm              |
|                                                                              |                 | 40.4              | . 00                | . 00           | 20            | 00          | 00           | monitorin             |
| Retention rate                                                               | Female<br>Male  | 40.4<br>46        | ≥90<br>≥90          | ≥90<br>≥90     | 98<br>98      | 98<br>98    | 99<br>100    | WF<br>programm        |
|                                                                              | Overall         | 43.2              | ≥90                 | ≥90            | 98            | 98          | 100          | monitorin             |
|                                                                              |                 |                   |                     |                |               |             |              | WF                    |
|                                                                              |                 |                   |                     |                |               |             |              | programm<br>monitorin |
|                                                                              |                 |                   |                     |                |               |             |              | WF                    |
|                                                                              |                 |                   |                     |                |               |             |              | programm              |
|                                                                              |                 |                   |                     |                |               |             |              | monitorin             |
| Retention rate / Drop-out rate (new):<br>Drop-out rate                       | Female<br>Male  | 59.6<br>54        | ≤20<br>≤20          | ≤20<br>≤20     | 2             | 2           | 1            | WF<br>programm        |
| orop-out rate                                                                | Overall         | 56.8              | ≤20<br>≤20          | ≤20<br>≤20     | 2             | 2           | 0            | monitorin             |
|                                                                              |                 |                   |                     |                |               |             |              | WF                    |
|                                                                              |                 |                   |                     |                |               |             |              | programm              |
|                                                                              |                 |                   |                     |                |               |             |              | monitorin<br>WF       |
|                                                                              |                 |                   |                     |                |               |             |              | programm              |
|                                                                              |                 |                   |                     |                |               |             |              | monitorin             |
| Retention rate / Drop-out rate (new):                                        | Female          | 40.4              | ≥80                 | ≥80            | 98            | 98          | 99           | WF                    |
| Retention rate                                                               | Male<br>Overall | 46<br>43.2        | ≥80<br>≥80          | ≥80<br>≥80     | 98<br>98      | 98<br>98    | 100<br>100   | programm<br>monitorin |
|                                                                              | 010.0           | .5.2              |                     |                | 30            | 30          | .00          | WF                    |
|                                                                              |                 |                   |                     |                |               |             |              | programm              |
|                                                                              |                 |                   |                     |                |               |             |              | monitorin<br>WF       |
|                                                                              |                 |                   |                     |                |               |             |              | programm              |
|                                                                              |                 |                   |                     |                |               |             |              | monitorin             |
| Target Group: All - Location: Cameroon                                       | - Modalit       | y: - Subact       | <b>ivity</b> : Scho | ol feeding (   | (on-site)     |             |              |                       |
| SABER School Feeding National Capacity                                       |                 | 1.2               | ≥3                  | ≥3             | 1.2           | 1.2         | 1.2          | WFP surve             |
| Activity 04: Provide food assistance to<br>adaptation in target communities. | support         | early reco        | very and co         | ommunity       | resilience, e | nvironmenta | l protection | and                   |
| Outcome Indicator                                                            | Sex             | Baseline          | End-CSP             | 2022           | 2022          | 2021        | 2020         | source                |
|                                                                              |                 |                   | Target              | Target         | Follow-up     | Follow-up   | Follow-up    |                       |

| Consumption-based Coping Strategy                                    | Female          | 27           | ≤10          | ≤10          | 11       | 11           | 15           | WFP                     |
|----------------------------------------------------------------------|-----------------|--------------|--------------|--------------|----------|--------------|--------------|-------------------------|
| Index (Percentage of households with reduced CSI)                    | Male<br>Overall | 26<br>27     | ≤10<br>≤10   | ≤10<br>≤10   | 14<br>14 | 14<br>14     | 13<br>13     | programme<br>monitoring |
|                                                                      |                 |              |              |              |          |              |              | WFP                     |
|                                                                      |                 |              |              |              |          |              |              | programme               |
|                                                                      |                 |              |              |              |          |              |              | monitoring              |
|                                                                      |                 |              |              |              |          |              |              | WFP                     |
|                                                                      |                 |              |              |              |          |              |              | programme<br>monitoring |
| Distance Discounting Consum                                          | F               | 4.05         |              |              | 4        | 4.27         | _            | _                       |
| Dietary Diversity Score                                              | Female<br>Male  | 4.05<br>4.1  | ≥6.5<br>≥5.5 | ≥6.5<br>≥5.5 | 4        | 4.37<br>4.63 | 5<br>4.65    | WFP programme           |
|                                                                      | Overall         | 4.1          | ≥5.5         | ≥3.5         | 5        | 4.03         | 4.03         | monitoring              |
|                                                                      |                 |              |              |              | _        |              |              | WFP                     |
|                                                                      |                 |              |              |              |          |              |              | programme               |
|                                                                      |                 |              |              |              |          |              |              | monitoring              |
|                                                                      |                 |              |              |              |          |              |              | WFP                     |
|                                                                      |                 |              |              |              |          |              |              | programme<br>monitoring |
| Food Communities Communities                                         | F               | 0            | . 15         | . 15         | 47       | 15.6         | 16.2         |                         |
| Food Consumption Score – Nutrition: Percentage of households that    | Female<br>Male  | 0<br>1.4     | ≥15<br>≥14   | ≥15<br>≥14   | 17<br>16 | 15.6<br>16.2 | 16.2<br>15.6 | WFP programme           |
| consumed Hem Iron rich food daily (in                                | Overall         | 0.9          | ≥14.5        | ≥14.5        | 17       | 15.7         | 15.7         | monitoring              |
| the last 7 days)                                                     |                 |              |              |              |          |              |              | WFP                     |
|                                                                      |                 |              |              |              |          |              |              | programme               |
|                                                                      |                 |              |              |              |          |              |              | monitoring              |
|                                                                      |                 |              |              |              |          |              |              | WFP                     |
|                                                                      |                 |              |              |              |          |              |              | programme<br>monitoring |
| Food Consumption Score Nutrition:                                    | Female          | 02.1         | >04          | >04          | OE       | 85.4         | 85.4         | WFP                     |
| Food Consumption Score – Nutrition:<br>Percentage of households that | Male            | 93.1<br>90.5 | ≥94<br>≥92   | ≥94<br>≥92   | 85<br>82 | 81.5         | 81.5         | programme               |
| consumed Vit A rich food daily (in the                               | Overall         | 91.4         | ≥93          | ≥93          | 82       | 82.3         | 82.3         | monitoring              |
| last 7 days)                                                         |                 |              |              |              |          |              |              | WFP                     |
|                                                                      |                 |              |              |              |          |              |              | programme               |
|                                                                      |                 |              |              |              |          |              |              | monitoring              |
|                                                                      |                 |              |              |              |          |              |              | WFP programme           |
|                                                                      |                 |              |              |              |          |              |              | monitoring              |
| Food Consumption Score – Nutrition:                                  | Female          | 18.1         | ≥54          | ≥54          | 45       | 44.7         | 44.7         | WFP                     |
| Percentage of households that                                        | Male            | 31.1         | ≥52          | ≥52          | 53       | 53.5         | 53.5         |                         |
| consumed Protein rich food daily (in the                             |                 | 26.8         | ≥53          | ≥53          | 52       | 51.9         | 51.9         | monitoring              |
| last 7 days)                                                         |                 |              |              |              |          |              |              | WFP                     |
|                                                                      |                 |              |              |              |          |              |              | programme               |
|                                                                      |                 |              |              |              |          |              |              | monitoring<br>WFP       |
|                                                                      |                 |              |              |              |          |              |              | programme               |
|                                                                      |                 |              |              |              |          |              |              | monitoring              |
| Food Consumption Score – Nutrition:                                  | Female          | 83.3         | ≤15          | ≤15          | 16       | 16.2         | 31           | WFP                     |
| Percentage of households that never                                  | Male            | 81.8         | ±15<br>≤15   | ±15<br>≤15   | 31       | 31           | 33.9         | programme               |
| consumed Hem Iron rich food (in the                                  | Overall         | 82.3         | ≤15          | ≤15          | 33       | 33.4         | 33.4         | monitoring              |
| last 7 days)                                                         |                 |              |              |              |          |              |              | WFP                     |
|                                                                      |                 |              |              |              |          |              |              | programme               |
|                                                                      |                 |              |              |              |          |              |              | monitoring<br>WFP       |
|                                                                      |                 |              |              |              |          |              |              | ****                    |
|                                                                      |                 |              |              |              |          |              |              | programme               |
|                                                                      |                 |              |              |              |          |              |              | programme monitoring    |

| Food Consumption Score – Nutrition:                                                                                                  | Female                    | 6.9                  | ≤5                   | ≤5                   | 2              | 2.3                  | 2.3                  | WFP                                                                        |
|--------------------------------------------------------------------------------------------------------------------------------------|---------------------------|----------------------|----------------------|----------------------|----------------|----------------------|----------------------|----------------------------------------------------------------------------|
| Percentage of households that never consumed Protein rich food (in the last 7 days)                                                  | Male<br>Overall           | 6.8                  | ≤5<br>≤5             | ≤5<br>≤5             | 9              | 9.2<br>7.9           | 9.2<br>7.9           | programme monitoring WFP programme monitoring WFP programme monitoring     |
| Food Consumption Score – Nutrition:<br>Percentage of households that never<br>consumed Vit A rich food (in the last 7<br>days)       | Female<br>Male<br>Overall | 1.4<br>0.7<br>0.9    | ≤0.5<br>≤0.5<br>≤0.5 | ≤0.5<br>≤0.5<br>≤0.5 | 0<br>7<br>6    | 0<br>7.4<br>6        | 0<br>7.4<br>6        | WFP programme monitoring WFP programme monitoring WFP programme monitoring |
| Food Consumption Score – Nutrition: Percentage of households that sometimes consumed Hem Iron rich food (in the last 7 days)         | Female<br>Male<br>Overall | 16.7<br>16.9<br>16.8 | ≥50<br>≥50<br>≥50    | ≥50<br>≥50<br>≥50    | 53<br>53<br>52 | 52.8<br>52.8<br>50.9 | 52.8<br>50.5<br>50.9 | WFP programme monitoring WFP programme monitoring WFP programme monitoring |
| Food Consumption Score – Nutrition:<br>Percentage of households that<br>sometimes consumed Protein rich food<br>(in the last 7 days) | Female<br>Male<br>Overall | 75<br>62.2<br>66.4   | ≥76<br>≥64<br>≥70    | ≥76<br>≥64<br>≥70    | 53<br>37<br>40 | 53<br>37.3<br>40.2   | 53<br>37.3<br>40.2   | WFP programme monitoring WFP programme monitoring WFP programme monitoring |
| Food Consumption Score – Nutrition:<br>Percentage of households that<br>sometimes consumed Vit A rich food (in<br>the last 7 days)   | Female<br>Male<br>Overall | 5.6<br>8.8<br>7.7    | ≥12<br>≥12<br>≥12    | ≥12<br>≥12<br>≥12    | 15<br>11<br>12 | 14.6<br>11.1<br>11.7 | 14.6<br>11.1<br>11.7 | WFP programme monitoring WFP programme monitoring WFP programme monitoring |
| Food Consumption Score: Percentage of<br>households with Acceptable Food<br>Consumption Score                                        | Female<br>Male<br>Overall | 40.3<br>55.4<br>50.5 | ≥80<br>≥80<br>≥80    | ≥80<br>≥80<br>≥80    |                | 59.3<br>59.3<br>59.3 | 75.2<br>66.8<br>68.4 | WFP programme monitoring WFP programme monitoring WFP programme monitoring |

| Food Consumption Score: Percentage of households with Borderline Food                                          | Female<br>Male    | 58.3<br>39.9         | ≤20<br>≤20       | ≤20<br>≤20   | 37.4<br>34.7           | 24.8<br>26.4 | WFP programme                                |
|----------------------------------------------------------------------------------------------------------------|-------------------|----------------------|------------------|--------------|------------------------|--------------|----------------------------------------------|
| Consumption Score                                                                                              | Overall           | 45.9                 | ≤20              | ≤20          | 34.7                   | 26.1         | monitoring<br>WFP<br>programme               |
|                                                                                                                |                   |                      |                  |              |                        |              | monitoring<br>WFP<br>programme<br>monitoring |
| Food Consumption Score: Percentage of                                                                          |                   | 1.4                  | <0               | <0           | 6.1                    | 0            | WFP                                          |
| households with Poor Food<br>Consumption Score                                                                 | Male<br>Overall   | 4.7<br>3.6           | <0<br><0         | <0<br><0     | 6.1<br>6.1             | 6.8<br>5.5   | programme<br>monitoring<br>WFP<br>programme  |
|                                                                                                                |                   |                      |                  |              |                        |              | monitoring WFP programme monitoring          |
| Food Expenditure Share                                                                                         | Female            | 68.1                 | ≤40              | ≤40          | 56.7                   | 54.7         | WFP                                          |
|                                                                                                                | Male              | 56.1                 | ≤40              | ≤40          | 48.9                   | 43.3         | programme                                    |
|                                                                                                                | Overall           | 60                   | ≤40              | ≤40          | 50.1                   | 45.4         | monitoring WFP programme monitoring WFP      |
|                                                                                                                |                   |                      |                  |              |                        |              | programme<br>monitoring                      |
| Minimum Dietary Diversity – Women                                                                              | Overall           | 51.7                 | ≥52              | ≥52          | 51.7                   |              | WFP programme monitoring                     |
| Proportion of the population in targeted communities reporting benefits from an enhanced livelihood asset base | Overall           | 67.46                | ≤100             | ≤100         | 81.7                   | 65.7         | WFP programme monitoring                     |
| Target Group: Refugees - Location: Cam                                                                         | neroon - <b>N</b> | <b>lodality</b> : Fo | od - <b>Suba</b> | ctivity: Foo | d assistance for asset |              |                                              |
| Dietary Diversity Score                                                                                        | Female            | 4.96                 | ≥6               | ≥6           | 4.9                    | 4.87         | WFP                                          |
|                                                                                                                | Male<br>Overall   | 5.08<br>5            | ≥6<br>≥6         | ≥6<br>≥6     | 4.78<br>4.82           | 5.02<br>4.97 | programme<br>monitoring<br>WFP               |
|                                                                                                                |                   |                      |                  |              |                        |              | programme<br>monitoring<br>WFP<br>programme  |
|                                                                                                                |                   |                      |                  |              |                        |              | monitoring                                   |
| Food Consumption Score: Percentage of                                                                          |                   | 71                   | ≥80              | ≥80          | 49.6                   |              | WFP survey                                   |
| households with Acceptable Food<br>Consumption Score                                                           | Male<br>Overall   | 67.2<br>68.9         | ≥80<br>≥80       | ≥80<br>≥80   | 56.4<br>53.8           | 86.9<br>83.1 | WFP survey<br>WFP survey                     |
| Food Consumption Score: Percentage of                                                                          |                   | 25                   | ≥18              | ≥18          | 42.6                   | 26           | WFP survey                                   |
| households with Borderline Food<br>Consumption Score                                                           | Male<br>Overall   | 31.1<br>28.4         | ≥18<br>≥18       | ≥18<br>≥18   | 33.2<br>36.8           | 13.1<br>16.9 | WFP survey<br>WFP survey                     |
| Food Consumption Score: Percentage of                                                                          |                   | 4                    | <2               | <2           | 7.8                    | 0            | WFP survey                                   |
| households with Poor Food Consumption Score                                                                    | Male<br>Overall   | 1.6                  | <2               | <2           | 10.4                   | 0            | WFP survey WFP survey                        |

| Female  | 84                         | ≤40                                       | ≤40                                              | -                                                                            | 2.1 71.8                                                                                                                                                     | WFP                                                                                                                                                                                      |
|---------|----------------------------|-------------------------------------------|--------------------------------------------------|------------------------------------------------------------------------------|--------------------------------------------------------------------------------------------------------------------------------------------------------------|------------------------------------------------------------------------------------------------------------------------------------------------------------------------------------------|
| Male    | 74.6                       | ≤40                                       | ≤40                                              |                                                                              | 3.9 62.4                                                                                                                                                     | programme                                                                                                                                                                                |
| Overall | 78.8                       | ≤40                                       | ≤40                                              | 7                                                                            | 3.2 65.2                                                                                                                                                     | monitoring                                                                                                                                                                               |
|         |                            |                                           |                                                  |                                                                              |                                                                                                                                                              | WFP                                                                                                                                                                                      |
|         |                            |                                           |                                                  |                                                                              |                                                                                                                                                              | programme                                                                                                                                                                                |
|         |                            |                                           |                                                  |                                                                              |                                                                                                                                                              | monitoring                                                                                                                                                                               |
|         |                            |                                           |                                                  |                                                                              |                                                                                                                                                              | WFP                                                                                                                                                                                      |
|         |                            |                                           |                                                  |                                                                              |                                                                                                                                                              | programme                                                                                                                                                                                |
|         |                            |                                           |                                                  |                                                                              |                                                                                                                                                              | monitoring                                                                                                                                                                               |
| Overall | 55.6                       | >60                                       | >60                                              | Į.                                                                           | 5.6                                                                                                                                                          | WFP                                                                                                                                                                                      |
|         |                            |                                           |                                                  |                                                                              |                                                                                                                                                              | programme                                                                                                                                                                                |
|         |                            |                                           |                                                  |                                                                              |                                                                                                                                                              | monitoring                                                                                                                                                                               |
| Overall | 59.2                       | ≥80                                       | ≥80                                              | 8                                                                            | 3.4 59.2                                                                                                                                                     | Secondary                                                                                                                                                                                |
|         |                            |                                           |                                                  |                                                                              |                                                                                                                                                              | data                                                                                                                                                                                     |
|         |                            |                                           |                                                  |                                                                              |                                                                                                                                                              |                                                                                                                                                                                          |
|         | Male<br>Overall<br>Overall | Male 74.6<br>Overall 78.8<br>Overall 55.6 | Male 74.6 ≤40 Overall 78.8 ≤40  Overall 55.6 >60 | Male 74.6 ≤40 ≤40 Overall 78.8 ≤40 ≤40 S40 S40 S40 S40 S40 S40 S40 S40 S40 S | Male       74.6       ≤40       ≤40       73         Overall       78.8       ≤40       ≤40       73         Overall       55.6       >60       >60       53 | Male       74.6       ≤40       ≤40       73.9       62.4         Overall       78.8       ≤40       ≤40       73.2       65.2         Overall       55.6       >60       >60       55.6 |

Strategic Outcome 03: Children aged 6–59 months and vulnerable women and men in food-insecure prioritized districts have reduced malnutrition rates in line with national standards by 2020.

**Resilience Building** 

### **Output Results**

Activity 06: Implement Malnutrition prevention activities including BSFP, MAM treatment, Care takers of children in undertaking treatment for SAM, Food by prescription for ART patients, and strengthening capacity.

| Detailed Indicator                          | Beneficiary Group            | Sub Activity                     | Unit of measure                | Planned                           | Actual                            |
|---------------------------------------------|------------------------------|----------------------------------|--------------------------------|-----------------------------------|-----------------------------------|
| A.1: Beneficiaries receiving food transfers | ART clients                  | HIV/TB<br>Care&treatment         | Female<br>Male<br><b>Total</b> | 1,020<br>980<br><b>2,000</b>      | 483<br>180<br><b>663</b>          |
| A.1: Beneficiaries receiving food transfers | Activity supporters          | Prevention of acute malnutrition | Female<br>Male<br><b>Total</b> | 306<br>294<br><b>600</b>          | 0<br>0<br><b>0</b>                |
| A.1: Beneficiaries receiving food transfers | Children                     | Prevention of acute malnutrition | Female<br>Male<br><b>Total</b> | 49,773<br>45,945<br><b>95,718</b> | 41,912<br>40,373<br><b>82,285</b> |
| A.1: Beneficiaries receiving food transfers | Pregnant and lactating women | Prevention of acute malnutrition | Female<br>Total                | 17,500<br><b>17,500</b>           | 5,858<br><b>5,858</b>             |
| A.2: Food transfers                         |                              |                                  | MT                             | 777                               | 448                               |

## **Output Results**

Activity 06: Implement Malnutrition prevention activities including BSFP, MAM treatment, Care takers of children in undertaking treatment for SAM, Food by prescription for ART patients, and strengthening capacity.

| H: Targeted girls and boys aged 6–59 months and malnourished women and men on ART receive a comprehensive package for the prevention of malnutrition. |                                                                                        |                         |   |   |  |  |  |  |
|-------------------------------------------------------------------------------------------------------------------------------------------------------|----------------------------------------------------------------------------------------|-------------------------|---|---|--|--|--|--|
| Individual capacity strengthening activities                                                                                                          |                                                                                        |                         |   |   |  |  |  |  |
| H.12: Number of complementary services provided by type and by organization                                                                           | H.12.2: Number of partner organizations participating in the cluster system nationally | agency/organizati<br>on | 2 | 1 |  |  |  |  |
| H.12: Number of complementary services provided by type and by organization                                                                           | H.12.3: Number of UN agency and NGO staff trained                                      | Individual              | 8 | 7 |  |  |  |  |

### **Outcome Results**

Activity 06: Implement Malnutrition prevention activities including BSFP, MAM treatment, Care takers of children in undertaking treatment for SAM, Food by prescription for ART patients, and strengthening capacity.

| Outcome Indicator                        | Sex                       | Baseline            | End-CSP<br>Target | 2022<br>Target       | 2022<br>Follow-up | 2021<br>Follow-up   | 2020<br>Follow-up    | source                                                                     |
|------------------------------------------|---------------------------|---------------------|-------------------|----------------------|-------------------|---------------------|----------------------|----------------------------------------------------------------------------|
| Target Group: All Food - Location: Adam  | naoua - <b>M</b>          | <b>odality</b> : Fo | od - <b>Subac</b> | <b>tivity</b> : Trea | atment of mod     | derate acute r      | malnutrition         |                                                                            |
| MAM Treatment Default rate               | Female<br>Male<br>Overall | 0<br>0<br>0         | ≤15<br>≤15<br>≤15 | ≤15<br>≤15<br>≤15    | 0<br>0<br>0       | 0<br>0<br>0         | 0<br>0<br>0          | WFP programme monitoring WFP programme monitoring WFP                      |
| MAM Treatment Mortality rate             | Female<br>Male<br>Overall | 0<br>0<br>0         | <3<br><3<br><3    | <3<br><3<br><3       | 1<br>0<br>0.53    | 1<br>0<br>0.53      | 0.2<br>0<br>0.1      | programme<br>monitoring<br>WFP<br>programme<br>monitoring<br>WFP           |
|                                          |                           |                     |                   |                      |                   |                     |                      | programme<br>monitoring<br>WFP<br>programme<br>monitoring                  |
| MAM Treatment Non-response rate          | Female<br>Male<br>Overall | 0 0 0               | <15<br><15<br><15 | <15<br><15<br><15    | 0.55<br>0<br>0.5  | 0.55<br>0<br>0.5    | 0.3<br>0<br>0.2      | WFP programme monitoring WFP programme monitoring                          |
| MAM Treatment Recovery rate              | Female<br>Male<br>Overall | 100<br>100<br>100   | >75<br>>75<br>>75 | >75<br>>75<br>>75    | 98<br>100<br>99   | 98.9<br>100<br>99.4 | 99.5<br>100<br>99.8  | WFP programme monitoring WFP programme monitoring WFP programme monitoring |
| Target Group: All Food - Location: Est - | Modality:                 |                     | activity: T       | reatment c           | of moderate a     | cute malnutri       | tion                 |                                                                            |
| MAM Treatment Default rate               | Female<br>Male<br>Overall | 0 0 0               | <15<br><15<br><15 | <15<br><15<br><15    | 0 0 0             | 0 0 0               | 2.04<br>2.94<br>2.47 | WFP programme monitoring WFP programme monitoring WFP programme monitoring |
| MAM Treatment Mortality rate             | Female<br>Male<br>Overall | 0 0 0               | ≤3<br>≤3<br>≤3    | ≤3<br>≤3<br>≤3       | 0 0 0             | 0<br>0<br>0         | 0<br>0<br>0          | WFP programme monitoring WFP programme monitoring WFP programme monitoring |

| MAM Treatment Non-response rate        | Female          | 8           | <15                | <15                     | 0              | 0            |                | WFP                            |
|----------------------------------------|-----------------|-------------|--------------------|-------------------------|----------------|--------------|----------------|--------------------------------|
|                                        | Male<br>Overall | 8           | <15<br><15         | <15<br><15              | 0              | 0            |                | programme<br>monitoring<br>WFP |
|                                        |                 |             |                    |                         |                |              |                | programme<br>monitoring<br>WFP |
|                                        |                 |             |                    |                         |                |              |                | programme<br>monitoring        |
| MAM Treatment Recovery rate            | Female          | 90          | >75                |                         | 99             | 100          | 95.25          | WFP                            |
|                                        | Male<br>Overall | 90<br>90    | >75<br>>75         | >75<br>>75              | 100<br>99      | 99.8<br>99.8 | 94.18          | programme<br>monitoring<br>WFP |
|                                        |                 |             |                    |                         |                |              |                | programme<br>monitoring<br>WFP |
|                                        |                 |             |                    |                         |                |              |                | programme<br>monitoring        |
| Target Group: All Food - Location: Ext | rême-Nord       | - Modality: | Food - <b>Su</b> l | bactivity: <sup>1</sup> | Treatment of i | moderate acu | te malnutritic | n                              |
| MAM Treatment Default rate             | Female          | 0           |                    |                         | 0              | 0            |                |                                |
|                                        | Male<br>Overall | 0           | <15<br><15         | <15<br><15              | 0              | 0            | 0              | programme monitoring           |
|                                        |                 |             |                    |                         |                |              |                | WFP                            |
|                                        |                 |             |                    |                         |                |              |                | programme<br>monitoring        |
|                                        |                 |             |                    |                         |                |              |                | WFP                            |
|                                        |                 |             |                    |                         |                |              |                | programme<br>monitoring        |
| MAM Treatment Mortality rate           | Female<br>Male  | 0           | <3<br><3           | <3                      | 0              | 0            | 0.01           | WFP                            |
|                                        | Overall         | 0           | <3                 | <3<br><3                | 0              | 0            | 0.04<br>0.05   | programme<br>monitoring<br>WFP |
|                                        |                 |             |                    |                         |                |              |                | programme<br>monitoring<br>WFP |
|                                        |                 |             |                    |                         |                |              |                | programme<br>monitoring        |
| MAM Treatment Non-response rate        | Female          | 3           | <15                |                         |                | 0            |                | WFP                            |
|                                        | Male<br>Overall | 3           | <15<br><15         |                         | 0              | 0            |                | programme<br>monitoring<br>WFP |
|                                        |                 |             |                    |                         |                |              |                | programme<br>monitoring<br>WFP |
|                                        |                 |             |                    |                         |                |              |                | programme<br>monitoring        |
| MAM Treatment Recovery rate            | Female          | 96          | >75                | >75                     | 99             | 99.7         | 99.1           | WFP                            |
|                                        | Male<br>Overall | 96<br>96    | >75<br>>75         | >75<br>>75              | 99<br>99       | 99.6<br>99.6 | 99.1<br>99.48  | programme<br>monitoring<br>WFP |
|                                        |                 |             |                    |                         |                |              |                | programme<br>monitoring<br>WFP |
|                                        |                 |             |                    |                         |                |              |                | programme<br>monitoring        |
|                                        |                 |             |                    |                         |                |              |                |                                |

Target Group: All Food - Location: Nord - Modality: Food - Subactivity: Treatment of moderate acute malnutrition

| MAM Treatment Default rate                                                      | Female<br>Male<br>Overall | 0 0 0                          | <15<br><15<br><15 | <15<br><15<br><15 | 0 0 0                | 0 0 0                | 0 0 0                | WFP programme monitoring WFP programme monitoring WFP programme monitoring |
|---------------------------------------------------------------------------------|---------------------------|--------------------------------|-------------------|-------------------|----------------------|----------------------|----------------------|----------------------------------------------------------------------------|
| MAM Treatment Mortality rate                                                    | Female<br>Male<br>Overall | 0 0 0                          | <3<br><3<br><3    | <3<br><3<br><3    | 0 0 0                | 0 0 0                | 0 0 0                | WFP programme monitoring WFP programme monitoring WFP programme monitoring |
| MAM Treatment Non-response rate                                                 | Female<br>Male<br>Overall | 0 0 0                          | <15<br><15<br><15 | <15<br><15<br><15 | 0 0 0                | 0 0 0                | 0 0 0                | WFP programme monitoring WFP programme monitoring WFP programme monitoring |
| MAM Treatment Recovery rate                                                     | Female<br>Male<br>Overall | 100<br>100<br>100              | >75<br>>75<br>>75 | >75<br>>75<br>>75 | 100<br>100<br>100    | 100<br>100<br>100    | 100<br>100<br>100    | WFP programme monitoring WFP programme monitoring WFP programme monitoring |
| Target Group: All - Location: Cameroon                                          | - Modalit                 | : <b>v</b> : Food - <b>S</b> ı | ubactivity:       | Preventio         | n of acute ma        | Inutrition           |                      |                                                                            |
| Minimum Dietary Diversity – Women                                               | Overall                   | 27.5                           | >70               | >70               | 36.1                 | 36.1                 | 46                   | WFP programme monitoring                                                   |
| Proportion of children 6-23 months of age who receive a minimum acceptable diet | Female<br>Male<br>Overall | 13.41<br>13.11<br>13.27        | >70<br>>70<br>>70 | >70<br>>70<br>>70 | 15.2<br>15.2<br>15.2 | 15.2<br>15.2<br>15.2 | 24.1<br>28.9<br>26.7 | WFP programme monitoring WFP programme monitoring WFP programme monitoring |
| Proportion of eligible population that participates in programme (coverage)     | Female<br>Male<br>Overall | 98.2<br>94.7<br>96.4           | ≥70<br>≥70<br>≥70 | ≥70<br>≥70<br>≥70 | 92<br>93<br>93       | 92.8<br>93.6<br>93.2 | 86.9<br>91.6<br>89.4 | WFP programme monitoring WFP programme monitoring WFP programme monitoring |

| Proportion of target population that  | Female  | 91.7 | >66 | >66 | 86 | 86.4 | 72.2 | WFP        |
|---------------------------------------|---------|------|-----|-----|----|------|------|------------|
| participates in an adequate number of | Male    | 90.6 | >66 | >66 | 86 | 86.4 | 70.7 | programme  |
| distributions (adherence)             | Overall | 91.2 | >66 | >66 | 86 | 86.4 | 71.4 | monitoring |
|                                       |         |      |     |     |    |      |      | WFP        |
|                                       |         |      |     |     |    |      |      | programme  |
|                                       |         |      |     |     |    |      |      | monitoring |
|                                       |         |      |     |     |    |      |      | WFP        |
|                                       |         |      |     |     |    |      |      | programme  |
|                                       |         |      |     |     |    |      |      | monitoring |

### **Outcome Results**

Activity 10: Provide technical expertise to Government and partners to plan and coordinate work for zero hunger, including early warning, preparedness and food security and nutrition response, national nutrition-sensitive, shock-responsive and gender-responsive safety net systems, and provide common management of information technology, warehouses and delivery corridors.

| Outcome Indicator                                                                                                                                                                            | Sex     | Baseline | End-CSP<br>Target | 2022<br>Target | 2022<br>Follow-up | 2021<br>Follow-up | 2020<br>Follow-up | source            |
|----------------------------------------------------------------------------------------------------------------------------------------------------------------------------------------------|---------|----------|-------------------|----------------|-------------------|-------------------|-------------------|-------------------|
| <b>Target Group</b> : Government and partners - <b>Location</b> : Cameroon - <b>Modality</b> : Capacity Strengthening - <b>Subactivity</b> : Institutional capacity strengthening activities |         |          |                   |                |                   |                   |                   |                   |
| Number of national food security and<br>nutrition policies, programmes and<br>system components enhanced as a<br>result of WFP capacity strengthening<br>(new)                               | Overall | 0        | ≥10               | ≥10            | 3                 | 3                 | 3                 | Secondary<br>data |
| User satisfaction rate                                                                                                                                                                       | Overall | 80       | ≥100              | ≥100           | 90                | 90                | 90                | Secondary<br>data |

## **Outcome Results**

Activity 12: Provide safe and reliable air services for the humanitarian community and development partners until alternatives are available.

| Outcome Indicator                                                                                             | Sex     | Baseline | End-CSP<br>Target | 2022<br>Target | 2022<br>Follow-up | 2021<br>Follow-up | 2020<br>Follow-up | source                   |  |  |
|---------------------------------------------------------------------------------------------------------------|---------|----------|-------------------|----------------|-------------------|-------------------|-------------------|--------------------------|--|--|
| Target Group: Humanitarian Community - Location: Cameroon - Modality: - Subactivity: Humanitarian Air Service |         |          |                   |                |                   |                   |                   |                          |  |  |
| User satisfaction rate                                                                                        | Overall | 83       | ≥95               | ≥95            | 93                | 93                | 85                | WFP programme monitoring |  |  |

# **Cross-cutting Indicators**

# Progress towards gender equality indicators

| Improved ger                                                                                                                                                                                                  | nder equality | and women's          | s empowerm           | ent among V            | VFP-assisted      | population        |                   |                                |
|---------------------------------------------------------------------------------------------------------------------------------------------------------------------------------------------------------------|---------------|----------------------|----------------------|------------------------|-------------------|-------------------|-------------------|--------------------------------|
| Activity 01: Provide unconditional food households affected by disaster.                                                                                                                                      | assistance w  | ith accompan         | ying social a        | and behaviou           | ıral change c     | ommunicatio       | on for vulner     | able                           |
| CrossCutting Indicator                                                                                                                                                                                        | Sex           | Baseline             | End-CSP<br>Target    | 2022 Target            | 2022<br>Follow-up | 2021<br>Follow-up | 2020<br>Follow-up | source                         |
| Target Group: All group & all Activities - Lo                                                                                                                                                                 | ocation: Cam  | eroon - <b>Modal</b> | ity: Subac           | <b>tivity</b> : Genera | al Distribution   |                   |                   |                                |
| Proportion of food assistance<br>decision-making entity – committees,<br>boards, teams, etc. – members who are<br>women                                                                                       | Overall       | 30                   | ≥50                  | ≥50                    | 39                | 39                | 41                | WFP<br>programme<br>monitoring |
| Target Group: All - Location: Cameroon -                                                                                                                                                                      | Modality:     | Subactivity: G       | ieneral Distril      | oution                 |                   |                   |                   |                                |
| Proportion of food assistance<br>decision-making entity – committees,<br>boards, teams, etc. – members who are<br>women                                                                                       | Overall       | 20                   |                      |                        | 39                | 39                | 41                | Secondary<br>data              |
| Target Group: Host Population - Location                                                                                                                                                                      | : Cameroon -  | Modality: Cas        | sh - <b>Subactiv</b> | <b>ity</b> : General D | istribution       |                   |                   |                                |
| Proportion of households where women,<br>men, or both women and men make<br>decisions on the use of<br>food/cash/vouchers, disaggregated by<br>transfer modality - Decisions jointly made<br>by women and men | Overall       | 29.5                 | ≥60                  | ≥60                    | 40                | 40.2              |                   | WFP<br>programme<br>monitoring |
| Proportion of households where women,<br>men, or both women and men make<br>decisions on the use of<br>food/cash/vouchers, disaggregated by<br>transfer modality - Decisions made by<br>men                   | Overall       | 45.6                 | ≤40                  | ≤40                    | 5                 | 5                 |                   | WFP<br>programme<br>monitoring |
| Proportion of households where women,<br>men, or both women and men make<br>decisions on the use of<br>food/cash/vouchers, disaggregated by<br>transfer modality - Decisions made by<br>women                 | Overall       | 24.9                 | ≤40                  | ≤40                    | 55                | 54.8              |                   | WFP<br>programme<br>monitoring |
| Target Group: Host Population - Location                                                                                                                                                                      | : Cameroon -  | Modality: Foo        | od - <b>Subactiv</b> | <b>ity</b> : General D | istribution       |                   |                   |                                |
| Proportion of households where women, men, or both women and men make decisions on the use of food/cash/vouchers, disaggregated by transfer modality - Decisions jointly made by women and men                | Overall       | 50.4                 | ≥60                  | ≥60                    | 53                | 53                | 41.4              | WFP<br>programme<br>monitoring |
| Proportion of households where women,<br>men, or both women and men make<br>decisions on the use of<br>food/cash/vouchers, disaggregated by<br>transfer modality - Decisions made by<br>men                   | Overall       | 17.4                 | ≤40                  | ≤40                    | 5                 | 5.4               | 9.4               | WFP<br>programme<br>monitoring |

| Proportion of households where women, men, or both women and men make decisions on the use of food/cash/vouchers, disaggregated by transfer modality - Decisions made by women                 | Overall                 | 32.2                   | ≤40                   | ≤40          | 42            | 41.6    | 49.2 | WFP<br>programme<br>monitoring |  |
|------------------------------------------------------------------------------------------------------------------------------------------------------------------------------------------------|-------------------------|------------------------|-----------------------|--------------|---------------|---------|------|--------------------------------|--|
| Target Group: Host Population - Location                                                                                                                                                       | : Cameroon -            | Modality: Va           | ue Voucher -          | Subactivity: | General Distr | ibution |      |                                |  |
| Proportion of households where women, men, or both women and men make decisions on the use of food/cash/vouchers, disaggregated by transfer modality - Decisions jointly made by women and men | Overall                 | 39.2                   | ≥60                   | ≥60          |               |         | 39.2 | WFP<br>programme<br>monitoring |  |
| Proportion of households where women, men, or both women and men make decisions on the use of food/cash/vouchers, disaggregated by transfer modality - Decisions made by men                   | Overall                 | 27                     | ≤40                   | ≤40          |               |         | 27   | WFP<br>programme<br>monitoring |  |
| Proportion of households where women, men, or both women and men make decisions on the use of food/cash/vouchers, disaggregated by transfer modality - Decisions made by women                 | Overall                 | 33.8                   | ≤40                   | ≤40          |               |         | 33.8 | WFP<br>programme<br>monitoring |  |
| Target Group: IDPs - Location: Cameroon                                                                                                                                                        | n - <b>Modality</b> : ( | Cash - <b>Subact</b> i | <b>vity</b> : General | Distribution |               |         |      |                                |  |
| Proportion of households where women, men, or both women and men make decisions on the use of food/cash/vouchers, disaggregated by transfer modality - Decisions jointly made by women and men | Overall                 | 42.7                   | ≥60                   | ≥60          | 46            | 46.6    |      | WFP<br>programme<br>monitoring |  |
| Proportion of households where women,<br>men, or both women and men make<br>decisions on the use of<br>food/cash/vouchers, disaggregated by<br>transfer modality - Decisions made by<br>men    | Overall                 | 37.1                   | ≤40                   | ≤40          | 39            | 39.8    |      | WFP<br>programme<br>monitoring |  |
| Proportion of households where women, men, or both women and men make decisions on the use of food/cash/vouchers, disaggregated by transfer modality - Decisions made by women                 | Overall                 | 20.2                   | ≤40                   | ≤40          | 13            | 13.7    |      | WFP<br>programme<br>monitoring |  |
| Target Group: IDPs - Location: Cameroon - Modality: Food - Subactivity: General Distribution                                                                                                   |                         |                        |                       |              |               |         |      |                                |  |
| Proportion of households where women, men, or both women and men make decisions on the use of food/cash/vouchers, disaggregated by transfer modality - Decisions jointly made by women and men | Overall                 | 21.8                   | ≥60                   | ≥60          | 44            | 44      | 35.9 | WFP<br>programme<br>monitoring |  |
| Proportion of households where women, men, or both women and men make decisions on the use of food/cash/vouchers, disaggregated by transfer modality - Decisions made by men                   | Overall                 | 30.7                   | ≤40                   | ≤40          | 22            | 11.6    | 19.6 | WFP<br>programme<br>monitoring |  |
|                                                                                                                                                                                                |                         |                        |                       |              |               |         |      |                                |  |

| Proportion of households where women, men, or both women and men make decisions on the use of food/cash/vouchers, disaggregated by transfer modality - Decisions made by women                 | Overall              | 47.5            | ≤40                   | ≤40             | 44        | 44.4 | 44.4 | WFP<br>programme<br>monitoring |  |
|------------------------------------------------------------------------------------------------------------------------------------------------------------------------------------------------|----------------------|-----------------|-----------------------|-----------------|-----------|------|------|--------------------------------|--|
| Target Group: IDPs - Location: Cameroon                                                                                                                                                        | - Modality: \        | /alue Voucher   | - Subactivity         | : General Dist  | tribution |      |      |                                |  |
| Proportion of households where women, men, or both women and men make decisions on the use of food/cash/vouchers, disaggregated by transfer modality - Decisions jointly made by women and men | Overall              | 45.6            | ≥60                   | ≥60             |           | 43.7 | 45.6 | WFP<br>programme<br>monitoring |  |
| Proportion of households where women, men, or both women and men make decisions on the use of food/cash/vouchers, disaggregated by transfer modality - Decisions made by men                   | Overall              | 18.8            | ≤40                   | ≤40             |           | 21.8 | 18.8 | WFP<br>programme<br>monitoring |  |
| Proportion of households where women, men, or both women and men make decisions on the use of food/cash/vouchers, disaggregated by transfer modality - Decisions made by women                 | Overall              | 35.6            | ≤40                   | ≤40             |           | 34.5 | 35.6 | WFP<br>programme<br>monitoring |  |
| Target Group: Refugees - Location: Came                                                                                                                                                        | eroon - <b>Modal</b> | ity: Cash - Sub | <b>activity</b> : Ger | neral Distribut | tion      |      |      |                                |  |
| Proportion of households where women, men, or both women and men make decisions on the use of food/cash/vouchers, disaggregated by transfer modality - Decisions jointly made by women and men | Overall              | 47.6            | ≥60                   | ≥60             | 31        | 30.5 |      | WFP<br>programme<br>monitoring |  |
| Proportion of households where women,<br>men, or both women and men make<br>decisions on the use of<br>food/cash/vouchers, disaggregated by<br>transfer modality - Decisions made by<br>men    | Overall              | 13.5            | ≤40                   | ≤40             | 18        | 18.2 |      | WFP<br>programme<br>monitoring |  |
| Proportion of households where women, men, or both women and men make decisions on the use of food/cash/vouchers, disaggregated by transfer modality - Decisions made by women                 | Overall              | 39              | ≤40                   | ≤40             | 51        | 51.4 |      | WFP<br>programme<br>monitoring |  |
| Target Group: Refugees - Location: Cameroon - Modality: Food - Subactivity: General Distribution                                                                                               |                      |                 |                       |                 |           |      |      |                                |  |
| Proportion of households where women, men, or both women and men make decisions on the use of food/cash/vouchers, disaggregated by transfer modality - Decisions jointly made by women and men | Overall              | 44.2            | ≥60                   | ≥60             | 46        | 46.2 | 48.2 | WFP<br>programme<br>monitoring |  |
| Proportion of households where women, men, or both women and men make decisions on the use of food/cash/vouchers, disaggregated by transfer modality - Decisions made by men                   | Overall              | 15              | ≤40                   | ≤40             | 17        | 16.9 | 23.5 | WFP<br>programme<br>monitoring |  |
|                                                                                                                                                                                                |                      |                 |                       |                 |           |      |      |                                |  |

| Proportion of households where women, men, or both women and men make decisions on the use of food/cash/vouchers, disaggregated by transfer modality - Decisions made by women                 | Overall                   | 40.9                   | ≤40                     | ≤40                     | 37                | 36.9              | 28.3              | WFP<br>programme<br>monitoring                      |
|------------------------------------------------------------------------------------------------------------------------------------------------------------------------------------------------|---------------------------|------------------------|-------------------------|-------------------------|-------------------|-------------------|-------------------|-----------------------------------------------------|
| Target Group: Refugees - Location: Came                                                                                                                                                        | roon - <b>Modal</b>       | <b>ity</b> : Value Vou | cher - <b>Subact</b>    | : <b>ivity</b> : Genera | l Distribution    |                   |                   |                                                     |
| Proportion of households where women, men, or both women and men make decisions on the use of food/cash/vouchers, disaggregated by transfer modality - Decisions jointly made by women and men | Overall                   | 44.5                   | ≥60                     | ≥60                     | 39                | 39.9              | 44.5              | WFP<br>programme<br>monitoring                      |
| Proportion of households where women, men, or both women and men make decisions on the use of food/cash/vouchers, disaggregated by transfer modality - Decisions made by men                   | Overall                   | 16.9                   | ≤40                     | ≤40                     | 17                | 17                | 16.9              | WFP<br>programme<br>monitoring                      |
| Proportion of households where women, men, or both women and men make decisions on the use of food/cash/vouchers, disaggregated by transfer modality - Decisions made by women                 | Overall                   | 38.6                   | ≤40                     | ≤40                     | 43                | 43.1              | 38.6              | WFP<br>programme<br>monitoring                      |
| Target Group: Returnees - Location: Cam                                                                                                                                                        | eroon - <b>Moda</b>       | ility: Food - Su       | ı <b>bactivity</b> : Ge | eneral Distribu         | ution             |                   |                   |                                                     |
| Proportion of households where women, men, or both women and men make decisions on the use of food/cash/vouchers, disaggregated by transfer modality - Decisions jointly made by women and men | Overall                   | 38.2                   | ≥60                     | ≥60                     | 48                | 48.7              | 38.2              | WFP<br>programme<br>monitoring                      |
| Proportion of households where women, men, or both women and men make decisions on the use of food/cash/vouchers, disaggregated by transfer modality - Decisions made by men                   | Overall                   | 13.6                   | ≤40                     | ≤40                     | 8                 | 8.3               | 13.6              | WFP<br>programme<br>monitoring                      |
| Proportion of households where women, men, or both women and men make decisions on the use of food/cash/vouchers, disaggregated by transfer modality - Decisions made by women                 | Overall                   | 48.2                   | ≤40                     | ≤40                     | 43                | 43                | 48.2              | WFP<br>programme<br>monitoring                      |
| Activity 02: Provide school feeding and                                                                                                                                                        | a home-grow               | n school feed          | ing pilot for           | primary sch             | ool children i    | n target regi     | ons.              |                                                     |
| CrossCutting Indicator                                                                                                                                                                         | Sex                       | Baseline               | End-CSP<br>Target       | 2022 Target             | 2022<br>Follow-up | 2021<br>Follow-up | 2020<br>Follow-up | source                                              |
| Target Group: All - Location: Cameroon -                                                                                                                                                       | Modality: 9               | <b>Subactivity</b> : S | chool feeding           | g (on-site)             |                   |                   |                   |                                                     |
| Type of transfer (food, cash, voucher, no compensation) received by participants in WFP activities, disaggregated by sex and type of activity                                                  | Female<br>Male<br>Overall | 43<br>57<br>100        | ≥50<br>≥50<br>≥100      | ≥50<br>≥50<br>≥100      | 41<br>59<br>100   | 41<br>59<br>100   | 41<br>59<br>100   | WFP programme monitoring - WFP programme monitoring |
| Target Group: All - Location: Cameroon -                                                                                                                                                       | Modality: S               | <b>Subactivity</b> : S | chool feeding           | g (take-home i          | rations)          |                   |                   | 3                                                   |

| Type of transfer (food, cash, voucher, no                                          | Female        | 56              | ≥50                    | ≥50                     | 53             | 53            |                | WFP                     |
|------------------------------------------------------------------------------------|---------------|-----------------|------------------------|-------------------------|----------------|---------------|----------------|-------------------------|
| compensation) received by participants in                                          | Male          | 44              | ≥50                    | ≥50                     | 47             | 47            |                | programme               |
| WFP activities, disaggregated by sex and                                           | Overall       | 100             | ≥100                   | ≥100                    | 100            | 100           |                | monitoring              |
| type of activity                                                                   |               |                 |                        |                         |                |               |                | -                       |
| Activity 03: Provide targeted seasonal f                                           | nod assistan  | re to food-ins  | ecure host n           | onulations d            | uring lean se  | easons to add | lress short-te | erm hunger              |
| gaps.                                                                              | 500 U3313tu11 | .c to 1000 iiis | ccurc nost p           | opulations a            | uring icum sc  | asons to duc  |                |                         |
| CrossCutting Indicator                                                             | Sex           | Baseline        | End-CSP                | 2022 Target             | 2022           | 2021          | 2020           | source                  |
| Ü                                                                                  |               |                 | Target                 | O O                     | Follow-up      | Follow-up     | Follow-up      |                         |
| Target Group: All - Location: Cameroon -                                           | Modality: :   | Subactivity: (  | eneral Distrib         | oution                  |                |               |                |                         |
| Type of transfer (food, cash, voucher, no                                          | Female        | 52              | ≥50                    | ≥50                     | 54             | 54            | 56             | WFP                     |
| compensation) received by participants in                                          | Male          | 48              | ≥50                    | ≥50                     | 45             | 46            | 44             | programme               |
| WFP activities, disaggregated by sex and                                           | Overall       | 100             | ≥100                   | ≥100                    | 100            | 100           | 100            | monitoring              |
| type of activity                                                                   |               |                 |                        |                         |                |               |                | WFP                     |
|                                                                                    |               |                 |                        |                         |                |               |                | programme<br>monitoring |
|                                                                                    |               |                 |                        |                         |                |               |                | WFP                     |
|                                                                                    |               |                 |                        |                         |                |               |                | programme               |
|                                                                                    |               |                 |                        |                         |                |               |                | monitoring              |
| Activity 04: Provide food assistance to s                                          | upport early  | recovery and    | l community            | resilience, e           | nvironmenta    | l protection  | and adaptati   | ion in target           |
| communities.                                                                       |               |                 |                        |                         |                |               |                |                         |
| CrossCutting Indicator                                                             | Sex           | Baseline        | End-CSP                | 2022 Target             | 2022           | 2021          | 2020           | source                  |
|                                                                                    |               |                 | Target                 |                         | Follow-up      | Follow-up     | Follow-up      |                         |
| Target Group: All - Location: Cameroon -                                           | -             | Subactivity: F  |                        |                         |                |               |                |                         |
| Type of transfer (food, cash, voucher, no                                          | Female        | 53              | ≥50                    | ≥50                     | 59             | 59            | 54             | -                       |
| compensation) received by participants in WFP activities, disaggregated by sex and | Overall       | 47<br>100       | ≥50<br>≥100            | ≥50<br>≥100             | 41<br>100      | 41<br>100     | 46<br>100      | WFP programme           |
| type of activity                                                                   | Overall       | 100             | 2100                   | 2100                    | 100            | 100           | 100            | monitoring              |
|                                                                                    |               |                 |                        |                         |                |               |                | -                       |
| Target Group: Host Population - Location                                           | : Cameroon -  | Modality: :     | Subactivity: F         | ood assistan            | ce for asset   |               |                |                         |
| Proportion of households where women,                                              | Overall       |                 |                        |                         | 38             |               |                | WFP                     |
| men, or both women and men make                                                    |               |                 |                        |                         |                |               |                | programme               |
| decisions on the use of                                                            |               |                 |                        |                         |                |               |                | monitoring              |
| food/cash/vouchers, disaggregated by                                               |               |                 |                        |                         |                |               |                |                         |
| transfer modality - Decisions jointly made<br>by women and men                     |               |                 |                        |                         |                |               |                |                         |
| Proportion of households where women,                                              | Overall       |                 |                        |                         | 37             |               |                | WFP                     |
| men, or both women and men make                                                    | Overall       |                 |                        |                         | 37             |               |                | programme               |
| decisions on the use of                                                            |               |                 |                        |                         |                |               |                | monitoring              |
| food/cash/vouchers, disaggregated by                                               |               |                 |                        |                         |                |               |                |                         |
| transfer modality - Decisions made by                                              |               |                 |                        |                         |                |               |                |                         |
| men                                                                                |               |                 |                        |                         |                |               |                |                         |
| Proportion of households where women,                                              | Overall       |                 |                        |                         | 25             |               |                | WFP                     |
| men, or both women and men make decisions on the use of                            |               |                 |                        |                         |                |               |                | programme<br>monitoring |
| food/cash/vouchers, disaggregated by                                               |               |                 |                        |                         |                |               |                | monitoring              |
| transfer modality - Decisions made by                                              |               |                 |                        |                         |                |               |                |                         |
| women                                                                              |               |                 |                        |                         |                |               |                |                         |
| Target Group: Host Population - Location                                           | : Cameroon -  | Modality: Foo   | od - <b>Subactiv</b> i | i <b>ty</b> : Food assi | stance for ass | et            |                |                         |
| Proportion of households where women,                                              | Overall       | 40.9            | ≥60                    | ≥60                     | 38             | 38.4          | 34.9           | WFP                     |
| men, or both women and men make                                                    |               |                 |                        |                         |                |               |                | programme               |
| decisions on the use of                                                            |               |                 |                        |                         |                |               |                | monitoring              |
| food/cash/vouchers, disaggregated by                                               |               |                 |                        |                         |                |               |                |                         |
| transfer modality - Decisions jointly made<br>by women and men                     |               |                 |                        |                         |                |               |                |                         |
| by women and men                                                                   |               |                 |                        |                         |                |               |                |                         |

| decisions on the use of food/cash/vouchers, disaggregated by transfer modality - Decisions made by men  Proportion of households where women, men, or both women and men make decisions on the use of food/cash/vouchers, disaggregated by transfer modality - Decisions made by women  Target Group: Host Population - Location: Cameroon - Modality: Value Voucher - Subactivity: Food assistance for asset  Proportion of households where women, men, or both women and men make  Overall  41.2 ≥60 ≥60 | WFP<br>ramme<br>nitoring |
|-------------------------------------------------------------------------------------------------------------------------------------------------------------------------------------------------------------------------------------------------------------------------------------------------------------------------------------------------------------------------------------------------------------------------------------------------------------------------------------------------------------|--------------------------|
| men, or both women and men make decisions on the use of food/cash/vouchers, disaggregated by transfer modality - Decisions made by women  Target Group: Host Population - Location: Cameroon - Modality: Value Voucher - Subactivity: Food assistance for asset  Proportion of households where women, men, or both women and men make                                                                                                                                                                      |                          |
| Proportion of households where women, men, or both women and men make  Overall  41.2 ≥60 ≥60 prog                                                                                                                                                                                                                                                                                                                                                                                                           | WFP<br>ramme<br>nitoring |
| men, or both women and men make prog                                                                                                                                                                                                                                                                                                                                                                                                                                                                        |                          |
| food/cash/vouchers, disaggregated by transfer modality - Decisions jointly made by women and men                                                                                                                                                                                                                                                                                                                                                                                                            | WFP<br>ramme<br>nitoring |
|                                                                                                                                                                                                                                                                                                                                                                                                                                                                                                             | WFP<br>ramme<br>nitoring |
|                                                                                                                                                                                                                                                                                                                                                                                                                                                                                                             | WFP<br>ramme<br>nitoring |
| Target Group: IDPs - Location: Cameroon - Modality: Value Voucher - Subactivity: Food assistance for asset                                                                                                                                                                                                                                                                                                                                                                                                  |                          |
|                                                                                                                                                                                                                                                                                                                                                                                                                                                                                                             | WFP<br>ramme<br>nitoring |
|                                                                                                                                                                                                                                                                                                                                                                                                                                                                                                             | WFP<br>ramme<br>nitoring |
|                                                                                                                                                                                                                                                                                                                                                                                                                                                                                                             | WFP<br>ramme<br>nitoring |
| Target Group: Refugees - Location: Cameroon - Modality: Food - Subactivity: Food assistance for asset                                                                                                                                                                                                                                                                                                                                                                                                       |                          |
|                                                                                                                                                                                                                                                                                                                                                                                                                                                                                                             | WFP<br>ramme<br>nitoring |

| Proportion of households where women, men, or both women and men make decisions on the use of food/cash/vouchers, disaggregated by transfer modality - Decisions made by men   | Overall | 18.6 | ≤40 | ≤40           | 34          | 34.2           | 34.2         | WFP programme monitoring       |
|--------------------------------------------------------------------------------------------------------------------------------------------------------------------------------|---------|------|-----|---------------|-------------|----------------|--------------|--------------------------------|
| Proportion of households where women, men, or both women and men make decisions on the use of food/cash/vouchers, disaggregated by transfer modality - Decisions made by women | Overall | 54.2 | ≤40 | ≤40           | 28          | 28.1           | 24.5         | WFP<br>programme<br>monitoring |
| Activity 06: Implement Malnutrition pre                                                                                                                                        |         |      | •   | /l treatment, | Care takers | of children in | n undertakin | g treatment                    |

for SAM, Food by prescription for ART patients, and strengthening capacity.

|                                                                                                                                                                                                |                           | _                     |                        |                    |                   |                   |                   |                                                                  |
|------------------------------------------------------------------------------------------------------------------------------------------------------------------------------------------------|---------------------------|-----------------------|------------------------|--------------------|-------------------|-------------------|-------------------|------------------------------------------------------------------|
| CrossCutting Indicator                                                                                                                                                                         | Sex                       | Baseline              | End-CSP<br>Target      | 2022 Target        | 2022<br>Follow-up | 2021<br>Follow-up | 2020<br>Follow-up | source                                                           |
| Target Group: All - Location: Cameroon -                                                                                                                                                       | Modality: \$              | Subactivity:          | IIV/TB Care&t          | reatment;          |                   |                   |                   |                                                                  |
| Type of transfer (food, cash, voucher, no compensation) received by participants in WFP activities, disaggregated by sex and type of activity                                                  | Female<br>Male<br>Overall | 73<br>27<br>100       | ≥50<br>≥50<br>≥100     | ≥50<br>≥50<br>≥100 | 75<br>25<br>100   | 75<br>25<br>100   | 73<br>27<br>100   | WFP<br>programme<br>monitoring<br>WFP<br>programme<br>monitoring |
| Target Group: All - Location: Cameroon -                                                                                                                                                       | Modality: S               | Subactivity: P        | revention of a         | acute malnutr      | ition             |                   |                   |                                                                  |
| Type of transfer (food, cash, voucher, no compensation) received by participants in WFP activities, disaggregated by sex and type of activity                                                  | Female<br>Male<br>Overall | 51<br>49<br>100       | ≥50<br>≥50<br>≥100     | ≥50<br>≥50<br>≥100 | 54<br>46<br>100   | 54<br>46<br>100   | 56<br>44<br>100   | -<br>-<br>-                                                      |
| Target Group: All - Location: Cameroon -                                                                                                                                                       | Modality: Foo             | od - <b>Subactivi</b> | <b>ty</b> : Prevention | n of acute ma      | Inutrition        |                   |                   |                                                                  |
| Proportion of households where women, men, or both women and men make decisions on the use of food/cash/vouchers, disaggregated by transfer modality - Decisions jointly made by women and men | Overall                   | 16.1                  |                        |                    | 33                | 33.1              | 22.9              | WFP<br>programme<br>monitoring                                   |
| Proportion of households where women, men, or both women and men make decisions on the use of food/cash/vouchers, disaggregated by transfer modality - Decisions made by men                   | Overall                   | 7.5                   |                        |                    | 16                | 16.7              | 5.3               | WFP<br>programme<br>monitoring                                   |
| Proportion of households where women, men, or both women and men make decisions on the use of food/cash/vouchers, disaggregated by transfer modality - Decisions made by women                 | Overall                   | 76.3                  |                        |                    | 50                | 50.1              | 71.8              | WFP<br>programme<br>monitoring                                   |

#### **Protection indicators**

Affected populations are able to benefit from WFP programmes in a manner that ensures and promotes their safety, dignity and integrity Activity 01: Provide unconditional food assistance with accompanying social and behavioural change communication for vulnerable households affected by disaster. 2022 Target CrossCutting Indicator Sex Baseline **End-CSP** 2022 2021 2020 source Follow-up **Target** Follow-up Follow-up Target Group: Host Population - Location: Cameroon - Modality: Cash - Subactivity: General Distribution Proportion of targeted people having Female 100 ≥100 ≥100 45 45.3 WFP 92.4 47 unhindered access to WFP programmes Male ≥100 ≥100 47.3 programme 46 (new) - -Overall 95 ≥100 ≥100 46.1 monitoring WFP programme monitoring WFP programme monitoring Proportion of targeted people receiving Female 96.6 ≥100 ≥100 90 90.5 WFP assistance without safety challenges 100 ≥100 ≥100 94 94.6 Male programme Overall 98.8 ≥100 ≥100 92 92.2 (new) - monitoring WFP programme monitoring WFP programme monitoring Proportion of targeted people who report | Female 72.6 ≥90 ≥90 80 80.5 WFP that WFP programmes are dignified (new) Male 79.1 ≥90 ≥90 81 81.4 programme Overall 76.8 ≥90 ≥90 80 80.9 monitoring WFP programme monitoring WFP programme monitoring Target Group: Host Population - Location: Cameroon - Modality: Food - Subactivity: General Distribution Proportion of targeted people having Female 98.8 ≥100 ≥100 86 86 WFP unhindered access to WFP programmes ≥100 82 82.2 Male 100 >100 programme 99.7 (new) - -Overall ≥100 ≥100 83 83.8 monitoring WFP programme monitoring WFP programme monitoring Proportion of targeted people receiving Female 98.8 ≥100 ≥100 87 87.4 96.2 WFP assistance without safety challenges 89 89.5 Male 99 ≥100 ≥100 98.2 programme (new) - -Overall 99 ≥100 ≥100 88 88.6 97.4 monitoring WFP programme monitoring WFP programme monitoring

| Proportion of targeted people who report that WFP programmes are dignified (new)       Female       77.1       ≥90       ≥90       63       63.6       69.3          Male       71.9       ≥90       ≥90       69       69.1       72.7          Overall       73.9       ≥90       ≥90       66       66.8       71.3 | WFP<br>programme<br>monitoring<br>WFP<br>programme<br>monitoring |
|------------------------------------------------------------------------------------------------------------------------------------------------------------------------------------------------------------------------------------------------------------------------------------------------------------------------|------------------------------------------------------------------|
|                                                                                                                                                                                                                                                                                                                        | monitoring<br>WFP<br>programme                                   |
| Overall /3.9 ≥90 ≥90 66 66.8 /1.3                                                                                                                                                                                                                                                                                      | WFP                                                              |
|                                                                                                                                                                                                                                                                                                                        | programme                                                        |
|                                                                                                                                                                                                                                                                                                                        |                                                                  |
|                                                                                                                                                                                                                                                                                                                        |                                                                  |
|                                                                                                                                                                                                                                                                                                                        | WFP                                                              |
|                                                                                                                                                                                                                                                                                                                        | programme                                                        |
|                                                                                                                                                                                                                                                                                                                        | monitoring                                                       |
| Target Group: Host Population - Location: Cameroon - Modality: Value Voucher - Subactivity: General Distribution                                                                                                                                                                                                       |                                                                  |
| Proportion of targeted people having Female 97.6 ≥100 ≥100                                                                                                                                                                                                                                                             | WFP                                                              |
| unhindered access to WFP programmes Male 97 ≥100 ≥100                                                                                                                                                                                                                                                                  | programme                                                        |
| (new) Overall 97.4 ≥100 ≥100                                                                                                                                                                                                                                                                                           | monitoring                                                       |
|                                                                                                                                                                                                                                                                                                                        | WFP                                                              |
|                                                                                                                                                                                                                                                                                                                        | programme<br>monitoring                                          |
|                                                                                                                                                                                                                                                                                                                        | WFP                                                              |
|                                                                                                                                                                                                                                                                                                                        | programme                                                        |
|                                                                                                                                                                                                                                                                                                                        | monitoring                                                       |
| Proportion of targeted people receiving Female 91.8 ≥100 ≥100 91.8                                                                                                                                                                                                                                                     | WFP                                                              |
| assistance without safety challenges Male 97.1 ≥100 ≥100                                                                                                                                                                                                                                                               | programme                                                        |
| (new) Overall 94.1 ≥100 ≥100 94.1                                                                                                                                                                                                                                                                                      | monitoring                                                       |
|                                                                                                                                                                                                                                                                                                                        | WFP                                                              |
|                                                                                                                                                                                                                                                                                                                        | programme<br>monitoring                                          |
|                                                                                                                                                                                                                                                                                                                        | WFP                                                              |
|                                                                                                                                                                                                                                                                                                                        | programme                                                        |
|                                                                                                                                                                                                                                                                                                                        | monitoring                                                       |
| Proportion of targeted people who report Female 71.4 $\geq 90$ $\geq 90$ 71.4                                                                                                                                                                                                                                          | WFP                                                              |
| that WFP programmes are dignified (new) Male 67.9 ≥90 ≥90                                                                                                                                                                                                                                                              | programme                                                        |
| Overall 69.9 ≥90 ≥90 69.9                                                                                                                                                                                                                                                                                              | monitoring                                                       |
|                                                                                                                                                                                                                                                                                                                        | WFP programme                                                    |
|                                                                                                                                                                                                                                                                                                                        | monitoring                                                       |
|                                                                                                                                                                                                                                                                                                                        | WFP                                                              |
|                                                                                                                                                                                                                                                                                                                        | programme                                                        |
|                                                                                                                                                                                                                                                                                                                        | monitoring                                                       |
| Target Group: IDPs - Location: Cameroon - Modality: Cash - Subactivity: General Distribution                                                                                                                                                                                                                           |                                                                  |
| Proportion of targeted people having Female 100 ≥100 ≥100 55 55.9                                                                                                                                                                                                                                                      | WFP                                                              |
| unhindered access to WFP programmes Male 100 ≥100 ≥100 65 65.5                                                                                                                                                                                                                                                         | programme                                                        |
| (new) Overall 100 ≥100 ≤100 61 61                                                                                                                                                                                                                                                                                      | monitoring<br>WFP                                                |
|                                                                                                                                                                                                                                                                                                                        | programme                                                        |
|                                                                                                                                                                                                                                                                                                                        | monitoring                                                       |
|                                                                                                                                                                                                                                                                                                                        | WFP                                                              |
|                                                                                                                                                                                                                                                                                                                        | programme                                                        |
|                                                                                                                                                                                                                                                                                                                        | monitoring                                                       |
| Proportion of targeted people receiving Female 100 ≥100 ≥100 98 98.7                                                                                                                                                                                                                                                   | WFP                                                              |
|                                                                                                                                                                                                                                                                                                                        | programme                                                        |
| assistance without safety challenges Male 99.1 ≥100 ≥100 100 100                                                                                                                                                                                                                                                       |                                                                  |
| assistance without safety challenges Male 99.1 $\geq$ 100 $\geq$ 100 100 (new) Overall 99.4 $\geq$ 100 $\geq$ 100 99 99.4                                                                                                                                                                                              | monitoring                                                       |
|                                                                                                                                                                                                                                                                                                                        | WFP                                                              |
|                                                                                                                                                                                                                                                                                                                        | -                                                                |
|                                                                                                                                                                                                                                                                                                                        | WFP<br>programme                                                 |
|                                                                                                                                                                                                                                                                                                                        | WFP programme monitoring                                         |

| Proportion of targeted people who report   Iemale   98.6   2100   2100   77   78.8   78.8   77   Programmes are dignified (new)   Male   99.1   2100   2100   2100   77   78.8   78.8   78.8   78.8   78.8   78.8   78.8   78.8   78.8   78.8   78.8   78.8   78.8   78.8   78.8   78.8   78.8   78.8   78.8   78.8   78.8   78.8   78.8   78.8   78.8   78.8   78.8   78.8   78.8   78.8   78.8   78.8   78.8   78.8   78.8   78.8   78.8   78.8   78.8   78.8   78.8   78.8   78.8   78.8   78.8   78.8   78.8   78.8   78.8   78.8   78.8   78.8   78.8   78.8   78.8   78.8   78.8   78.8   78.8   78.8   78.8   78.8   78.8   78.8   78.8   78.8   78.8   78.8   78.8   78.8   78.8   78.8   78.8   78.8   78.8   78.8   78.8   78.8   78.8   78.8   78.8   78.8   78.8   78.8   78.8   78.8   78.8   78.8   78.8   78.8   78.8   78.8   78.8   78.8   78.8   78.8   78.8   78.8   78.8   78.8   78.8   78.8   78.8   78.8   78.8   78.8   78.8   78.8   78.8   78.8   78.8   78.8   78.8   78.8   78.8   78.8   78.8   78.8   78.8   78.8   78.8   78.8   78.8   78.8   78.8   78.8   78.8   78.8   78.8   78.8   78.8   78.8   78.8   78.8   78.8   78.8   78.8   78.8   78.8   78.8   78.8   78.8   78.8   78.8   78.8   78.8   78.8   78.8   78.8   78.8   78.8   78.8   78.8   78.8   78.8   78.8   78.8   78.8   78.8   78.8   78.8   78.8   78.8   78.8   78.8   78.8   78.8   78.8   78.8   78.8   78.8   78.8   78.8   78.8   78.8   78.8   78.8   78.8   78.8   78.8   78.8   78.8   78.8   78.8   78.8   78.8   78.8   78.8   78.8   78.8   78.8   78.8   78.8   78.8   78.8   78.8   78.8   78.8   78.8   78.8   78.8   78.8   78.8   78.8   78.8   78.8   78.8   78.8   78.8   78.8   78.8   78.8   78.8   78.8   78.8   78.8   78.8   78.8   78.8   78.8   78.8   78.8   78.8   78.8   78.8   78.8   78.8   78.8   78.8   78.8   78.8   78.8   78.8   78.8   78.8   78.8   78.8   78.8   78.8   78.8   78.8   78.8   78.8   78.8   78.8   78.8   78.8   78.8   78.8   78.8   78.8   78.8   78.8   78.8   78.8   78.8   78.8   78.8   78.8   78.8   78.8   78.8   78.8   78.8   78.8   78.8   78.8   78.8   |                                          |               |                       |                         |               |           |      |      |            |
|-------------------------------------------------------------------------------------------------------------------------------------------------------------------------------------------------------------------------------------------------------------------------------------------------------------------------------------------------------------------------------------------------------------------------------------------------------------------------------------------------------------------------------------------------------------------------------------------------------------------------------------------------------------------------------------------------------------------------------------------------------------------------------------------------------------------------------------------------------------------------------------------------------------------------------------------------------------------------------------------------------------------------------------------------------------------------------------------------------------------------------------------------------------------------------------------------------------------------------------------------------------------------------------------------------------------------------------------------------------------------------------------------------------------------------------------------------------------------------------------------------------------------------------------------------------------------------------------------------------------------------------------------------------------------------------------------------------------------------------------------------------------------------------------------------------------------------------------------------------------------------------------------------------------------------------------------------------------------------------------------------------------------------------------------------------------------------------------------------------------------------|------------------------------------------|---------------|-----------------------|-------------------------|---------------|-----------|------|------|------------|
| Coveral   99   2100   2100   78.8                                                                                                                                                                                                                                                                                                                                                                                                                                                                                                                                                                                                                                                                                                                                                                                                                                                                                                                                                                                                                                                                                                                                                                                                                                                                                                                                                                                                                                                                                                                                                                                                                                                                                                                                                                                                                                                                                                                                                                                                                                                                                             |                                          |               |                       |                         |               |           |      |      | WFP        |
| Target Group: IDPs - Location: Cameroon - Modality: Food - Subactivity: General Distribution                                                                                                                                                                                                                                                                                                                                                                                                                                                                                                                                                                                                                                                                                                                                                                                                                                                                                                                                                                                                                                                                                                                                                                                                                                                                                                                                                                                                                                                                                                                                                                                                                                                                                                                                                                                                                                                                                                                                                                                                                                  | that WFP programmes are dignified (new)  |               |                       |                         |               |           |      |      |            |
| Proportion of targeted people win report   Female   99.4   2100   2100   91   92.2   91.2   WFP programme   Male   100   2100   2100   90   90.9   93.6   programme   monitoring   Proportion of targeted people receiving   Female   99.4   2100   2100   90   90.9   93.6   programme   monitoring   WFP   programme   Male   94.2   2100   290   66.2   78.5   MFP   programme   MFP   programme   MFP   programme   MFP   programme   MFP   programme   MFP   MFP  |                                          | Overall       | 99                    | ≥100                    | ≥100          |           | /8.8 |      |            |
| Target Group: IDPs - Location: Cameroon - Modality: Food - Subactivity: General Distribution                                                                                                                                                                                                                                                                                                                                                                                                                                                                                                                                                                                                                                                                                                                                                                                                                                                                                                                                                                                                                                                                                                                                                                                                                                                                                                                                                                                                                                                                                                                                                                                                                                                                                                                                                                                                                                                                                                                                                                                                                                  |                                          |               |                       |                         |               |           |      |      |            |
| Target Group: IDPs - Location: Cameroon - Modality: Food - Subactivity: General Distribution                                                                                                                                                                                                                                                                                                                                                                                                                                                                                                                                                                                                                                                                                                                                                                                                                                                                                                                                                                                                                                                                                                                                                                                                                                                                                                                                                                                                                                                                                                                                                                                                                                                                                                                                                                                                                                                                                                                                                                                                                                  |                                          |               |                       |                         |               |           |      |      |            |
| Proportion of targeted people having unhindered access to WFP programmes (new)                                                                                                                                                                                                                                                                                                                                                                                                                                                                                                                                                                                                                                                                                                                                                                                                                                                                                                                                                                                                                                                                                                                                                                                                                                                                                                                                                                                                                                                                                                                                                                                                                                                                                                                                                                                                                                                                                                                                                                                                                                                |                                          |               |                       |                         |               |           |      |      | -          |
| Proportion of targeted people having unhindered access to WFP programmes (new)   Proportion of targeted people having unhindered access to WFP programmes (new)   Proportion of targeted people receiving assistance without safety challenges (new)   Proportion of targeted people who report that WFP programmes are dignified (new)   Proportion of targeted people having unhindered access to WFP programmes (new)   Proportion of targeted people who report that WFP programmes are dignified (new)   Proportion of targeted people who report that WFP programmes are dignified (new)   Proportion of targeted people who report that WFP programmes are dignified (new)   Proportion of targeted people who report that WFP programmes are dignified (new)   Proportion of targeted people who report that WFP programmes are dignified (new)   Proportion of targeted people who report that WFP programmes are dignified (new)   Proportion of targeted people who report that WFP programmes are dignified (new)   Proportion of targeted people who report that WFP programmes are dignified (new)   Proportion of targeted people who report that WFP programmes are dignified (new)   Proportion of targeted people who report that WFP programmes are dignified (new)   Proportion of targeted people who report that WFP programmes (new)   Proportion of targeted people who report that                                                   |                                          |               |                       |                         |               |           |      |      | programme  |
| Proportion of targeted people having unhindered access to WFP programmes (new)   WFP programmes (new)   WFP programmes (new)   WFP proportion of targeted people receiving assistance without safety challenges (new)   WFP programmes are dignified (new)   WFP programmes (new)   WFP prog                                                                                                                                                                                                     |                                          |               |                       |                         |               |           |      |      | monitoring |
| unhindered access to WFP programmes (new)         Male (new)         100 (overall)         2100 (overall)         29 (overall)         2100 (overall)         29 (overall)         2100 (overall)         29 (overall)         29 (overall)         2100 (overall)         29 (overall)         29 (overall)         29 (overall)         29 (overall)         29 (overall)         20 (ove                                                                                                                                                                                                                                                                                                                                                                                                                                                                                                                                                                                                                                        | Target Group: IDPs - Location: Cameroor  | - Modality: F | ood - <b>Subact</b> i | i <b>vity</b> : General | Distribution  |           |      |      |            |
| Chew                                                                                                                                                                                                                                                                                                                                                                                                                                                                                                                                                                                                                                                                                                                                                                                                                                                                                                                                                                                                                                                                                                                                                                                                                                                                                                                                                                                                                                                                                                                                                                                                                                                                                                                                                                                                                                                                                                                                                                                                                                                                                                                          | Proportion of targeted people having     | Female        | 99.4                  | ≥100                    | ≥100          | 92        | 92.2 | 91.2 | WFP        |
| Proportion of targeted people receiving assistance without safety challenges (new)   Proportion of targeted people who report   Proportion of targeted people having who were that WFP programmes   Proportion of targeted people having who were   Proportion of targeted people receiving who were   Pr       | unhindered access to WFP programmes      | Male          | 100                   | ≥100                    | ≥100          | 90        |      | 93.6 | programme  |
| Proportion of targeted people receiving assistance without safety challenges (new)   Pemale   99.4   2100   2100   95   95.7   94.7   programme monitoring   WFP programme   99.4   2100   2100   95   95.7   94.7   programme   95.2   WFP   Proportion of targeted people who report   Pemale   85.4   290   290   62.8   80.5   programme   MFP   Programme   Proportion of targeted people who report   Pemale   88.8   290   290   62.8   80.5   programme   MFP         | (new)                                    | Overall       | 99.6                  | ≥100                    | ≥100          | 91        | 91.5 | 92.8 | -          |
| Proportion of targeted people receiving spiral receiving (new)   Proportion of targeted people receiving (new)   Proportion of targeted people who report                                                                                                                                                                                                                                                                                                                                                                                                                                                                                                                                                                                                                                                                                                                                                                                                                                                                                                                                                                                                                                                                                                                                                                                                                                                                                                                                                                                                                                                                                                                                                                                                                                                                                                                                                                                                                                                                                                                                                                     |                                          |               |                       |                         |               |           |      |      |            |
| Proportion of targeted people receiving (new)   Proportion of targeted people receiving (new)   Proportion of targeted people who report                                                                                                                                                                                                                                                                                                                                                                                                                                                                                                                                                                                                                                                                                                                                                                                                                                                                                                                                                                                                                                                                                                                                                                                                                                                                                                                                                                                                                                                                                                                                                                                                                                                                                                                                                                                                                                                                                                                                                                                      |                                          |               |                       |                         |               |           |      |      |            |
| Proportion of targeted people receiving satisfance without safety challenges (new)   Overall   97.3   2100   2100   93   93.8   95.9   WFP                                                                                                                                                                                                                                                                                                                                                                                                                                                                                                                                                                                                                                                                                                                                                                                                                                                                                                                                                                                                                                                                                                                                                                                                                                                                                                                                                                                                                                                                                                                                                                                                                                                                                                                                                                                                                                                                                                                                                                                    |                                          |               |                       |                         |               |           |      |      |            |
| Proportion of targeted people receiving assistance without safety challenges (new)   Proportion of targeted people who report that WFP programmes are dignified (new) -   Proportion of targeted people who report that WFP programmes are dignified (new)   Proportion of targeted people who report that WFP programmes are dignified (new)   Proportion of targeted people who report that WFP programmes are dignified (new)   Proportion of targeted people who report that WFP programmes are dignified (new)   Proportion of targeted people having unbindered access to WFP programmes (new) -   Proportion of targeted people having whele   Proportion of targeted people having (new) -   Proportion of targeted people receiving assistance without safety challenges (new) -   Proportion of targeted people receiving assistance without safety challenges (new) -   Proportion of targeted people receiving assistance without safety challenges (new) -   Proportion of targeted people receiving assistance without safety challenges (new) -   Proportion of targeted people receiving assistance without safety challenges (new) -   Proportion of targeted people receiving assistance without safety challenges (new) -   Proportion of targeted people receiving assistance without safety challenges (new) -   Proportion of targeted people receiving and propo       |                                          |               |                       |                         |               |           |      |      | programme  |
| assistance without safety challenges (new)   Overall   97.3   ≥100   ≥100   95   95.7   94.7   programme (new)   Overall   97.3   ≥100   ≥100   94   94.9   94.9   95.1   monitoring WFP programme monitoring WFP programmes are dignified (new)   Walley   Overall   82.8   ≥90   ≥90   −70.5   74.5   WFP programmes are dignified (new)   Overall   82.8   ≥90   ≥90   −62.8   80.5   programme monitoring WFP programmes are dignified (new)   Overall   82.8   ≥90   ≥90   −62.8   80.5   programme monitoring WFP programmes monitoring WFP programmes monitoring wFP programmes (new)   WFP programmes   Male   95.2   ≥100   ≥100   99   99.1   95.2   WFP programme monitoring wFP programmes   Overall   96.5   ≥100   ≥100   99   99.7   97.2   programme monitoring wFP programmes (new)   WFP programmes   WFP programmes   Overall   96.5   ≥100   ≥100   99   99.7   97.5   monitoring wFP programme monitoring wFP progr                 |                                          |               |                       |                         |               |           |      |      | monitoring |
| (new) - (new)                                                                                                                                                 | Proportion of targeted people receiving  | Female        | 99.4                  | ≥100                    | ≥100          | 93        | 93.8 | 95.9 | WFP        |
| Proportion of targeted people who report that WFP programmes are dignified (new)  **Proportion of targeted people who report that WFP programmes are dignified (new)  **Proportion of targeted people who report that WFP programmes are dignified (new)  **Proportion of targeted people who report that WFP programmes are dignified (new)  **Proportion of targeted people having unhindered access to WFP programmes (new)  **Proportion of targeted people having unhindered access to WFP programmes (new)  **Proportion of targeted people receiving assistance without safety challenges (new)  **Proportion of targeted people receiving assistance without safety challenges (new)  **Proportion of targeted people receiving assistance without safety challenges (new)  **Proportion of targeted people receiving assistance without safety challenges (new)  **Proportion of targeted people receiving assistance without safety challenges (new)  **Proportion of targeted people receiving assistance without safety challenges (new)  **Proportion of targeted people receiving assistance without safety challenges (new)  **Proportion of targeted people receiving assistance without safety challenges (new)  **Proportion of targeted people receiving assistance without safety challenges (new)  **Proportion of targeted people receiving assistance without safety challenges (new)  **Proportion of targeted people receiving assistance without safety challenges (new)  **Proportion of targeted people receiving assistance without safety challenges (new)  **Proportion of targeted people receiving assistance without safety challenges (new)  **Proportion of targeted people receiving assistance without safety challenges (new)  **Proportion of targeted people receiving assistance without safety challenges (new)  **Proportion of targeted people receiving assistance without safety challenges (new)  **Proportion of targeted people receiving assistance without safety challenges (new)  **Proportion of                                                                       | assistance without safety challenges     | Male          | 94.2                  | ≥100                    | ≥100          | 95        | 95.7 | 94.7 | programme  |
| Proportion of targeted people who report Female 85.4 ≥90 ≥90 70.5 74.5 WFP that WFP programmes are dignified (new) Male 78.8 ≥90 ≥90 62.8 80.5 programme monitoring WFP programmes are dignified (new) Male 78.8 ≥90 ≥90 66.2 78.5 monitoring WFP programme (new) WFP proportion of targeted people having unhindered access to WFP programmes (new) WFP proportion of targeted people will be wi      | (new)                                    | Overall       | 97.3                  | ≥100                    | ≥100          | 94        | 94.9 | 95.1 | -          |
| Proportion of targeted people who report Female Name Name Name Name Name Name Name Nam                                                                                                                                                                                                                                                                                                                                                                                                                                                                                                                                                                                                                                                                                                                                                                                                                                                                                                                                                                                                                                                                                                                                                                                                                                                                                                                                                                                                                                                                                                                                                                                                                                                                                                                                                                                                                                                                                                                                                                                                                                        |                                          |               |                       |                         |               |           |      |      |            |
| Proportion of targeted people who report Female 85.4 ≥90 ≥90 70.5 74.5 WFP that WFP programmes are dignified (new)                                                                                                                                                                                                                                                                                                                                                                                                                                                                                                                                                                                                                                                                                                                                                                                                                                                                                                                                                                                                                                                                                                                                                                                                                                                                                                                                                                                                                                                                                                                                                                                                                                                                                                                                                                                                                                                                                                                                                                                                            |                                          |               |                       |                         |               |           |      |      |            |
| Proportion of targeted people who report Female 85.4 ≥90 ≥90 70.5 74.5 WFP that WFP programmes are dignified (new) Male 78.8 ≥90 ≥90 66.2 78.5 programme monitoring WFP programmes are dignified (new) Male 78.8 ≥90 ≥90 66.2 78.5 programme monitoring WFP programme monitoring WFP programme monitoring WFP proportion of targeted people having unhindered access to WFP programmes (new) Proportion of targeted people receiving 84.8 Proportion of targeted people receiving 85.8 Proportion of targeted people receiving 85.8 Proportion of targeted people receiving 86.8 Proportion of targeted people receiving 97.2 Proportion of targeted people receiving 98.6 Proportion of targeted people receiving      |                                          |               |                       |                         |               |           |      |      | -          |
| Proportion of targeted people who report that WFP programmes are dignified (new)  Name of the WFP programme are dignified (new)  Name of the WFP programmes are dignified (new)  Name of the WFP programme are dignified (new)                                                                                                                       |                                          |               |                       |                         |               |           |      |      |            |
| that WFP programmes are dignified (new)  Overall  82.8 \( \) \( \) \( \) \( \) \( \) \( \) \( \) \( \) \( \) \( \) \( \) \( \) \( \) \( \) \( \) \( \) \( \) \( \) \( \) \( \) \( \) \( \) \( \) \( \) \( \) \( \) \( \) \( \) \( \) \( \) \( \) \( \) \( \) \( \) \( \) \( \) \( \) \( \) \( \) \( \) \( \) \( \) \( \) \( \) \( \) \( \) \( \) \( \) \( \) \( \) \( \) \( \) \( \) \( \) \( \) \( \) \( \) \( \) \( \) \( \) \( \) \( \) \( \) \( \) \( \) \( \) \( \) \( \) \( \) \( \) \( \) \( \) \( \) \( \) \( \) \( \) \( \) \( \) \( \) \( \) \( \) \( \) \( \) \( \) \( \) \( \) \( \) \( \) \( \) \( \) \( \) \( \) \( \) \( \) \( \) \( \) \( \) \( \) \( \) \( \) \( \) \( \) \( \) \( \) \( \) \( \) \( \) \( \) \( \) \( \) \( \) \( \) \( \) \( \) \( \) \( \) \( \) \( \) \( \) \( \) \( \) \( \) \( \) \( \) \( \) \( \) \( \) \( \) \( \) \( \) \( \) \( \) \( \) \( \) \( \) \( \) \( \) \( \) \( \) \( \) \( \) \( \) \( \) \( \) \( \) \( \) \( \) \( \) \( \) \( \) \( \) \( \) \( \) \( \) \( \) \( \) \( \) \( \) \( \) \( \) \( \) \( \) \( \) \( \) \( \) \( \) \( \) \( \) \( \) \( \) \( \) \( \) \( \) \( \) \( \) \( \) \( \) \( \) \( \) \( \) \( \) \( \) \( \) \( \) \( \) \( \) \( \) \( \) \( \) \( \) \( \) \( \) \( \) \( \) \( \) \( \) \( \) \( \) \( \) \( \) \( \) \( \) \( \) \( \) \( \) \( \) \( \) \( \) \( \) \( \) \( \) \( \) \( \) \( \) \( \) \( \) \( \) \( \) \( \) \( \) \( \) \( \) \( \) \( \) \( \) \( \) \( \) \( \) \( \) \( \) \( \) \( \) \( \) \( \) \( \) \( \) \( \) \( \) \( \) \( \) \( \) \( \) \( \) \( \) \( \) \( \) \\( \) \( \) \( \) \( \) \( \) \( \) \( \) \( \) \( \) \( \) \( \) \( \) \( \) \( \) \( \) \( \) \( \) \( \) \( \) \( \) \( \) \( \) \( \) \( \) \( \) \( \) \( \) \( \) \( \) \( \) \( \) \( \) \( \) \( \) \( \) \( \) \( \) \( \) \( \) \( \) \( \) \( \) \( \) \( \) \( \) \( \) \( \) \( \) \( \) \( \) \( \) \( \) \( \) \( \) \( \) \( \) \( \) \( \) \( \) \( \) \( \) \( \) \( \) \( \) \( \) \( \) \( \) \( \) \( \) \( \) \( \) \( \) \( \) \( \) \( \) \( \) \( \) \( \) \( \) \( \) \( \) \( \) \( \) \( \) \( \) \   |                                          |               |                       |                         |               |           |      |      | monitoring |
| Target Group: IDPs - Location: Cameroon - Modality: Value Voucher - Subactivity: General Distribution  Proportion of targeted people having (new)  Proportion of targeted people receiving assistance without safety challenges (new)  Proportion of targeted people receiving (new)  Proportion of targeted people receiving (new)  Overall 98.6 ≥100 ≥100 99 99.1 95.2 WFP programme (new) - 2 100 99 99.7 96.5 work programme (new) - 2 100 ≥100 99 99.7 96.5 work programme (new) - 2 100 99 99.7 96.5 were deposited by the programme (new) - 2 100 99 99.7 96.5 were deposited by the programme (new) - 2 100 99 99.7 96.5 were deposited by the programme (new) - 2 100 99 99.7 96.5 were deposited by the programme (new) - 2 100 99 99.7 99.7 96.8 were deposited by the programme (new) - 2 100 99 99.1 99.1 96.2 work programme (new) - 2 100 99 99.1 99.1 96.2 work programme (new) - 2 100 99 99.1 99.1 96.2 work programme were deposited by the programme were                 | Proportion of targeted people who report | Female        | 85.4                  | ≥90                     | ≥90           |           | 70.5 | 74.5 | WFP        |
| Target Group: IDPs - Location: Cameroon - Modality: Value Voucher - Subactivity: General Distribution  Froportion of targeted people having unhindered access to WFP programmes (new)  Overall 96.5 ≥100 ≥100 99 99.1 95.2 WFP programme (new)  Overall 96.5 ≥100 ≥100 100 100 99 99.7 96.5 monitoring WFP programme without safety challenges (new)  Overall 99.2 ≥100 ≥100 91 91 91.1 96.2 monitoring WFP programme MFP programme MFP programme             | that WFP programmes are dignified (new)  | Male          |                       | ≥90                     | ≥90           |           |      |      | programme  |
| Target Group: IDPs - Location: Cameroon - Modality: Value Voucher - Subactivity: General Distribution  Proportion of targeted people having unhindered access to WFP programmes (new)  Overall 96.5 ≥100 ≥100 99 99.1 95.2 WFP programmes (new)  Proportion of targeted people having unhindered access to WFP programmes (new)  Overall 96.5 ≥100 ≥100 100 100 97.2 programme monitoring WFP programme without safety challenges (new)  Overall 99.2 ≥100 ≥100 96 96.4 96.8 WFP programme monitoring wFP programme monitoring wFP programme monitoring wFP programme without safety challenges (new)                                                                                                                                                                                                                                                                                                                                                                                                                                                                                                                                                                                                                                                                                                                                                                                                                                                                                                                                                                                                                                                                                                                                                                                                                                                                                                                 |                                          | Overall       | 82.8                  | ≥90                     | ≥90           |           | 66.2 | 78.5 | -          |
| Target Group: IDPs - Location: Cameroon - Modality: Value Voucher - Subactivity: General Distribution  Proportion of targeted people having unhindered access to WFP programmes (new)  Overall 96.5 ≥100 ≥100 99 99.1 95.2 WFP programme (new) - 2 ≥100 ≥100 100 100 99.2 Programme monitoring WFP programme without safety challenges Male 100 ≥100 ≥100 88 88.2 95.7 programme without safety challenges WFP programme monitoring WFP programme monitor     |                                          |               |                       |                         |               |           |      |      |            |
| Target Group: IDPs - Location: Cameroon - Modality: Value Voucher - Subactivity: General Distribution  Proportion of targeted people having unhindered access to WFP programmes (new) -   Proportion of targeted people receiving assistance without safety challenges (new) -   Proportion of targeted people receiving (new) -   Proportion of targeted people receiving assistance without safety challenges (new) -   Proportion of targeted people receiving assistance without safety challenges (new) -   Proportion of targeted people receiving assistance without safety challenges (new) -   Proportion of targeted people receiving assistance without safety challenges (new) -   Proportion of targeted people receiving assistance without safety challenges (new) -   Proportion of targeted people receiving assistance without safety challenges (new) -   Proportion of targeted people receiving assistance without safety challenges (new) -   Proportion of targeted people receiving assistance without safety challenges (new) -   Proportion of targeted people receiving assistance without safety challenges (new) -   Proportion of targeted people receiving assistance without safety challenges (new) -   Proportion of targeted people receiving assistance without safety challenges (new) -   Proportion of targeted people receiving assistance without safety challenges (new) -   Proportion of targeted people receiving assistance without safety challenges (new) -   Proportion of targeted people receiving assistance without safety challenges (new) -   Proportion of targeted people receiving assistance without safety challenges (new) -   Proportion of targeted people receiving assistance without safety challenges (new) -   Proportion of targeted people receiving assistance without safety challenges (new) -   Proportion of targeted people receiving assistance without safety challenges (new) -   Proportion of targeted people receiving assistance without safety challenges (new) -   Proportion of targeted people receiving assistance without safety cha |                                          |               |                       |                         |               |           |      |      |            |
| Target Group: IDPs - Location: Cameroon - Modality: Value Voucher - Subactivity: General Distribution  Proportion of targeted people having unhindered access to WFP programmes (new)  Overall 96.5 ≥100 ≥100 100 100 99 99.1 95.2 WFP programme (new) - 2 ≥100 ≥100 100 100 99.2 programme monitoring WFP programme without safety challenges (new)  Overall 99.2 ≥100 ≥100 96 96.4 96.8 WFP programme wFP programme monitoring wFP programme wFP programme monitoring wFP programme monitoring wFP programme wFP programme wFP programme monitoring wFP programme wFP programme monitoring wFP programme         |                                          |               |                       |                         |               |           |      |      | -          |
| Target Group: IDPs - Location: Cameroon - Modality: Value Voucher - Subactivity: General Distribution         Proportion of targeted people having unhindered access to WFP programmes (new)       Female 95.2 ≥100 ≥100 100 100 99.99.1       95.2 programme monitoring WFP assistance without safety challenges (new)       Female 98.6 ≥100 ≥100 96 96.4 96.8 WFP programme monitoring wFP programme                                                                                                                                                                                                                                                                                                                                                                                                                                                                                                                                                                                                                                                                                                                                                                                                                                                                                                                                                                                                                                                                                                                                                                                                                                                                                                       |                                          |               |                       |                         |               |           |      |      | programme  |
| Proportion of targeted people having unhindered access to WFP programmes (new)         Female Male         95.2 ≥100 ≥100 ≥100 100 100 99.2         99.1 95.2 programme programme monitoring WFP programme wFP programme wFP programme monitoring                                                       |                                          |               |                       |                         |               |           |      |      | monitoring |
| unhindered access to WFP programmes (new)         Male Overall         97.2 ≥100 ≥100 ≥100 99         ≥100 99         99.7 96.5 96.5 monitoring WFP programme                                                                                                                                                                                                                                                                                                                                                                                                                                                                                                                                                                                                                                                                                                                                                                                                                                                                                                                                                                                                                                                                                                                                                                                                                                                                                                                                                                                                                                                                                               | Target Group: IDPs - Location: Cameroor  | - Modality: \ | /alue Voucher         | - Subactivity           | : General Dis | tribution |      |      |            |
| (new)     Overall     96.5     ≥100     ≥100     99     99.7     96.5     monitoring WFP programme                                                                                                                                                                                                                                                                                                                                                                                                                                                                                                                                                                                                                                                                                                                                                                                                                                                                                                                                                                                                                                                                                                                                                                                                                                                                                                                                                                                                                                                                                                                                                                                                                                                              |                                          |               |                       | ≥100                    | ≥100          | 99        | 99.1 |      |            |
| WFP programme monitoring wFP assistance without safety challenges Male 100 ≥100 ≥100 ≥100 88 88.2 95.7 programme (new) - Overall 99.2 ≥100 ≥100 91 91.1 96.2 monitoring WFP programme monitoring WFP programme monitoring wFP programme                                                                                                                                                                                                                                                                                                                                                                                                                                                                                                                                                                                                                                                                                                                                                                                                                                                                                                                                                                                                                                                                                                                                                                                                                                                                                                                                                                                                                                                                                                                                                                                                                                                                                                        |                                          |               |                       |                         |               |           |      |      |            |
| Proportion of targeted people receiving assistance without safety challenges (new)  Proportion of targeted people receiving assistance without safety challenges (new)  Overall 99.2 ≥100 ≥100 96 96.4 96.8 WFP programme monitoring 88 88.2 95.7 programme monitoring WFP programme                                                                                                                                                                                                                                                                                                                                                                                                                                                                                                                                                                                                                                                                                                                                                                                                                                                                                                                                                                                                                                                                                                                                                                                                                                                                                                                                                                                                                                                                                                                                                                                                                                                                                                                                      | (new)                                    | Overall       | 96.5                  | ≥100                    | ≥100          | 99        | 99.7 | 96.5 | -          |
| Proportion of targeted people receiving assistance without safety challenges (new)                                                                                                                                                                                                                                                                                                                                                                                                                                                                                                                                                                                                                                                                                                                                                                                                                                                                                                                                                                                                                                                                                                                                                                                                                                                                                                                                                                                                                                                                                                                                                                                                                                                                                                                                                                                                                                                                                                                                                                                                                                            |                                          |               |                       |                         |               |           |      |      |            |
| Proportion of targeted people receiving assistance without safety challenges (new)                                                                                                                                                                                                                                                                                                                                                                                                                                                                                                                                                                                                                                                                                                                                                                                                                                                                                                                                                                                                                                                                                                                                                                                                                                                                                                                                                                                                                                                                                                                                                                                                                                                                                                                                                                                                                                                                                                                                                                                                                                            |                                          |               |                       |                         |               |           |      |      |            |
| Proportion of targeted people receiving assistance without safety challenges (new)  Proportion of targeted people receiving assistance without safety challenges (new)  Overall 99.2 ≥100 ≥100 96 96.4 96.8 WFP programme (new) - ≥100 ≥100 91 91.1 96.2 monitoring WFP programme monitoring WFP programme monitoring WFP programme                                                                                                                                                                                                                                                                                                                                                                                                                                                                                                                                                                                                                                                                                                                                                                                                                                                                                                                                                                                                                                                                                                                                                                                                                                                                                                                                                                                                                                                                                                                                                                                                                                                                                                                                                                                           |                                          |               |                       |                         |               |           |      |      | -          |
| Proportion of targeted people receiving assistance without safety challenges (new) Proportion of targeted people receiving assistance without safety challenges (new) - Proportion of targeted people receiving assistance without safety challenges (Male 100 ≥100 ≥100 88 88.2 95.7 programme wonitoring WFP programme monitoring WFP programme monitoring WFP programme                                                                                                                                                                                                                                                                                                                                                                                                                                                                                                                                                                                                                                                                                                                                                                                                                                                                                                                                                                                                                                                                                                                                                                                                                                                                                                                                                                                                                                                                                                                                                                                                                                                                                                                                                    |                                          |               |                       |                         |               |           |      |      | programme  |
| assistance without safety challenges (new)                                                                                                                                                                                                                                                                                                                                                                                                                                                                                                                                                                                                                                                                                                                                                                                                                                                                                                                                                                                                                                                                                                                                                                                                                                                                                                                                                                                                                                                                                                                                                                                                                                                                                                                                                                                                                                                                                                                                                                                                                                                                                    |                                          |               |                       |                         |               |           |      |      | monitoring |
| (new)         Overall         99.2         ≥100         ≥100         91         91.1         96.2         monitoring           WFP         programme         monitoring         WFP           programme         programme                                                                                                                                                                                                                                                                                                                                                                                                                                                                                                                                                                                                                                                                                                                                                                                                                                                                                                                                                                                                                                                                                                                                                                                                                                                                                                                                                                                                                                                                                                                                                                                                                                                                                                                                                                                                                                                                                                     |                                          |               |                       |                         |               |           |      |      |            |
| WFP programme monitoring WFP programme                                                                                                                                                                                                                                                                                                                                                                                                                                                                                                                                                                                                                                                                                                                                                                                                                                                                                                                                                                                                                                                                                                                                                                                                                                                                                                                                                                                                                                                                                                                                                                                                                                                                                                                                                                                                                                                                                                                                                                                                                                                                                        | _                                        |               |                       |                         |               |           |      |      |            |
| programme monitoring WFP programme                                                                                                                                                                                                                                                                                                                                                                                                                                                                                                                                                                                                                                                                                                                                                                                                                                                                                                                                                                                                                                                                                                                                                                                                                                                                                                                                                                                                                                                                                                                                                                                                                                                                                                                                                                                                                                                                                                                                                                                                                                                                                            | (new)                                    | Overall       | 99.2                  | ≥100                    | ≥100          | 91        | 91.1 | 96.2 | -          |
| monitoring WFP programme                                                                                                                                                                                                                                                                                                                                                                                                                                                                                                                                                                                                                                                                                                                                                                                                                                                                                                                                                                                                                                                                                                                                                                                                                                                                                                                                                                                                                                                                                                                                                                                                                                                                                                                                                                                                                                                                                                                                                                                                                                                                                                      |                                          |               |                       |                         |               |           |      |      |            |
| WFP programme                                                                                                                                                                                                                                                                                                                                                                                                                                                                                                                                                                                                                                                                                                                                                                                                                                                                                                                                                                                                                                                                                                                                                                                                                                                                                                                                                                                                                                                                                                                                                                                                                                                                                                                                                                                                                                                                                                                                                                                                                                                                                                                 |                                          |               |                       |                         |               |           |      |      |            |
|                                                                                                                                                                                                                                                                                                                                                                                                                                                                                                                                                                                                                                                                                                                                                                                                                                                                                                                                                                                                                                                                                                                                                                                                                                                                                                                                                                                                                                                                                                                                                                                                                                                                                                                                                                                                                                                                                                                                                                                                                                                                                                                               |                                          |               |                       |                         |               |           |      |      | -          |
| monitoring                                                                                                                                                                                                                                                                                                                                                                                                                                                                                                                                                                                                                                                                                                                                                                                                                                                                                                                                                                                                                                                                                                                                                                                                                                                                                                                                                                                                                                                                                                                                                                                                                                                                                                                                                                                                                                                                                                                                                                                                                                                                                                                    |                                          |               |                       |                         |               |           |      |      | programme  |
|                                                                                                                                                                                                                                                                                                                                                                                                                                                                                                                                                                                                                                                                                                                                                                                                                                                                                                                                                                                                                                                                                                                                                                                                                                                                                                                                                                                                                                                                                                                                                                                                                                                                                                                                                                                                                                                                                                                                                                                                                                                                                                                               |                                          |               |                       |                         |               |           |      |      | monitoring |

| Proportion of targeted people who report that WFP programmes are dignified (new) |                 | 92<br>93.4<br>92.9 | ≥100<br>≥100<br>≥100   | ≥100<br>≥100<br>≥100 |            | 100<br>99.5<br>99.7 | 92<br>93.4<br>92.9 | WFP programme monitoring       |
|----------------------------------------------------------------------------------|-----------------|--------------------|------------------------|----------------------|------------|---------------------|--------------------|--------------------------------|
|                                                                                  |                 |                    |                        |                      |            |                     |                    | WFP programme monitoring       |
|                                                                                  |                 |                    |                        |                      |            |                     |                    | WFP programme                  |
| Target Group: Refugees - Location: Came                                          | roon - Modal    | ity: Cach - Sul    | <b>nactivity</b> : Ger | peral Distribut      | tion       |                     |                    | monitoring                     |
|                                                                                  |                 |                    |                        |                      |            |                     |                    | =                              |
| Proportion of targeted people having                                             | Female<br>Male  | 97                 | ≥100<br>>100           | ≥100<br>>100         | 100        | 100<br>100          |                    | WFP                            |
| unhindered access to WFP programmes (new)                                        | Overall         | 100<br>98.8        | ≥100<br>≥100           | ≥100<br>≥100         | 100<br>100 | 100                 |                    | programme<br>monitoring<br>WFP |
|                                                                                  |                 |                    |                        |                      |            |                     |                    | programme                      |
|                                                                                  |                 |                    |                        |                      |            |                     |                    | monitoring<br>WFP              |
|                                                                                  |                 |                    |                        |                      |            |                     |                    | programme<br>monitoring        |
| Proportion of targeted people receiving                                          | Female          | 97.5               | ≥100                   | ≥100                 | 100        | 100                 |                    | WFP                            |
| assistance without safety challenges (new)                                       | Male<br>Overall | 98.7<br>98.2       | ≥100<br>≥100           | ≥100<br>≥100         | 98<br>99   | 98.9<br>99.4        |                    | programme<br>monitoring        |
| (i.e.i)                                                                          | Overan          | 30.2               | _100                   | _100                 | 33         | 33.1                |                    | WFP                            |
|                                                                                  |                 |                    |                        |                      |            |                     |                    | monitoring                     |
|                                                                                  |                 |                    |                        |                      |            |                     |                    | programme<br>monitoring        |
| Proportion of targeted people who report                                         | Female          | 98.4               | ≥100                   | ≥100                 | 100        | 100                 |                    | WFP                            |
| that WFP programmes are dignified (new)                                          |                 | 99.7               | ≥100                   | ≥100                 | 100        | 100                 |                    | programme                      |
|                                                                                  | Overall         | 99.2               | ≥100                   | ≥100                 | 100        | 100                 |                    | monitoring<br>WFP              |
|                                                                                  |                 |                    |                        |                      |            |                     |                    | programme<br>monitoring        |
|                                                                                  |                 |                    |                        |                      |            |                     |                    | WFP programme                  |
|                                                                                  |                 |                    |                        |                      |            |                     |                    | monitoring                     |
| Target Group: Refugees - Location: Came                                          |                 | ity: Food - Sul    | <b>bactivity</b> : Ger | neral Distribu       | tion       |                     |                    |                                |
| Proportion of targeted people having                                             | Female          | 96.2               | ≥100                   | ≥100                 |            | 100                 | 96.2               | WFP                            |
| unhindered access to WFP programmes (new)                                        | Male<br>Overall | 96.5<br>96.4       | ≥100<br>≥100           | ≥100<br>≥100         | 98<br>99   | 98.9<br>99.4        | 96.2               | programme<br>monitoring<br>WFP |
|                                                                                  |                 |                    |                        |                      |            |                     |                    | programme<br>monitoring        |
|                                                                                  |                 |                    |                        |                      |            |                     |                    | WFP                            |
|                                                                                  |                 |                    |                        |                      |            |                     |                    | monitoring                     |
| Proportion of targeted people receiving                                          | Female          | 93.6               | ≥100                   | ≥100                 | 99         | 98.9                | 93                 | WFP                            |
| assistance without safety challenges (new)                                       | Male<br>Overall | 92.6<br>93.1       | ≥100<br>≥100           | ≥100<br>≥100         | 97<br>98   | 97.1<br>98.1        | 90<br>91.3         | programme<br>monitoring<br>WFP |
|                                                                                  |                 |                    |                        |                      |            |                     |                    | programme<br>monitoring        |
|                                                                                  |                 |                    |                        |                      |            |                     |                    | WFP                            |
|                                                                                  |                 |                    |                        |                      |            |                     |                    | monitoring                     |

|                                          | I                    |                        |                      |                       |                |      |      |                   |
|------------------------------------------|----------------------|------------------------|----------------------|-----------------------|----------------|------|------|-------------------|
| Proportion of targeted people who report |                      | 75                     | ≥90                  | ≥90                   | 87             | 87.1 | 81.3 | WFP               |
| that WFP programmes are dignified (new)  |                      | 63.9                   | ≥90                  | ≥90                   | 81             | 81.6 |      | programme         |
|                                          | Overall              | 69                     | ≥90                  | ≥90                   | 84             | 84.4 | 80.5 | monitoring        |
|                                          |                      |                        |                      |                       |                |      |      | WFP               |
|                                          |                      |                        |                      |                       |                |      |      | programme         |
|                                          |                      |                        |                      |                       |                |      |      | monitoring<br>WFP |
|                                          |                      |                        |                      |                       |                |      |      | programme         |
|                                          |                      |                        |                      |                       |                |      |      | monitoring        |
| Target Group: Refugees - Location: Came  | roon - <b>Modal</b>  | <b>itv</b> : Value Vou | cher - <b>Subact</b> | <b>ivitv</b> : Genera | l Distribution |      |      |                   |
| Proportion of targeted people having     | Female               | 97.2                   | ≥100                 | ≥100                  | 100            | 100  | 97.2 | WFP               |
| unhindered access to WFP programmes      | Male                 | 99.4                   | ≥100                 | ≥100<br>≥100          | 99             | 99.3 | 99.4 |                   |
| (new)                                    | Overall              | 98.2                   | ≥100                 | ≥100<br>≥100          | 99             | 99.7 | 98.2 | monitoring        |
| (101)                                    | 0.000                | 30.2                   |                      |                       | 33             | 331. | 30.2 | WFP               |
|                                          |                      |                        |                      |                       |                |      |      | programme         |
|                                          |                      |                        |                      |                       |                |      |      | monitoring        |
|                                          |                      |                        |                      |                       |                |      |      | WFP               |
|                                          |                      |                        |                      |                       |                |      |      | programme         |
|                                          |                      |                        |                      |                       |                |      |      | monitoring        |
| Proportion of targeted people receiving  | Female               | 96.4                   | ≥100                 | ≥100                  | 99             | 98.9 | 93.8 | WFP               |
| assistance without safety challenges     | Male                 | 96.2                   | ≥100                 | ≥100                  | 100            | 100  | 95.6 | programme         |
| (new)                                    | Overall              | 96.3                   | ≥100                 | ≥100                  | 99             | 99.4 | 94.6 | monitoring        |
|                                          |                      |                        |                      |                       |                |      |      | WFP               |
|                                          |                      |                        |                      |                       |                |      |      | programme         |
|                                          |                      |                        |                      |                       |                |      |      | monitoring<br>WFP |
|                                          |                      |                        |                      |                       |                |      |      | programme         |
|                                          |                      |                        |                      |                       |                |      |      | monitoring        |
| Proportion of targeted people who report | Famala               | 95.1                   | ≥100                 | ≥100                  | 98             | 98.4 | 95.1 | WFP               |
| that WFP programmes are dignified (new)  |                      | 97.8                   | ≥100                 | ≥100<br>≥100          | 94             | 94.4 | 97.8 |                   |
|                                          | Overall              | 96.3                   | ≥100                 | ≥100                  | 96             | 96.6 | 96.3 | monitoring        |
|                                          |                      |                        |                      |                       |                |      |      | WFP               |
|                                          |                      |                        |                      |                       |                |      |      | programme         |
|                                          |                      |                        |                      |                       |                |      |      | monitoring        |
|                                          |                      |                        |                      |                       |                |      |      | WFP               |
|                                          |                      |                        |                      |                       |                |      |      | programme         |
|                                          |                      |                        |                      |                       |                |      |      | monitoring        |
| Target Group: Returnees - Location: Cam  | eroon - <b>Mod</b> a | lity: Cash - Su        | ibactivity: Ge       | neral Distribu        | ution          |      |      |                   |
| Proportion of targeted people having     | Female               | 89.3                   | ≥95                  | ≥95                   | 89             | 89.3 |      | WFP               |
| unhindered access to WFP programmes      | Male                 | 91.1                   | ≥95                  | ≥95                   | 91             | 91.1 |      | programme         |
| (new)                                    | Overall              | 90.4                   | ≥95                  | ≥95                   | 90             | 90.4 |      | monitoring        |
|                                          |                      |                        |                      |                       |                |      |      | WFP               |
|                                          |                      |                        |                      |                       |                |      |      | programme         |
|                                          |                      |                        |                      |                       |                |      |      | monitoring<br>WFP |
|                                          |                      |                        |                      |                       |                |      |      | programme         |
|                                          |                      |                        |                      |                       |                |      |      | monitoring        |
| Proportion of targeted people receiving  | Female               | 90.1                   | ≥95                  | ≥95                   | 90             | 90.1 |      | WFP               |
| assistance without safety challenges     | Male                 | 85.3                   | ≥95                  | ≥95                   | 85             | 85.3 |      | programme         |
| (new)                                    | Overall              | 87.2                   | ≥95                  | ≥95                   | 87             | 87.2 |      | monitoring        |
|                                          |                      |                        |                      |                       |                |      |      | WFP               |
|                                          |                      |                        |                      |                       |                |      |      | programme         |
|                                          |                      |                        |                      |                       |                |      |      | monitoring        |
|                                          |                      |                        |                      |                       |                |      |      | WFP               |
|                                          |                      |                        |                      |                       |                |      |      | programme         |
|                                          |                      |                        |                      |                       |                |      |      | monitoring        |

| Proportion of targeted people who report   |                     | 81               | ≥90                    | ≥90                      | 81             | 81           |              | WFP                     |
|--------------------------------------------|---------------------|------------------|------------------------|--------------------------|----------------|--------------|--------------|-------------------------|
| that WFP programmes are dignified (new)    |                     | 77               | ≥90                    | ≥90                      | 77             | 77           |              | programme               |
|                                            | Overall             | 78.5             | ≥90                    | ≥90                      | 79             | 78.5         |              | monitoring              |
|                                            |                     |                  |                        |                          |                |              |              | WFP programme           |
|                                            |                     |                  |                        |                          |                |              |              | monitoring              |
|                                            |                     |                  |                        |                          |                |              |              | WFP                     |
|                                            |                     |                  |                        |                          |                |              |              | programme               |
|                                            |                     |                  |                        |                          |                |              |              | monitoring              |
| Target Group: Returnees - Location: Cam    | eroon - <b>Moda</b> | ality: Food - Su | <b>ubactivity</b> : Ge | eneral Distribu          | ution          |              |              |                         |
| Proportion of targeted people having       | Female              | 99.3             | ≥100                   | ≥100                     |                | 99.3         | 84           | WFP                     |
| unhindered access to WFP programmes        | Male                | 98.1             | ≥100                   | ≥100                     |                | 98.1         | 84.4         | programme               |
| (new)                                      | Overall             | 98.7             | ≥100                   | ≥100                     |                | 98.7         | 84.3         | monitoring              |
|                                            |                     |                  |                        |                          |                |              |              | WFP                     |
|                                            |                     |                  |                        |                          |                |              |              | programme               |
|                                            |                     |                  |                        |                          |                |              |              | monitoring              |
|                                            |                     |                  |                        |                          |                |              |              | WFP                     |
|                                            |                     |                  |                        |                          |                |              |              | programme               |
|                                            |                     |                  |                        |                          |                |              |              | monitoring              |
| Proportion of targeted people receiving    | Female              | 98.7             | ≥100<br>>100           | ≥100<br>>100             | 89             | 89.5         | 98.7         | WFP                     |
| assistance without safety challenges (new) | Male<br>Overall     | 95.2<br>96.3     | ≥100<br>≥100           | ≥100<br>≥100             | 98<br>94       | 98.1<br>93.9 | 95.2<br>96.3 | programme<br>monitoring |
| (new)                                      | Overall             | 90.5             | 2100                   | 2100                     | 94             | 93.9         | 90.5         | WFP                     |
|                                            |                     |                  |                        |                          |                |              |              | programme               |
|                                            |                     |                  |                        |                          |                |              |              | monitoring              |
|                                            |                     |                  |                        |                          |                |              |              | WFP                     |
|                                            |                     |                  |                        |                          |                |              |              | programme               |
|                                            |                     |                  |                        |                          |                |              |              | monitoring              |
| Proportion of targeted people who report   | Female              | 80.5             | ≥90                    | ≥90                      | 80             | 80.9         | 56.7         | WFP                     |
| that WFP programmes are dignified (new)    | Male                | 77.6             | ≥90                    | ≥90                      | 77             | 77.6         | 56.1         | programme               |
|                                            | Overall             | 79.2             | ≥90                    | ≥90                      | 79             | 79.2         | 56.3         | monitoring              |
|                                            |                     |                  |                        |                          |                |              |              | WFP                     |
|                                            |                     |                  |                        |                          |                |              |              | programme               |
|                                            |                     |                  |                        |                          |                |              |              | monitoring              |
|                                            |                     |                  |                        |                          |                |              |              | WFP                     |
|                                            |                     |                  |                        |                          |                |              |              | programme<br>monitoring |
| Activity 04: Provide food assistance to s  | upport early        | recovery and     | l community            | resilience, e            | nvironmenta    | l protection | and adaptat  | ion in target           |
| communities.                               | ,                   | •                | •                      | ·                        |                | •            | •            | J                       |
| CrossCutting Indicator                     | Sex                 | Baseline         | End-CSP                | 2022 Target              | 2022           | 2021         | 2020         | source                  |
|                                            |                     |                  | Target                 |                          | Follow-up      | Follow-up    | Follow-up    |                         |
| Target Group: Host Population - Location   | : Cameroon -        | Modality: Cas    | sh <b>- Subactivi</b>  | i <b>ty</b> : Food assis | stance for ass | et           |              |                         |
| Proportion of targeted people receiving    | Female              |                  | ≥100                   | ≥100                     |                |              |              | -                       |
| assistance without safety challenges       | Male                |                  | ≥100                   | ≥100                     |                |              |              | -                       |
| (new)                                      | Overall             |                  | ≥100                   | ≥100                     |                |              |              | -                       |
| Target Group: Host Population - Location   | : Cameroon -        | Modality: Foo    | od - <b>Subactiv</b> i | ity: Food assis          | stance for ass | et           |              |                         |
| Proportion of targeted people having       | Female              | 98.5             | ≥100                   | ≥100                     | 99             | 97.8         | 100          | WFP                     |
| unhindered access to WFP programmes        | Male                | 99.5             | ≥100                   | ≥100                     | 97             | 99           | 98.6         |                         |
| (new)                                      | Overall             | 99.3             | ≥100                   | ≥100                     | 98             | 98.8         | 98.9         | monitoring              |
|                                            |                     |                  |                        |                          |                |              |              | WFP                     |
|                                            |                     |                  |                        |                          |                |              |              | programme               |
|                                            |                     |                  |                        |                          |                |              |              | monitoring<br>WFP       |
|                                            |                     |                  |                        |                          |                |              |              | programme               |
|                                            |                     |                  |                        |                          |                |              |              | monitoring              |
|                                            |                     |                  |                        |                          |                |              |              | 0                       |

| Proportion of targeted people receiving   | Female              | 99.3                 |                        |                   | 97             | 97.8         | 97.3 | WFP                     |
|-------------------------------------------|---------------------|----------------------|------------------------|-------------------|----------------|--------------|------|-------------------------|
| assistance without safety challenges      | Male                | 96.7                 |                        |                   | 99             | 99           |      | programme               |
| (new)                                     | Overall             | 97.4                 |                        |                   | 98             | 98.8         | 97.8 | monitoring              |
|                                           |                     |                      |                        |                   |                |              |      | WFP                     |
|                                           |                     |                      |                        |                   |                |              |      | programme<br>monitoring |
|                                           |                     |                      |                        |                   |                |              |      | WFP                     |
|                                           |                     |                      |                        |                   |                |              |      | programme               |
|                                           |                     |                      |                        |                   |                |              |      | monitoring              |
| Proportion of targeted people who report  | Female              | 87.8                 | ≥100                   | ≥100              | 91             | 91.3         | 83.3 | WFP                     |
| that WFP programmes are dignified (new)   |                     | 85.9                 | ≥100                   | ≥100              | 94             | 94.2         |      | programme               |
|                                           | Overall             | 86.4                 | ≥100                   | ≥100              | 93             | 93.7         | 83.2 | monitoring              |
|                                           |                     |                      |                        |                   |                |              |      | WFP                     |
|                                           |                     |                      |                        |                   |                |              |      | programme               |
|                                           |                     |                      |                        |                   |                |              |      | monitoring              |
|                                           |                     |                      |                        |                   |                |              |      | WFP                     |
|                                           |                     |                      |                        |                   |                |              |      | programme<br>monitoring |
| Towart Custom Heat Demulation   Leasting  |                     | Madality v Val       |                        | · la = =4 i i 4 ! |                |              |      | momitoring              |
| Target Group: Host Population - Location  |                     |                      |                        |                   | -000 assistari | ce for asset |      |                         |
| Proportion of targeted people having      | Female              | 100                  | ≥100                   | ≥100              |                |              |      | WFP                     |
| unhindered access to WFP programmes (new) | Male<br>Overall     | 100<br>100           | ≥100<br>≥100           | ≥100<br>≥100      |                |              |      | programme monitoring    |
| (Hew)                                     | Overall             | 100                  | 2100                   | 2100              |                |              |      | WFP                     |
|                                           |                     |                      |                        |                   |                |              |      | programme               |
|                                           |                     |                      |                        |                   |                |              |      | monitoring              |
|                                           |                     |                      |                        |                   |                |              |      | WFP                     |
|                                           |                     |                      |                        |                   |                |              |      | programme               |
|                                           |                     |                      |                        |                   |                |              |      | monitoring              |
| Proportion of targeted people receiving   | Female              | 95.2                 | ≥100                   | ≥100              |                |              |      | WFP                     |
| assistance without safety challenges      | Male                | 100                  | ≥100                   | ≥100              |                |              |      | programme               |
| (new)                                     | Overall             | 99.3                 | ≥100                   | ≥100              |                |              |      | monitoring<br>WFP       |
|                                           |                     |                      |                        |                   |                |              |      | programme               |
|                                           |                     |                      |                        |                   |                |              |      | monitoring              |
|                                           |                     |                      |                        |                   |                |              |      | WFP                     |
|                                           |                     |                      |                        |                   |                |              |      | programme               |
|                                           |                     |                      |                        |                   |                |              |      | monitoring              |
| Proportion of targeted people who report  | Female              | 100                  | ≥100                   | ≥100              |                |              |      | -                       |
| that WFP programmes are dignified (new)   |                     | 100                  | ≥100                   | ≥100              |                |              |      | -                       |
|                                           | Overall             | 100                  | ≥100                   | ≥100              |                |              |      | -                       |
| Target Group: IDPs - Location: Cameroon   | - Modality: (       | ash - <b>Subacti</b> | <b>vity</b> : Food ass | istance for as    | sset           |              |      |                         |
| Proportion of targeted people receiving   | Female              | 100                  | ≥100                   | ≥100              |                |              |      | WFP                     |
| assistance without safety challenges      | Male                | 100                  | ≥100                   | ≥100              |                |              |      | programme               |
| (new)                                     | Overall             | 100                  | ≥100                   | ≥100              |                |              |      | monitoring              |
|                                           |                     |                      |                        |                   |                |              |      | WFP                     |
|                                           |                     |                      |                        |                   |                |              |      | programme               |
|                                           |                     |                      |                        |                   |                |              |      | monitoring<br>WFP       |
|                                           |                     |                      |                        |                   |                |              |      | programme               |
|                                           |                     |                      |                        |                   |                |              |      | monitoring              |
| Target Group: IDPs - Location: Cameroon   | -<br>- Modality: \/ | /alue Voucher        | - Subactivity          | : Food assista    | ince for asset |              |      |                         |
| . a. ost er eap. 151 5 Location, Cameroor | Judiney. v          | Side Voucilei        | Januctivity            |                   | 101 43361      |              |      |                         |

| Proportion of targeted people who report that WFP programmes are dignified (new) |                           | 100<br>100<br>100     | ≥100<br>≥100<br>≥100   | ≥100<br>≥100<br>≥100 |                |                      |                      | WFP programme monitoring WFP programme      |
|----------------------------------------------------------------------------------|---------------------------|-----------------------|------------------------|----------------------|----------------|----------------------|----------------------|---------------------------------------------|
|                                                                                  |                           |                       |                        |                      |                |                      |                      | monitoring<br>WFP<br>programme              |
|                                                                                  |                           |                       |                        |                      |                |                      |                      | monitoring                                  |
| Target Group: Refugees - Location: Came                                          | roon - <b>Modal</b>       | ity: Food - Su        | <b>bactivity</b> : Foo | d assistance         | for asset      |                      |                      |                                             |
| Proportion of targeted people having                                             | Female                    | 98.5                  | ≥100                   | ≥100                 | 99             | 99                   | 100                  | WFP                                         |
| unhindered access to WFP programmes (new)                                        | Male<br>Overall           | 99.5<br>98.9          | ≥100<br>≥100           | ≥100<br>≥100         | 95<br>97       | 95.7<br>97           | 97.6<br>98.3         | programme<br>monitoring<br>WFP<br>programme |
|                                                                                  |                           |                       |                        |                      |                |                      |                      | monitoring WFP programme                    |
|                                                                                  |                           |                       |                        |                      |                |                      |                      | monitoring                                  |
| Proportion of targeted people receiving                                          | Female                    | 97.6                  | ≥98                    | ≥98                  | 98             | 98                   | 96.3                 | WFP                                         |
| assistance without safety challenges                                             | Male                      | 96.7                  | ≥98                    | ≥98                  | 96             | 96.9                 |                      | programme                                   |
| (new)                                                                            | Overall                   | 97.2                  | ≥98                    | ≥98                  | 97             | 97.3                 | 95.3                 | monitoring<br>WFP<br>programme              |
|                                                                                  |                           |                       |                        |                      |                |                      |                      | monitoring<br>WFP                           |
|                                                                                  |                           |                       |                        |                      |                |                      |                      | programme<br>monitoring                     |
| Proportion of targeted people who report                                         |                           | 83.7                  | ≥90<br>>00             | ≥90<br>>00           | 88             | 88                   | 92.1                 | WFP                                         |
| that WFP programmes are dignified (new)                                          | Overall                   | 83.3<br>83.5          | ≥90<br>≥90             | ≥90<br>≥90           | 87<br>87       | 87.1<br>87.5         | 82.3                 | programme<br>monitoring<br>WFP              |
|                                                                                  |                           |                       |                        |                      |                |                      |                      | programme<br>monitoring<br>WFP              |
|                                                                                  |                           |                       |                        |                      |                |                      |                      | programme<br>monitoring                     |
| Activity 06: Implement Malnutrition profor SAM, Food by prescription for ART p   |                           |                       | _                      | A treatment,         | Care takers    | of children in       | n undertakin         | g treatment                                 |
| CrossCutting Indicator                                                           |                           | _                     |                        | 2022 Target          | 2022           | 2021                 | 2020                 | COLUNGO                                     |
| Crosscutting indicator                                                           | Sex                       | Baseline              | End-CSP<br>Target      | 2022 Target          | Follow-up      | Follow-up            | Follow-up            | source                                      |
| Target Group: All - Location: Cameroon -                                         | Modality: Fo              | od - <b>Subactivi</b> | <b>ty</b> : Prevention | n of acute ma        | Inutrition     |                      |                      |                                             |
| Proportion of targeted people having unhindered access to WFP programmes (new)   | Female<br>Male<br>Overall | 99.4<br>98.7<br>98.5  |                        |                      | 96<br>95<br>95 | 95.7<br>95.3<br>95.4 | 92.2<br>93.9<br>93.1 | WFP<br>programme<br>monitoring<br>WFP       |
|                                                                                  |                           |                       |                        |                      |                |                      |                      | programme<br>monitoring<br>WFP<br>programme |
|                                                                                  |                           |                       |                        |                      |                |                      |                      | monitoring                                  |

| Proportion of targeted people receiving assistance without safety challenges (new) | Female<br>Male<br>Overall | 96.5<br>98.6<br>97.5 | ≥100<br>≥100<br>≥100 | ≥100<br>≥100<br>≥100 | 97<br>97<br>97 | 97.2<br>97.9<br>97.7 | 96.8<br>99.3<br>98.1 | WFP programme monitoring WFP programme monitoring WFP programme monitoring |
|------------------------------------------------------------------------------------|---------------------------|----------------------|----------------------|----------------------|----------------|----------------------|----------------------|----------------------------------------------------------------------------|
| Proportion of targeted people who report that WFP programmes are dignified (new)   |                           | 93<br>93<br>93       | ≥100<br>≥100<br>≥100 | ≥100<br>≥100<br>≥100 | 83<br>86<br>85 | 82.6<br>86.4<br>85.3 | 86.3<br>87.7<br>87   | WFP programme monitoring WFP programme monitoring WFP programme monitoring |

# Accountability to affected population indicators

Affected populations are able to hold WFP and partners accountable for meeting their hunger needs in a manner that reflects their views and preferences

| Arget Group: All - Location: Est - Modality: Subactivity:  Toportion of project activities for which eneflicary feedback is documented, nalysed and integrated into programme monitoring provements arget Group: All - Location: Est - Modality: Subactivity:  Toportion of project activities for which eneflicary feedback is documented, nalysed and integrated into programme monitoring provements arget Group: All - Location: Est - Modality: Subactivity:  Toportion of project activities for which eneflicary feedback is documented, nalysed and integrated into programme monitoring monitoring provements arget Group: All - Location: Estrême-Nord - Modality: Subactivity:  Toportion of project activities for which eneflicary feedback is documented, nalysed and integrated into programme monitoring monitoring monitoring provements arget Group: All - Location: Nord - Modality: Subactivity:  Toportion of project activities for which eneflicary feedback is documented, nalysed and integrated into programme monitoring monitoring monitoring monitoring provements arget Group: All - Location: Nord-Ouest - Modality: Subactivity:  Toportion of project activities for which eneflicary feedback is documented, nalysed and integrated into programme monitoring monito                                  |                                                                                                                                             |                        | and            | preferences            | 5                      |               |             |               |                                                                               |  |
|--------------------------------------------------------------------------------------------------------------------------------------------------------------------------------------------------------------------------------------------------------------------------------------------------------------------------------------------------------------------------------------------------------------------------------------------------------------------------------------------------------------------------------------------------------------------------------------------------------------------------------------------------------------------------------------------------------------------------------------------------------------------------------------------------------------------------------------------------------------------------------------------------------------------------------------------------------------------------------------------------------------------------------------------------------------------------------------------------------------------------------------------------------------------------------------------------------------------------------------------------------------------------------------------------------------------------------------------------------------------------------------------------------------------------------------------------------------------------------------------------------------------------------------------------------------------------------------------------------------------------------------------------------------------------------------------------------------------------------------------------------------------------------------------------------------------------------------------------------------------------------------------------------------------------------------------------------------------------------------------------------------------------------------------------------------------------------------------------------------------------------|---------------------------------------------------------------------------------------------------------------------------------------------|------------------------|----------------|------------------------|------------------------|---------------|-------------|---------------|-------------------------------------------------------------------------------|--|
| raget Group; All - Location: Est - Modality: Subactivity:  roportion of project activities for which eneficiary feedback is documented, nalysed and integrated into programme monitoring morprovements arget Group; All - Location: Extrême-Nord - Modality: Subactivity:  roportion of project activities for which eneficiary feedback is documented, nalysed and integrated into programme monitoring morprovements arget Group; All - Location: Extrême-Nord - Modality: Subactivity:  roportion of project activities for which eneficiary feedback is documented, nalysed and integrated into programme provements arget Group; All - Location: Nord - Modality: Subactivity:  roportion of project activities for which eneficiary feedback is documented, nalysed and integrated into programme provements arget Group; All - Location: Nord - Modality: Subactivity:  roportion of project activities for which eneficiary feedback is documented, nalysed and integrated into programme provements arget Group; All - Location: Nord-Modality: Subactivity:  roportion of project activities for which eneficiary feedback is documented, nalysed and integrated into programme provements arget Group; All - Location: Nord-Ouest Modality: Subactivity:  roportion of project activities for which eneficiary feedback is documented, nalysed and integrated into programme provements arget Group; All - Location: Nord-Ouest Modality: Subactivity:  roportion of project activities for which eneficiary feedback is documented, nalysed and integrated into programme provements arget Group; All - Location: Sud-Ouest Modality: Subactivity:  roportion of project activities for which eneficiary feedback is documented, nalysed and integrated into programme provements arget Group; All - Location: Sud-Ouest Modality: Subactivity:  roportion of project activities for which eneficiary feedback is documented, nalysed and integrated into programme provements arget Group; All - Location: Sud-Ouest Modality: Suba                                                                               | Activity 01: Provide unconditional food households affected by disaster.                                                                    | assistance w           | ith accompan   | ying social a          | ınd behaviou           | ral change co | ommunicatio | on for vulner | able                                                                          |  |
| roportion of project activities for which eneficiary feedback is documented, nalysed and integrated into programme monitoring monitoring integrated into programme monitoring into programme into monitoring into programme into monitoring into  | CrossCutting Indicator                                                                                                                      | Sex                    | Baseline       |                        | 2022 Target            |               |             |               | source                                                                        |  |
| programme monitoring programme monitoring manulysed and integrated into programme monitoring monitoring integrated into programme monitoring mo | Target Group: All - Location: Adamaoua - Modality: Subactivity:                                                                             |                        |                |                        |                        |               |             |               |                                                                               |  |
| roportion of project activities for which eneficiary feedback is documented, malysed and integrated into programme monitoring mayes and integrated into programme monitoring mon | Proportion of project activities for which<br>beneficiary feedback is documented,<br>analysed and integrated into programme<br>improvements | Overall                | 50             | =100                   | =100                   | 100           | 100         | 100           |                                                                               |  |
| reneficiary feedback is documented, nalysed and integrated into programme monitoring more mems:  arget Group: All - Location: Extrême-Nord - Modality: Subactivity:  Irroportion of project activities for which eneficiary feedback is documented, nalysed and integrated into programme monitoring monitoring of project activities for which eneficiary feedback is documented, nalysed and integrated into programme monitoring with eneficiary feedback is documented, nalysed and integrated into programme monitoring with eneficiary feedback is documented, nalysed and integrated into programme monitoring with eneficiary feedback is documented, nalysed and integrated into programme monitoring with eneficiary feedback is documented, nalysed and integrated into programme monitoring with eneficiary feedback is documented, nalysed and integrated into programme monitoring with eneficiary feedback is documented, nalysed and integrated into programme monitoring with eneficiary feedback is documented, nalysed and integrated into programme monitoring with eneficiary feedback is documented, nalysed and integrated into programme monitoring with eneficiary feedback is documented, nalysed and integrated into programme monitoring with eneficiary feedback is documented, nalysed and integrated into programme monitoring with eneficiary feedback is documented, nalysed and integrated into programme monitoring with eneficiary feedback is documented.  All a solution of project activities for which eneficiary feedback is documented, nalysed and integrated into programme monitoring with eneficiary feedback is documented.  All a solution is successful to the programme monitoring with eneficiary feedback is documented.  All a solution is successful to the programme monitoring with eneficiary feedback is documented.  All a solution is successful to the programme monitoring with eneficiary feedback is documented.  All a solution is successful to the programme monitoring with eneficiary feedback is documented.  All a solution is successful to the        | Target Group: All - Location: Est - Modali                                                                                                  | ty: Subacti            | vity:          |                        |                        |               |             |               |                                                                               |  |
| roportion of project activities for which eneficiary feedback is documented, nalysed and integrated into programme moreovements  arget Group: All - Location: Nord - Modality: Subactivity:  troportion of project activities for which eneficiary feedback is documented, nalysed and integrated into programme moreovements  arget Group: All - Location: Nord-Ouest - Modality: Subactivity:  troportion of project activities for which eneficiary feedback is documented, nalysed and integrated into programme moreovements  arget Group: All - Location: Sud-Ouest - Modality: Subactivity:  troportion of project activities for which eneficiary feedback is documented, nalysed and integrated into programme moreovements  arget Group: All - Location: Sud-Ouest - Modality: Subactivity:  troportion of project activities for which eneficiary feedback is documented, nalysed and integrated into programme moreovements  arget Group: All - Location: Sud-Ouest - Modality: Subactivity:  troportion of project activities for which eneficiary feedback is documented, nalysed and integrated into programme moreovements  arget Group: Host Population - Location: Cameroon - Modality: Cash - Subactivity: General Distribution  troportion of assisted people informed found for more depondent of assisted people informed for Male 30.4 290 290 19 18.9 Programme monitoring what people will receive, length of Overall 34.1 290 290 15 15 WPP programme monitoring were programme monitoring were programme monitoring monitorin                                             | Proportion of project activities for which<br>beneficiary feedback is documented,<br>analysed and integrated into programme<br>improvements | Overall                | 67             | =100                   | =100                   | 100           | 100         | 75            |                                                                               |  |
| reneficiary feedback is documented, nalysed and integrated into programme monitoring more members araget Group; All - Location: Nord - Modality: Subactivity:  Troportion of project activities for which reneficiary feedback is documented, nalysed and integrated into programme monitoring monitoring more members araget Group; All - Location: Nord-Ouest - Modality: Subactivity:  Troportion of project activities for which reneficiary feedback is documented, nalysed and integrated into programme monitoring monitoring monitoring monitoring of project activities for which reneficiary feedback is documented, nalysed and integrated into programme monitoring moreovements araget Group; All - Location: Sud-Ouest - Modality: Subactivity:  Troportion of project activities for which reneficiary feedback is documented, nalysed and integrated into programme monitoring sissistance)   Female 41.1 ≥90 ≥90 19 18.9 WFP programme monitoring wFP programme monitoring monitoring monitoring wFP programme monitoring wFP                       | Target Group: All - Location: Extrême-No                                                                                                    | rd - <b>Modality</b> : | : Subactivit   | <b>y</b> :             |                        |               |             |               |                                                                               |  |
| Troportion of project activities for which eneficiary feedback is documented, nalysed and integrated into programme monitoring arget Group: All - Location: Nord-Ouest - Modality: Subactivity:  Troportion of project activities for which eneficiary feedback is documented, nalysed and integrated into programme monitoring arget Group: All - Location: Sud-Ouest - Modality: Subactivity:  Troportion of project activities for which eneficiary feedback is documented, nalysed and integrated into programme monitoring arget Group: All - Location: Sud-Ouest - Modality: Subactivity:  Troportion of project activities for which eneficiary feedback is documented, nalysed and integrated into programme monitoring arget Group: Host Population - Location: Cameroon - Modality: Cash - Subactivity: General Distribution  Troportion of assisted people informed bout the programme (who is included, what people will receive, length of sistance)  Troportion of assisted people informed bout the programme (who is included, what people will receive, length of sistance)  Troportion of assisted people informed bout the programme (who is included, what people will receive, length of sistance)  Troportion of assisted people informed bout the programme (who is included, what people will receive, length of sistance)  Troportion of assisted people informed bout the programme (who is included, what people will receive, length of sistance)  Troportion of assisted people informed bout the programme (who is included, what people will receive, length of sistance)  Troportion of assisted people informed bout the programme (who is included, what people will receive, length of sistance)  Troportion of assisted people informed bout the programme (who is included, what people will receive, length of sistance)  Troportion of assisted people informed bout the programme (who is included, who people will receive, length of the programme (who is included, who people will receive, length of the programme (who is included, who people                                   | Proportion of project activities for which<br>beneficiary feedback is documented,<br>analysed and integrated into programme<br>improvements | Overall                | 40             | =100                   | =100                   | 83            | 83          | 100           |                                                                               |  |
| programme monitoring m | Target Group: All - Location: Nord - Mode                                                                                                   | ality: Suba            | ctivity:       |                        |                        |               |             |               |                                                                               |  |
| Proportion of project activities for which peneficiary feedback is documented, analysed and integrated into programme improvements  Proportion of project activities for which peneficiary feedback is documented, analysed and integrated into programme improvements  Proportion of project activities for which peneficiary feedback is documented, analysed and integrated into programme improvements  Proportion of assisted people informed bout the programme (who is included, what people will receive, length of ssistance)  Proportion of assisted people informed bout the programme (who is included, what people will receive, length of ssistance)  Proportion of assisted people informed (who is included, what people will receive, length of (overall assistance)  Proportion of assisted people informed (who is included, what people will receive, length of (overall assistance)  Proportion of assisted people informed (who is included, what people will receive, length of (overall assistance)  Proportion of assisted people informed (who is included, what people will receive, length of (overall assistance)  Proportion of assisted people informed (who is included, what people will receive, length of (overall assistance)  Proportion of assisted people informed (who is included, what people will receive, length of (overall assistance)  Proportion of assisted people informed (who is included, what people will receive, length of (overall assistance)  Proportion of assisted people informed (overall assistance)  Proportion of assisted people                                                                                 | Proportion of project activities for which<br>beneficiary feedback is documented,<br>analysed and integrated into programme<br>improvements | Overall                | 100            | =100                   | =100                   | 100           | 100         | 100           |                                                                               |  |
| reneficiary feedback is documented, inalysed and integrated into programme improvements  For portion of project activities for which energiciary feedback is documented, inalysed and integrated into programme energiciary feedback is documented, inalysed and integrated into programme emprovements  For portion of assisted people informed bout the programme (who is included, what people will receive, length of sissistance)  Female 41.1 290 290 19 18.9 Programme what people will receive, length of Sissistance)  For portion of assisted people informed bout the programme (who is included, overall 34.1 290 290 15 15 15 monitoring were programme monitor                 | Target Group: All - Location: Nord-Ouest                                                                                                    | - Modality: -          | - Subactivity: |                        |                        |               |             |               |                                                                               |  |
| Proportion of project activities for which eneficiary feedback is documented, inalysed and integrated into programme improvements  Proportion of assisted people informed bout the programme (who is included, what people will receive, length of ssistance)  We will be a significant feedback is documented, inalysed and integrated into programme improvements  Proportion of assisted people informed bout the programme (who is included, what people will receive, length of ssistance)  Proportion of assisted people informed bout the programme (who is included, what people will receive, length of sincluded, what people will receive, length of some continuous programme impossible in the pr                 | Proportion of project activities for which<br>beneficiary feedback is documented,<br>analysed and integrated into programme<br>improvements | Overall                | 100            | =100                   | =100                   | 100           | 100         | 100           | -                                                                             |  |
| programme monitoring   | Target Group: All - Location: Sud-Ouest -                                                                                                   | Modality: :            | Subactivity:   |                        |                        |               |             |               |                                                                               |  |
| Proportion of assisted people informed bout the programme (who is included, what people will receive, length of ssistance)                                                                                                                                                                                                                                                                                                                                                                                                                                                                                                                                                                                                                                                                                                                                                                                                                                                                                                                                                                                                                                                                                                                                                                                                                                                                                                                                                                                                                                                                                                                                                                                                                                                                                                                                                                                                                                                                                                                                                                                                     | Proportion of project activities for which<br>beneficiary feedback is documented,<br>analysed and integrated into programme<br>improvements | Overall                | 100            | =100                   | =100                   | 100           | 100         | 100           |                                                                               |  |
| bout the programme (who is included, what people will receive, length of ssistance)  Male 30.4 ≥90 ≥90 9 9.3 programme monitoring WFP programme monitoring mo     | Target Group: Host Population - Location                                                                                                    | : Cameroon -           | Modality: Cas  | sh - <b>Subactiv</b> i | <b>ty</b> : General D  | istribution   |             |               |                                                                               |  |
|                                                                                                                                                                                                                                                                                                                                                                                                                                                                                                                                                                                                                                                                                                                                                                                                                                                                                                                                                                                                                                                                                                                                                                                                                                                                                                                                                                                                                                                                                                                                                                                                                                                                                                                                                                                                                                                                                                                                                                                                                                                                                                                                | Proportion of assisted people informed about the programme (who is included, what people will receive, length of assistance)                | Male                   | 30.4           | ≥90                    | ≥90                    | 9             | 9.3         |               | programme<br>monitoring<br>WFP<br>programme<br>monitoring<br>WFP<br>programme |  |
|                                                                                                                                                                                                                                                                                                                                                                                                                                                                                                                                                                                                                                                                                                                                                                                                                                                                                                                                                                                                                                                                                                                                                                                                                                                                                                                                                                                                                                                                                                                                                                                                                                                                                                                                                                                                                                                                                                                                                                                                                                                                                                                                | Target Group: Host Population - Location                                                                                                    | ı: Cameroon -          | Modality: Foo  | od - <b>Subactiv</b> i | <b>ity</b> : General D | istribution   |             |               | 38                                                                            |  |

| Proportion of assisted people informed   | Female                  | 4.8                   | ≥90                     | ≥90           | 4              | 4.2    | 7.5  | WFP        |
|------------------------------------------|-------------------------|-----------------------|-------------------------|---------------|----------------|--------|------|------------|
| about the programme (who is included,    | Male                    | 2.4                   | ≥90                     | ≥90           | 2              | 2.1    | 5.1  | programme  |
| what people will receive, length of      | Overall                 | 3.1                   | ≥90                     | ≥90           | 3              | 3      | 6.2  | monitoring |
| assistance)                              |                         |                       |                         |               |                |        |      | WFP        |
|                                          |                         |                       |                         |               |                |        |      | programme  |
|                                          |                         |                       |                         |               |                |        |      | monitoring |
|                                          |                         |                       |                         |               |                |        |      | WFP        |
|                                          |                         |                       |                         |               |                |        |      | programme  |
|                                          |                         |                       |                         |               |                |        |      | monitoring |
| Target Group: Host Population - Location | n: Cameroon -           | Modality: Val         | ue Voucher - :          | Subactivity:  | General Distri | bution |      |            |
| Proportion of assisted people informed   | Female                  | 14.4                  | ≥90                     | ≥90           |                |        | 14.4 | WFP        |
| about the programme (who is included,    | Male                    | 16.7                  | ≥90                     | ≥90           |                |        | 16.7 | programme  |
| what people will receive, length of      | Overall                 | 15.4                  | ≥90                     | ≥90           |                |        | 15.4 | monitoring |
| assistance)                              |                         |                       |                         |               |                |        |      | WFP        |
|                                          |                         |                       |                         |               |                |        |      | programme  |
|                                          |                         |                       |                         |               |                |        |      | monitoring |
|                                          |                         |                       |                         |               |                |        |      | WFP        |
|                                          |                         |                       |                         |               |                |        |      | programme  |
|                                          |                         |                       |                         |               |                |        |      | monitoring |
| Target Group: IDPs - Location: Cameroon  | n - Modality: (         | Cash - <b>Subacti</b> | <b>vity</b> : General   | Distribution  |                |        |      |            |
| Proportion of assisted people informed   | Female                  | 4.3                   | ≥90                     | ≥90           | 9              | 9.2    |      | WFP        |
| about the programme (who is included,    | Male                    | 4.7                   | ≥90                     | ≥90           | 10             | 9.8    |      | programme  |
| what people will receive, length of      | Overall                 | 4.6                   | ≥90                     | ≥90           | 9              | 9.5    |      | monitoring |
| assistance)                              |                         |                       |                         |               |                |        |      | WFP        |
|                                          |                         |                       |                         |               |                |        |      | programme  |
|                                          |                         |                       |                         |               |                |        |      | monitoring |
|                                          |                         |                       |                         |               |                |        |      | WFP        |
|                                          |                         |                       |                         |               |                |        |      | programme  |
|                                          |                         |                       |                         |               |                |        |      | monitoring |
| Target Group: IDPs - Location: Cameroon  | n - <b>Modality</b> : F | ood - <b>Subact</b> i | i <b>vity</b> : General | Distribution  |                |        |      |            |
| Proportion of assisted people informed   | Female                  | 18.4                  | ≥90                     | ≥90           | 14             | 14     | 7    | WFP        |
| about the programme (who is included,    | Male                    | 21.2                  | ≥90                     | ≥90           | 10             | 10.4   | 4.7  | programme  |
| what people will receive, length of      | Overall                 | 19.5                  | ≥90                     | ≥90           | 12             | 11.9   | 5.5  | monitoring |
| assistance)                              |                         |                       |                         |               |                |        |      | WFP        |
|                                          |                         |                       |                         |               |                |        |      | programme  |
|                                          |                         |                       |                         |               |                |        |      | monitoring |
|                                          |                         |                       |                         |               |                |        |      | WFP        |
|                                          |                         |                       |                         |               |                |        |      | programme  |
|                                          |                         |                       |                         |               |                |        |      | monitoring |
| Target Group: IDPs - Location: Cameroon  | n - Modality: \         | /alue Voucher         | - Subactivity           | : General Dis | tribution      |        |      |            |
| Proportion of assisted people informed   | Female                  | 26.6                  | ≥90                     | ≥90           | 40             | 40     | 18.1 | WFP        |
| about the programme (who is included,    | Male                    | 40.2                  | ≥90                     | ≥90           | 20             | 20.5   | 16.2 | programme  |
| what people will receive, length of      | Overall                 | 32.5                  | ≥90                     | ≥90           | 28             | 27.5   | 16.9 | monitoring |
| assistance)                              |                         |                       |                         |               |                |        |      | WFP        |
|                                          |                         |                       |                         |               |                |        |      | programme  |
|                                          |                         |                       |                         |               |                |        |      | monitoring |
|                                          |                         |                       |                         |               |                |        |      | WFP        |
|                                          |                         |                       |                         |               |                |        |      | programme  |
|                                          |                         |                       |                         |               |                |        |      | monitoring |
| Target Group: Refugees - Location: Came  | eroon - <b>Modal</b>    | ity: Cash - Sul       | <b>bactivity</b> : Ger  | eral Distribu | tion           |        |      |            |
|                                          |                         | _                     | •                       |               |                |        |      |            |

| Proportion of assisted people informed                                                                                                          | Female                | 3.3              | ≥90                     | ≥90             | 5             | 4.8          |                | WFP                     |  |
|-------------------------------------------------------------------------------------------------------------------------------------------------|-----------------------|------------------|-------------------------|-----------------|---------------|--------------|----------------|-------------------------|--|
| about the programme (who is included,                                                                                                           | Male                  | 4                | ≥90                     | ≥90             | 6             | 6.1          |                | programme               |  |
| what people will receive, length of                                                                                                             | Overall               | 3.7              | ≥90                     | ≥90             | 5             | 5.5          |                | monitoring              |  |
| assistance)                                                                                                                                     |                       |                  |                         |                 |               |              |                | WFP                     |  |
|                                                                                                                                                 |                       |                  |                         |                 |               |              |                | programme<br>monitoring |  |
|                                                                                                                                                 |                       |                  |                         |                 |               |              |                | WFP                     |  |
|                                                                                                                                                 |                       |                  |                         |                 |               |              |                | programme               |  |
|                                                                                                                                                 |                       |                  |                         |                 |               |              |                | monitoring              |  |
| Target Group: Refugees - Location: Cam                                                                                                          | eroon - <b>Moda</b> l | lity: Food - Sul | <b>bactivity</b> : Ge   | neral Distribu  | tion          |              |                |                         |  |
| Proportion of assisted people informed                                                                                                          | Female                | 6.6              | ≥90                     | ≥90             | 4             | 4.3          | 0              | WFP                     |  |
| about the programme (who is included,                                                                                                           | Male                  | 5.5              | ≥90                     | ≥90             | 5             | 4.6          | 1              | programme               |  |
| what people will receive, length of                                                                                                             | Overall               | 6                | ≥90                     | ≥90             | 4             | 4.4          | 0.6            | monitoring              |  |
| assistance)                                                                                                                                     |                       |                  |                         |                 |               |              |                | WFP                     |  |
|                                                                                                                                                 |                       |                  |                         |                 |               |              |                | programme               |  |
|                                                                                                                                                 |                       |                  |                         |                 |               |              |                | monitoring              |  |
|                                                                                                                                                 |                       |                  |                         |                 |               |              |                | WFP                     |  |
|                                                                                                                                                 |                       |                  |                         |                 |               |              |                | programme<br>monitoring |  |
|                                                                                                                                                 |                       |                  |                         |                 | 151.11.1      |              |                | monitoring              |  |
| Target Group: Refugees - Location: Cam                                                                                                          |                       |                  |                         | -               |               |              |                |                         |  |
| Proportion of assisted people informed                                                                                                          | Female                | 2.8              | ≥90                     | ≥90             | 6             | 5.5          | 5.4            | WFP                     |  |
| about the programme (who is included,                                                                                                           | Male<br>Overall       | 2.6<br>2.7       | ≥90<br>>00              | ≥90<br>≥90      | 7             | 7            | 2.4            | programme               |  |
| what people will receive, length of assistance)                                                                                                 | Overall               | 2.7              | ≥90                     | 290             | 6             | 6.1          | 4.1            | monitoring<br>WFP       |  |
| assistance)                                                                                                                                     |                       |                  |                         |                 |               |              |                | programme               |  |
|                                                                                                                                                 |                       |                  |                         |                 |               |              |                | monitoring              |  |
|                                                                                                                                                 |                       |                  |                         |                 |               |              |                | WFP                     |  |
|                                                                                                                                                 |                       |                  |                         |                 |               |              |                | programme               |  |
|                                                                                                                                                 |                       |                  |                         |                 |               |              |                | monitoring              |  |
| Target Group: Returnees - Location: Can                                                                                                         | neroon - <b>Mod</b> a | ality: Cash - Su | ı <b>bactivity</b> : Ge | eneral Distribu | ution         |              |                |                         |  |
| Proportion of assisted people informed                                                                                                          | Female                | 4.1              | ≥90                     | ≥90             |               | 4.1          |                | WFP                     |  |
| about the programme (who is included,                                                                                                           | Male                  | 4.2              | ≥90                     | ≥90             |               | 4.2          |                | programme               |  |
| what people will receive, length of                                                                                                             | Overall               | 4.2              | ≥90                     | ≥90             |               | 4.2          |                | monitoring              |  |
| assistance)                                                                                                                                     |                       |                  |                         |                 |               |              |                | WFP                     |  |
|                                                                                                                                                 |                       |                  |                         |                 |               |              |                | programme<br>monitoring |  |
|                                                                                                                                                 |                       |                  |                         |                 |               |              |                | WFP                     |  |
|                                                                                                                                                 |                       |                  |                         |                 |               |              |                | programme               |  |
|                                                                                                                                                 |                       |                  |                         |                 |               |              |                | monitoring              |  |
| Target Group: Returnees - Location: Can                                                                                                         | neroon - <b>Mod</b> a | ality: Food - Su | ı <b>bactivity</b> : Ge | eneral Distribu | ution         |              |                |                         |  |
| Proportion of assisted people informed                                                                                                          | Female                | 1.3              | ≥90                     | ≥90             | 4             | 2            | 1.3            | WFP                     |  |
| about the programme (who is included,                                                                                                           | Male                  | 11.7             | ≥90                     | ≥90             | 4             | 0.6          | 11.7           | programme               |  |
| what people will receive, length of                                                                                                             | Overall               | 8.2              | ≥90                     | ≥90             | 1             | 1.3          | 8.2            | monitoring              |  |
| assistance)                                                                                                                                     |                       |                  |                         |                 |               |              |                | WFP                     |  |
|                                                                                                                                                 |                       |                  |                         |                 |               |              |                | programme               |  |
|                                                                                                                                                 |                       |                  |                         |                 |               |              |                | monitoring              |  |
|                                                                                                                                                 |                       |                  |                         |                 |               |              |                | WFP                     |  |
|                                                                                                                                                 |                       |                  |                         |                 |               |              |                | programme monitoring    |  |
| Activity 03: Provide targeted seasonal                                                                                                          | innd assistan         | ce to food-ins   | ecure host n            | onulations d    | uring lean co | asons to add | lress short-to | -                       |  |
| Activity 03: Provide targeted seasonal food assistance to food-insecure host populations during lean seasons to address short-term hunger gaps. |                       |                  |                         |                 |               |              |                |                         |  |
| CrossCutting Indicator                                                                                                                          | Sex                   | Baseline         | End-CSP                 | 2022 Target     | 2022          | 2021         | 2020           | source                  |  |
| Crosscatting malcator                                                                                                                           | 367                   | Dascille         | Target                  | 2022 Target     | Follow-up     | Follow-up    | Follow-up      | Jource                  |  |
| Target Group: Host Population - Location                                                                                                        | n: Camoroon           | Modality: For    | _                       | ity: Ganaral D  |               |              |                |                         |  |
| raiget dioup. Host ropulation - Location                                                                                                        | i. Cameroon -         | widuality. FO    | ou - Subactiv           | rty. General D  | กรถามนถึงไป   |              |                |                         |  |

| Proportion of assisted people informed assistance   Proportion   Pro   |                                          |                      |                        |                         |                         |               |              |           |            |  |  |  |
|--------------------------------------------------------------------------------------------------------------------------------------------------------------------------------------------------------------------------------------------------------------------------------------------------------------------------------------------------------------------------------------------------------------------------------------------------------------------------------------------------------------------------------------------------------------------------------------------------------------------------------------------------------------------------------------------------------------------------------------------------------------------------------------------------------------------------------------------------------------------------------------------------------------------------------------------------------------------------------------------------------------------------------------------------------------------------------------------------------------------------------------------------------------------------------------------------------------------------------------------------------------------------------------------------------------------------------------------------------------------------------------------------------------------------------------------------------------------------------------------------------------------------------------------------------------------------------------------------------------------------------------------------------------------------------------------------------------------------------------------------------------------------------------------------------------------------------------------------------------------------------------------------------------------------------------------------------------------------------------------------------------------------------------------------------------------------------------------------------------------------------|------------------------------------------|----------------------|------------------------|-------------------------|-------------------------|---------------|--------------|-----------|------------|--|--|--|
| what people will receive, length of assistance to support early recovery and community resilience, environmental protection and adaptation in target communities.  **CrossCutting indicator**  **Ease**  **CrossCutting indicator**  **Ease**  **Ease* |                                          |                      |                        |                         |                         |               |              |           |            |  |  |  |
| Activity 04: Provide food assistance to support early recovery and community resilience, environmental protection and adaptation in target communities.  CrossCutting indicator Sex Baseline End CSP 2022 Target 2022 2021 2020 source Following Food assistance for asset Proportion of assisted people informed about the programme (who is included, Male 18.7 200 20 15 14.9 15.8 programme what people will receive, length of about the programme (who is included, Male 18.3 200 200 15 14.9 15.8 programme monitoring WFP programme what people will receive, length of about the programme (who is included, Male 28.6 200 200 200 15 14.9 15.8 programme about the programme (who is included, Male 25.3 200 200 200 15 14.9 15.8 programme what people will receive, length of about the programme (who is included, Male 200 200 200 15 14.9 15.8 programme about the programme (who is included, Male 200 200 200 15 14.9 15.8 programme will be programme (who is included, Male 200 200 200 200 200 200 200 200 200 20                                                                                                                                                                                                                                                                                                                                                                                                                                                                                                                                                                                                                                                                                                                                                                                                                                                                                                                                                                                                                                                                                          | . 5                                      |                      |                        |                         |                         |               |              |           | · -        |  |  |  |
| Activity 04: Provide food assistance to support early recovery and community resilience, environmental protection and adaptation in target communities.  CrossCutting Indicator  Sex Baseline Find-CSP Target Target Target Target Froup: Host Population - Location: Cameroon - Modality: Pood - Subactivity: Food assistance for asset Proportion of assisted people informed about the programme (who is included, what people will receive, length of assistance)  Target Group: Host Population - Location: Cameroon - Modality: Value Voucher - Subactivity: Food assistance for asset Proportion of assisted people informed about the programme (who is included, what people will receive, length of assistance)  Target Group: Host Population - Location: Cameroon - Modality: Value Voucher - Subactivity: Food assistance for asset Proportion of assisted people informed about the programme (who is included, what people will receive, length of assistance)  Proportion of assisted people informed about the programme (who is included, what people will receive, length of assistance)  Target Group: IDPs - Location: Cameroon - Modality: Cash - Subactivity: Food assistance for asset Proportion of assisted people informed about the programme (who is included, what people will receive, length of assistance)  Target Group: IDPs - Location: Cameroon - Modality: Cash - Subactivity: Food assistance for asset Proportion of assisted people informed about the programme (who is included, what people will receive, length of assistance)  Target Group: IDPs - Location: Cameroon - Modality: Food - Subactivity: Food assistance for asset Proportion of assisted people informed about the programme (who is included, what people will receive, length of assistance)  Target Group: Refugees - Location: Cameroon - Modality: Food - Subactivity: Food assistance for asset Proportion of assisted people informed about the programme (who is included, what people will receive, length of assistance)  Target Group: Refugees - Location: Cameroon - Modalit                         |                                          | Overall              | 62.4                   | ≥90                     | ≥90                     |               |              | 10.1      | _          |  |  |  |
| Activity 04: Provide food assistance to support early recovery and community resilience, environmental protection and adaptation in target communities.  CrossCutting Indicator  Sex Baseline End-CSP 2022 Target Follow-up Follow | assistance)                              |                      |                        |                         |                         |               |              |           |            |  |  |  |
| Activity 04: Provide food assistance to support early recovery and community resilience, environmental protection and adaptation in target communities.  CrossCutting Indicator  Sex Baseline Target Group: Host Population - Location: Cameroon - Modality: Food assistance for asset Proportion of assisted people informed passistance)  Target Group: Host Population - Location: Cameroon - Modality: Value Voucher - Subactivity: Food assistance for asset WARP programme (who is included, Male 18.7 290 290 15 14.9 15.8 programme monitoring with a people will receive, length of assisted people informed passistance)  Target Group: Host Population - Location: Cameroon - Modality: Value Voucher - Subactivity: Food assistance for asset Proportion of assisted people informed passistance)  Target Group: Host Population - Location: Cameroon - Modality: Value Voucher - Subactivity: Food assistance for asset Proportion of assisted people informed passistance)  Target Group: Host Population - Location: Cameroon - Modality: Value Voucher - Subactivity: Food assistance for asset Proportion of assisted people informed passistance for asset Proportion of assisted people informed programme who is included, Male 24 290 290 290 290 290 290 290 290 290 290                                                                                                                                                                                                                                                                                                                                                                                                                                                                                                                                                                                                                                                                                                                                                                                                                                 |                                          |                      |                        |                         |                         |               |              |           |            |  |  |  |
| Activity 04: Provide food assistance to support early recovery and community resilience, environmental protection and adaptation in target communities.  **CrossCutting Indicator***  **CrossCutting Indicator***  **Sex***  **Baseline**  **End-CSP***  **Target Group: Host Population - Location: Cameroon - Modality: Food - Subactivity: Food assistance for asset**  **Proportion of assisted people informed pound assistance of the programme (who is included. Male 18.7 290 290 15 149 15.8 programme assistance)**  **Target Group: Host Population - Location: Cameroon - Modality: Value Voucher - Subactivity: Food assistance for asset**  **Proportion of assistance}**  **Target Group: Host Population - Location: Cameroon - Modality: Value Voucher - Subactivity: Food assistance for asset**  **Target Group: Host Population - Location: Cameroon - Modality: Value Voucher - Subactivity: Food assistance for asset**  **Target Group: Host Population - Location: Cameroon - Modality: Value Voucher - Subactivity: Food assistance for asset**  **Target Group: Host Population - Location: Cameroon - Modality: Value Voucher - Subactivity: Food assistance for asset**  **Target Group: Host Population - Location: Cameroon - Modality: Cash - Subactivity: Food assistance for asset**  **Proportion of assistance people informed about the programme (who is included, Male 28.6 290 290 290 290 290 290 290 290 290 290                                                                                                                                                                                                                                                                                                                                                                                                                                                                                                                                                                                                                                                                      |                                          |                      |                        |                         |                         |               |              |           | WFP        |  |  |  |
| Activity 04: Provide food assistance to support early recovery and community resilience, environmental protection and adaptation in target Communities.  CrossCutting Indicator  Sex Baseline End-CSP Target Target Follow-up Foll |                                          |                      |                        |                         |                         |               |              |           |            |  |  |  |
| CrossCutting Indicator  Sex Baseline End-CSP Target Croup: Host Population - Location: Cameroon - Modality: Food - Subactivity: Food assistance for asset  Proportion of assisted people informed about the programme (who is included, what people will receive, length of assistance)  Target Group: Host Population - Location: Cameroon - Modality: Food - Subactivity: Food assistance for asset  Proportion of assisted people informed assistance for asset what people will receive, length of assistance)  Target Group: Host Population - Location: Cameroon - Modality: Value Voucher - Subactivity: Food assistance for asset  Proportion of assisted people informed about the programme (who is included, what people will receive, length of assistance)  Target Group: IPPs - Location: Cameroon - Modality: Cash - Subactivity: Food assistance for asset  Proportion of assisted people informed about the programme (who is included, what people will receive, length of assistance)  Target Group: IPPs - Location: Cameroon - Modality: Cash - Subactivity: Food assistance for asset  Proportion of assisted people informed about the programme (who is included, what people will receive, length of about the programme (who is included, what people will receive, length of assistance)  Proportion of assisted people informed about the programme (who is included, what people will receive, length of assistance)  Proportion of assisted people informed about the programme (who is included, what people will receive, length of assistance)  Proportion of assisted people informed about the programme (who is included, what people will receive, length of assistance)  Proportion of assisted people informed about the programme (who is included, what people will receive, length of assistance)  Proportion of assisted people informed about the programme (who is included, what people will receive, length of assistance)  Proportion of assisted people informed about the programme (who is included, what people will receive, length of assi                               |                                          |                      |                        |                         |                         |               |              |           | J          |  |  |  |
| Target Group: Host Population - Location: Cameroon - Modality: Food - Subactivity: Food assistance for asset  Proportion of assisted people informed about the programme (who is included, what people will receive, length of assistance)  Target Group: Host Population - Location: Cameroon - Modality: Food - Subactivity: Food assistance for asset  Proportion of assisted people informed about the programme (who is included, what people will receive, length of assistance)  Target Group: Host Population - Location: Cameroon - Modality: Value Voucher - Subactivity: Food assistance for asset  Proportion of assisted people informed about the programme (who is included, what people will receive, length of assistance)  Target Group: IDPs - Location: Cameroon - Modality: Value Voucher - Subactivity: Food assistance for asset  Proportion of assisted people informed about the programme (who is included, what people will receive, length of assistance)  Target Group: IDPs - Location: Cameroon - Modality: Cash - Subactivity: Food assistance for asset  Proportion of assisted people informed about the programme (who is included, what people will receive, length of assistance)  Target Group: IDPs - Location: Cameroon - Modality: Cash - Subactivity: Food assistance for asset  Proportion of assisted people informed assistance for asset assistance for asset  Proportion of assisted people informed assistance for asset assi                |                                          |                      |                        |                         |                         |               |              |           |            |  |  |  |
| Target Group: Host Population - Location: Cameroon - Modality: Food - Substativity: Food assistance for assist Population - Location: Cameroon - Modality: Food - Substativity: Food assistance for assist Population - Location: Cameroon - Modality: Food - Substativity: Food assistance for assist Population - Location: Cameroon - Modality: Voucher - Subactivity: Food assistance for asset Proportion of assisted people informed Population - Location: Cameroon - Modality: Voucher - Subactivity: Food assistance for asset Proportion of assisted people informed Population - Location: Cameroon - Modality: Voucher - Subactivity: Food assistance for asset Proportion of assisted people informed Population - Location: Cameroon - Modality: Voucher - Subactivity: Food assistance for asset Proportion of assisted people informed Population - Location: Cameroon - Modality: Voucher - Subactivity: Food assistance for asset Proportion of assisted people informed Population - Location: Cameroon - Modality: Cash - Subactivity: Food assistance for asset Proportion of assisted people informed Population - Location: Cameroon - Modality: Cash - Subactivity: Food assistance for asset Proportion of assisted people informed Population - Location: Cameroon - Modality: Cash - Subactivity: Food assistance for asset Proportion of assisted people informed Population - Location: Cameroon - Modality: Cash - Subactivity: Food assistance for asset Proportion of assisted people informed Population - Location: Cameroon - Modality: Cash - Subactivity: Food assistance for asset Proportion of assisted people informed Population - Location: Cameroon - Modality: Food - Subactivity: Food assistance for asset Proportion of assisted people informed Population - Location: Cameroon - Modality: Food - Subactivity: Food assistance for asset Proportion of assisted people informed Population - Location: Cameroon - Modality: Food - Subactivity: Food assistance for asset Proportion of assisted people informed Population - Location: Cameroon - Modality: Food - Subactiv |                                          | Cov                  | Pacalina               | End CCD                 | 2022 Target             | 2022          | 2021         | 2020      | cource     |  |  |  |
| Target Group: Host Population - Location: Cameroon - Modality: Food - Subactivity: Food assistance for asset  Proportion of assisted people informed about the programme (who is included, what people will receive, length of assistance) -   Proportion of assistance) -   Overall 18.8 2-90 2-90 15 14.9 15.8 programme what people will receive, length of assistance) -   Overall 18.8 2-90 2-90 16 16.1 16.1 12.15 monitoring wife programme monitoring assistance) -   Proportion of assisted people informed about the programme (who is included, what people will receive, length of assistance) -   Proportion of assisted people informed about the programme (monitoring monitoring assistance) -   Proportion of assisted people informed assistance (assisted people informed assistance) -   Proportion of assisted people informed assistance (assisted people informed assistance) -   Proportion of assisted people informed assistance (assisted people informed assistance) -   Proportion of assisted people informed assistance (assisted people informed assistance) -   Proportion of assisted people informed assistance (assisted people informed assistance) -   Proportion of assisted people informed assistance (assisted people informed assistance) -   Proportion of assisted people informed assistance (assisted people informed assistance) -   Proportion of assisted people informed assistance (assisted people informed assistance) -   Proportion of assisted people informed assistance (assisted people informed assistance) -   Proportion o | Crosscutting indicator                   | Sex                  | Daseillie              |                         | 2022 Target             |               |              |           | Source     |  |  |  |
| Proportion of assisted people informed about the programme (who is included, Male 18.7 ≥90 ≥90 15 14.9 15.8 programme what people will receive, length of assistance) -   Overall 18.8 ≥90 ≥90 15 14.9 15.8 programme what people will receive, length of assistance) -   Overall 18.8 ≥90 ≥90 15 14.9 16.1 12.15 WFP programme monitoring wiften programme what people will receive, length of assistance) -   Froportion of assisted people informed about the programme (who is included, what people will receive, length of assistance) -   Overall 25.3 ≥90 ≥90                                                                                                                                                                                                                                                                                                                                                                                                                                                                                                                                                                                                                                                                                                                                                                                                                                                                                                                                                                                                                                                                                                                                                                                                                                                                                                                                                                                                                                                                                                                                                          | Target Group: Host Population - Location | r Cameroon -         | Modality: For          |                         | i <b>tv</b> : Food assi | •             |              |           |            |  |  |  |
| about the programme (who is included, what people will receive, length of assistance)  Target Group: Host Population - Location: Cameroon - Modality: Value Voucher - Subactivity: Food assistance for asset  Proportion of assisted people informed assistance)  Wipp programme will receive, length of assistance or assistance for asset  Proportion of assisted people informed shout the programme (who is included, what people will receive, length of about the programme (who is included, what people will receive, length of about the programme (who is included, what people will receive, length of about the programme (who is included, what people will receive, length of about the programme (who is included, what people will receive, length of about the programme (who is included, what people will receive, length of assistance)  Target Group: IDPs - Location: Cameroon - Modality: Cash - Subactivity: Food assistance for asset  Proportion of assisted people informed about the programme (who is included, what people will receive, length of assistance)  Proportion of assisted people informed assistance for asset  Proportion of assisted people informed assistance for asset assistance for asset  Proportion of assisted people informed assistance for asset             |                                          |                      | _                      |                         | -                       |               |              | 11.2      | WED        |  |  |  |
| what people will receive, length of assistance)  Proportion of assisted people informed about the programme (who is included, what people will receive, length of assistance)  Proportion of assisted people informed assistance)  Target Group: IDPs - Location: Cameroon - Modality: Cash - Subactivity: Food assistance for asset  Proportion of assisted people informed assistance or assistance)  Proportion of assisted people informed assistance or assista             | 1                                        |                      |                        |                         |                         |               |              |           |            |  |  |  |
| assistance)  Target Group; Host Population - Location: Cameroon - Modality; Value Voucher - Subactivity; Food assistance for asset  Proportion of assisted people informed habit programme what people will receive, length of about the programme (who is included, but programme what people will receive, length of assistance)  **Poportion of assisted people informed habit programme what people will receive, length of assistance)  **Proportion of assisted people informed habit programme what people will receive, length of assistance)  **Proportion of assisted people informed what people will receive, length of world will receive, length of assistance)  **Proportion of assisted people informed what people will receive, length of world will receive, length of will receive, length                 | · -                                      |                      |                        |                         |                         |               |              |           |            |  |  |  |
| Target Group: Host Population - Location: Cameroon - Modality: Value Voucher - Subactivity: Food assistance for asset  Proportion of assisted people informed about the programme (who is included, what people will receive, length of assistance)  Modality: Cash - Subactivity: Food assistance for asset  WFP programme (who is included, what people will receive, length of assisted people informed about the programme (who is included, what people will receive, length of assisted people informed about the programme (who is included, what people will receive, length of assisted people informed assistance)  Male 28.6 290 290 WFP programme (who is included, what people will receive, length of assistance)  Male 28.6 290 290 WFP programme (who is included, what people will receive, length of assistance)  Male 28.6 290 290 WFP programme (who is included, what people will receive, length of assistance)  Male 7.4 290 290 17 17 2 WFP programme monitoring will receive will receive, length of assistance)  Male 7.4 290 290 13 12.5 1.7 monitoring assistance)  Modality: Food - Subactivity: Food assistance for asset  Proportion of assisted people informed about the programme (who is included, what people will receive, length of assistance)  Male 7.4 290 290 17 17 2 WFP programme will receive, length of assistance)  Male 7.8 290 290 13 12.5 1.7 monitoring assistance)  Modality: Food - Subactivity: Food - Subactivity: Food assistance for asset  Activity 06: Implement Malnutrition prevention activities including BSFP, MAM treatment, Care takers of children in undertaking treatment for SAM, Food by prescription for ART patients, and strengthening capacity.  CrossCutting Indicator Sex Baseline End-CSP 2022 Target 2022 2021 2020 source                                                                                                                                                                                                                                                                                                                      |                                          | Overan               | 10.0                   | _50                     | _50                     | 10            | 10.1         | 12.13     |            |  |  |  |
| Target Group: Host Population - Location: Cameroon - Modality: Value Voucher - Subactivity: Food assistance for asset  Proportion of assisted people informed about the programme (who is included, what people will receive, length of assistance) - · Modality: Cash - Subactivity: Food assistance for asset  Proportion of assisted people informed about the programme (who is included, what people will receive, length of assistance) - · Modality: Cash - Subactivity: Food assistance for asset  Proportion of assisted people informed assistance for asset  Proportion of assisted people informed assistance or assistance or asset  Proportion of assisted people informed about the programme (who is included, Male 7.4 250 250 9 9 9.8 1 programme monitoring wrp programme what people will receive, length of assistance) - · Will assistance or assist | ·                                        |                      |                        |                         |                         |               |              |           | programme  |  |  |  |
| Target Group: Host Population - Location: Cameroon - Modality: Value Voucher - Subactivity: Food assistance for asset  Proportion of assisted people informed about the programme (who is included, what people will receive, length of assistance) - ·  Male 24 ≥90 ≥90 Programme (who is included, what people will receive, length of assistance) - ·  Modality: Cash - Subactivity: Food assistance for asset  Proportion of assisted people informed about the programme (who is included, what people will receive, length of assistance) - ·  Modality: Cash - Subactivity: Food assistance for asset  Proportion of assisted people informed about the programme (who is included, what people will receive, length of assistance) - ·  Target Group: IDPs - Location: Cameroon - Modality: Food - Subactivity: Food assistance for asset  Proportion of assisted people informed about the programme (who is included, what people will receive, length of assistance) - ·  Target Group: Refugees - Location: Cameroon - Modality: Food - Subactivity: Food assistance for asset  Proportion of assisted people informed about the programme (who is included, what people will receive, length of assistance) - ·  Target Group: Refugees - Location: Cameroon - Modality: Food - Subactivity: Food assistance for asset  Proportion of assisted people informed about the programme (who is included, what people will receive, length of assistance) - ·  Target Group: Refugees - Location: Cameroon - Modality: Food - Subactivity: Food assistance for asset  Proportion of assisted people informed about the programme (who is included, what people will receive, length of assistance) - ·  Proportion of assisted people informed about the programme (who is included, what people will receive, length of about the programme (who is included, what people will receive, length of about the programme (who is included, what people will receive, length of a programme (who is included, what people will receive, length of a programme (who is included, what people will receive, length of a pro |                                          |                      |                        |                         |                         |               |              |           | monitoring |  |  |  |
| Target Group: Host Population - Location: Cameroon - Modality: Value Voucher - Subactivity: Food assistance for asset  Proportion of assisted people informed assistance)                                                                                                                                                                                                                                                                                                                                                                                                                                                                                                                                                                                                                                                                                                                                                                                                                                                                                                                                                                                                                                                                                                                                                                                                                                                                                                                                                                                                                                                                                                                                                                                                                                                                                                                                                                                                                                                                                                                                                      |                                          |                      |                        |                         |                         |               |              |           |            |  |  |  |
| Target Group: Host Population - Location: Carmeroon - Modality: Value Voucher - Subactivity: Food assistance for asset  Proportion of assisted people informed about the programme (who is included, Male 24 ≥90 ≥90 programme monitoring assistance)  WP programme (who leading assistance)  Target Group: IDPs - Location: Carmeroon - Modality: Cash - Subactivity: Food assistance for asset  Proportion of assisted people informed assistance)  Proportion of assisted people informed assistance or assistance for assistance for assistance for assistance)  Proportion of assisted people informed assistance or assistance for ass                 |                                          |                      |                        |                         |                         |               |              |           | · -        |  |  |  |
| Proportion of assisted people informed about the programme (who is included, what people will receive, length of assistance)  **Target Group: IDPs - Location: Cameroon - Modality: Cash - Subactivity: Food assistance for asset**  Proportion of assisted people informed about the programme (who is included, what people will receive, length of assistance)  **Target Group: IDPs - Location: Cameroon - Modality: Cash - Subactivity: Food assistance for asset**  Proportion of assisted people informed about the programme (who is included, what people will receive, length of assistance)  **Target Group: Refugees - Location: Cameroon - Modality: Food - Subactivity: Food assistance for asset**  **Proportion of assisted people informed assistance or asset**  **Proportion of assisted people informed assistance or asset**  **Proportion of assisted people informed about the programme (who is included, what people will receive, length of assistance)  **Proportion of assisted people informed about the programme (who is included, what people will receive, length of assistance)  **Proportion of assisted people informed about the programme (who is included, what people will receive, length of assistance)  **Proportion of assisted people informed about the programme (who is included, what people will receive, length of assistance)  **Proportion of assisted people informed about the programme (who is included, what people will receive, length of assistance)  **Proportion of assisted people informed about the programme (who is included, what people will receive, length of assistance)  **Proportion of assisted people informed about the programme (who is included, what people will receive, length of assistance)  **Proportion of assisted people informed about the programme (who is included, what people will receive, length of assistance)  **Proportion of assisted people informed about the programme (who is included, what people will receive, length of assistance)  **Proportion of assistance for asset**                                      |                                          |                      |                        |                         |                         |               | _            |           | monitoring |  |  |  |
| about the programme (who is included, what people will receive, length of assistance)  Target Group: IDPs - Location: Cameroon - Modality: Cash - Subactivity: Food assistance for asset  Proportion of assisted people informed about the programme (who is included, what people will receive, length of assistance)  Target Group: Refugees - Location: Cameroon - Modality: Cash - Subactivity: Food assistance for asset  Proportion of assisted people informed about the programme (who is included, what people will receive, length of assistance)  Target Group: Refugees - Location: Cameroon - Modality: Food - Subactivity: Food assistance for asset  Proportion of assisted people informed about the programme (who is included, what people will receive, length of assistance)  Target Group: Refugees - Location: Cameroon - Modality: Food - Subactivity: Food assistance for asset  Proportion of assisted people informed about the programme (who is included, what people will receive, length of assistance)  Activity 06: Implement Malnutrition prevention activities including BSFP, MAM treatment, Care takers of children in undertaking treatment for SAM, Food by prescription for ART patients, and strengthening capacity.  CrossCutting Indicator  Sex Baseline End-CSP 2022 Target 2022 2021 2020 source                                                                                                                                                                                                                                                                                                                                                                                                                                                                                                                                                                                                                                                                                                                                                                                   |                                          | ı: Cameroon -        | <b>Modality</b> : Va   | lue Voucher -           | Subactivity:            | Food assistan | ce for asset |           |            |  |  |  |
| what people will receive, length of assistance)  Target Group: IDPs - Location: Cameroon - Modality: Cash - Subactivity: Food assistance for asset  Proportion of assisted people informed about the programme (who is included, what people will receive, length of assistance)  Target Group: Refugees - Location: Cameroon - Modality: Food - Subactivity: Food assistance for asset  Proportion of assisted people informed assistance)  Male 28.6 \$90 \$90 \$90 \$90 \$90 \$90 \$90 \$90 \$90 \$90                                                                                                                                                                                                                                                                                                                                                                                                                                                                                                                                                                                                                                                                                                                                                                                                                                                                                                                                                                                                                                                                                                                                                                                                                                                                                                                                                                                                                                                                                                                                                                                                                       |                                          |                      |                        |                         |                         |               |              |           |            |  |  |  |
| assistance)                                                                                                                                                                                                                                                                                                                                                                                                                                                                                                                                                                                                                                                                                                                                                                                                                                                                                                                                                                                                                                                                                                                                                                                                                                                                                                                                                                                                                                                                                                                                                                                                                                                                                                                                                                                                                                                                                                                                                                                                                                                                                                                    |                                          |                      |                        |                         |                         |               |              |           |            |  |  |  |
| Target Group: IDPs - Location: Cameroon - Modality: Cash - Subactivity: Food assistance for asset  Proportion of assisted people informed about the programme (who is included, what people will receive, length of assistance)  Proportion of assisted people informed assistance)  Target Group: Refugees - Location: Cameroon - Modality: Food - Subactivity: Food assistance for asset  Proportion of assisted people informed about the programme (who is included, what people will receive, length of about the programme (who is included, what people will receive, length of about the programme (who is included, what people will receive, length of assistance)  Proportion of assisted people informed about the programme (who is included, what people will receive, length of assistance)  Proportion of assisted people informed about the programme (who is included, what people will receive, length of assistance)  Proportion of assisted people informed about the programme (who is included, what people will receive, length of assistance)  Proportion of assisted people informed about the programme (who is included, what people will receive, length of assistance)  Proportion of assisted people informed about the programme (who is included, what people will receive, length of assistance)  Proportion of assisted people informed about the programme (who is included, what people will receive, length of assistance)  Proportion of assisted people informed about the programme (who is included, what people will receive, length of assistance)  Proportion of assisted people informed about the programme (who is included, what people will receive, length of assistance for asset  Proportion of assistance for asset  Proportion of assisted people informed assistance for asset  Proportion of assisted people informed assistance for asset  Proportion of assistance for asse                                         |                                          | Overall              | 25.3                   | ≥90                     | ≥90                     |               |              |           | •          |  |  |  |
| Target Group: IDPs - Location: Cameroon - Modality: Cash - Subactivity: Food assistance for asset  Proportion of assisted people informed about the programme (who is included, what people will receive, length of assistance)  Target Group: Refugees - Location: Cameroon - Modality: Food - Subactivity: Food assistance for asset  Target Group: Refugees - Location: Cameroon - Modality: Food - Subactivity: Food assistance for asset  Proportion of assisted people informed about the programme (who is included, when the programme monitoring well assistance)  Target Group: Refugees - Location: Cameroon - Modality: Food - Subactivity: Food assistance for asset  Proportion of assisted people informed who is included, what people will receive, length of assistance)  WFP programme (who is included, what people will receive, length of assistance)  WFP programme (who is included, what people will receive, length of assistance)  Sex Baseline End-CSP 2022 Target 2022 2021 2020 source                                                                                                                                                                                                                                                                                                                                                                                                                                                                                                                                                                                                                                                                                                                                                                                                                                                                                                                                                                                                                                                                                                           | assistance)                              |                      |                        |                         |                         |               |              |           |            |  |  |  |
| Target Group: IDPs - Location: Cameroon - Modality: Cash - Subactivity: Food assistance for asset  Proportion of assisted people informed assistance)  Female 28.6 ≥90 ≥90                                                                                                                                                                                                                                                                                                                                                                                                                                                                                                                                                                                                                                                                                                                                                                                                                                                                                                                                                                                                                                                                                                                                                                                                                                                                                                                                                                                                                                                                                                                                                                                                                                                                                                                                                                                                                                                                                                                                                     |                                          |                      |                        |                         |                         |               |              |           |            |  |  |  |
| Target Group: IDPs - Location: Cameroon - Modality: Cash - Subactivity: Food assistance for asset  Proportion of assisted people informed about the programme (who is included, what people will receive, length of assistance) -   Target Group: Refugees - Location: Cameroon - Modality: Food - Subactivity: Food assistance for asset  Proportion of assisted people informed assistance) -   Proportion of assisted people informed about the programme (who is included, Male 28.6 ≥90 ≥90 ≥90                                                                                                                                                                                                                                                                                                                                                                                                                                                                                                                                                                                                                                                                                                                                                                                                                                                                                                                                                                                                                                                                                                                                                                                                                                                                                                                                                                                                                                                                                                                                                                                                                           |                                          |                      |                        |                         |                         |               |              |           | WFP        |  |  |  |
| Target Group: IDPs - Location: Cameroon - Modality: Cash - Subactivity: Food assistance for asset  Proportion of assisted people informed about the programme (who is included, what people will receive, length of assistance)  Proportion of assisted people informed about the programme (who is included, what people will receive, length of assistance)  Proportion of assisted people informed about the programme (who is included, what people will receive, length of assisted people informed about the programme (who is included, what people will receive, length of assisted Proportion Overall Proportion Proporti          |                                          |                      |                        |                         |                         |               |              |           | programme  |  |  |  |
| Proportion of assisted people informed about the programme (who is included, Male 28.6 ≥90 ≥90 Programme (who is included, Male 28.6 ≥90 ≥90 Programme monitoring assistance) - Proportion of assisted people informed about the programme what people will receive, length of assistance) - Proportion of assisted people informed about the programme (who is included, Male 7.4 ≥90 ≥90 17 17 2 WFP about the programme (who is included, Male 7.4 ≥90 ≥90 9 9.8 1 programme what people will receive, length of assistance) - Proportion of assisted people informed what people will receive, length of assistance) - Proportion of assistance) - Proportion of assistance) - Proportion of assistance) - Proportion assistance) - Proportion of assistance) - Proportion assistance) - Proportion of assistance of assi  |                                          |                      |                        |                         |                         |               |              |           | monitoring |  |  |  |
| about the programme (who is included, what people will receive, length of assistance)  Target Group: Refugees - Location: Cameroon - Modality: Food - Subactivity: Food assistance for asset  Proportion of assisted people informed about the programme (who is included, what people will receive, length of assistance)  WFP programme wonitoring  WFP programme monitoring  WFP programme monitoring  WFP programme monitoring  WFP programme monitoring  WFP programme in the programme was programme monitoring were about the programme (who is included, what people will receive, length of assistance)  WFP programme was programme was programme in the programme was programme wonitoring were programme monitoring were programme was pro             | Target Group: IDPs - Location: Cameroon  | n - Modality: (      | Cash - <b>Subact</b> i | i <b>vity</b> : Food as | sistance for a          | sset          |              |           |            |  |  |  |
| what people will receive, length of assistance)  Target Group: Refugees - Location: Cameroon - Modality: Food - Subactivity: Food assistance for asset  Proportion of assisted people informed about the programme (who is included, what people will receive, length of assistance)  WFP programme what people will receive, length of assistance)  Activity 06: Implement Malnutrition prevention activities including BSFP, MAM treatment, Care takers of children in undertaking treatment for SAM, Food by prescription for ART patients, and strengthening capacity.  CrossCutting Indicator  Sex Baseline End-CSP 2022 Target 2022 2021 2020 source                                                                                                                                                                                                                                                                                                                                                                                                                                                                                                                                                                                                                                                                                                                                                                                                                                                                                                                                                                                                                                                                                                                                                                                                                                                                                                                                                                                                                                                                     |                                          |                      |                        |                         |                         |               |              |           |            |  |  |  |
| assistance)  Target Group: Refugees - Location: Cameroon - Modality: Food - Subactivity: Food assistance for asset  Proportion of assisted people informed about the programme (who is included, Male 7.4 ≥90 ≥90 17 17 2 WFP about the programme (who is included, Wale 7.8 ≥90 ≥90 13 12.5 1.7 monitoring assistance)  Activity 06: Implement Malnutrition prevention activities including BSFP, MAM treatment, Care takers of children in undertaking treatment for SAM, Food by prescription for ART patients, and strengthening capacity.  CrossCutting Indicator Sex Baseline End-CSP 2022 Target 2022 2021 2020 source                                                                                                                                                                                                                                                                                                                                                                                                                                                                                                                                                                                                                                                                                                                                                                                                                                                                                                                                                                                                                                                                                                                                                                                                                                                                                                                                                                                                                                                                                                  |                                          |                      |                        |                         |                         |               |              |           |            |  |  |  |
| Target Group: Refugees - Location: Cameroon - Modality: Food - Subactivity: Food assistance for asset  Proportion of assisted people informed about the programme (who is included, what people will receive, length of assistance)  Overall 7.8 ≥90 ≥90 17 17 17 2 WFP programme what people will receive, length of assistance)  Activity 06: Implement Malnutrition prevention activities including BSFP, MAM treatment, Care takers of children in undertaking treatment for SAM, Food by prescription for ART patients, and strengthening capacity.  CrossCutting Indicator Sex Baseline End-CSP 2022 Target 2022 2021 2020 source                                                                                                                                                                                                                                                                                                                                                                                                                                                                                                                                                                                                                                                                                                                                                                                                                                                                                                                                                                                                                                                                                                                                                                                                                                                                                                                                                                                                                                                                                        |                                          | Overall              | 28.6                   | ≥90                     | ≥90                     |               |              |           |            |  |  |  |
| Target Group: Refugees - Location: Cameroon - Modality: Food - Subactivity: Food assistance for asset  Proportion of assisted people informed about the programme (who is included, what people will receive, length of assistance)  New Yere about the programme (who is included, what people will receive, length of assistance)  New Yere about the programme (who is included, what people will receive, length of assistance)  New Yere about the programme (who is included, what people will receive, length of assistance)  New Yere about the programme (who is included, what people will receive, length of assistance)  New Yere about the programme (who is included, what people will receive, length of assistance)  New Yere about the programme (who is included, what people will receive, length of a programme wonitoring were programme monitoring were were well as a programme will be about the programme what people will receive, length of a programme what people will r                          | assistance)                              |                      |                        |                         |                         |               |              |           |            |  |  |  |
| Target Group: Refugees - Location: Cameroon - Modality: Food - Subactivity: Food assistance for asset  Proportion of assisted people informed about the programme (who is included, what people will receive, length of assistance)  Overall 7.8 ≥90 ≥90 17 17 17 2 WFP programme what people will receive, length of assistance)  Activity 06: Implement Malnutrition prevention activities including BSFP, MAM treatment, Care takers of children in undertaking treatment for SAM, Food by prescription for ART patients, and strengthening capacity.  CrossCutting Indicator Sex Baseline End-CSP 2022 Target 2022 2021 2020 source                                                                                                                                                                                                                                                                                                                                                                                                                                                                                                                                                                                                                                                                                                                                                                                                                                                                                                                                                                                                                                                                                                                                                                                                                                                                                                                                                                                                                                                                                        |                                          |                      |                        |                         |                         |               |              |           |            |  |  |  |
| Target Group: Refugees - Location: Cameroon - Modality: Food - Subactivity: Food assistance for asset  Proportion of assisted people informed about the programme (who is included, what people will receive, length of assistance)    Male   7.4   ≥90   ≥90   9   9.8   1   programme what people will receive, length of assistance)    WFP                                                                                                                                                                                                                                                                                                                                                                                                                                                                                                                                                                                                                                                                                                                                                                                                                                                                                                                                                                                                                                                                                                                                                                                                                                                                                                                                                                                                                                                                                                                                                                                                                                                                                                                                                                                 |                                          |                      |                        |                         |                         |               |              |           |            |  |  |  |
| Target Group: Refugees - Location: Cameroon - Modality: Food - Subactivity: Food assistance for asset  Proportion of assisted people informed about the programme (who is included, what people will receive, length of assistance)    Male                                                                                                                                                                                                                                                                                                                                                                                                                                                                                                                                                                                                                                                                                                                                                                                                                                                                                                                                                                                                                                                                                                                                                                                                                                                                                                                                                                                                                                                                                                                                                                                                                                                                                                                                                                                                                                                                                    |                                          |                      |                        |                         |                         |               |              |           | programme  |  |  |  |
| Proportion of assisted people informed about the programme (who is included, what people will receive, length of assistance)                                                                                                                                                                                                                                                                                                                                                                                                                                                                                                                                                                                                                                                                                                                                                                                                                                                                                                                                                                                                                                                                                                                                                                                                                                                                                                                                                                                                                                                                                                                                                                                                                                                                                                                                                                                                                                                                                                                                                                                                   |                                          |                      |                        |                         |                         |               |              |           | monitoring |  |  |  |
| about the programme (who is included, what people will receive, length of assistance)  Male Overall 7.8 ≥90 ≥90 13 12.5 1.7 monitoring WFP programme monitoring                                                                                                                                                                                                                                                                                                                                                                                                                                                                                                                                                                                                                                                                                                                                                                                                                                                                                                                                                                                                                                                                                                                                | Target Group: Refugees - Location: Came  | eroon - <b>Modal</b> | ity: Food - Su         | <b>bactivity</b> : Foo  | d assistance            | for asset     |              |           |            |  |  |  |
| what people will receive, length of assistance) Overall 7.8 ≥90 ≥90 13 12.5 1.7 monitoring WFP programme monitoring WFP programme monitoring WFP programme monitoring WFP programme monitoring wff programme wf      | 1                                        | Female               | 8.2                    | ≥90                     | ≥90                     | 17            | 17           | 2         | WFP        |  |  |  |
| assistance) WFP programme monitoring and the state of children in undertaking treatment for SAM, Food by prescription for ART patients, and strengthening capacity.  CrossCutting Indicator Sex Baseline End-CSP 2022 Target 2022 2021 2020 source                                                                                                                                                                                                                                                                                                                                                                                                                                                                                                                                                                                                                                                                                                                                                                                                                                                                                                                                                                                                                                                                                                                                                                                                                                                                                                                                                                                                                                                                                                                                                                                                                                                                                                                                                                         |                                          |                      |                        |                         |                         |               |              | 1         |            |  |  |  |
| programme monitoring WFP programme monitoring WFP programme monitoring WFP programme monitoring wff programme monitoring MFP programme monitoring  |                                          | Overall              | 7.8                    | ≥90                     | ≥90                     | 13            | 12.5         | 1.7       |            |  |  |  |
| MFP programme monitoring  Activity 06: Implement Malnutrition prevention activities including BSFP, MAM treatment, Care takers of children in undertaking treatment for SAM, Food by prescription for ART patients, and strengthening capacity.  CrossCutting Indicator Sex Baseline End-CSP 2022 Target 2022 2021 2020 source                                                                                                                                                                                                                                                                                                                                                                                                                                                                                                                                                                                                                                                                                                                                                                                                                                                                                                                                                                                                                                                                                                                                                                                                                                                                                                                                                                                                                                                                                                                                                                                                                                                                                                                                                                                                 | assistance)                              |                      |                        |                         |                         |               |              |           |            |  |  |  |
| Activity 06: Implement Malnutrition prevention activities including BSFP, MAM treatment, Care takers of children in undertaking treatment for SAM, Food by prescription for ART patients, and strengthening capacity.  CrossCutting Indicator Sex Baseline End-CSP 2022 Target 2022 2021 2020 source                                                                                                                                                                                                                                                                                                                                                                                                                                                                                                                                                                                                                                                                                                                                                                                                                                                                                                                                                                                                                                                                                                                                                                                                                                                                                                                                                                                                                                                                                                                                                                                                                                                                                                                                                                                                                           |                                          |                      |                        |                         |                         |               |              |           |            |  |  |  |
| Activity 06: Implement Malnutrition prevention activities including BSFP, MAM treatment, Care takers of children in undertaking treatment for SAM, Food by prescription for ART patients, and strengthening capacity.  CrossCutting Indicator Sex Baseline End-CSP 2022 Target 2022 2021 2020 source                                                                                                                                                                                                                                                                                                                                                                                                                                                                                                                                                                                                                                                                                                                                                                                                                                                                                                                                                                                                                                                                                                                                                                                                                                                                                                                                                                                                                                                                                                                                                                                                                                                                                                                                                                                                                           |                                          |                      |                        |                         |                         |               |              |           | _          |  |  |  |
| Activity 06: Implement Malnutrition prevention activities including BSFP, MAM treatment, Care takers of children in undertaking treatment for SAM, Food by prescription for ART patients, and strengthening capacity.  CrossCutting Indicator Sex Baseline End-CSP 2022 Target 2022 2021 2020 source                                                                                                                                                                                                                                                                                                                                                                                                                                                                                                                                                                                                                                                                                                                                                                                                                                                                                                                                                                                                                                                                                                                                                                                                                                                                                                                                                                                                                                                                                                                                                                                                                                                                                                                                                                                                                           |                                          |                      |                        |                         |                         |               |              |           | programme  |  |  |  |
| for SAM, Food by prescription for ART patients, and strengthening capacity.  CrossCutting Indicator Sex Baseline End-CSP 2022 Target 2022 2021 2020 source                                                                                                                                                                                                                                                                                                                                                                                                                                                                                                                                                                                                                                                                                                                                                                                                                                                                                                                                                                                                                                                                                                                                                                                                                                                                                                                                                                                                                                                                                                                                                                                                                                                                                                                                                                                                                                                                                                                                                                     |                                          |                      |                        |                         |                         |               |              |           | monitoring |  |  |  |
| CrossCutting Indicator Sex Baseline End-CSP 2022 Target 2022 2021 2020 source                                                                                                                                                                                                                                                                                                                                                                                                                                                                                                                                                                                                                                                                                                                                                                                                                                                                                                                                                                                                                                                                                                                                                                                                                                                                                                                                                                                                                                                                                                                                                                                                                                                                                                                                                                                                                                                                                                                                                                                                                                                  |                                          |                      |                        |                         |                         |               |              |           |            |  |  |  |
|                                                                                                                                                                                                                                                                                                                                                                                                                                                                                                                                                                                                                                                                                                                                                                                                                                                                                                                                                                                                                                                                                                                                                                                                                                                                                                                                                                                                                                                                                                                                                                                                                                                                                                                                                                                                                                                                                                                                                                                                                                                                                                                                | for SAM, Food by prescription for ART p  | atients, and         | strengthenin           | g capacity.             |                         |               |              |           |            |  |  |  |
| Target Follow-up Follow-up                                                                                                                                                                                                                                                                                                                                                                                                                                                                                                                                                                                                                                                                                                                                                                                                                                                                                                                                                                                                                                                                                                                                                                                                                                                                                                                                                                                                                                                                                                                                                                                                                                                                                                                                                                                                                                                                                                                                                                                                                                                                                                     | CrossCutting Indicator                   | Sex                  | Baseline               |                         | 2022 Target             |               |              |           | source     |  |  |  |
|                                                                                                                                                                                                                                                                                                                                                                                                                                                                                                                                                                                                                                                                                                                                                                                                                                                                                                                                                                                                                                                                                                                                                                                                                                                                                                                                                                                                                                                                                                                                                                                                                                                                                                                                                                                                                                                                                                                                                                                                                                                                                                                                |                                          |                      |                        | Target                  |                         | Follow-up     | Follow-up    | Follow-up |            |  |  |  |

| Target Group: All - Location: Cameroon - Modality: Food - Subactivity: Prevention of acute malnutrition |         |      |     |     |    |      |      |            |  |
|---------------------------------------------------------------------------------------------------------|---------|------|-----|-----|----|------|------|------------|--|
| Proportion of assisted people informed                                                                  | Female  | 40.6 | ≥90 | ≥90 | 15 | 14.6 | 22.9 | WFP        |  |
| about the programme (who is included,                                                                   | Male    | 30.6 | ≥90 | ≥90 | 20 | 20.3 | 22.9 | programme  |  |
| what people will receive, length of                                                                     | Overall | 35.6 | ≥90 | ≥90 | 18 | 18.8 | 22.9 | monitoring |  |
| assistance)                                                                                             |         |      |     |     |    |      |      | WFP        |  |
|                                                                                                         |         |      |     |     |    |      |      | programme  |  |
|                                                                                                         |         |      |     |     |    |      |      | monitoring |  |
|                                                                                                         |         |      |     |     |    |      |      | WFP        |  |
|                                                                                                         |         |      |     |     |    |      |      | programme  |  |
|                                                                                                         |         |      |     |     |    |      |      | monitoring |  |

# **Environment indicators**

| Targeted communities benefit from WFP programmes in a manner that does not harm the environment                                                         |               |               |                   |              |                   |                   |                   |                                |  |  |
|---------------------------------------------------------------------------------------------------------------------------------------------------------|---------------|---------------|-------------------|--------------|-------------------|-------------------|-------------------|--------------------------------|--|--|
| Activity 04: Provide food assistance to support early recovery and community resilience, environmental protection and adaptation in target communities. |               |               |                   |              |                   |                   |                   |                                |  |  |
| CrossCutting Indicator                                                                                                                                  | Sex           | Baseline      | End-CSP<br>Target | 2022 Target  | 2022<br>Follow-up | 2021<br>Follow-up | 2020<br>Follow-up | source                         |  |  |
| Target Group: All - Location: Cameroon - Modality: Food - Subactivity: Food assistance for asset                                                        |               |               |                   |              |                   |                   |                   |                                |  |  |
| Proportion of activities for which<br>environmental risks have been screened<br>and, as required, mitigation actions<br>identified                      | Overall       | 100           | ≥100              | ≥100         | 100               | 100               | 100               | WFP programme monitoring       |  |  |
| Target Group: All - Location: Cameroon -                                                                                                                | Modality: Val | lue Voucher - | Subactivity:      | ood assistan | ce for asset      |                   |                   |                                |  |  |
| Proportion of activities for which<br>environmental risks have been screened<br>and, as required, mitigation actions<br>identified                      | Overall       | 100           | ≥100              | ≥100         | 100               | 100               | 100               | WFP<br>programme<br>monitoring |  |  |

| Cover page photo © WFP/Emily Pinna                                                                                    |
|-----------------------------------------------------------------------------------------------------------------------|
| School children in Zamay (Far North Region enjoying their nutritious food provided under the school feeding programme |
| World Food Programme Contact info                                                                                     |
| Wanja Kaaria<br>wanja.kaaria@wfp.org                                                                                  |

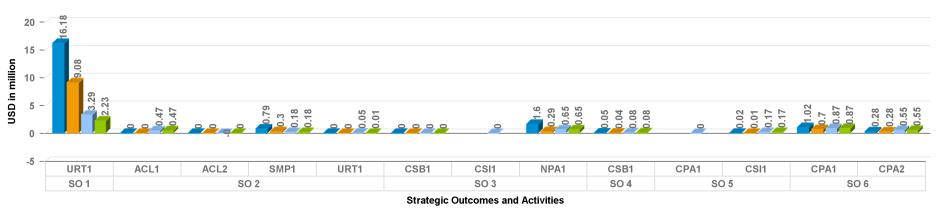
# **Financial Section**

Financial information is taken from WFP's financial records which have been submitted to WFP's auditors.

#### Cameroon Country Portfolio Budget 2022 (2018-2022)

#### Annual Financial Overview for the period 1 January to 31 December 2022 (Amount in USD)

#### **Annual CPB Overview**



| ■ Needs Based Plan ■ Implementation Plan | Available Resources Expenditures |
|------------------------------------------|----------------------------------|
|------------------------------------------|----------------------------------|

| Code | Strategic Outcome                                                                                                                                                                                                                                                                                                                                                        |
|------|--------------------------------------------------------------------------------------------------------------------------------------------------------------------------------------------------------------------------------------------------------------------------------------------------------------------------------------------------------------------------|
| SO 1 | Populations affected by disasters including refugees, IDPs, returnees and host populations in Cameroon have safe access to adequate and nutritious food during and after crises.                                                                                                                                                                                         |
| SO 2 | Vulnerable households in protracted displacement and communities at risk in chronically food-insecure areas have safe year-round access to adequate and nutritious food, and increase their resilience to shocks.                                                                                                                                                        |
| SO 3 | Children aged 6–59 months and vulnerable women and men in food-insecure prioritized districts have reduced malnutrition rates in line with national standards by 2020.                                                                                                                                                                                                   |
| SO 4 | Food-insecure smallholders, especially women, in priority districts of Far North, North, Adamaoua and Eastern regions have sustainably increased incomes to enhance their self-reliance and livelihoods and improve their productivity by 2020.                                                                                                                          |
| SO 5 | The Government's work to achieve zero hunger is supported by effective partnerships by 2030.                                                                                                                                                                                                                                                                             |
| SO 6 | Humanitarian and development partners in Cameroon have access to common services until appropriate and sustainable alternatives are available and reliable all year.                                                                                                                                                                                                     |
| Code | Country Activity Long Description                                                                                                                                                                                                                                                                                                                                        |
| ACL1 | Provide food assistance to support early recovery and community resilience, environmental protection and adaptation in target communities.                                                                                                                                                                                                                               |
| ACL2 | Provide food assistance to create productive assets and community market infrastructure, and support environmental protection and adaptation.                                                                                                                                                                                                                            |
| CPA1 | Provide safe and reliable air services for the humanitarian community and development partners until alternatives are available.                                                                                                                                                                                                                                         |
| CPA1 | Provide technical expertise to partners and stakeholders in support of a national nutrition-sensitive, shock-responsive and gender-responsive safety net system, and provide common management of information technology, warehouses and delivery corridors.                                                                                                             |
| CPA2 | Provide supply chain services to humanitarian and development partners, including transport, storage of food and non food items.                                                                                                                                                                                                                                         |
| CSB1 | Provide technical assistance for small-scale farmers and cooperatives – prioritizing women's representation and leadership – in post-harvest management and value-chain opportunities, in collaboration with IFAD and FAO.                                                                                                                                               |
| CSB1 | Train community health workers in malnutrition prevention through multi-sectoral coordination systems and partnerships, and enhance capacities in health districts to implement the joint action plan and support SUN.                                                                                                                                                   |
| CSI1 | Enhance capacities in health districts to implement the joint action plan and support SUN.                                                                                                                                                                                                                                                                               |
| CSI1 | Provide technical expertise to Government and partners to plan and coordinate work for zero hunger, including early warning, preparedness and food security and nutrition response, national nutrition-sensitive, shock-responsive and gender-responsive safety net systems, and provide common management of information technology, warehouses and delivery corridors. |
| NPA1 | Implement Malnutrition prevention activities including BSFP, MAM treatment, Care takers of children in undertaking treatment for SAM, Food by prescription for ART patients, and strengthening capacity.                                                                                                                                                                 |
| SMP1 | Provide school feeding and a home-grown school feeding pilot for primary school children in target regions.                                                                                                                                                                                                                                                              |
| URT1 | Provide targeted seasonal food assistance to food-insecure host populations during lean seasons to address short-term hunger gaps.                                                                                                                                                                                                                                       |

Cameroon Country Portfolio Budget 2022 (2018-2022)

Annual Financial Overview for the period 1 January to 31 December 2022 (Amount in USD)

URT1 Provide unconditional food assistance with accompanying social and behavioural change communication for vulnerable households affected by disaster.

#### Cameroon Country Portfolio Budget 2022 (2018-2022)

## Annual Financial Overview for the period 1 January to 31 December 2022 (Amount in USD)

| Strategic<br>Result | Strategic Outcome                                                                                                                                                                                                 | Activity                                                                                                                                            | Needs Based Plan | Implementation Plan | Available Resources | Expenditures |
|---------------------|-------------------------------------------------------------------------------------------------------------------------------------------------------------------------------------------------------------------|-----------------------------------------------------------------------------------------------------------------------------------------------------|------------------|---------------------|---------------------|--------------|
|                     | Populations affected by disasters including refugees, IDPs, returnees and host populations in Cameroon have safe access to adequate and nutritious food during and after crises.                                  | Provide unconditional food assistance with accompanying social and behavioural change communication for vulnerable households affected by disaster. | 16,175,324       | 9,076,768           | 3,292,313           | 2,225,203    |
|                     |                                                                                                                                                                                                                   | Non Activity Specific                                                                                                                               | 0                | 0                   | 0                   | 0            |
| 1                   | Vulnerable households in protracted displacement and communities at risk in chronically food-insecure areas have safe year-round access to adequate and nutritious food, and increase their resilience to shocks. | Provide food assistance to support early recovery and community resilience, environmental protection and adaptation in target communities.          | 0                | 0                   | 473,786             | 473,786      |
|                     |                                                                                                                                                                                                                   | Provide food assistance to create productive assets and community market infrastructure, and support environmental protection and adaptation.       | 0                | 0                   | 0                   | 0            |
|                     |                                                                                                                                                                                                                   | Provide school feeding and<br>a home-grown school<br>feeding pilot for primary<br>school children in target<br>regions.                             | 792,757          | 295,024             | 177,339             | 177,339      |

This computer generated report is certified by the Chief of Contribution Accounting and Donor Financial Reporting Branch (FINC)

Page 1 of 5 23/01/2023 16:16:26

### Cameroon Country Portfolio Budget 2022 (2018-2022)

## Annual Financial Overview for the period 1 January to 31 December 2022 (Amount in USD)

| Strategic<br>Result       | Strategic Outcome                                                                                                                                                                                                 | Activity                                                                                                                                                                                                              | Needs Based Plan | Implementation Plan | Available Resources | Expenditures |
|---------------------------|-------------------------------------------------------------------------------------------------------------------------------------------------------------------------------------------------------------------|-----------------------------------------------------------------------------------------------------------------------------------------------------------------------------------------------------------------------|------------------|---------------------|---------------------|--------------|
| 1                         | Vulnerable households in protracted displacement and communities at risk in chronically food-insecure areas have safe year-round access to adequate and nutritious food, and increase their resilience to shocks. | Provide targeted seasonal food assistance to food-insecure host populations during lean seasons to address short-term hunger gaps.                                                                                    | 0                | 0                   | 48,153              | 6,438        |
| Subtotal S<br>Target 2.1) | strategic Result 1. Everyone has a                                                                                                                                                                                | access to food (SDG                                                                                                                                                                                                   | 16,968,082       | 9,371,792           | 3,991,592           | 2,882,765    |
|                           | Children aged 6–59 months and vulnerable women and men in food-insecure prioritized districts have reduced malnutrition rates in line with national standards by 2020.                                            | Train community health workers in malnutrition prevention through multisectoral coordination systems and partnerships, and enhance capacities in health districts to implement the joint action plan and support SUN. | 0                | 0                   | 0                   | 0            |
| 2                         |                                                                                                                                                                                                                   | Enhance capacities in health districts to implement the joint action plan and support SUN.                                                                                                                            |                  |                     | 0                   |              |
|                           |                                                                                                                                                                                                                   | Implement Malnutrition prevention activities including BSFP, MAM treatment, Care takers of children in undertaking treatment for SAM, Food by prescription for ART patients, and strengthening capacity.              | 1,603,611        | 293,066             | 654,412             | 654,412      |
| Subtotal S<br>Target 2.2) | strategic Result 2. No one suffers                                                                                                                                                                                | from malnutrition (SDG                                                                                                                                                                                                | 1,603,611        | 293,066             | 654,412             | 654,412      |

This computer generated report is certified by the Chief of Contribution Accounting and Donor Financial Reporting Branch (FINC)

Page 2 of 5 23/01/2023 16:16:26

### Cameroon Country Portfolio Budget 2022 (2018-2022)

## Annual Financial Overview for the period 1 January to 31 December 2022 (Amount in USD)

| Strategic<br>Result                                                                                  | Strategic Outcome                                                                                                                                                                                                                               | Activity                                                                                                                                                                                                                   | Needs Based Plan | Implementation Plan | Available Resources | Expenditures |
|------------------------------------------------------------------------------------------------------|-------------------------------------------------------------------------------------------------------------------------------------------------------------------------------------------------------------------------------------------------|----------------------------------------------------------------------------------------------------------------------------------------------------------------------------------------------------------------------------|------------------|---------------------|---------------------|--------------|
| 3                                                                                                    | Food-insecure smallholders, especially women, in priority districts of Far North, North, Adamaoua and Eastern regions have sustainably increased incomes to enhance their self-reliance and livelihoods and improve their productivity by 2020. | Provide technical assistance for small-scale farmers and cooperatives – prioritizing women's representation and leadership – in post-harvest management and value-chain opportunities, in collaboration with IFAD and FAO. | 48,183           | 38,547              | 84,644              | 84,644       |
| Subtotal Strategic Result 3. Smallholders have improved food security and nutrition (SDG Target 2.3) |                                                                                                                                                                                                                                                 | 48,183                                                                                                                                                                                                                     | 38,547           | 84,644              | 84,644              |              |

Page 3 of 5 23/01/2023 16:16:26

### Cameroon Country Portfolio Budget 2022 (2018-2022)

## Annual Financial Overview for the period 1 January to 31 December 2022 (Amount in USD)

| Strategic<br>Result                                                                                       | Strategic Outcome                                                                            | Activity                                                                                                                                                                                                                                                                                                                                                                 | Needs Based Plan | Implementation Plan | Available Resources | Expenditures |
|-----------------------------------------------------------------------------------------------------------|----------------------------------------------------------------------------------------------|--------------------------------------------------------------------------------------------------------------------------------------------------------------------------------------------------------------------------------------------------------------------------------------------------------------------------------------------------------------------------|------------------|---------------------|---------------------|--------------|
|                                                                                                           |                                                                                              | Provide technical expertise to partners and stakeholders in support of a national nutritionsensitive, shockresponsive and genderresponsive safety net system, and provide common management of information technology, warehouses and delivery corridors.                                                                                                                |                  |                     | 0                   |              |
| 5                                                                                                         | The Government's work to achieve zero hunger is supported by effective partnerships by 2030. | Provide technical expertise to Government and partners to plan and coordinate work for zero hunger, including early warning, preparedness and food security and nutrition response, national nutrition-sensitive, shock-responsive and gender-responsive safety net systems, and provide common management of information technology, warehouses and delivery corridors. | 15,000           | 12,000              | 170,923             | 170,923      |
| Subtotal Strategic Result 5. Countries have strengthened capacity to implement the SDGs (SDG Target 17.9) |                                                                                              | 15,000                                                                                                                                                                                                                                                                                                                                                                   | 12,000           | 170,923             | 170,923             |              |

Page 4 of 5 23/01/2023 16:16:26

### Cameroon Country Portfolio Budget 2022 (2018-2022)

## Annual Financial Overview for the period 1 January to 31 December 2022 (Amount in USD)

| Strategic<br>Result | Strategic Outcome                                                                                      | Activity                                                                                                                         | Needs Based Plan | Implementation Plan | Available Resources | Expenditures |
|---------------------|--------------------------------------------------------------------------------------------------------|----------------------------------------------------------------------------------------------------------------------------------|------------------|---------------------|---------------------|--------------|
| 8                   | Humanitarian and development partners in Cameroon have access to common services until                 | Provide safe and reliable air services for the humanitarian community and development partners until alternatives are available. | 1,023,102        | 700,839             | 872,791             | 872,791      |
| Ü                   | appropriate and sustainable alternatives are available and reliable all year.                          | Provide supply chain services to humanitarian and development partners, including transport, storage of food and non food items. | 281,580          | 281,580             | 547,252             | 547,252      |
| technology          | Strategic Result 8. Sharing of kno<br>y strengthen global partnership s<br>the SDGs (SDG Target 17.16) |                                                                                                                                  | 1,304,682        | 982,419             | 1,420,043           | 1,420,043    |
|                     | Non SO Specific                                                                                        | Non Activity Specific                                                                                                            | 0                | 0                   | 0                   | 0            |
| Subtotal S          | Strategic Result                                                                                       |                                                                                                                                  | 0                | 0                   | 0                   | 0            |
| Total Direc         | ct Operational Cost                                                                                    |                                                                                                                                  | 19,939,558       | 10,697,824          | 6,321,614           | 5,212,788    |
| Direct Sup          | port Cost (DSC)                                                                                        |                                                                                                                                  | 1,075,703        | 1,071,522           | 1,069,313           | 1,069,313    |
| Total Direc         | et Costs                                                                                               | 21,015,261                                                                                                                       | 11,769,346       | 7,390,927           | 6,282,101           |              |
| Indirect Su         | ipport Cost (ISC)                                                                                      | 1,346,702                                                                                                                        | 744,872          | -193,526            | -193,526            |              |
| Grand Tota          | al                                                                                                     | 22,361,963                                                                                                                       | 12,514,218       | 7,197,401           | 6,088,575           |              |

Wannee Piyabongkarn
Chief
Contribution Accounting and Donor Financial Reporting Branch

Page 5 of 5 23/01/2023 16:16:26

#### **Columns Definition**

#### Needs Based Plan

Latest annual approved version of operational needs as of December of the reporting year. WFP's needs-based plans constitute an appeal for resources to implement operations which are designed based on needs assessments undertaken in collaboration with government counterparts and partners

#### Implementation Plan

Implementation Plan as of January of the reporting period which represents original operational prioritized needs taking into account funding forecasts of available resources and operational challenges

#### Available Resources

Unspent Balance of Resources carried forward, Allocated contribution in the current year, Advances and Other resources in the current year. It excludes contributions that are stipulated by donor for use in future years

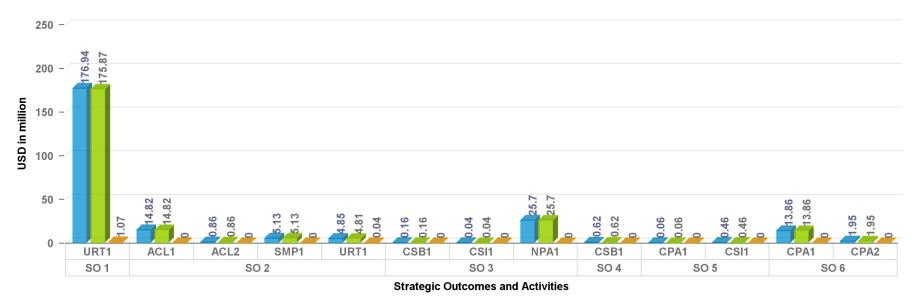
#### Expenditures

Monetary value of goods and services received and recorded within the reporting year

## Cameroon Country Portfolio Budget 2022 (2018-2022)

# **Cumulative Financial Overview as at 31 December 2022 (Amount in USD)**

#### **Cumulative CPB Overview**



| ■ Allocated Resources ■ Expenditures ■ I | <b>Balance of Resources</b> |
|------------------------------------------|-----------------------------|
|------------------------------------------|-----------------------------|

| Code | Strategic Outcome                                                                                                                                                                                                                                            |
|------|--------------------------------------------------------------------------------------------------------------------------------------------------------------------------------------------------------------------------------------------------------------|
| SO 1 | Populations affected by disasters including refugees, IDPs, returnees and host populations in Cameroon have safe access to adequate and nutritious food during and after crises.                                                                             |
| SO 2 | Vulnerable households in protracted displacement and communities at risk in chronically food-insecure areas have safe year-round access to adequate and nutritious food, and increase their resilience to shocks.                                            |
| SO 3 | Children aged 6–59 months and vulnerable women and men in food-insecure prioritized districts have reduced malnutrition rates in line with national standards by 2020.                                                                                       |
| SO 4 | Food-insecure smallholders, especially women, in priority districts of Far North, North, Adamaoua and Eastern regions have sustainably increased incomes to enhance their self-reliance and livelihoods and improve their productivity by 2020.              |
| SO 5 | The Government's work to achieve zero hunger is supported by effective partnerships by 2030.                                                                                                                                                                 |
| SO 6 | Humanitarian and development partners in Cameroon have access to common services until appropriate and sustainable alternatives are available and reliable all year.                                                                                         |
| Code | Country Activity - Long Description                                                                                                                                                                                                                          |
| ACL1 | Provide food assistance to support early recovery and community resilience, environmental protection and adaptation in target communities.                                                                                                                   |
| ACL2 | Provide food assistance to create productive assets and community market infrastructure, and support environmental protection and adaptation.                                                                                                                |
| CPA1 | Provide safe and reliable air services for the humanitarian community and development partners until alternatives are available.                                                                                                                             |
| CPA1 | Provide technical expertise to partners and stakeholders in support of a national nutrition-sensitive, shock-responsive and gender-responsive safety net system, and provide common management of information technology, warehouses and delivery corridors. |
| CPA2 | Provide supply chain services to humanitarian and development partners, including transport, storage of food and non food items.                                                                                                                             |

# Cameroon Country Portfolio Budget 2022 (2018-2022)

# Cumulative Financial Overview as at 31 December 2022 (Amount in USD)

| Code | Country Activity - Long Description                                                                                                                                                                                                                                                                                                                                      |
|------|--------------------------------------------------------------------------------------------------------------------------------------------------------------------------------------------------------------------------------------------------------------------------------------------------------------------------------------------------------------------------|
| CSB1 | Provide technical assistance for small-scale farmers and cooperatives – prioritizing women's representation and leadership – in post-harvest management and value-chain opportunities, in collaboration with IFAD and FAO.                                                                                                                                               |
| CSB1 | Train community health workers in malnutrition prevention through multi-sectoral coordination systems and partnerships, and enhance capacities in health districts to implement the joint action plan and support SUN.                                                                                                                                                   |
| CSI1 | Enhance capacities in health districts to implement the joint action plan and support SUN.                                                                                                                                                                                                                                                                               |
| CSI1 | Provide technical expertise to Government and partners to plan and coordinate work for zero hunger, including early warning, preparedness and food security and nutrition response, national nutrition-sensitive, shock-responsive and gender-responsive safety net systems, and provide common management of information technology, warehouses and delivery corridors. |
| NPA1 | Implement Malnutrition prevention activities including BSFP, MAM treatment, Care takers of children in undertaking treatment for SAM, Food by prescription for ART patients, and strengthening capacity.                                                                                                                                                                 |
| SMP1 | Provide school feeding and a home-grown school feeding pilot for primary school children in target regions.                                                                                                                                                                                                                                                              |
| URT1 | Provide targeted seasonal food assistance to food-insecure host populations during lean seasons to address short-term hunger gaps.                                                                                                                                                                                                                                       |
| URT1 | Provide unconditional food assistance with accompanying social and behavioural change communication for vulnerable households affected by disaster.                                                                                                                                                                                                                      |

# Cameroon Country Portfolio Budget 2022 (2018-2022)

# **Cumulative Financial Overview as at 31 December 2022 (Amount in USD)**

| Strategic<br>Result | Strategic Outcome                                                                                                                                                                                                 | Activity                                                                                                                                      | Needs Based<br>Plan | Allocated<br>Contributions | Advance and<br>Allocation | Allocated<br>Resources | Expenditures | Balance of Resources |
|---------------------|-------------------------------------------------------------------------------------------------------------------------------------------------------------------------------------------------------------------|-----------------------------------------------------------------------------------------------------------------------------------------------|---------------------|----------------------------|---------------------------|------------------------|--------------|----------------------|
|                     |                                                                                                                                                                                                                   | Provide food assistance to support early recovery and community resilience, environmental protection and adaptation in target communities.    | 27,333,557          | 14,819,502                 | 0                         | 14,819,502             | 14,819,502   | 0                    |
| 1                   | Vulnerable households in protracted displacement and communities at risk in chronically food-insecure areas have safe year-round access to adequate and nutritious food, and increase their resilience to shocks. | Provide food assistance to create productive assets and community market infrastructure, and support environmental protection and adaptation. | 1,739,075           | 857,553                    | 0                         | 857,553                | 857,553      | 0                    |
|                     |                                                                                                                                                                                                                   | Provide school feeding and a home-grown school feeding pilot for primary school children in target regions.                                   | 12,488,609          | 5,126,825                  | 0                         | 5,126,825              | 5,126,825    | 0                    |

This computer generated report is certified by the Chief of Contribution Accounting and Donor Financial Reporting Branch (FINC)

Page 1 of 7 23/01/2023 16:15:39

## Cameroon Country Portfolio Budget 2022 (2018-2022)

# **Cumulative Financial Overview as at 31 December 2022 (Amount in USD)**

| Strategic<br>Result                                                                | Strategic Outcome                                                                                                                                                                                                 | Activity                                                                                                                                            | Needs Based<br>Plan | Allocated<br>Contributions | Advance and Allocation | Allocated<br>Resources | Expenditures | Balance of Resources |
|------------------------------------------------------------------------------------|-------------------------------------------------------------------------------------------------------------------------------------------------------------------------------------------------------------------|-----------------------------------------------------------------------------------------------------------------------------------------------------|---------------------|----------------------------|------------------------|------------------------|--------------|----------------------|
|                                                                                    | Vulnerable households in protracted displacement and communities at risk in chronically food-insecure areas have safe year-round access to adequate and nutritious food, and increase their resilience to shocks. | Provide targeted seasonal food assistance to food-insecure host populations during lean seasons to address short-term hunger gaps.                  | 5,862,763           | 4,850,866                  | 0                      | 4,850,866              | 4,809,150    | 41,716               |
| 1                                                                                  | Populations affected by disasters including refugees, IDPs, returnees and host                                                                                                                                    | Provide unconditional food assistance with accompanying social and behavioural change communication for vulnerable households affected by disaster. | 296,108,481         | 176,939,671                | 0                      | 176,939,671            | 175,872,560  | 1,067,111            |
|                                                                                    | populations in Cameroon have safe access to adequate and nutritious food during and after crises.                                                                                                                 | Non Activity Specific                                                                                                                               | 0                   | 0                          | 0                      | 0                      | 0            | 0                    |
| Subtotal Strategic Result 1. Everyone has access to food (SDG Target 2.1)  343,532 |                                                                                                                                                                                                                   |                                                                                                                                                     | 343,532,485         | 202,594,417                | 0                      | 202,594,417            | 201,485,591  | 1,108,826            |

This computer generated report is certified by the Chief of Contribution Accounting and Donor Financial Reporting Branch (FINC)

Page 2 of 7 23/01/2023 16:15:39

# Cameroon Country Portfolio Budget 2022 (2018-2022)

## **Cumulative Financial Overview as at 31 December 2022 (Amount in USD)**

| Strategic<br>Result                                                            | Strategic Outcome                                                                                                                                                      | Activity                                                                                                                                                                                                              | Needs Based<br>Plan | Allocated<br>Contributions | Advance and<br>Allocation | Allocated<br>Resources | Expenditures | Balance of<br>Resources |
|--------------------------------------------------------------------------------|------------------------------------------------------------------------------------------------------------------------------------------------------------------------|-----------------------------------------------------------------------------------------------------------------------------------------------------------------------------------------------------------------------|---------------------|----------------------------|---------------------------|------------------------|--------------|-------------------------|
|                                                                                |                                                                                                                                                                        | Train community health workers in malnutrition prevention through multisectoral coordination systems and partnerships, and enhance capacities in health districts to implement the joint action plan and support SUN. | 154,142             | 158,799                    | 0                         | 158,799                | 158,799      | 0                       |
| 2                                                                              | Children aged 6–59 months and vulnerable women and men in food-insecure prioritized districts have reduced malnutrition rates in line with national standards by 2020. | Enhance capacities in health districts to implement the joint action plan and support SUN.                                                                                                                            | 41,364              | 39,208                     | 0                         | 39,208                 | 39,208       | 0                       |
|                                                                                |                                                                                                                                                                        | Implement Malnutrition prevention activities including BSFP, MAM treatment, Care takers of children in undertaking treatment for SAM, Food by prescription for ART patients, and strengthening capacity.              | 44,306,345          | 25,698,589                 | 0                         | 25,698,589             | 25,698,589   | 0                       |
| Subtotal Strategic Result 2. No one suffers from malnutrition (SDG Target 2.2) |                                                                                                                                                                        |                                                                                                                                                                                                                       | 44,501,851          | 25,896,596                 | 0                         | 25,896,596             | 25,896,596   | 0                       |

This computer generated report is certified by the Chief of Contribution Accounting and Donor Financial Reporting Branch (FINC)

Page 3 of 7 23/01/2023 16:15:39

## Cameroon Country Portfolio Budget 2022 (2018-2022)

# **Cumulative Financial Overview as at 31 December 2022 (Amount in USD)**

| Strategic<br>Result                                                                                  | Strategic Outcome                                                                                                                                                                                                                               | Activity                                                                                                                                                                                                                   | Needs Based<br>Plan | Allocated<br>Contributions | Advance and Allocation | Allocated<br>Resources | Expenditures | Balance of<br>Resources |
|------------------------------------------------------------------------------------------------------|-------------------------------------------------------------------------------------------------------------------------------------------------------------------------------------------------------------------------------------------------|----------------------------------------------------------------------------------------------------------------------------------------------------------------------------------------------------------------------------|---------------------|----------------------------|------------------------|------------------------|--------------|-------------------------|
| 3                                                                                                    | Food-insecure smallholders, especially women, in priority districts of Far North, North, Adamaoua and Eastern regions have sustainably increased incomes to enhance their self-reliance and livelihoods and improve their productivity by 2020. | Provide technical assistance for small-scale farmers and cooperatives – prioritizing women's representation and leadership – in post-harvest management and value-chain opportunities, in collaboration with IFAD and FAO. | 1,428,539           | 621,954                    | 0                      | 621,954                | 621,954      | 0                       |
| Subtotal Strategic Result 3. Smallholders have improved food security and nutrition (SDG Target 2.3) |                                                                                                                                                                                                                                                 |                                                                                                                                                                                                                            | 1,428,539           | 621,954                    | 0                      | 621,954                | 621,954      | 0                       |

This computer generated report is certified by the Chief of Contribution Accounting and Donor Financial Reporting Branch (FINC)

Page 4 of 7 23/01/2023 16:15:39

# Cameroon Country Portfolio Budget 2022 (2018-2022)

# **Cumulative Financial Overview as at 31 December 2022 (Amount in USD)**

| Strategic<br>Result                                                                                       | Strategic Outcome                                                                            | Activity                                                                                                                                                                                                                                                                                                                                                                 | Needs Based<br>Plan | Allocated<br>Contributions | Advance and Allocation | Allocated<br>Resources | Expenditures | Balance of Resources |
|-----------------------------------------------------------------------------------------------------------|----------------------------------------------------------------------------------------------|--------------------------------------------------------------------------------------------------------------------------------------------------------------------------------------------------------------------------------------------------------------------------------------------------------------------------------------------------------------------------|---------------------|----------------------------|------------------------|------------------------|--------------|----------------------|
|                                                                                                           |                                                                                              | Provide technical expertise to partners and stakeholders in support of a national nutrition-sensitive, shock-responsive and gender-responsive safety net system, and provide common management of information technology, warehouses and delivery corridors.                                                                                                             | 1,363,826           | 57,836                     | 0                      | 57,836                 | 57,836       | 0                    |
| 5                                                                                                         | The Government's work to achieve zero hunger is supported by effective partnerships by 2030. | Provide technical expertise to Government and partners to plan and coordinate work for zero hunger, including early warning, preparedness and food security and nutrition response, national nutrition-sensitive, shock-responsive and gender-responsive safety net systems, and provide common management of information technology, warehouses and delivery corridors. | 3,624,733           | 455,443                    | 0                      | 455,443                | 455,443      | 0                    |
| Subtotal Strategic Result 5. Countries have strengthened capacity to implement the SDGs (SDG Target 17.9) |                                                                                              | 4,988,559                                                                                                                                                                                                                                                                                                                                                                | 513,279             | 0                          | 513,279                | 513,279                | 0            |                      |

This computer generated report is certified by the Chief of Contribution Accounting and Donor Financial Reporting Branch (FINC)

Page 5 of 7 23/01/2023 16:15:39

# Cameroon Country Portfolio Budget 2022 (2018-2022)

## **Cumulative Financial Overview as at 31 December 2022 (Amount in USD)**

| Strategic<br>Result                                                                                                                                                         | Strategic Outcome                                                                                                                                                    | Activity                                                                                                                         | Needs Based<br>Plan | Allocated<br>Contributions | Advance and Allocation | Allocated<br>Resources | Expenditures | Balance of Resources |
|-----------------------------------------------------------------------------------------------------------------------------------------------------------------------------|----------------------------------------------------------------------------------------------------------------------------------------------------------------------|----------------------------------------------------------------------------------------------------------------------------------|---------------------|----------------------------|------------------------|------------------------|--------------|----------------------|
|                                                                                                                                                                             |                                                                                                                                                                      | Provide safe and reliable air services for the humanitarian community and development partners until alternatives are available. | 20,235,773          | 13,857,242                 | 0                      | 13,857,242             | 13,857,242   | 0                    |
| 8                                                                                                                                                                           | Humanitarian and development partners in Cameroon have access to common services until appropriate and sustainable alternatives are available and reliable all year. | Provide supply chain services to humanitarian and development partners, including transport, storage of food and non food items. | 4,699,073           | 1,951,481                  | 0                      | 1,951,481              | 1,951,481    | 0                    |
|                                                                                                                                                                             |                                                                                                                                                                      | Non Activity Specific                                                                                                            | 0                   | 0                          | 0                      | 0                      | 0            | 0                    |
| Subtotal S                                                                                                                                                                  | trategic Result & Sharing of know                                                                                                                                    | wledge expertise and                                                                                                             | U                   | U                          | U                      | 0                      | U            | U                    |
| Subtotal Strategic Result 8. Sharing of knowledge, expertise and technology strengthen global partnership support to country efforts to achieve the SDGs (SDG Target 17.16) |                                                                                                                                                                      | 24,934,845                                                                                                                       | 15,808,722          | 0                          | 15,808,722             | 15,808,722             | 0            |                      |
|                                                                                                                                                                             |                                                                                                                                                                      | Non Activity Specific                                                                                                            | 0                   | 0                          | 0                      | 0                      | 0            | 0                    |
| Subtotal S                                                                                                                                                                  | Subtotal Strategic Result                                                                                                                                            |                                                                                                                                  |                     | 0                          | 0                      | 0                      | 0            | 0                    |
| Total Direc                                                                                                                                                                 | Total Direct Operational Cost 419,3                                                                                                                                  |                                                                                                                                  |                     | 245,434,968                | 0                      | 245,434,968            | 244,326,141  | 1,108,826            |

This computer generated report is certified by the Chief of Contribution Accounting and Donor Financial Reporting Branch (FINC)

# Cameroon Country Portfolio Budget 2022 (2018-2022)

# Cumulative Financial Overview as at 31 December 2022 (Amount in USD)

| Strategic<br>Result                | Strategic Outcome | Activity | Needs Based<br>Plan | Allocated<br>Contributions | Advance and Allocation | Allocated<br>Resources | Expenditures | Balance of Resources |
|------------------------------------|-------------------|----------|---------------------|----------------------------|------------------------|------------------------|--------------|----------------------|
| Direct Support Cost (DSC)          |                   |          | 21,915,355          | 14,668,597                 | 0                      | 14,668,597             | 14,668,597   | 0                    |
| Total Direct Costs                 |                   |          | 441,301,635         | 260,103,564                | 0                      | 260,103,564            | 258,994,738  | 1,108,826            |
| Indirect Support Cost (ISC)        |                   |          | 28,363,738          | 15,318,042                 |                        | 15,318,042             | 15,318,042   | 0                    |
| Carry-over to subsequent operation |                   |          |                     |                            |                        |                        |              | 591,076              |
| Grand Total                        |                   |          | 469,665,373         | 275,421,606                | 0                      | 275,421,606            | 274,312,780  | 517,751              |

This donor financial report is interim

Wannee Piyabongkarn

Chief
Contribution Accounting and Donor Financial Reporting Branch
Page 7 of 7

#### **Columns Definition**

#### Needs Based Plan

Latest approved version of operational needs. WFP's needs-based plans constitute an appeal for resources to implement operations which are designed based on needs assessments undertaken in collaboration with government counterparts and partners

#### **Allocated Contributions**

Allocated contributions include confirmed contributions with exchange rate variations, multilateral contributions, miscellaneous income, resource transferred, cost recovery and other financial adjustments (e.g. refinancing). It excludes internal advance and allocation and contributions that are stipulated by donor for use in future years.

#### Advance and allocation

Internal advanced/allocated resources but not repaid. This includes different types of internal advance (Internal Project Lending or Macro-advance Financing) and allocation (Immediate Response Account)

#### Allocated Resources

Sum of Allocated Contributions, Advance and Allocation

#### **Expenditures**

Cumulative monetary value of goods and services received and recorded within the reporting period

#### Balance of Resources

Allocated Resources minus Expenditures