## **ANNUAL EVALUATION REPORT 2022**



#### **OVERVIEW OF EVALUATIONS**





**CENTRALIZED** 

**27** completed

ongoing

evaluations in 2023



**DECENTRALIZED** 

completed

commissioned

by HQ divisions

country offices with evaluations completed or ongoing



**IMPACT** 

windows open climate & resilience cash-based transfers & gender school-based programmes

workstream optimizing humanitarian interventions

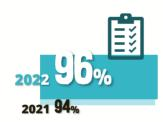
countries active

## **QUALITY**

Evaluation reports rated as "satisfactory" or "highly satisfactory"



Completed decentralized evaluations that have used the Quality Support Service for draft reports



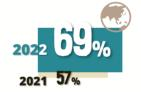
#### **COVERAGE**

CSPs or interim **CSPs** evaluated 2021 40%

Active policies evaluated

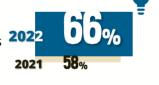
2021

Country offices with at least one decentralized evaluation completed in the I/CSP



### **USE**

**Implemented** evaluation recommendations 2022



WFP draft policies and draft country strategic plans which refer explicitly to evaluation evidence



## **CAPACITY**

Gender ratio in evaluation teams

2021 51%

Geographical diversity in evaluation teams

2021 **47**% developing country

# **OF EVALUATION FUNCTION**

**PERFORMANCE** 

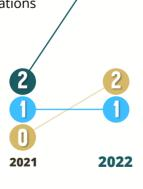


# **PARTNERSHIPS**

Number of completed ioint and inter-agency humanitarian evaluations

inter-agency humanitarian evaluation centralized

evaluation decentralized joint evaluation



### RESOURCES

Gender ratio in the evaluation function staff



Geographical diversity in the evaluation function staff

from developing country 2021

Expenditure on evaluation as a percentage of WFP total contribution income

ENSURE RELEVANT AND BALANCED EVALUATION COVERAGE 2

#### LOOKING **FORWARD**

CONTINUE TO DELIVER INDEPENDENT, CREDIBLE AND USEFUL EVALUATIONS

MAKE EVALUATION EVIDENCE AVAILABLE AND ACCESSIBLE

wfp.evaluation@wfp.org

ENHANCED EVALUATION CAPACITY ACROSS WFP 4

STRENGTHEN PARTNERSHIPS IN INTERNATIONAL FORUMS



wfp.org/independent-evaluation

