

## **Evaluation of Cambodia WFP Country Strategic Plan 2019-2023**

SAVING LIVES CHANGING LIVES

Centralized evaluation report – Volume II Annexes

### **Disclaimer**

The opinions expressed are those of the evaluation team, and do not necessarily reflect those of the World Food Programme. Responsibility for the opinions expressed in this report rests solely with the authors. Publication of this document does not imply endorsement by WFP of the opinions expressed.

The designations employed and the presentation of material in the maps do not imply the expression of any opinion whatsoever on the part of WFP concerning the legal or constitutional status of any country, territory or sea area, or concerning the delimitation of frontiers.

Photo cover: WFP/Arete/Nick Sells

## **Key personnel for the evaluation**

#### **OFFICE OF EVALUATION**

Anne-Claire Luzot Director of Evaluation

Alexandra Chambel Senior Evaluation Officer

Dawit Habtemariam Evaluation Manager (March 2022 – mid October 2022)

Ramona Desole Evaluation Manager (mid-October 2022 – end of the evaluation)

Michele Gerli Research Analyst

#### **EXTERNAL EVALUATION TEAM**

Katie Tong Evaluation Team Leader

Pernille Nagel Sørensen Senior Evaluator

Sovith Sin National Evaluator

Chandara Gnim National Evaluator

Angelica Puricelli Researcher and Contract Manager

## **Contents**

Annex 1: Summary terms of reference	1
Annex 2. Evaluation timeline	3
Annex 3. Evaluation methodology	5
Annex 4. Theory of change and line of sight	23
Annex 5. Evaluation matrix	26
Annex 6. Data collection tools	46
Annex 7. Agenda of the data collection mission	61
Annex 8. Quantitative analysis (T-ICSP and CSP performance)	66
Annex 9. Key informants' overview	93
Annex 10. Detailed stakeholder analysis	99
Annex 11. Mapping of findings, conclusions and recommendations	105
Annex 12. Bibliography	123
Acronyms	128

## **List of figures**

Figure 1. Budget by strategic outcome ( I-TCSP)	90
Figure 2. Budget by strategic outcome (CSP)	91
List of tables	
Table 1. Evaluation questions and evaluation sub-questions	7
Table 2. Sampling overview	10
Table 3. Sample presentation of the evidence database	12
Table 4. Approach to gender within the evaluation	12
Table 5. Risks and limitations: proposed mitigation and actual mitigation	17
Table 6. Master sheet of questions	47
Table 7. WFP staff (all) - suggested key informant interview questions	49
Table 8. Other United Nations agency staff - suggested key informant interview questions	51
Table 9. NGOs and Civic society organisations staff - suggested key informant interview questions	53
Table 10. Government staff - suggested key informant interview questions	55
Table 11. Donors - suggested key informant interview questions	57
Table 12. Output targets and values, with achievement rate calculated by the evaluation team	
Table 13. Output targets and values, with achievement rate calculated by the evaluation team (CSP)	
Table 14. Outcome baselines, targets and values, with target achievement calculated by the evaluation team (T-ICSP)	75
Table 15. Outcome baselines, targets and values, with target achievement calculated by the evaluation team (CSP)	77
Table 16. Cross-cutting indicators (T-CSP)	83
Table 17. Cross-cutting indicators (CSP)	87
Table 18. Summary of planned and actual beneficiaries by age group (CSP 2019-2023)	92
Table 19. Key informants' overview	93
Table 20. List of focus group discussions by location and gender	97

## Annex 1: Summary terms of reference

### Evaluation of Cambodia WFP Country Strategic Plan 2019-2023

Summary Terms of Reference



Country Strategic Plan Evaluations (CSPEs) encompass the entirety of WFP activities during a specific period. Their purpose is twofold: 1) to provide evaluation evidence and learning on WFP's performance for country-level strategic decisions, specifically for developing the next Country Strategic Plan and 2) to provide accountability for results to WFP stakeholders

#### Subject and focus of the evaluation

The WFP Country Strategic Plan (CSP) for Cambodia (2019-2023) centres around five strategic outcomes, originally designed to focus on resilience building and root causes, implemented primarily through food transfer, cash-based transfers, capacity strengthening and service provision, and platform activities. Shifting from relief and recovery programming to development assistance, the CSP positions WFP as a partner to the Government in addressing major cross-cutting concerns in social protection, food security/nutrition and emergency preparedness/response.

The overall budget for the Cambodia CSP, approved by the Executive Board in February 2019, was USD 50,2 million for a total of 424,640 direct beneficiaries (Tier 1). The CSP budget has been subsequently revised four times, reaching a total of USD 80.3 million.

The unit of analysis of the evaluation are the CSP approved in February 2019 and the preceding transitional interim CSP (T-ICSP, January-December 2018), as well as any subsequent approved budget revisions.

The evaluation will assess WFP contributions to T-ICSP and CSP strategic outcomes, establishing plausible causal relations between the outputs of WFP activities, the implementation process, the operational environment and changes observed at the outcome level, including any unintended consequences. It will also focus on adherence to humanitarian principles, gender equality, protection and accountability to affected populations.

The evaluation will adopt standard UNEG and OECD/DAC evaluation criteria, namely: relevance, coherence, efficiency, effectiveness, sustainability as well as connectedness, and coverage.

#### Objectives and stakeholders of the evaluation

WFP evaluations serve the dual objectives of accountability and learning. The evaluation will seek the views of, and be useful to, a range of WFP's internal and external stakeholders and presents an opportunity for national, regional and corporate learning. The primary user of the evaluation findings and recommendations will be the WFP Country Office and its stakeholders to inform the design of the new CSP. The evaluation report will be presented at the Executive Board session in November 2023.

#### Key evaluation questions

The evaluation will address the following four key questions:

## QUESTION 1: To what extent was the T-ICSP and is the CSP evidence based and strategically focused to address the needs of the most vulnerable??

The evaluation will assess the extent to which the T-ICSP and the CSP were relevant to national policies, plans, strategies and goals, including achievement of the national Sustainable Development Goals. It will further assess the extent to which the T-ICSP and the CSP addressed the needs of the most vulnerable people in the country to ensure that no one is left behind; whether WFP's strategic positioning has remained relevant throughout the implementation of the T-ICSP and the CSP in light of changing context, national capacities and needs, in particular in response to COVID-19 pandemic; and to what extent the T-ICSP and the CSP were coherent and aligned with the wider UN cooperation framework and included appropriate strategic partnerships based on the comparative advantage of WFP in the country.

#### QUESTION 2: What is the extent and quality of WFP's specific contribution to the T-ICSP and current CSP strategic outcomes in Cambodia?

The evaluation will assess the extent to which WFP delivered the expected outputs and contributed to the expected strategic outcomes of the T-ICSP and the CSP, including the achievement of cross-cutting aims (humanitarian principles, protection, accountability to affected populations, gender equality and other equity considerations). It will also assess the extent to which the achievements of the T-ICSP and the CSP are likely to be sustainable; and whether they facilitated more strategic linkages between humanitarian, development and, where appropriate, peace work.

## QUESTION 3: To what extent has WFP used its resources efficiently in contributing to T-ICSP and current CSP outputs and strategic outcomes?

The evaluation will assess whether outputs were delivered within the intended timeframe; the appropriateness of coverage and targeting of interventions; cost-efficient delivery of assistance; and whether alternative, more costeffective measures were considered.

#### QUESTION 4: What are the factors that explain WFP performance and the extent to which it has made the strategic shift expected in the T-ICSP and current CSP?

The evaluation will assess the extent to which WFP analysed and used existing evidence on hunger challenges, food security and nutrition issues in the country to develop the T-ICSP and the CSP. It will also assess the extent to which the CSP led to: the mobilisation of adequate, predictable and flexible resources; to the development of appropriate partnerships and collaboration with other actors; greater flexibility in dynamic operational contexts, in particular as regards adaptation and response to the COVID-19 and other unexpected crises and challenges; and how these factors affected results. Finally, the evaluation will seek to identify any other organizational and contextual factors influencing WFP performance and the strategic shift expected by the T-ICSP and the CSP.

#### Scope, methodology and ethical considerations

The unit of analysis are the T-ICSP and the CSP, approved by the WFP Executive Director and Board respectively in July 2017 and in February 2019, as well as any subsequent approved budget revisions.

The evaluation covers all WFP activities (including crosscutting results), from the start of the T-ICSP (January 2018) until the end of the CSPE data collection mission (August 2022). Moreover, the evaluation will build on the Country Portholio Evaluation (2011-2017) to enable the assessment of key changes in the approach moving from project-based to country level strategic planning.

The evaluation will adopt a mixed methods approach using a mix of methods and a variety of primary and secondary sources, including desk review, key informant interviews, surveys, and focus groups discussions. Systematic triangulation across different sources and methods will be carried out to validate findings and avoid bias in the evaluative judgement.

In light of recent developments related to the COVID-19 pandemic, the inception phase will be conducted remotely. Depending on how the country and global contexts evolve, the data collection phase will be conducted through hybrid in-country fieldwork. A final learning workshop will be held in

The evaluation conforms to WFP and 2020 UNEG ethical guidelines. This includes, but is not limited to, ensuring informed consent, protecting privacy, confidentiality and anonymity of participants, ensuring cultural sensitivity, respecting the autonomy of participants, ensuring fair recruitment of participants (including women and socially excluded groups) and ensuring that the evaluation results in no harm to participants or their communities.

#### Roles and responsibilities

EVALUATION TEAM: The evaluation will be conducted by a team of independent consultants with a mix of relevant expertise related to the Cambodia CSPE (i.e. nutrition and health, food security, resilience and social protection, disaster risk management and emergency response).

OEV EVALUATION MANAGER: The evaluation will be managed by Dawit Habtemariam, Evaluation Officer in the WFP Office of Evaluation. He will be the main interlocutor between the evaluation team, represented by the team leader, and WFP counterparts, to ensure a smooth implementation process and compliance with OEV quality standards for process and content. Second level quality assurance will be provided by Aurelie Larmoyer, Senior Evaluation Officer. Michele Gerli, Research Analyst, will provide support to the evaluation team with collection and compilation of relevant WFP documentation not available in the public domain.

An Internal Reference Group of a cross-section of WFP stakeholders from relevant business areas at different WFP levels will be consulted throughout the evaluation process to review and provide feedback on evaluation products.

The Director of Evaluation will approve the final versions of all evaluation products.

STAKEHOLDERS: WFP stakeholders at country, regional and HQ level are expected to engage throughout the evaluation process to ensure a high degree of utility and transparency. External stakeholders, such as beneficiaries, government, donors, implementing partners and other UN agencies will be consulted during the evaluation process.

#### Communication

Preliminary findings will be shared with WFP stakeholders in the Country Office, the Regional Bureau and Headquarters during a debriefing session at the end of the data collection phase. A more in-depth debrief will be organized in September 2022 to inform the new CSP design process. A country stakeholder workshop will be held in December 2022 to ensure a transparent evaluation process and promote ownership of the findings and preliminary recommendations by country stakeholders.

Evaluation findings will be actively disseminated and the final evaluation report will be publicly available on WFP's website.

#### Timing and key milestones

Inception Phase: May - July 2022 Data collection: August 2022 Debriefing: September 2022 Reports: October 2022 - March 2023 Stakeholder Workshop: December 2022 Executive Board: November 2023

## **Annex 2. Evaluation timeline**

Phase 2	- Inception	Who	Proposed Deadline
	Team preparation, literature review prior to	Evaluation team (ET)	25 April-3 May 2022
	headquarters (HQ) briefing HQ & regional bureau (RB) inception briefing	ET /evaluation	
	(remote)	manager (EM)	4 – 6 May 2022
	Remote inception mission (remote)	ET /EM	9-13 May 2022
D 0	Submit high quality draft 0 inception report (IR) (after the company's quality check) to Office of Evaluation (OEV)	Team leader (TL)	8 June 2022
	OEV quality assurance and feedback	EM	15 June 2022
	Submit draft 1 IR	TL	22 June 2022
	Review draft 1 IR and submit it to the Director of Evaluation (DoE) for clearance	EM	29 June 2022
D 1	Clear draft 1 IR	OEV/DoE	6 July 2022
	Share draft inception report to country office (CO) for comment (2 weeks)	EM	11 July-22 July 2022
	Consolidate comments and send them the TL	EM	22 July 2022
	Submit final IR to OEV based on CO comments, with team responses in the matrix of comments	TL	29 July 2022
Final	Clear final IR	QA2	5 August 2022
	Circulate final IR to WFP key stakeholders for their information + post a copy on intranet	EM	8 August 2022
Phase 3	- Evaluation phase, including fieldwork		
	In country data collection	ET	22 August-9 Sep 2022
	Exit debrief with CO management (PPT)	TL	9 September 2022
	Preliminary findings debriefing with CO and other stakeholders (PPT)	ET	28 September 2022
Phase 4	- Reporting		
D 0	Submit high quality draft 0 evaluation report (ER) to OEV (after the company's quality check)	TL	14 October 2022
	OEV quality assurance and feedback to TL	EM	25 October 2022
	Submit draft 1 to OEV	TL	13 November 2022
	Review draft 1 ER and submit to DoE for clearance	EM	18 November 2022
D 1	Clear draft 1 ER prior to circulating it to Internal Reference Group (IRG)	QA2	29 December 2022
	Share draft 1 ER with IRG for feedback	EM	29 December 2022
	Consolidate comments and send them the TL	EM	13 January 2023
D 2	Stakeholder workshop in Phnom Penh in country	TL/EM	24-26 January 2023
02	Submit draft 2 ER to OEV based on WFP comments, with team responses in the	ET	31 January 2023

	matrix of comments		
	Review draft 2 ER and share any additional feedback/major revisions with ET	EM	7 February 2023
	Submit draft 3 ER to OEV	TL	10 February 2023
D 3	Review draft 3 ER and submit to DoE for approval	EM	18 February 2023
	Approve draft 3 ER	OEV/DoE	28 February 2023
	Prepare draft 0 summary evaluation report (SER)	EM	13 March 2023
(SER)	Seek SER validation by TL	EM	20 March 2023
(SEK)	Approve final SER	OEV/DoE	27 March 2023
	Share final SER to WFP Oversight and Policy Committee for information	OEV/DoE	April 2023
Phase 5	- Executive Board (EB) and follow-up		
	Submit SER/recommendations to Corporate Planning and Performance (CPP) for management response + SER to EB Secretariat for editing and translation	EM	March-April 2023
	Tail end actions, OEV websites posting, EB Round Table. etc.	EM	March –April 2023
	Presentation and discussion of Summary Evaluation Report (SER) at EB round table	OEV/DoE	October / November 2023
	Presentation of SER to the EB	OEV/DoE	November 2023
	Presentation of management response to the EB	D/CPP	November 2023

## **Annex 3. Evaluation methodology**

1. This annex provides a comprehensive overview of: the evaluation approach; evaluation criteria and questions; evaluation data collection methods, including sampling; ethical considerations; limitations; how data was analysed, and findings were validated, including through a gender-lens; ethical considerations; limitations; and the quality assurance process.

#### **Evaluation approach**

#### **Evaluability assessment**

- 2. The evaluation approach started with a comprehensive evaluability assessment, which highlighted the challenges identified within the inception phase for the Cambodia country strategic plan evaluation (CSPE) and described how the evaluation intended to mitigate these challenges.
- 3. There were four conceptualization and framing challenges presented within this CPSE.
- 4. The evaluation period covers both the transitional-interim country strategic plan (T-ICSP) (2018) and the current country strategic plan (CSP) (2019-2023), which framed the CSP around different strategic objectives (SOs). As a consequence, this evaluation has based the reconstructed theory of change (ToC) on the current CSP, aligning with both evaluating performance based on the strategic plan against which the CSP was developed (2017-2021) and maintaining relevance for the future direction of WFP Cambodia against the current plan, which is WFP Strategic Plan (2022-2026). The reconstructed theory of change in the inception report therefore highlighted which 2017-2021 strategic result (SR) each strategic outcome (SO) relates to and also links to the immediate and intermediate outcomes as highlighted in the 2022-2026 strategic plan's overarching theory of change.
- 5. Further, during the mid-term review of the current CSP, WFP Cambodia re-framed and re-conceptualized the CSP strategic objectives, organizing these objectives into three pillars. The reconstructed theory of change uses these three pillars as the conceptual foundation.
- 6. Neither the T-ICSP nor the CSP's re-framing of the strategic outcomes into the three pillars provided an overarching country theory of change; rather there are different theories of change for different activities or bundles of activities within the original CSP, and then a theory of change for each of the three pillars developed during the mid-term review process. This evaluation has used the three pillars' theories of change to develop a reconstructed overarching theory of change.
- 7. Another set of challenges relate to the structure of the WFP Cambodia country office. Firstly, there is the recent change in structure of the WFP Cambodia country office, from a structure of two outcome managers and no overall Head of Programme or Deputy Country Director, moving towards the structure with these two key positions only recently filled. Further, the structure previously located the vulnerability analysis and mapping (VAM) function specifically under one activity (activity 5) with monitoring and evaluation (M&E) also being located under one activity (activity 1), rather than crossing across the whole CSP. This has now been changed and VAM and M&E sit under a research, assessment, and monitoring (RAM) unit reporting directly to the Country Director. This CSPE took place during this time of change and identified this change process as a particular line of inquiry to assess under EQ4.
- 8. A further challenge (which could also potentially be seen as an opportunity) was how much COVID-19 has changed the landscape of Cambodia. COVID-19 has rendered situational analysis conducted prepandemic for the current CSP less relevant than perhaps it might have remained without the pandemic. This, though, also presents an opportunity for programming, based on the very specific accelerated interest in social protection by the Government of Cambodia, and the potential of the WFP role within this focus.
- 9. An additional challenge identified was the imbalance across strategic outcomes with regard to data gaps and availability of evidence. For example, Activity 1 under SO1 (school feeding) has a substantial body of secondary evidence, whereas, for example, Activity 6 under SO5 (provision of on-demand warehousing services to other humanitarian actors) has much less data available.
- 10. The CSPE sought to maximize efficiency by utilizing all the secondary evidence where available and ensuring enough time and space allocated in primary data to ensure sufficient evidence for other activities. The evaluation, however, has had to recognize that there has been more of an evaluation focus, from both

key informants and available documentation, on larger and more visible activities, such as school feeding, than on smaller and less visible activities of the CSP such as Activity 6 under SO 5.

- 11. A final clear significant evaluability challenge identified within the inception phase is around data reliability and validity. Outcome and output indicators have not been systematically reported also in light of the pandemic, which necessarily imposed adjustments that were also reflected in indicators. A clear example is given by some output indicators concerning school feeding, which have not been reported in 2020 and 2021 due to adaptive needs of the home-grown school feeding (HGSF) programme. The T-ICSP had 65 indicators: 17 outcome indictors, 6 cross-cutting indicators, and 42 output indicators across 4 strategic objectives and 5 activities. The current CSP has 81 indicators: 16 outcome indicators, 8 cross-cutting indicators, and 57 output indicators across 6 strategic objectives and 7 activities.
- 12. Specific issues related to data availability under the current CSP (as reported by the mid-term review of the CSP, 2022)<sup>1</sup> include:
  - a wide gap between measuring output results and outcome results for capacity strengthening which does not allow for measuring intermediate progress;
  - cross-cutting indicators are only reported consistently under some Strategic Objectives rather than all of them; and
  - specifically, gender cross-cutting issues are limited to Activities working directly with beneficiaries, which limits measurement of genuine gender mainstreaming across the programme.
- 13. Further, the evaluation team identified, mostly for 2018, a few discrepancies between COMET data and annual country report (ACR) data that will impact on the evaluability of the datasets at activity and, to a lesser degree, outcome level. These challenges in indicators have, to a certain extent, been mitigated against by ensuring broad qualitative data collection on the issues, to allow the evaluation both to credibly judge achievements and to provide recommendations for future programming. Indeed, the CSPE has focused on a higher-level strategic analysis of the relevance, coherence, effectiveness and efficiency of WFP work as a whole. In terms of effectiveness, output and activity level, data sets have been reviewed and have been presented, but analysis has been more orientated towards strategic outcomes.
- 14. With regard to gender, the evaluability assessment identified that achieving a gender balance in stakeholder engagement, particularly within national and subnational government stakeholders, will be a challenge as 78 percent of key informants for this evaluation are men.
- 15. Further below in this Annex, Table 5 highlights the issues / risks identified within the evaluability assessment and how they were then addressed and mitigated against within the data collection phase of the evaluation.

#### Approach

16. The evaluation design built on the methodological approach as outlined in the terms of reference and as refined in the proposal of Lattanzio KIBS. The terms of reference presented four key questions, as shown below, and covering the Organisation for Economic Co-operation and Development's Development

<sup>&</sup>lt;sup>1</sup> Artival Research and Evaluation. 2022. Mid Term Review of WFP's Cambodia Country Strategic Plan 2019-2023. Final Report.

Assistance Committee (OECD/DAC) criteria of relevance, efficiency, effectiveness, coherence and sustainability as well as connectedness and coverage:

- EQ1: To what extent was the T-ICSP and is the CSP evidence based and strategically focused on the national needs and priorities in Cambodia, as well as on the comparative advantage of WFP?
- EQ2: What is the extent and quality of WFP's specific contribution to the CSP strategic outcomes and cross cutting aims in Cambodia?<sup>2</sup>
- EQ3: To what extent has WFP used its resources efficiently in contributing to the CSP outputs and strategic outcomes?
- EQ4: What are the factors that explain WFP performance and the extent to which it has made the strategic shift expected in the T-ICSP and current CSP?
- 17. The Cambodia CSPE has been designed to be utilization focused with a primary focus being to ensure the findings, conclusions and recommendations from this CSPE can contribute to the development of the next Cambodia CSP from 2024 onwards. The evaluation's analytical framework was built around the CSP and its strategic outcomes, against which the lines of inquiry have been mapped. Initially, the evaluation team reconstructed a theory of change based on the new three pillars around which WFP Cambodia programmes are now being framed. This reconstructed theory of change (Annex 4) was used to develop the evaluation matrix (Annex 5) against which the evaluation was conducted. It is not re-presented here in the evaluation report as its purpose was served once the evaluation matrix was constructed and agreed.
- 18. The evaluation matrix provides the practical guiding analytical framework for this evaluation. The matrix is structured around the four key questions shown above, and which have been further broken down into 18 sub-questions provided within the terms of reference. The evaluation team have developed 25 specific and contextualized lines of inquiry organized under the 18 evaluation sub-questionss. Data collection was framed around the evaluation sub-questions, taking into account the specific lines of inquiry, in order to produce evidence and provide answers to the evaluation sub-questions and the evaluation questions in the most contextualized and utility-focused manner.

#### **Evaluation criteria and questions**

19. The evaluation matrix provides a full overview of the four evaluation questions, the 17 evaluation subquestions and the 25 lines of inquiry, together with indicators, data sources, data collection techniques, and data analysis methods. Table 1 highlights the evaluation questions and the evaluation sub-questions that the evaluation intends to answer.

**Table 1. Evaluation questions and evaluation sub-questions** 

EQ	Sub-EQs
EQ1: To what extent was the T-ICSP and is the CSP evidence based and strategically focused on the national needs and priorities in Cambodia, as well as on the comparative	1.1 To what extent was the T-ICSP and is the current CSP informed by existing evidence on the needs of Cambodia people, including the most vulnerable, with regard to hunger challenges, food security and nutrition to ensure its relevance at design stage?  1.2 To what extent was the T-ICSP and is the current CSP aligned to national policies and plans and to the SDGs?  1.3 To what extent was the T-ICSP and is current CSP coherent and aligned with the wider UN and includes appropriate strategic partnerships based on the comparative advantage of WFP in Cambodia?  1.4 To what extent has WFP strategic positioning remained relevant throughout the implementation of the T-ICSP and is current CSP considering changing context, national capacities and needs? – in particular in response to the COVID-19 pandemic?

<sup>&</sup>lt;sup>2</sup> Cross-cutting issues include capacity-strengthening, gender, protection, accountability to affected populations (AAP), social inclusion, humanitarian principles and access, and the triple nexus.

## EQ2 - What is the extent and quality of WFP's specific contribution to the CSP strategic outcomes in Cambodia?

- 2.1 To what extent did WFP activities and outputs contribute to the expected outcomes of the T-ICSP and current CSP strategic plan and to the UNSDCF? Were there any unintended outcomes, positive or negative?
- 2.2 To what extent did WFP contribute to achievement of cross-cutting aims (capacity strengthening, gender, protection, accountability to affected populations (AAP), social inclusion, and humanitarian principles and access?
- 2.3 To what extent are the achievements of the T-ICSP and current CSP likely to be sustainable, in particular from a financial, social, institutional, and environmental perspective?
- 2.4 To what extent did the T-ICSP and current CSP facilitate more strategic linkages between humanitarian, development cooperation and, where appropriate, contributions to peace?

#### EQ3: To what extent has WFP used its resources efficiently in contributing to the CSP outputs and strategic outcomes?

- 3.1 To what extent were outputs delivered within the intended timeframe of the CSP 2019-2023?
- 3.2 To what extent does the depth and breadth of coverage ensure that the most vulnerable to food insecurity benefit from the programme?
- 3.3 To what extent were WFP activities cost-efficient in delivery of its assistance?
- 3.4 To what extent were alternative, more cost-effective measures considered?

# EQ4: What are the factors that explain WFP performance and the extent to which it has made the strategic shift expected in the T-ICSP and current CSP?

- 4.1 To what extent has WFP been able to mobilize adequate, timely, predictable, and flexible resources to finance the current CSP?
- 4.2 To what extent were the monitoring and reporting systems useful to track and demonstrate progress towards expected outcomes and to inform management decisions?
- 4.3 To what extent did the T-ICSP and current CSP lead to partnerships and collaborations with other actors that positively influenced performance and results?
- 4.4 To what extent did the country office have appropriate human resources capacity to deliver on the T-ICSP and current CSP?
- 4.5 What are the other factors that can explain WFP performance and the extent to which it has made the strategic shift expected T-ICSP and current CSP?

Source: Elaboration of the evaluation team.

#### **Evaluation data collection methods, including sampling**

- 20. To ensure a contextualization of the Cambodia CSP and assess its relevance, quality, and effectiveness, the evaluation adopted a mixed methods approach based on both primary and secondary data sources and involving different methods of analysis: strategy and context analysis; portfolio analysis and review of WFP quantitative data sets; timeline analysis; contribution analysis; and protection, accountability to affected populations, gender and social inclusion analysis.
- 21. The evaluation team designed a mixed methods approach to data collection and analysis that incorporates collection and analysis of both quantitative and qualitative data, ensuring the appropriate sample size and with considerations of gender and types of respondents to ensure that a diversity of stakeholders is included.
- 22. Data collection took place in August and September 2022. The evaluation team was comprised three international team members the team leader, a senior evaluator and a researcher; and two national evaluation team members. Data collection took place between Monday 22 August and Thursday 8 September with a mixture of in-country and remote methodologies.
- 23. The team leader was in Phnom Penh for one week for in-country key informant interviews and then worked remotely with further online meetings and document review data collection. The researcher was in Phnom Penh for one week and in provinces for field work for one week. The senior evaluator and the two

national consultants were in Phnom Penh for one week and then in provinces for a further 1.5 weeks, with a further three days back in Phnom Penh.

- 24. Analysis began during the second week of the data collection period. The team leader continued to conduct interviews remotely and conducted a full and comprehensive document review, while also receiving all interview notes from team members on a daily basis for review and insertion into the evidence database (see below). This allowed for an iterative approach to emerging data sets and themes, trends, and early findings and the full evaluation team had two analysis meetings during data collection, on Saturday 3 September, and again on Wednesday 7 September.
- 25. This approach had two benefits. It enabled early triangulation of data sources, which in turn then allowed the evaluation team to test the validity and strength of evidence and assessing where there were gaps. The evaluation used an evidence database (described and presented in concept below) as the foundational tool to collate all information collected (key informant interviews, focus group discussions, and document review), and analyzed this data through triangulation of all data gathered throughout the evaluation.

#### Data sources

- 26. Data sets included three particular source types:
- 27. single or group key informant interviews, (of which the evaluation conducted 85, with a total of 187 individuals (see Annex 11 for a list of people interviewed);
- 28. focus group discussions, of which the evaluation conducted 32 with a total of approximately 250 participants (see Annex 6 for the fieldwork agenda and Annex 9 for the list of FGDs); and
- 29. document review, of which the evaluation reviewed 67 across WFP country, regional, and corporate documents, Cambodia national frameworks and policies, and other evaluation, review, assessment, and information documents relevant to Cambodia (see Annex 12 for the bibliography).

#### Gender of data sources

- 30. Overall: 78 percent of key informants were men and 22 percent were women. Specifically:
  - o out of 30 WFP staff 50 percent were women, 50 percent men;
  - out of 17 national-level government staff 12 percent were women, 88 percent men;
  - out of 96 sub-national government staff 11 percent were women, 89 percent men;
  - out of 7 other United Nations agency staff 57 percent were women, 43 percent men;
  - out of 26 NGO / implementing partner staff 23 percent were women, 77 percent men;
  - o out of 5 donor staff 40 percent were women, 60 percent men; and
  - o out of others (i.e. school staff, suppliers) 17 percent were women, 83 percent men.
- 31. For focus group discussions, 56 percent of participants were women, and 44 percent were men.
- 32. Semi-structured key informant interviews were the main tool for primary data collection. Key informant interview protocols can be found in Annex 6. The protocols were used as the guide to ask questions to key informants against the evaluation questions and evaluation sub-questions from the list of stakeholders identified within the inception period. These included NGO cooperating partners, staff from line ministries and local government officials, including elected representatives in municipalities and districts.
- 33. Focus group discussions were used with beneficiaries and with other groups where possible. Focus group discussions with Tier 1 beneficiaries are intended to specifically respond to EQ2 and EQ4: the focus group discussion protocol can be found in Annex 6. Focus group discussions were conducted with parents of children receiving school feeding (traditional, hybrid and HGSF models); students; teachers and other

staff at school feeding programme (SFP) schools; farmers and suppliers; cash-based transfer (CBT) beneficiaries; and school feeding committees.

34. As a secondary source of data, a comprehensive document review also contributed to both the generation of evidence across all the evaluation questions and to triangulation of data collected from primary sources.

#### Sampling

35. The selection of the geographic areas considered for sampling is presented in Table 2. Sampling overview below was based on both inception discussions and document review during the inception phase.

**Table 2. Sampling overview** 

Location	Who	Length of Time	Stakeholders and Sampling	POST DATA COLLECTION: Quantification and comments
Phnom Penh	Whole ET	11 working days	Key informant stakeholders at the national level: WFP CO; national government partners; other United Nations agencies; in-country donor representatives; and NGOs. FGDs: none.	The data collection for Phnom Penh was conducted:  During week one in person, with the ET split into 2 or 3 teams (see Annex 7); and then remotely by the team leader in weeks 2 and 3; and with evaluation team members returning to Phnom Penh during the second half of week 3.  72 individuals were interviewed, being:  • 22 WFP staff • 7 other UN agency staff • 17 government staff • 5 donor staff • 21 NGO / partner staff.
Sieam Reap	National expert 1 + research assistant	3 working days	Key informant interviews at the local level: Initial introduction to area office Sieam Reap (introduction, interviews, logistic); WFP staff in location, subnational government counterparts; NGO partners; and schools. FGDs with Tier 1 beneficiaries for either Activity 1 (school feeding) or Activity 2 (support to those affected by crisis).	24 individuals interviewed across provincial and district government offices, NGOs, and WFP staff.
Kampong Thom	National expert 1	3 working days	Key informant interviews at the local level:	14 individuals interviewed across provincial government offices, and NGOs.

			Initial introduction to area office Siem Reap (introduction, interviews, logistic); subnational government counterparts; NGO partners; and schools. FGDs with Tier 1 beneficiaries for either Activity 1 (school feeding) or Activity 2 (support to those affected by crisis).	
Pursat	Senior evaluato r + National expert 2	3 working days	Key informant interviews at the local level: Initial introduction to area office Siem Reap (introduction, interviews, logistic); subnational government counterparts; NGO partners; and schools. FGDs with Tier 1 beneficiaries for either Activity 1 (school feeding) or Activity 2 (support to those affected by crisis).	32 individuals interviewed across provincial, district, and commune government offices, and NGOs.
Battambang	Senior evaluato r + National expert 2	3 working days	Key informant interviews at the local level: Initial introduction to area office Siem Reap (introduction, interviews, logistic); subnational government counterparts; NGO partners; and schools. FGDs with Tier 1 beneficiaries for either Activity 1 (school feeding) or Activity 2 (support to those affected by crisis).	24 individuals interviewed across provincial, district, and commune government offices, and NGOs

Source: Elaboration of the evaluation team.

#### **Validation of findings process**

36. The evaluation team gathered a substantial volume of qualitative and quantitative data and evidence throughout the evaluation. This has all been collated in an excel-based comprehensive evidence database of which the final version holds 179 rows of data (see Table 3 below)

Table 3. Sample presentation of the evidence database <sup>3</sup>

	_	_	_	E0	EQ1: To what				EQ2 - What is the				EQ3: To what				EQ4: What are the			
		- 1		tQ.	CQ. TO WHAT								Lagr. To man							$\overline{}$
Interviewer (Iritials)	Type of data (GI / FGD / Dod)	gender (IOI only)	Interviewse / Document Name	Sub-EQ Background info	1.1 T-ICSP and CSP based evidence on identified needs, including the most vulnerable identified needs, from service-	1.2 T-ICSP and ICSP aligned to national policies and plans and to the SDGs national plans and increased national	1.3 T-ICSP and CSP aligned with wider UN with partnerships based on comparative advantage of WFP	CSP considering changing contest,	2.1 WFP activities and outputs contribute to espected outcomes of T-ICSP and CSP and to UNDAF protection across effectiveness of	to achievement of cross-cutting aims implementing	2.3 Achievements of THCSP and CSP likely to be sustainable integrated	2.4 T-ICSP and CSP fadilitate more strategic linkages between humanitarian, development cooperation and contributions to peace contributed to	3.1 Outputs delivered within the intended timeframe of the CSP – 2019-2023 T-ICSP and CSP	insecurity benefit from the programme the CSP include a	3.3 WFP's activities cost-efficient in delivery of its assistance resources been	3.4 Alternative, more cost-effective measures considered activities cost-	4.1 WFP been able to mobilize resources to finance the current CSP able to mobilize	useful to track	partnerships that positively	4.5 tha WF appropriate human itha paperopriate human itha appropriate human itha was appropriate human itha itha was
			•	es of Inquiry	from service-	increased national			maximise the greater integrated	a focus on gender integration of AAP on cross-cutting	supported	successfully improved resilience	structure of the CO	targeting						
w	+T	T	₩	\[\visits\]	₩	₩	₩	₩	synergies betwe ▼	₩	₩	₩	₩	₩	~	₩	₩	▼	₩	₩
$\Box$	31		Claire, CD		I think I had put in		DSCF is under formulation but		the 2nd thing that gained a lot of	difficult, I will give	questions under ?? SFP how to	clarify on CC. In Cambodia CC is							Partnerships. The	Here only 38% female colleagues
кт		. [	Jaire, CD		my comments I mentioned this to	government reacted very	clearly there will		gained a lot or prominence since	you an example, UN has done a	contribute to	shock-					l		something that is	in office which
			Annelaure		read CSP even	AL I think that SEP			SU 2 Which is largely dedicated	background, I am		ALT think that SPP the way it is					4.1 AL the new structure is the		there is an attempt	4.4 Hr. The staming
кт	" I,		and Furni, CO Senior		before coming here.	the way it is designed by WEP is			to small holder	HR lawver and I		designed by WFP is					right one. I feel the		to partner, there is	
		_	Ben, Julie,		QUITTICSF, 2018.	the other indicator		cta drespous use	Q is WIP on track	Trig cross-cutting				sen. Inere were				4.2 Sovien CL we		
кт	n	F/M .	tiguen and BunThang		T-ICSP was transition between	that is responding to the need, the		programme people could tell you a lot	to achieve CSP based on	indicators, we only measure for specific				some activities that wereand			l	use indicator part of PRMS and part		
-	- 1		Sunakar and	Kunakar i Start	Kunakar, Actually	AL The way my	LOGS. TIOOK BE TOGS	COURT CE   FOO B ISC	kunakar, Q wnat	xunaxar. No				CHEC WEIGH.	Kunakar, U, what			OTT TOWN SHIP SHIP		q.a sunsar.
кт	11	l	Annelaure,	with WFP in 1991 I	we are not	understanding of	to see how we are		have been the	answer.					have been the		l		partner with Mo Public Work and	Structure, Q Tech.
KI	P.	/M	ogistics Phalla.	just start with SSA Phana. Partnership	strategic people Phana: We	logs so far is that Phana, There was	building our KI gender in new	Phalia, When Cay	challenges for SOS?	Phalla. Pernille U.			4.1 Phalla, Udnors		challenges for SOS? 4.3 Phalla.	4.4 Phalla. Here we			Public Work and	Logistics is
- 1	11	- 1	Partnerships	officer been here	launched CSP not	an opportunity	UNDSCF / gender	hit even with new		What about			there are different		partnerships.	are a small country	l			
KT	$\rightarrow$	F ;	and pender	since 2019 after	to completely new	with C19 to talk	TF? I think that	grants we had to	Sovannarith, we	inclusion more		Sovannairth in	types. We got	novamente.	Gender in partners.	officer so	Sovannarion, 4.1 U		SOVERNEEDS 4.4 U	$\overline{}$
	,	ŀ	iovannarith,		was not in our CSP	current CSP it is	provide the		support them to	terms of policy		terms of SRSP is	ı	Angelica Q, Since			response to C19	l	response to C19	
KT		м	SP	мап, неза or	as we focused on	not a key pillar, it	information	Man, After C19	formulate a Plan, we know	formulation we man, sovith Q	Plain, Sustainability	not under IRM		SP is broad issue	4.3 Plan 00 you		and flood response.		and flood response.	
		- 1	ilybunna, Plan	Programmes and				many suffered so	school feeding is	school	of SFP. / transition.				have a formal					
KT		м		Partnership Plan					about nutrition.	infrastructure, is	WFP they are not	to be the lead			agreement? yes					
$\neg$			JSAID	we have other rull time jobs this is	USAID. I've been here 3 years extent	there is an			USAID couple or things on floods	USAID. Everything that USAID funds		great platform that		Poor, But not sure					Wondering does	
кт		F/M		just small hat we		alignment. I don't				has to have a		they established it		really how the			l		WFP do work with	
-		,,,,,	lak Mao.			how do you see		Q How has CC work		Quantitatively I		for disaster I know		Environment we						
- 1	11	- 6	Ministry of		for 2 years at time	role of WFP in		changed since C19?		cannot count but		we work dosely		developed online			l			
KT		м	Environment		of C19 can you	environment. WFP		C19 is challenge		when we update		with NCD they are		tracking system for						
	. T		Erna and			aligned the NSFSN	was designed in		health and	that gender is		lead from SRSP we	have morthly		health and					
KT			Hedy, UNICEF		l	policy WFP is	consultation with		nutrition for	obligatory for all of		have collaborated	meetings they do a	l	nutrition for		I	l	1	
-	-	-		congress services	Orașina Mir.	forest me with .	CO-COLOGICAL WILLI	_	Onetime Mir. 20	oungenery for all or	profitte militare	nort to accounted	meeting services		THE TOTAL PAR		transport to the same to the s		-	District Hire

37. Various analytical methods were then applied to the evidence as it was extracted and triangulated from the evidence database to generate the findings. Building on the stakeholder analysis the CSPE uses a gender-sensitive strategy and context analysis.

## Gender equality and women's empowerment (GEWE) and how findings were validated within a gender-lens

38. The CSPE intends to be gender and human rights responsive and has mainstreamed protection, accountability to affected populations, gender and broader inclusion issues (such as disability) throughout the data collection process, to the extent possible in Cambodia. Table 4 below describes both how the evaluation intended to integrate gender, protection and social inclusion into the evaluation, and how, in practice, this was achieved.

Table 4. Approach to gender within the evaluation

Phase	Gender, protection, and social inclusion-sensitive activities: as foreseen in the inception report	Gender, Protection, and social inclusion-sensitive activities: in practice
Proposal	<ul> <li>Selection of a gender-balanced and culturally diverse team of evaluators with expertise in gender and inclusion analysis</li> <li>Identification of a team member with responsibility for overseeing the mainstreaming of gender and inclusion in the evaluation design</li> </ul>	The team was initially 5 individuals, including 3 women international evaluators and 2 men national evaluators. The change in team towards the end of week one changed the composition to 3 women international evaluators, 1 man national evaluator, and 1 woman national evaluator

<sup>&</sup>lt;sup>3</sup> Note that to ensure the confidentiality of interviewees and respondents to this evaluation, this figure is not intended to be readable. It is intended instead to simply provide a visual representation of the database used for collating evidence.

and guiding other team members The team leader, who is an expert in to collect information in a gender and protection, took the lead for overseeing the mainstreaming of gender-sensitive manner gender and inclusion in the evaluation design, evaluation data collection, and in the analysis Gender and inclusion: Inception All completed as outlined Evaluability assessment establishes the extent to which gender sensitive/ disaggregated secondary sources are available for consultation Stakeholder analysis is conducted with a gender lens and informs a gender representative sample where possible Stakeholder analysis is also conducted with an inclusion lens and ensures representation across levels (national and subnational) and categories (government, NGO, CSO) Engagement with WFP gender focal persons as the main intermediaries of the WFP gender policy implementation Evaluation matrix designed to measure the different effects/experiences of men, women, girls and boys, with gender sensitive indicators (qualitative and quantitative) Inception report includes a gender- and inclusion-sensitive context analysis Design of a framework/method to assess the gender marker levels of CSP interventions for the CO during desk review Assessment of gender actions are well aligned with WFP Gender Policy 2015-2020 (or new WFP Gender Policy 2022-2026) Protection: Design of data collection methods to ensure confidentiality and consent. For KII protocols, this includes ensuring that respondents feel safe and confident to provide feedback and

are confident that their input will

be confidential. For FGD participants this includes making sure FGDs are sex and age disaggregated, to ensure participants have the space to speak openly, and providing enough information for informed consent to be realistic

#### **Desk review**

#### Gender:

Assessment of the quality of gender analysis that was undertaken to inform the CSP, based on the following questions:

- 1. Were contextual constraints and opportunities in relation to gender equality (e.g. laws and attitudes) identified?
- 2. Did the analysis review how well the main actors (state, government or other) have reached out to girls, boys, women and men to promote gender equality?
- 3. Was sex- and age-disaggregated data collected and analysed?
- 4. Did the analysis show appreciation for differences within non-homogenous social groups?

Assessment of whether results of the gender analysis were integrated into programme design, and definition of gender marker levels/codes for components of the CSP against the following GAM scale:

- 0 or 1 no reflection of gender (gender blind)
- 1 or 2- limited reflection of gender
- 2a or 3 potential to contribute significantly to gender equality, and
- 2b or 4- the project's principal purpose is to promote gender equality

Review key documents on programme implementation for evidence of gendered outcomes, how gender was addressed by programmes in practice and coherence with relevant national and WFP gender policies

Completed as expected for the document review and analysis of this reflected in findings, in particular under 2

## Primary data collection

Gender and Inclusion:

- Design of data collection tools and instruments (e.g. interview guides) that encourage evaluators to seek the views of participants on gender issues; understand the context, relationships, power dynamics; and gather information on differential effects/gendered outcomes and the reasons for them
- Data collected on and from both men and women participants in WFP activities, applying a mixed method approach. FDGs sex and age disaggregated and ensure inclusive participation
- Give due consideration to ethical issues as outlined in section 4 and take measures that encourage participants to share honest views in confidence
- Collected data is consistently disaggregated by age, sex and disability

#### Protection

- For key informant interviews, all interviewees are given full information about how their data will be used, and how their confidentiality will be kept within this evaluation
- For any concerns arising within the data collection phase with regard to protection issues, the ET take the advice of OEV and / or the Cambodia Country Director for reporting: see also below section on protection from sexual exploitation and abuse (PSEA)
- For FGDs, the ET has followed child protection guidelines and will not interview any child under the age of 15. This is due to child protection guidance, which outlines that children above 15 can generally be assumed to understand the concept of informed consent, while this is not true for those under 15
- All FGD participants are asked to provide informed consent; meaning

Data collection tools included questions on gender and inclusion, particularly within EQ2.2 and the evidence collected is presented in the findings in this report

Some FGDs were sex and agedisaggregated but given the context of Cambodia, others were not. A gender analysis has been applied to those FGDs which were sex-disaggregated but the sample size for these is small compared to the mixed groups, where it was not possible to disaggregate views based on gender

This was achieved for all FGDs and KIIs

This was achieved and the evidence database sex-disaggregates all evidence allowing for evidence to be analysed with a gender lens

This was achieved in all introductions to interviews

No concerns arose

The FGDs were conducted following the protocol as outlined in Annex 6

they fully understand the purpose of the discussion, and how the information they provide will be used, and that they consent to this. All FGD participants are made fully aware that it is not mandatory to answer any question or to participate and that they are free to leave at any time. All FGD participants are treated with dignity, respect and kindness

This was achieved for all FGDs

## Analysis and reporting

#### Gender and inclusion:

Analysis of data collected is informed by an adequate understanding of the context, relationships and power dynamics that affect the responses of interviewees:

- Triangulation of gender/age disaggregated data to ensure that the voices of women, men, boys and girls are heard and verified by various data sources
- Triangulation of data across different levels (national and subnational) and different categories (such as government or NGO or CSO) of respondents, to ensure that the voices of all are reflected and not just those who hold the most power

Gender is mainstreamed throughout the final evaluation report. There will be a specific gender section only if:

- 1. design of the interventions included specific, targeted, gender activities (e.g. nutrition or school feeding) combined with specific outcomes and indicators
- 2. monitoring reports indicated genderspecific outcomes that were unintended
- 3. highly relevant gender issues related to the context are identified
- 4. there is a need to report progress towards WFP gender policy objectives
  - The final evaluation report includes gender- and inclusionsensitive analysis, findings, results, factors, conclusions, and where appropriate, recommendations; and technical annex

This has been achieved through the systematic capturing of gender of informants within the evidence database, and an additional layer of gender-lens analysis being performed on the evidence in the database, based on gender

There is a clear finding on gender and while findings under EQs1, 3, and 4 will reference gender where relevant, EQ2.2 has a very clear and well-evidence finding on gender which links to a specific conclusion and recommendation

 Analysis of data will be consistently disaggregated by age, sex, and disability

#### Protection:

The ET will retain full confidentiality of all respondents (Klls and FGD participants) within the final report and ensure that no comment can be attributed back to any particular person

Achieved

Source: Elaboration of the evaluation team

#### Limitations

- 39. A number of risks and assumptions were identified during the inception phase. The primary identified risks and limitations, together with additional unanticipated limitations, and anticipated and actual mitigation measures, are presented in Table 5.
- 40. In addition, one extra limitation presented itself which was the sudden illness of one of the national evaluators in week 1 of data collection. One of the original national evaluation team members became ill on the fourth day of data collection in Phnom Penh, being Thursday 25 August. A replacement evaluator was contracted and ready to start provincial fieldwork and travel on Sunday 28 August. The small window within which the evaluation team only had 4 members rather than 5 (Thursday 25 and Friday 26) was managed by rearranging interviews and evaluation team members allocated to interviews.

Table 5. Risks and limitations: proposed mitigation and actual mitigation

Limitation	Anticipated mitigation	Actual mitigation
Availability of key stakeholders.  During the inception phase, the CSPE, together with the CO, identified a comprehensive list of stakeholders. The main risk identified was the availability of government key interviewees at both national and provincial levels within the time frame of the scheduled field mission (August and September 2022).	The CSPE team will work closely with the WFP Cambodia focal point to ensure interviews can take place, and will also take a flexible approach to the evaluation to reduce the risk and work with the focal point in the CO to ensure that changes in interviewing schedules can be resourced within the evaluation team appropriately. Interviews will be pre-booked to reduce changes of non-availability.	The CO appointed 2 focal points for interviews in Phonm Penh and then focal points for provincial level fieldwork.  While there were some initial challenges for the interview schedule during week one with changes / some interviews not being confirmed and some interviewees not attending (primarily online) interview sessions, these issues were resolved with a daily meeting between the ET and the CO focal points to review the next day's schedule and ensure no conflicts, and that required information (names, contact details, email addresses, and physical addresses) were available. This improved the process dramatically.  Interviewees who were suddenly unavailable for in-person interview during week 1 of the

Limitation	Anticipated mitigation	Actual mitigation
		data collection phase were interviewed either remotely by the team leader in weeks 2 and 3, or by team members returning to Phnom Penh in the second half of week 3.  The schedule for the provinces was very well organized with great commitment from the focal points.
Institutional memory. The inception phase of the CSPE already identified the fact that the current staff within the CO are not those who designed either the T-ICSP or the CSP and therefore there is a risk that there is a lack of institutional memory to ensure a full understanding of the conceptualization of the current CSP and the evolution of programming.	The ET has already identified key previous incumbents to be contacted and interviewed as a mitigation strategy to this challenge.	The ET interviewed previous members of the Cambodia CO to gather as much data as possible with regard to the rationale for the design of the T-ICSP and the CSP. However, the evaluation recognizes that there is still only limited information related to the T-ICSP, which has been included where possible in the findings but is of a limited nature.
covidence covide	The ET recognized that the context with regard to COVID-19 can always change at which point a change to data collection methodology, agreed with the Cambodia CO and OEV, would have to be implemented. This CPSE is fortunate to have two Cambodian nationals as core team members and, therefore, there is a contingency if international travel is not possible.	Cambodia retains a mask mandate for all indoor places and the ET adhered to this across all interviews. Many interviews were planned to be online or changed to an online format where interviewees had been exposed to COVID-19.
Logistics for interviews: The ET assumes that once the key stakeholders at local levels are identified, WFP will contribute to liaising with the local authorities for introducing the team and arranging realistic mission schedules.	Assumption of support.	The Cambodia CO provided very good support to both developing the original schedule and ensuring updated information for changes to the schedule. A level of flexibility by both the ET and the CO allowed for a full data collection to be covered.  Logistics were covered entirely by the ET with the use of tuktuks around Phnom Penh and

Limitation	Anticipated mitigation	Actual mitigation
		ET-hired vehicles and translators for the province fieldwork.
The evaluation period covers both the T-ICSP (2018) and the current CSP (2019-2023) which framed the CSP around different strategic objectives . See Figure 4 for a mapping of the T-ICSP strategic objectives to the current CSP.	This evaluation has based the reconstructed ToC on the current CSP to ensure maximized formative utility for future programming and the design of the next CSP.	Nothing additional.
During the mid-term review of the current CSP WFP Cambodia reframed and re-conceptualized the CSP strategic objectives, organizing these objectives into three pillars.	The reconstructed ToC uses these three pillars as the conceptual foundation for the same reasons as above.	Nothing additional.
Neither the T-ICSP nor the CSP – or in fact the re-framing of the SOs into the three pillars provided an overarching country ToC; rather there are different ToC for different activities or bundles of activities within the original CSP, and then a ToC for each of the three pillars developed during the mid-term review process.	This evaluation has used the three pillar ToC to develop a reconstructed overarching ToC.	Nothing additional.
This CSPE overlaps two WFP Strategic Plans (2017-2021 and 2022-2026) with different strategic objectives and strategic results.	In order to both evaluate performance based on the strategic plan against which the CSP was developed (2017-2021) the ToC highlights which 2017-2021 strategic result each SO relates to. In order to maintain relevance for the future direction of WFP Cambodia, the ToC also links to the immediate and intermediate outcomes as highlighted in the 2022-2026 strategic plan overarching theory of change.	
Firstly, there is the recent change in structure of the WFP Cambodia CO, from a non-traditional structure of two outcome managers and no	This CPSE is taking place during this time of change and has identified this change process as a sub-question under EQ3 within	Nothing additional.

Limitation	Anticipated mitigation	Actual mitigation
overall Head of Programme or Deputy Country Director, moving towards the more traditional structure with these two key positions recently filled.  Further, the structure previously located the VAM function specifically under one activity (Activity 5) with M&E also being located under one activity (Activity 1), rather than crossing across the whole CSP: This has now been changed and VAM and M&E sit under a research, assessment, and monitoring unit reporting directly to the Country Director.	the evaluation matrix to assess. In addition, the evaluation will seek to reach out to previous incumbents of specific roles to ensure a clear sense of rationale for prior structure to assess against the current structure.	
COVID-19 has changed the political landscape of Cambodia, rendering the situational analysis conducted pre-pandemic for the current CSP less relevant than perhaps it might have remained without the pandemic.	This, though, also presents an opportunity for programming, based on the very specific accelerated interest in and focus on social protection by the Government of Cambodia, and the potential of the WFP role within this focus. This CSPE will allow for the fact that the analysis upon which the CSP is based became less relevant both during and following the COVID-19 pandemic and will seek to identify learning vis-à-vis the flexibility of CSPs to adapt to opportunities presented by greater political interest and political will in social protection.	Nothing additional.
There is an imbalance across SOs with regard to availability of evidence: for example, Activity 1 under SO1, which is school feeding, has a substantial body of secondary evidence for review, whereas, for example, Activity 6 under SO5 (provision of on-demand warehousing services to other humanitarian actors) has much less data available.	The CSPE will seek to maximize efficiency by utilizing all the secondary evidence where available and ensuring enough time and space allocated in primary data collection methods (such as the key informant interviews and focus group discussions) to ensure sufficient evidence for other activities; while also recognizing that there will anyway be more of an evaluation focus on larger, more visible, and more impactful	There is a significant imbalance/discrepancy of data and evidence available for SO1 (school feeding) compared to SOs 2-6 (everything else). This is true for both primary data sources (KIIs and FGDs) and secondary data sources (document review). The ET has ensured that all available information and data for SOs 2-6 has been collated and presented as part of the findings, but nevertheless, the evaluation

Limitation	Anticipated mitigation	Actual mitigation
	activities such as school feeding than on smaller and less impactful components of the CSP.	report is heavily skewed towards the school feeding programme, which dominates the WFP Cambodia programme.
Outcome and output indicators have not been systematically reported on. The T-ICSP had 65 indicators: 17 outcome indictors, 6 cross-cutting indicators, and 42 output indicators across 4 strategic objectives and 5 activities. The current CSP has 81 indicators: 16 outcome indicators, 8 cross-cutting indicators, and 57 output indicators across 6 strategic objectives and 7 activities.	This will form part of the more in-depth portfolio and review of quantitative data analysis during the data collection phase, and the evaluation team will be able to report on the impact that these issues have in terms of monitoring, and communicating WFP results. The challenges in indicators will be mitigated against by ensuring broad qualitative data collection on the issues, to allow the evaluation	An in-depth quantitative review of the output and outcome results against indicators has been conducted and is presented both under the Findings in EQ2.1 and as Annex 8.  Within EQ2.1, these data are both presented as they have been found, including with gaps, and are also incorporated into the findings themselves.
There are discrepancies between COMET data and ACR data that will impact on the evaluability of the datasets at activity and, to a lesser degree, outcome level.	both to credibly judge achievements even outside of quantitative reporting against specific indicators, and to provide recommendations for future programming. Indeed, this CSPE will focus on a higher- level strategic analysis of the relevance, coherence, effectiveness and efficiency of the WFP's work as a whole. In terms of effectiveness, output and activity level, data sets are available and will be reviewed, but analysis will be orientated towards strategic outcomes.	Annexe 8 presents an analysis of how many indicators have been fully and systematically reported on.
Adjustments in the evaluation matrix (sub-question 3.4 and 4.5)		Elements of the cost effectiveness analysis have been included in the cost – efficiency analysis sub-question as both are linked. Sub-question 4.5 is not fully covered in the analysis as the evaluation team found no additional factors that affected
		the CSP performance that have not already been discussed under EQ 1.1 to EQ 4.4.

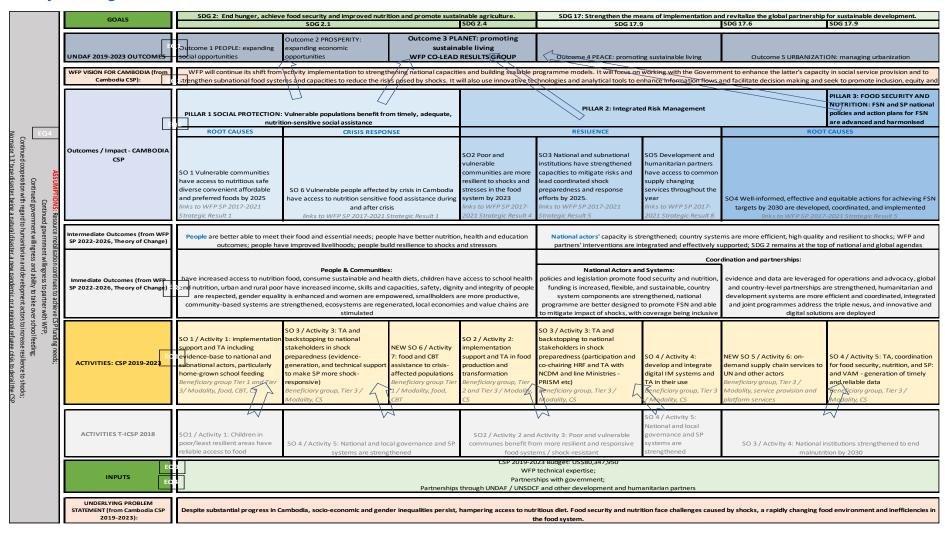
Source: Elaboration of the evaluation team.

#### **Quality assurance process**

- 41. In accordance with the long-term agreement (LTA) requirements, this evaluation report has undergone a thorough quality assurance process. The process has strictly followed the Centralized Evaluation Quality Assurance System (CEQAS) and relevant materials, including the Guidance for Process and Contents for CSPEs and the template and quality checklist for inception reports.
- 42. The external quality advisor provided methodological advice, peer reviewed all the evaluation deliverables, and facilitated overcoming quality risks or methodological issues.

## **Annex 4. Theory of change and line of sight**

#### **Theory of change**



#### Cambodia T-ICSP (2018) - line of sight (LoS)

#### Cambodia Transitional Interim Country Strategic Plan Line of sight SR 1. Access to food SR 4. Sustainable food systems SR 5. Capacity Strengthening (SDG 17.9) (SDG 2.1) (SDG 2.4) SO 4. National and local SO 2. Poor and vulnerable communes SO 3. National institutions SO 1. Children in poor and least governance institutions and social benefit from food systems that are more strengthened for effective, resilient areas have reliable access to protection systems are better resilient and responsive to seasonal and coordinated and harmonised action informed and strengthened adequate, appropriate and nutritious long-term shocks and stresses, towards ending all forms of food throughout the year towards improved services particularly during the high risk season. malnutrition by 2030 delivery by 2030. 1. Provide policy and 2. Provide technical and material 4. Provide technical support to 5. Strengthen integrated support and food assistance to implementation support, the national SUN network to knowledge and information technical assistance and selected communes to build ensure that national action for management systems, to climate sensitive assets and evidence-base for acceleration nutrition is based on effective facilitate evidence based, of the implementation of the integrate climate change and knowledge management and responsive and shock Government's Roadmap disaster risk reduction into local stakeholder engagement. resistant social safety nets towards National School Feeding government development and emergency response in 2021. planning. CS/F mechanisms. CS CS/F/CBT CS 3. Provide technical assistance to 11 national stakeholders to enhance national capacity, systems and coordination mechanisms to prepare for and efficiently <u>cs</u>/s respond to natural disasters. **ROOT CAUSES ROOT CAUSES RESILIENCE RESILIENCE** Corporate activity number

Source: SPA Archive.

#### Cambodia CSP (2019-2023) – line of sight

CAMBODIA CSP 2019-2023						
SR 1 – Access to food (SDG 2.1)	SR 4 - Sustainable Food Systems (SDG 2.4)	SR 5 - Capacity Strengthening (SDG 17.9)	SR 5 - Capacity Strengthening (SDG 17.9)	SR 8 - Enhance Global Partnership (SDG 17.18)	SR 1 – Access to food (SDG 2.1)	
ROOT CAUSES	RESILIENCE	RESILIENCE	ROOT CAUSES	RESILIENCE	CRISIS RESPONSE	
STRATEGIC OUTCOME 1: Vulnerable communities in Cambodia have access to nutritious, safe, diverse, convenient, affordable and preferred foods by 2025	STRATEGIC OUTCOME 2: Poor and vulnerable communities in Cambodia are more resilient to shocks and stresses in the food system by 2023	STRATEGIC OUTCOME 3: National and subnational institutions have strengthened capacities to mitigate risks and lead coordinated shock preparedness and response efforts by 2025	STRATEGIC OUTCOME 4: National and subnational institutions in Cambodia have strengthened capacities to develop, coordinate and implement well-informed, effective and equitable actions for achieving food security and nutrition targets by 2030	STRATEGIC OUTCOME 5: Development and humanitarian partners in Cambodi have access to common supply chain services throughout the year	STRATEGIC OUTCOME 6: Vulnerable people affected b crises in Cambodia have access to nutrition sensitiv food assistance during and after the crisis	
BUDGET \$0 1: \$55,798,433	BUDGET \$0 2: \$9,057,177	BUDGET \$O 3: \$4,180,335	BUDGET SO 4: \$4,587,119	BUDGET \$0 5: \$193,166	BUDGET SO 6: \$6,531,721	
DIRECT BENEF. SO 1: 483,422	DIRECT BENEF. \$0 2: 0	DIRECT BENEF. SO 3: 0	DIRECT BENEF. SO 4: 0	DIRECT BENEF. \$0 5: 0	DIRECT BENEF. 90 6: 188,025	
OUTPUT 1:  1.1 Primary and pre-primary schoolchildren (Tier 1) receive nutritious meals through a nationally owned school meals programme (output category A2) that supports their basic food and nutrition needs and contributes to improved educational outcomes (SDG4).  1.2 Primary and pre-primary schoolchildren (Tier 1) receive nutritious meals (output category A2) sourced from local producers to improve their dietary intake and promote healthy eating habits.  1.3 Local food producers and suppliers, particularly women (Tier 1), benefit from reliable, predictable food sales to home-grown school-feeding initiatives (output category F),	OUTPUT 2: 2.1 Smallholder farming communities (Tier 2) benefit from small-scale infrastructure and facilities (output category L) that enhance resilience and facilitate climate-adapted, nutrition-sensitive food production (SDG13). 2.2 Smallholder farming communities (Tier 2) benefit from better access to information and skills (output category C) that foster the production of a climate-adapted,	OUTPUT 3:  3.1 Vulnerable communities (Tier 2) benefit from enhancement of the instruments, systems and skill sets of national and subnational institutions for effectively safeguarding food systems through existing disaster management mechanisms (output category C).  3.2 Vulnerable communities (Tier 2) benefit from greater integration of systems for increasing the shock responsiveness of social protection mechanisms, including food	OUTPUT 4: 4.1 Vulnerable communities (Tier 2) benefit from effective monitoring of risks and shocks, food security and nutrition dynamics and progress on the SDOs, which is carried out by national and subnational institutions using tailored digital platforms and used to inform effective actions for improving access to food and fostering robust food systems (output category C).	OUTPUT 5: 5.1 Crisis-affected and other vulnerable people benefit from the provision of operational readiness and supply chain services to development and humanitarian partners to facilitate programme implementation (output category H).	OUTPUT 6: 6.1. People affected by arising orises receive assistance to meet their food needs during and after the crises. (Tier 1) (output category A: Resources transferred) 6.2 People affected by crises are supported to rebuild sustainable livelihoods (Tier 1) (output category A: Resources transferred)	
which provide improved income-earning opportunities and cont1.3 Local food producers and suppliers, particularly women (Tier 1), benefit from reliable, predictable food sales to home-grown school-feeding initiatives (output category F), which provide improved income-earning opportunities and contribute to increased affordability of diverse diets.	nutritious and diverse food supply for local markets (SDG13). 2.3 People in Cambodia (Tier 3) benefit from the strengthened capacity of the private sector, the Government and small- and	reserves, reserves, (output category C) at the national and subnational levels, leading to timely disaster response and access to adequate food in times of crisis (SDG13). 3.3 Vulnerable communities (Tier 2) benefit from the use of enhanced	ACTIVITY 4: Develop and integrate digital information systems and provide technical assistance in their use to government officials and their counterparts. (modality: CS)	ACTIVITY 6: Provide on-demand supply chain services to other UN agencies and humanitarian actors. (modality: SD)	ACTIVITY 7: Provide nutrition-sensitive food/CBT assistance to crisis-affected populations to save lives and recover	
1.4 The households of children (Tier 3) in primary and pre- primary schools benefit from their children receiving daily school meals (output category A2), which reduces the economic burden on the households and improves the overall affordability of a nutritious diet.  1.5 Primary and pre-primary schoolchildren (Tier 2) benefit from improved capacities of the private sector, the Government and micro- and small-scale entrepreneurs, particularly women, to provide alternative options for safe, nutritious and convenient foods (output category C), thus improving diets.  1.6 School-aged children (Tier 2) benefit from improved capacities of government counterparts at the national and subnational levels to adopt national home-grown school feeding programmes (output category C) that improve access to affordable, nutritious diets all year round.	medium-scale entrepreneurs, particularly women (output category C) to replicate promising practices in food transformation that make affordable, safe, nutritious foods available.  2.4 Vulnerable communities (Tier 3) in Cambodia benefit from the enhanced integration of strategies for equitably improving food security and nutrition, climate change adaptation and disaster risk reduction into commune development plans that support climate-resilient food systems at the local level (SDG13).	analysis of climate impact trends and adaptation/mitigation models by national and subnational institutions, (output category C) leading to more climate-smart food systems (SDG13).	OUTPUT 4 (Cont.):  4.2 Vulnerable communities (Tier 2) benefit from harmonized action planning, resourcing and monitoring of food security, nutrition and social protection interventions, which are implemented through strengthened multisectoral national and subnational coordination platforms and aim to improve food security and nutrition (output category M).  4.3 Cambodians (Tier 2) benefit from food security, nutrition and social protection strategies and action plans that are well informed by the latest knowledge and that improve food security and nutrition (output category C).		to save lives (modality: food, CBT)	
ACTIVITY 1:  Provide implementation support and technical assistance, including support for evidence-based policy and programme development, to national and subnational public and private sector actors engaged in social safety nets, particularly home-grown school feeding. (modality: food, CBT, CS)	ACTIVITY 2: Provide implementation support and technical assistance to national and subnational public and private sector actors engaged in food production and transformation. (modality: CS)	ACTIVITY 3: Provide technical support and backstopping to national stakeholders engaged in shock preparedness and response mechanisms and risk informed coordination. (modality: CS)	ACTIVITY 5: Provide technical, coordination and organizational assistance to the Government and other food security, nutrition and social protection actors at the national and subnational levels. (modality: CS)	TOTAL UN	IDGET: \$80,347,950  IIQUE DIRECT  ARIE S: 671,447	

Source: CSP Budget Revision 04.

## **Annex 5. Evaluation matrix**

Dimensions of analysis	Lines of inquiry	Indicators	Data sources	Data collection techniques	Data analysis			
EQ1: To what extent was the T-ICSP and is the CSP evidence based and strategically focused on the national needs and priorities in Cambodia, as well as on the comparative advantage of WFP?								
1.1 To what extent was		CSP informed by existing evidence on th llenges, food security and nutrition to en	e needs of Cambodia people, including t	he most vulnera	ble, with regard to			
Relevance: climate change and shock responsiveness, links to Pillar 2: Integrated risk management	1.1.1 To what extent was the current CSP informed by evidence on the needs of Cambodian people, and particularly vulnerable Cambodians, with regard to the realities of the food security and nutrition situation, including climate change and shock responsiveness issues, to ensure its relevance at design stage?	Evidence that CSP strategic outcomes and activities are based in zero hunger review / needs assessment; Evidence that CSP strategic outcomes and activities integrate shock-resilient protection and anticipatory action components, based on situational analysis of vulnerability to climate change-induced shocks in Cambodia.	KIIs: WFP Cambodia; government partners; UN agencies; NGO partners; private sector partners.  Doc review: WFP docs: CSP and T-ICSP documents; Transition strategy; CP 20020 Cambodia documents; Country Briefs Early Warning Lists; Internal Situation Reports; Risk Register; Food Price Monitoring Reports; Gender and Age Assessments; Market Assessments Updates; Rapid Needs Assessments; Macro Financial Assessments; WFP Cambodia Evaluations and Reviews.  Government docs: Rectangular Strategy Phase IV; Rectangular Strategy Phase III; National Fast Track Roadmap for Nutrition; National Strategy for FSN; Second National Strategy for FSN; National Action Plan for Zero Hunger; National Social Protection Policy	Key informant interviews Document review	Strategy and context analysis Timeline analysis Protection, AAP, gender and social inclusion analysis			

	1.1.2 To what extent was the T-ICSP informed by	Evidence that T-ICSP and CSP provides a clear roadmap for reorientating support to capacity	Framework; Rural Development Strategy, Action Plan.  KIIs: WFP Cambodia; WFP RBB; WFP HQ.  Doc review:		
Relevance: school feeding transition, and capacity strengthening, links to Pillars 1 and 3: social protection, and food security and nutrition	both the situational analysis of the needs of Cambodia people, including the most vulnerable, as well as the necessity to reorientate the WFP programme from a service-delivery focus to a capacity-strengthening focus; and to what extent did the T-ICSP provide a relevant bridge from the previous CP to the existing CSP?	strengthening rather than direct assistance; Evidence that T-ICSP provides a way of bridging from previous country portfolio to current CSP; Evidence of increased government capacity, particularly in relation to school feeding transition (evidence of formal handover agreements; evidence of continued effective school-feeding in transitioned schools; qualitative feedback on support provided to ensure sustainability of handover).	WFP docs: CSP and T-ICSP documents; Transition strategy; CP 20020 Cambodia documents; Country Briefs Early Warning Lists; Internal Situation Reports; Risk Register; Food Price Monitoring Reports; Gender and Age Assessments; Market Assessments Updates; Rapid Needs Assessments; Macro Financial Assessments; WFP Cambodia Evaluations and Reviews; Government docs: Relevant government policies and strategies as 1.1.1.	Key informant interviews  Document review	Strategy and context analysis Timeline analysis Protection, AAP, gender and social inclusion analysis
	1.2 To what extent was t	he T-ICSP and is the current CSP aligned	to national policies and plans and to the	SDGs?	
Relevance and coherence: links to all three pillars, and specifically to support to Government of Cambodia	1.2.1 To what extent is the current CSP aligned to national policies and plans and to the SDGs?	Evidence that the CSP references implicitly or explicitly government policies / shows alignment with government policies; Evidence that WFP has provided technical support to government policies; Evidence of meetings with key line ministries.	KIIs: WFP Cambodia; WFP RBB; donor; government partners; UN agencies.  Doc review: WFP docs: CSP and T-ICSP documents; Transition strategy; CP 20020 Cambodia documents; WFP Cambodia Evaluations and Reviews;  Government docs: Relevant government policies and strategies as per 1.1.1 and also including the Nationally Determined Contribution	Key informant interviews Document review	Strategy and context analysis Timeline analysis Protection, AAP, gender and social inclusion analysis

			to the UNFCCC; National Strategic Plan on Green Growth.		
Relevance: links to adaptation to COVID-19 pandemic and the new normal in Cambodia with respect to social protection and therefore particularly Pillar 1: social protection	1.2.2 To what extent is the current CSP aligned with an increased national focus on social protection since COVID-19?	Qualitative feedback (or quantitative data) that shows:  1. The CSP has proven flexibility to increase social protection focus and activities based on changing national priorities;  2. CSP allowed WFP to adapt to the pandemic, and the current realities in line with shifting government focuses.	KIIs: WFP Cambodia; WFP RBB; donor; government partners; UN agencies.  Doc review: WFP docs: CSP and T-ICSP documents; Transition strategy; CP 20020 Cambodia documents; WFP Cambodia Evaluations and Reviews; WFP COVID-19 report.  Government docs: Relevant government policies and strategies as per 1.1.1  United Nations docs: UN reports: UN COVID-19 Socioeconomic Response and Recovery Plan; National Human Development Report; Joint UN statement on nutrition in the context of COVID-19 report.	Key informant interviews Document review	Strategy and context analysis Timeline analysis Protection, AAP, gender and social inclusion analysis

1.3 To what extent was the T-ICSP and is the current CSP coherent and aligned with the wider UN and to what extent does it include appropriate strategic partnerships based on the comparative advantage of WFP in Cambodia?

Relevance and coherence with UNDAF / UNSDCF framework	1.3.1 To what extent is the current CSP aligned with the wider UNDAF and (new) UNDSCF framing in Cambodia, including maximizing strategic partnerships and leadership based on the comparative advantage of WFP in Cambodia?	Evidence of alignment between the CSP strategic outcomes and activities and the objectives set in the Cambodia UNDAF; Evidence that the CSP was coherent with and integrated into the broader UNDAF and planning processes for the UNSDCF; Evidence of assessment and alignment with a key stakeholder strategy for Cambodia; Extent to which WFP harmonized strategic approaches through the United Nations Country Team (UNCT), Humanitarian Country Team (HCT), and coordination platforms; Extent to which the CSP was complementary to the strategies of other individual United Nations agencies; Level of CSP complementary to the strategies of main donors.	KIIs: WFP Cambodia; donor; UN agencies; NGO partners.  Doc review: WFP docs: CSP and T-ICSP documents; Transition strategy; CP 20020 Cambodia documents; Country Briefs; WFP Cambodia Evaluations and Reviews;  United Nations docs: UN reports: UNDAF CCA; UNDAF 2016-2018; UNDAF 2019-2023; UN Cambodia Flood Response Plan; UN COVID-19 Socioeconomic Response and Recovery Plan; National Human Development Report.	Key informant interviews Document review	Strategy and context analysis Timeline analysis Protection, AAP, gender and social inclusion analysis
1.4 To what extent has		emained relevant throughout the implen		CSP considering	changing context,
	national ca	pacities and needs? – in particular in resp			
Relevance: links to adaptation to COVID-19 pandemic and the new normal in Cambodia, links to all three pillars	1.4.1 To what extent has WFP strategic positioning remained relevant throughout the implementation of the TICSP and the current CSP and UNDAF considering changing context, national capacities and needs? – in particular in response to the COVID-19 pandemic?	Evidence that WFP comparative advantage informed decision making and strategic formulation, including the WFP role in supporting achievement of SDGs 2 and 17; Evidence of continued situational analysis to inform refocusing and reframing of the CSP including during the reframing exercise developing the three pillars in 2021; Level of alignment of the CSP with national policies and frameworks and changing national priorities;	KIIs: WFP Cambodia; WFP RBB; donor; government partners; UN agencies.  Doc review: WFP docs: CSP and T-ICSP documents; Transition strategy; Monthly Monitoring Reports; Risk Register; Food Price Monitoring Reports; Gender and Age Assessments; Market Assessments Updates; Rapid Needs Assessments; WFP Cambodia Evaluations and Reviews; WFP COVID-19 report.	Key informant interviews Document review	Strategy and context analysis Timeline analysis Protection, AAP, gender and social inclusion analysis

		Evidence of changes made to programming based on changing situational analysis.	Government docs and United Nations docs: National Social Protection Policy Framework; Second National Strategy for FSN; Rural Development Strategy, Action Plan; UN COVID-19 Socioeconomic Response and Recovery Plan; National Human Development Report; 2021 Sustainable Development Report.		
		and quality of WFP's specific contribution			
2.1 To what extent did W	FP activities and outputs cont	ribute to the expected outcomes of the T unintended outcomes, positive		and to the UNSI	OCF? Were there any
		ariinteriaea oateomes, positive	Klls:		
Effectiveness: links overall to Pillar 1: social protection	2.1.1 To what extent has the CSP achieved greater social protection for vulnerable populations in accessing timely, adequate, and nutritionsensitive social protection across SO1 (school feeding) and SO 6 (vulnerable people affected by crisis in Cambodia have access to food) and has contributed to UNDAF outcomes?	Robustness of output to outcome monitoring data and level to which this clearly demonstrates how much the CSP delivered on anticipated results in the CSP and Corporate Results Framework (CRF); Level to which WFP addressed known data gaps; Evidence that WFP has been tracking the effectiveness, success, and intended and unintended outcomes of Activity 1 (under SO1) and Activity 7 (under SO 6); Level of data collected and used – evidence of changes made based on data collected and analysed / evidence of corrective measures	WFP Cambodia; WFP RBB; WFP HQ; donor; government partners; UN agencies; NGO partners; private sector partners.  Doc review: WFP docs: CSP and T-ICSP documents; Transition strategy; Country Briefs; Country M&E Plan; Dashboards; Early Warning Lists; Internal Situation Reports; Mission Reports; Monthly monitoring Reports; Risk Register; Food Price Monitoring Reports; Gender and Age Assessments; Market Assessments; Updates; Rapid Needs Assessments; Macro Financial Assessments; WFP Cambodia Evaluations and Reviews.	Key informant interviews Focus group discussions with Tier 1 beneficiaries Document	Portfolio analysis and review of WFP quantitative data sets Contribution analysis Protection, AAP, gender and social

Effectiveness: links specifically to the effectiveness of school feeding transition, and therefore links to Pillar 1: social protection	2.1.2 To what extent has the CSP ensured effectiveness of transition of the school feeding programme, both in terms of those schools that have already transitioned and in terms of the overarching strategy and framework for the continuation and finalization of the transition?	Robustness of output to outcome monitoring data and level to which this clearly demonstrates how much the CSP delivered on anticipated results in the CSP and CRF; Level to which WFP addressed known data gaps; Evidence that WFP has been tracking the effectiveness, success, and intended and unintended outcomes of transition of the school feeding programme; Evidence that WFP has monitored, analysed, and incorporated into programming a pandemic-accelerated national focus on social protection; Frequency of monitoring visits to schools and provincial/district authorities; Level of data collected and used – evidence of changes made based on data collected and analysed / evidence of corrective measures being taken.	KIIs: WFP Cambodia; WFP RBB; WFP HQ; donor; government partners; UN agencies; NGO partners; private sector partners.  Doc review: WFP docs: CSP and T-ICSP documents; Transition strategy; Country Briefs; Country M&E Plan; Dashboards; Early Warning Lists; Internal Situation Reports; Mission Reports; Monthly monitoring Reports; Risk Register; Food Price Monitoring Reports; Gender and Age Assessments; Market Assessments Updates; Rapid Needs Assessments; Macro Financial Assessments; WFP Cambodia Evaluations and Reviews.  FGD with Tier 1 beneficiaries.	Key informant interviews  Focus group discussions with Tier 1 beneficiaries  Document review	Portfolio analysis and review of WFP quantitative data sets Contribution analysis Protection, AAP, gender and social inclusion analysis
Effectiveness: links specifically to the increased focus on social protection in Cambodia and therefore links to Pillar 1: social protection	2.1.3 To what extent did WFP maximize the pandemic-accelerated focus on social protection in Cambodia, and positioned itself according to WFP advantage and strength for effective social protection support to the Government?	Robustness of output to outcome monitoring data and level to which this clearly demonstrates how much the CSP delivered on anticipated results in the CSP and CRF; Level to which WFP addressed known data gaps; Evidence that WFP has been tracking the effectiveness, success and intended and unintended outcomes of transition of the school feeding programme; Evidence that WFP has monitored, analysed, and incorporated into	KIIs: WFP Cambodia; WFP RBB; WFP HQ; donor; government partners; UN agencies; NGO partners; private sector partners.  Doc review: WFP docs: CSP and T-ICSP documents; Transition strategy; Country Briefs; Country M&E Plan; Dashboards; Early Warning Lists; Internal Situation Reports; Mission Reports; Monthly monitoring Reports; Risk Register; Food Price	Key informant interviews Document review	Portfolio analysis and review of WFP quantitative data sets  Contribution analysis  Protection, AAP, gender and social inclusion analysis

Effectiveness: links overall to Pillar 2: integrated risk management	2.1.4 To what extent has the CSP achieved greater integrated risk management in Cambodia across SO2 (resilience to shocks for vulnerable Cambodians), SO 3 (national and subnational institutions have strengthened capacity to deal with shocks) and SO5 (development and humanitarian partners have access to common supply chain services) and has contributed to UNDAF outcomes?	Robustness of output to outcome monitoring data and level to which this clearly demonstrates how much the CSP delivered on anticipated results from activities 2, 3, and 6 towards SOs 2, 3, and 5; Level to which WFP addressed known data gaps; Evidence that WFP has been tracking the effectiveness, success, and intended and unintended outcomes of activities 2, 3 and 6 (under SO2, SO3, and SO5); Level of data collected and used – evidence of changes made based on data collected and analysed / evidence of corrective measures being taken.	Monitoring Reports; Gender and Age Assessments; Market Assessments; Updates; Rapid Needs Assessments; Macro Financial Assessments; WFP Cambodia Evaluations and Reviews. KIIs: WFP Cambodia; WFP RBB; WFP HQ; donor; government partners; UN agencies; NGO partners; private sector partners.  Doc review: WFP docs: CSP and T-ICSP documents; Transition strategy; Country Briefs; Country M&E Plan; Dashboards; Early Warning Lists; Internal Situation Reports; Mission Reports; Monthly monitoring Reports; Risk Register; Food Price Monitoring Reports; Gender and Age Assessments; Market Assessments; Updates; Rapid Needs Assessments; WFP Cambodia Evaluations and Reviews.  FGDs with Tier 1 beneficiaries (under SO 2)	Key informant interviews  Focus group discussions with Tier 1 beneficiaries  Document review	Portfolio analysis and review of WFP quantitative data sets Contribution analysis Protection, AAP, gender and social inclusion analysis
Effectiveness: links overall to Pillar 3: food security and nutrition	2.1.5 To what extent has the CSP achieved greater food security and nutrition in Cambodia across SO4 (national and subnational institutions have strengthened capacities to reach 2030 targets) and contributed to UNDAF outcomes?	Robustness of output to outcome monitoring data and level to which this clearly demonstrates how much the CSP delivered on anticipated results from activities 4 and 5 under SO4; Level to which WFP addressed known data gaps; Evidence that WFP has been tracking the effectiveness, success and	Klls: WFP Cambodia; WFP RBB; WFP HQ; donor; government partners; UN agencies; NGO partners; private sector partners.  Doc review: WFP docs: CSP and T-ICSP documents; Transition strategy; Country Briefs; Country M&E Plan; Dashboards; Early Warning Lists;	Key informant interviews Document review	Portfolio analysis and review of WFP quantitative data sets  Contribution analysis  Protection, AAP, gender and social inclusion analysis

		intended and unintended outcomes of activities 4 and 5 (under SO4); Level of data collected and used – evidence of changes made based on data collected and analysed / evidence of corrective measures being taken.	Internal Situation Reports; Mission Reports; Monthly monitoring Reports; Risk Register; Food Price Monitoring Reports; Gender and Age Assessments; Market Assessments Updates; Rapid Needs Assessments; Macro Financial Assessments; WFP Cambodia Evaluations and Reviews.		
Effectiveness: links specifically to how WFP Cambodia operations have contributed to progress towards SDGs 2 and 17: links to all 3 pillars	2.1.6 To what extent have linkages and synergies between activities and strategic objectives been maximized for achievement of the country strategic objectives and contribution to SDGs 2 and 17? To what extent has the reframing of the CSP under the three pillars helped or hindered this?	Evidence of cross-fertilization across activities and strategic outcomes; Evidence of complementarity and reinforcement across activities/projects to support connectivity.	KIIs: WFP Cambodia; WFP RBB; WFP HQ.  Doc review: WFP docs: CSP and T-ICSP documents; Transition strategy; Country Briefs; Country M&E Plan; Dashboards; Early Warning Lists; Internal Situation Reports; Mission Reports; Monthly monitoring Reports; Risk Register; Food Price Monitoring Reports; Gender and Age Assessments; Market Assessments Updates; Rapid Needs Assessments; Macro Financial Assessments; WFP Cambodia Evaluations and Reviews.	Key informant interviews Document review	Portfolio analysis and review of WFP quantitative data sets Contribution analysis Protection, AAP, gender and social inclusion analysis
2.2 To what extent did W	/FP contribute to achievemer	it of cross-cutting aims (capacity strength and access)?	ening, gender, protection, AAP, social inc	lusion, and hun	nanitarian principles
Effectiveness: context appropriate actions	2.2.1 To what extent did the CSP include clear and contextually specific and contextually relevant direction for implementing programming within the lens of capacity strengthening, and humanitarian principles and access?	Evidence that WFP contributed to relevant national capacity strengthening strategies and actions for food and nutrition security;  Evidence that humanitarian principles are well understood and respected within WFP Cambodia programming;	KIIs: WFP Cambodia; WFP RBB; WFP HQ; donor; government partners; UN agencies; NGO partners.  Doc review: WFP docs: CSP and T-ICSP documents; Transition strategy; CP 20020 Cambodia documents; Country Briefs; Early Warning Lists; Internal Situation Reports; Mission Reports; Monthly monitoring	Key informant interviews Document review	Strategy and context analysis  Timeline analysis  Contribution analysis  Protection, AAP, gender and social inclusion analysis

Pand Violence against Women   Report; UN Women State of Gender Equality and Climate Change in Cambodia Report; 2021 Sustainable Development Report; UNDP The Gender Wage Gap in Cambodia Report; WFP Asia-Pacific Disability Inclusion Initiative Workplan.   Klls: WFP Cambodia Report; WFP Asia-Pacific Disability Inclusion Initiative Workplan.   Klls: WFP Cambodia; WFP RBB; WFP HQ; donor; government partners; UN agencies; NGO partners.   Doc review: WFP docs: CSP and T-ICSP documents; Transition strategy; CP volumerable women, men and children in relation to its SOs (i.e. documented targeting strategies; a robust analysis of vulnerable is achieved and recorded); achieved and recorded); Evidence that the design of the CSP was relevant to the immediate needs of the most food-insecure/vulnerable Government, United Nations, and   Government, United Nations, and   Severament   Cambodia Report; UN Women State of Gender Report; UNDP The Gender dispatched and climate to Ambodia Report; UNDP The Gender dispatched and recorded in relation to ensure that the design of the CSP was relevant to the immediate needs of the most food-insecure/vulnerable government, United Nations, and   Severament   Cambodia Report; UNDP The Gender and Severament   Cambodia Report; UNDP The Gender and Severament   Cambodia Report; WFP Cambodi				Reports; Risk Register; Food Price Monitoring Reports; Gender and Age Assessments; WFP Cambodia Evaluations and Reviews.  Government, United Nations, and other docs and reports: National Social Protection Policy Framework; National Human Development Report; UN Women ASEAN Gender Outlook Report; UN Women COVID-		
Effectiveness: people focused actions  Evidence that WFP and partners have identified, and engaged with the most vulnerable women, men and children in relation to its SOs (i.e. documented targeting strategies; a robust analysis of vulnerable is achieved and recorded);  Evidence that WFP and partners have identified, and engaged with the most vulnerable women, men and children in relation to its SOs (i.e. documented targeting strategies; a robust analysis of vulnerable is achieved and recorded);  Evidence that WFP and partners have identified, and engaged with the most vulnerable women, men and children in relation to its SOs (i.e. documented targeting strategies; a robust analysis of vulnerable is achieved and recorded);  Reports; Monthly monitoring Reports; Mission Reports; Mission Reports; Monthly monitoring Reports; Reports; Gender and Age Assessments; WFP Cambodia Evaluations and Reviews;  Evidence that the design of the CSP Was relevant to the immediate needs of the most food-insecure/vulnerable Government, United Nations, and  Equality and Climbodia Report; WFP Raballar, WFP Raballar, WFP Raballar, WFP Raballar, WFP Cambodia Evaluations and Reviews;				19 and Violence against Women		
Development Report; UNDP The Gender Wage Gap in Cambodia Report; WFP Asia-Pacific Disability Inclusion Initiative Workplan.  Evidence of measures taken to ensure that the design of interventions considered beneficiaries perspectives disaggregated by sex, age or other factors;  Evidence that WFP and partners have identified, and engaged with the most vulnerable women, men and children targeting strategies; a robust analysis of vulnerability; and evidence that targeting the most vulnerable is achieved and recorded);  Evidence that WFP and partners have identified, and engaged with the most vulnerable is achieved and recorded);  Evidence that WFP and partners have identified, and engaged with the most vulnerable is achieved and recorded);  Evidence that WFP and partners have identified, and engaged with the most vulnerable is achieved and recorded);  Evidence that WFP and partners have identified, and engaged with the most vulnerable is achieved and recorded);  Evidence that WFP and partners have identified, and engaged with the most vulnerable is achieved and recorded);  Evidence that WFP and partners have identified, and engaged with the most vulnerable is achieved and recorded);  Evidence that WFP and partners have identified, and engaged with the most vulnerable is areging strategies; a robust analysis of vulnerability; and evidence that targeting the most vulnerable is achieved and recorded);  Evidence that WFP and partners have identified, and engaged with the most vulnerable is areging the most vulnerable is achieved and recorded);  Evidence that WFP and partners have identified, and engaged with the most vulnerable is areging the most vulnerable is achieved and recorded);  Evidence that WFP and partners have idencities will be very donor; government partners; UN agencies; NGO partners.  Evidence that WFP and partners have idencies will be very donor; government partners; UN agencies; NGO partners.  Evidence that WFP and partners have idencies; NGO partners.  Evidence that WFP and partners have idencies; NG						
Evidence of measures taken to ensure that the design of interventions considered beneficiaries perspectives disaggregated by sex, age or other factors;  Evidence that WFP and partners have identified, and engaged with the most vulnerable women, men and children in relation to its SOs (i.e. documented targeting strategies; a robust analysis of vulnerability; and evidence that targeting the most vulnerable is achieved and recorded);  Evidence that WFP and partners have identified, and engaged with the most vulnerable is achieved and recorded);  Evidence that WFP and partners have identified, and engaged with the most vulnerable is achieved and recorded);  Evidence that WFP and partners have identified, and engaged with the most vulnerable is achieved and recorded);  Evidence that the design of the CSP was relevant to the immediate needs of the most food-insecure/vulnerable  Gender Wage Gap in Cambodia Reports; WFP Asia-Pacific Disability Inclusion Initiative Workplan.  KIIS:  WFP Cambodia; WFP RBB; WFP HQ; donor; government partners; UN agencies; NGO partners.  Strategy and context analysis  Control violon analysis  Timeline analysis  Contribution analysis  Internal Situation Reports; Mission Reports; Mission Reports; Monthly monitoring Reports Gender and Age Assessments; WFP Cambodia  Evidence that the design of the CSP was relevant to the immediate needs of the most food-insecure/vulnerable  Government, United Nations, and				•		
Evidence of measures taken to ensure taken to ensure taken to ensure taken to ensure that the design of interventions considered beneficiaries perspectives disaggregated by sex, age or other factors;  Evidence that WFP and partners have identified, and engaged with the most outlerable women, men and children in relation to its SOs (i.e. documented inclusion, including disability?  Evidence that WFP and partners have identified, and engaged with the most vulnerable women, men and children in relation to its SOs (i.e. documented targeting strategies; a robust analysis of vulnerable women targeting the most vulnerable is achieved and recorded);  Evidence that the design of the CSP was relevant to the immediate needs of the most food-insecure/vulnerable  Evidence that the design of the CSP of the most food-insecure/vulnerable  Evidence that the design of other of the most food-insecure/vulnerable  Evidence that the design of the CSP of the most food-insecure/vulnerable  Evidence that the design of the CSP of the most food-insecure/vulnerable  Evidence that the design of the CSP of the most food-insecure/vulnerable  Evidence that the design of the CSP of the most food-insecure/vulnerable  Evidence that the design of the CSP of the most food-insecure/vulnerable  Evidence that the design of the CSP of the most food-insecure/vulnerable  Evidence that the design of the CSP of the most food-insecure/vulnerable  Evidence that the design of the CSP of the most food-insecure/vulnerable  Evidence that the design of the CSP of the most food-insecure/vulnerable  Evidence that the design of the CSP of the most food-insecure/vulnerable  Evidence that the design of the CSP of the most food-insecure/vulnerable  Evidence that the design of the CSP of the most food-insecure/vulnerable  Evidence that the design of the CSP of the most food-insecure/vulnerable  Evidence that the design of the CSP of the most food-insecure/vulnerable  Evidence that WFP and partners have identifies; WFP Cambodia; WFP RBB; WFP HQ; donor; government partne				· · · · · · · · · · · · · · · · · · ·		
Effectiveness: people focused actions  Evidence that WFP and partners have identified, and engaged with the most vulnerable women, men and children in relation to its SOs (i.e. documented targeting strategies; a robust analysis of vulnerabile is achieved and recorded);  Evidence that the design of the CSP was relevant to the immediate needs of the most food-insecure/vulnerable  Evidence of measures taken to ensure that the design of interventions considered beneficiaries perspectives disaggregated by sex, age or other factors;  WFP Cambodia; WFP RBB; WFP HQ; donor; government partners; UN agencies; NGO partners.  Strategy and context analysis vocuments; Transition strategy; CP documents; Internal Situation Reports; Mission Reports; Monthly monitoring Reports; Risk Register; Food Price Monitoring Reports; Reports; Gender and Age Assessments; WFP Cambodia Evaluations and Reviews;  Protection, AAP, gender and social inclusion analysis  Evidence that the design of the CSP was relevant to the immediate needs of the most food-insecure/vulnerable  Government, United Nations, and						
that the design of interventions considered beneficiaries perspectives disaggregated by sex, age or other factors;  Doc review:  WFP Cambodia; WFP RBB; WFP HQ; donor; government partners; UN agencies; NGO partners.  Doc review:  WFP docs: CSP and T-ICSP documents; Transition strategy; CP 20020 Cambodia documents; Transition Reports; Mission Reports; Mission Reports; Mission Reports; Mission Reports; Mission Reports; Mission Reports; Gender and Age Assessments; WFP Cambodia  Evidence that WFP and partners have identified, and engaged with the most vulnerable women, men and children in relation to its SOs (i.e. documented targeting strategies; a robust analysis of vulnerable lis achieved and recorded);  Evidence that the design of the CSP was relevant to the immediate needs of the most food-insecure/vulnerable  Government, United Nations, and						
Effectiveness: people focused actions  2.2.2 To what extent did the CSP ensure a focus on gender and social inclusion, including disability?  Effectiveness: people focused actions  2.2.2 To what extent did the CSP ensure a focus on gender and social inclusion, including disability?  Evidence that WFP and partners have identified, and engaged with the most vulnerable women, men and children in relation to its SOs (i.e. documented targeting strategies; a robust analysis of vulnerability; and evidence that targeting the most vulnerable is achieved and recorded);  Evidence that the design of the CSP was relevant to the immediate needs of the most food-insecure/vulnerable  Government, partners; UN agencies; NGO partners.  WEV docs: CSP and T-ICSP documents; Transition strategy; CP 20020 Cambodia documents;  Country Briefs Early Warning Lists; Internal Situation Reports; Mission Reports; Risk Register; Food Price Monitoring Reports; Risk Register; Food Price Monitoring Reports; Reports; Gender and Age Assessments; WFP Cambodia Evaluations and Reviews;  Evidence that WFP and partners have identified, and engaged with the most vulnerable women, men and children in relation to its SOs (i.e. documented targeting strategies; a robust analysis of vulnerable is achieved and recorded);  Reports; Monthly monitoring Reports; Risk Register; Food Price Monitoring Reports; Reports; Gender and Age Assessments; WFP Cambodia Evaluations and Reviews;  Frotection, AAP, gender and social inclusion analysis  Government, United Nations, and						
Effectiveness: people focused actions    Contribution analysis			_			
Effectiveness: people focused actions  Effectiveness: people focused actions  Effectiveness: people focused actions  Effectiveness: people focused actions  Evidence that WFP and partners have identified, and engaged with the most vulnerable women, men and children in relation to its SOs (i.e. documented targeting strategies; a robust analysis of vulnerablelity; and evidence that targeting the most vulnerable is achieved and recorded);  Evidence that WFP and partners have identified, and engaged with the most vulnerable women, men and children in relation to its SOs (i.e. documented targeting strategies; a robust analysis of vulnerable is achieved and recorded);  Reports; Monthly monitoring Reports; Monthly monitoring Reports; Risk Register; Food Price Monitoring Reports; Gender and Age Assessments; WFP Cambodia Evaluations and Reviews;  Evidence that WFP and partners have identified, and engaged with the most vulnerable is relation to its SOs (i.e. documented targeting strategies; a robust analysis of vulnerable is achieved and recorded);  Reports; Gender and Age Assessments; WFP Cambodia Evaluations and Reviews;  Evidence that WFP and partners have identified, and engaged with the most vulnerable in relation to its SOs (i.e. documents; Country Briefs Early Warning Lists; Internal Situation Reports; Monthly monitoring Reports; Risk Register; Food Price Monitoring Reports; Gender and Age Assessments; WFP Cambodia Evaluations and Reviews;  Evidence that the design of the CSP was relevant to the immediate needs of the most food-insecure/vulnerable Government, United Nations, and			· · ·	,		
Effectiveness: people focused actions  2.2.2 To what extent did the CSP ensure a focus on gender and social inclusion, including disability?  Evidence that WFP and partners have identified, and engaged with the most vulnerable women, men and children in relation to its SOs (i.e. documented targeting strategies; a robust analysis of vulnerable is achieved and recorded);  Evidence that WFP and partners have identified, and engaged with the most vulnerable women, men and children in relation to its SOs (i.e. documented targeting strategies; a robust analysis of vulnerable is achieved and recorded);  Evidence that the design of the CSP was relevant to the immediate needs of the most food-insecure/vulnerable  Government, United Nations, and  Doc review:  WFP docs: CSP and T-ICSP documents; Transition strategy; CP 20020 Cambodia documents; Internal Situation Reports; Mission Reports; Monthly monitoring Reports; Risk Register ;Food Price Monitoring Reports; Gender and Age Assessments; WFP Cambodia Evaluations and Reviews;  Evidence that WFP and partners have identified, and engaged with the most vulnerable is relation to its SOs (i.e. documents; Transition strategy; CP 20020 Cambodia documents; Country Briefs Early Warning Lists; Internal Situation Reports; Monthly monitoring Reports; Risk Register ;Food Price Monitoring Reports; Gender and Age Assessments; WFP Cambodia Evaluations and Reviews;  Protection, AAP, gender and social inclusion analysis  Government, United Nations, and				agencies, ree pareners.		Strategy and
Effectiveness: people focused actions  2.2.2 To what extent did the CSP ensure a focus on gender and social inclusion, including disability?  2.2.2 To what extent did the CSP ensure a focus on gender and social inclusion, including disability?  2.2.2 To what extent did the CSP ensure a focus on gender and social inclusion, including disability?  2.2.2 To what extent did the CSP ensure a focus on gender and social in relation to its SOs (i.e. documented in relation to its SOs (i.e. documents; Transition strategy; CP 20020 Cambodia documents; Country Briefs Early Warning Lists; Internal Situation Reports; Monthly monitoring Reports ;Risk Register ;Food Price Monitoring Reports; Gender and Age Assessments; WFP Cambodia Evaluations and Reviews;  Evidence that the design of the CSP was relevant to the immediate needs of the most food-insecure/vulnerable Government, United Nations, and			,	Doc review:		
Effectiveness: people focused actions  2.2.2 To what extent did the CSP ensure a focus on gender and social inclusion, including disability?  2.2.2 To what extent did the CSP ensure a focus on gender and social inclusion, including disability?  2.2.2 To what extent did the CSP ensure a focus on gender and social inclusion, including disability?  2.2.2 To what extent did the CSP ensure a focus on gender and social inclusion to its SOs (i.e. documented targeting strategies; a robust analysis of vulnerable is achieved and recorded);  2.2.2 To what extent did the CSP ensure a focus on gender and social inclusion to its SOs (i.e. documented targeting strategies; a robust analysis of vulnerable is achieved and recorded);  2.2.2 To what extent did the CSP ensure a focus on gender and social inclusion analysis  2.2.2 To what extent did the CSP ensure a focus on yulnerable women, men and children in relation to its SOs (i.e. documents; Transition strategy; CP 20020 Cambodia documents;  Country Briefs Early Warning Lists; Internal Situation Reports; Monthly monitoring Reports; Reports; Gender and Age Assessments; WFP Cambodia Evidence that the design of the CSP was relevant to the immediate needs of the most food-insecure/vulnerable  Government, United Nations, and			·		Kev	
Effectiveness: people focused actions  gender and social inclusion, including disability?  in relation to its SOs (i.e. documented targeting strategies; a robust analysis of vulnerability; and evidence that targeting the most vulnerable is achieved and recorded);  Evidence that the design of the CSP was relevant to the immediate needs of the most food-insecure/vulnerable  in relation to its SOs (i.e. documented targeting strategies; a robust analysis of vulnerables);  Internal Situation Reports; Mission Reports; Monthly monitoring Reports; Risk Register; Food Price Monitoring Reports; Gender and Age Assessments; WFP Cambodia  Evidence that the design of the CSP was relevant to the immediate needs of the most food-insecure/vulnerable  Government, United Nations, and						Timeline analysis
inclusion, including disability?  targeting strategies; a robust analysis of vulnerability; and evidence that targeting the most vulnerable is achieved and recorded);  Evidence that the design of the CSP was relevant to the immediate needs of the most food-insecure/vulnerable  inclusion, including disability?  Internal Situation Reports; Mission Reports; Mission Reports; Monthly monitoring Reports; Risk Register; Food Price Monitoring Reports; Risk Register; Risk Register; Food Price Monitoring Reports; Risk Register; Risk	Effectiveness: people				interviews	Contribution
disability?  of vulnerability; and evidence that targeting the most vulnerable is achieved and recorded);  Evidence that the design of the CSP was relevant to the immediate needs of the most food-insecure/vulnerable  disability?  Reports; Monthly monitoring Reports ;Risk Register ;Food Price Monitoring Reports; Monthly monitoring Reports ;Risk Register ;Food Price Monitoring Reports; Monthly monitoring Reports ;Risk Register ;Food Price Monitoring Reports; Monthly monitoring Reports ;Risk Register ;Food Price Monitoring Reports; Monthly monitoring Reports ;Risk Register ;Food Price Monitoring Reports; Monthly monitoring Reports ;Risk Register ;Food Price Monitoring Reports; Monthly monitoring Reports ;Risk Register ;Food Price Monitoring Reports; Monthly monitoring Reports ;Risk Register ;Food Price Monitoring Reports; Monthly monitoring Reports ;Risk Register ;Food Price Monitoring Reports; Monthly monitoring Reports ;Risk Register ;Food Price Monitoring Reports; Monthly monitoring Reports ;Risk Register ;Food Price Monitoring Reports; Monthly monitoring Reports ;Risk Register ;Food Price Monitoring Reports; Monthly monitoring Reports ;Risk Register ;Food Price Monitoring Reports; Monthly monitoring Reports ;Risk Register ;Food Price Monitoring Reports; Monthly monitoring Reports	focused actions	_				
targeting the most vulnerable is achieved and recorded); Reports; Gender and Age Assessments; WFP Cambodia Evidence that the design of the CSP was relevant to the immediate needs of the most food-insecure/vulnerable  targeting the most vulnerable is ;Risk Register; Food Price Monitoring Reports; Gender and Age Assessments; WFP Cambodia Evaluations and Reviews;  Government, United Nations, and		_		•		unarysis
Assessments; WFP Cambodia inclusion analysis  Evidence that the design of the CSP was relevant to the immediate needs of the most food-insecure/vulnerable Government, United Nations, and		,			review	Protection, AAP,
Evidence that the design of the CSP was relevant to the immediate needs of the most food-insecure/vulnerable Government, United Nations, and			achieved and recorded);			_
was relevant to the immediate needs of the most food-insecure/vulnerable Government, United Nations, and						inclusion analysis
of the most food-insecure/vulnerable Government, United Nations, and			_	Evaluations and Reviews;		
				Government United Nations and		
			people as highlighted by VAM data;	other documents and reports:		

		Evidence that the CSP intentionally and deliberately and explicitly addressed issues of inclusion and exclusion based on gender, age, sexual orientation, disability status and other aspects of exclusion such as sexual orientation.	National Social Protection Policy Framework; National Human Development Report; UN Women ASEAN Gender Outlook Report; UN Women COVID-19 and Violence against Women Report; UN Women State of Gender Equality and Climate Change in Cambodia Report; 2021 Sustainable Development Report; UNDP The Gender Wage Gap in Cambodia Report; WFP Asia-Pacific Disability Inclusion Initiative Workplan.		
Effectiveness: AAP and protection-focused actions	2.2.3 To what extent has the CSP ensured integration of AAP and protection in programming, including attention to protection from social exploitation and abuse (PSEA) and engagement in countrywide PSEA platforms.	Evidence of managed, flexible and adapted mechanisms of accountability used to reach diverse interest groups within communities including women, poor and marginal people (and in line with WFP policy on accountability to affected populations) i.e. written mechanisms and evidence WFP staff are implementing these mechanisms to reach different groups; Evidence that the CSP intentionally and deliberately and explicitly ensured protection of affected communities in line with WFP policy and guidance; Evidence of clear country-level guidance and systems on PSEA as adapted from WFP policy guidance Evidence that staff are aware of PSEA guidance and can follow it; Evidence of any evolution of PSEA accountability since guidance has been put in place;	KIIs: WFP Cambodia; WFP RBB; WFP HQ; UN agencies; NGO partners.  Doc review: WFP docs: CSP and T-ICSP documents; Country M&E Plan; Dashboards; WFP Cambodia Evaluations and Reviews.	Key informant interviews Document review	Portfolio analysis and review of WFP quantitative data sets

		Evidence of engagement and / or leadership with broader UNCT PSEA platforms.			
Effectiveness: measuring across cross- cutting issues	<ul> <li>2.2.4 To what extent were achievements on crosscutting issues well measured/well captured? In particular:</li> <li>Contribution to capacity strengthening</li> <li>Contribution to increasing gender equality and women's empowerment</li> <li>Contribution to increasing protection of the environment</li> <li>Contribution to ensuring good feedback and accountability under AAP</li> <li>Contribution to increasing social inclusion</li> <li>Contribution to ensuring dherence to humanitarian principles and access.</li> </ul>	Evidence of measures taken to analyse and apply information on protection, gender and women's empowerment, and inclusion issues in strategic decision making; Evidence of participation of women, men, girls and boys and other vulnerable groups in decision making affecting implementation of SO/activities; Evidence of data from feedback mechanisms taken up and applied to design and implementation of CSP activities; Evidence of measures taken to adjust or strengthen approaches to implementing cross-cutting issues.	KIIs: WFP Cambodia; WFP RBB; donor; government partners; UN agencies; NGO partners.  Doc Review: WFP docs: CSP and T-ICSP documents; Transition strategy; Country Briefs; Country M&E Plan; Dashboards; Early Warning Lists; Internal Situation Reports; Mission Reports; Monthly monitoring Reports; Gender and Age Assessments; Rapid Needs Assessments; WFP Cambodia Evaluations and Reviews; WFP Asia-Pacific Disability Inclusion Initiative Workplan.  FGD with Tier 1 beneficiaries.	Key informant interviews  Focus group discussions with Tier 1 beneficiaries  Document review	Portfolio analysis and review of WFP quantitative data sets Contribution analysis Protection, AAP, gender and social inclusion analysis

2.3 To what extent are the achievements of the T-ICSP and current CSP likely to be sustainable, in particular from a financial, social, institutional and environmental perspective?

Sustainability: policy integration	2.3.1 To what extent has the CSP integrated objectives and activities in Cambodian government plans and development strategies?	Evidence in documentation of strategic integration of CSP objectives and activities in government plans.	Doc review: WFP docs: CSP and T-ICSP documents; government Policies and Plans	Key informant interviews Document review	Strategy and context analysis  Portfolio analysis  Contribution analysis
Sustainability: capacity strengthening and supporting government ownership at different levels	2.3.2. To what extent has the CSP supported sustainable government ownership at different levels of specific programmes, based on achievable and realistic transition strategies?	Evidence exists from documentation citing technical capacity achievements according to evidence in documentation of effects on subnational government capacity through national level capacity strengthening approach at provincial, district, and sub-district level – disaggregated by capacity dimension (individual, institutional, and enabling environment).	WFP Annual Country Reports/Standard Project Reports Government Policy Frameworks and Programmes WFP Internal Reports Country Programme Action Plan Government Policy Frameworks and Programmes and districts, provinces and sub-district level documents.	Key informant interviews Document review	Strategy and context analysis  Portfolio analysis  Contribution analysis
2.4 To what extent d	id the T-ICSP and current CSF	P facilitate more strategic linkages betwee contributions to peac		eration and, whe	ere appropriate,
Effectiveness: working across the nexus, linking specifically to Pillar 2: integrated risk management	2.4.1 To what extent has WFP contributed to increased resilience and broader integrated risk management (IRM) through leadership of the Humanitarian Response Forum (HRF)?	Evidence of measures taken to address connectedness and linkages across development and humanitarian programmes; Evidence that WFP has contributed to, and has tracked contribution to, increased resilience and effectiveness humanitarian response through coordination leadership; Evidence that WFP is increasingly integrating shock-responsive social protection and anticipatory action into all interventions.	Klls: WFP Cambodia; WFP RBB; donor; government partners; UN agencies; NGO partners.  Doc review: WFP docs: CSP and T-ICSP documents; Transition strategy; Country Briefs; Country M&E Plan; Dashboards; Early Warning Lists; Internal Situation Reports; Mission Reports; Monthly monitoring Reports; Risk Register; Food Price Monitoring Reports; Gender and Age Assessments; Market Assessments Updates; Rapid Needs Assessments;	Key informant interviews  Focus group discussions with Tier 1 beneficiaries  Document review	Timeline analysis  Portfolio analysis and review of WFP quantitative data sets  Contribution analysis  Protection, AAP, gender and social inclusion analysis

		Macro Financial Assessments; WFP Cambodia Evaluations and Reviews.		
2.4.2 To what extent has WFP successfully integrated shock-responsive social protection and anticipatory action into WFP programming, partner programming, and government systems?	Evidence of measures taken to address connectedness and linkages across development and humanitarian programmes; Evidence that WFP has contributed to, and has tracked contribution to, increased resilience and effectiveness humanitarian response through coordination leadership; Evidence that WFP is increasingly integrating shock-responsive social protection and anticipatory action into all interventions.	KIIs: WFP Cambodia; WFP RBB; donor; government partners; UN agencies; NGO partners.  Doc review: WFP docs: CSP and T-ICSP documents; Transition strategy; Country Briefs; Country M&E Plan; Dashboards; Early Warning Lists; Internal Situation Reports; Mission Reports; Monthly monitoring Reports; Risk Register; Food Price Monitoring Reports; Gender and Age Assessments; Market Assessments Updates; Rapid Needs Assessments; Macro Financial Assessments; WFP Cambodia Evaluations and Reviews.	Key informant interviews  Focus group discussions with Tier 1 beneficiaries  Document review	Timeline analysis  Portfolio analysis and review of WFP quantitative data sets  Contribution analysis  Protection, AAP, gender and social inclusion analysis

EC	2.4.3 To what extent has the use of Platforms for Real-Time Information System (PRISM) improved resilience programming and humanitarian response?	Evidence of measures taken to address connectedness and linkages across development and humanitarian programmes; Evidence that WFP has contributed to, and has tracked contribution to, increased resilience and effectiveness humanitarian response through coordination leadership; Evidence that WFP is increasingly integrating shock-responsive social protection and anticipatory action into all interventions.	KIIs: WFP Cambodia; WFP RBB; donor; government partners; UN agencies; NGO partners.  Doc review: WFP docs: CSP and T-ICSP documents; Transition strategy; Country Briefs; Country M&E Plan; Dashboards; Early Warning Lists; Internal Situation Reports; Mission Reports; Monthly monitoring Reports; Risk Register; Food Price Monitoring Reports; Gender and Age Assessments; Market Assessments Updates; Rapid Needs Assessments; Macro Financial Assessments; WFP Cambodia Evaluations and Reviews.	Key informant interviews  Focus group discussions with Tier 1 beneficiaries  Document review	Timeline analysis  Portfolio analysis and review of WFP quantitative data sets  Contribution analysis  Protection, AAP, gender and social inclusion analysis
		nt were outputs delivered within the inter			
Efficiency: reviewing actual outcomes achieved to date within the CSP as reported against CSP output and outcome indicators within the framework of planned timelines: links to all three pillars	3.1.1 To what extent were outcomes for the Cambodia T-ICSP and CSP achieved within the intended timeframe (T-ICSP – 2018, and CSP – 2019-2023), and to what extent did COVID-19 affect this achievement?	Evidence of clear tracking of output and outcome indicators.	KIIs: WFP Cambodia; WFP RBB; WFP HQ; donor; government partners.  Doc review: WFP docs: CSP and T-ICSP documents; Country M&E Plan; Dashboards; WFP Cambodia Evaluations and Reviews.	Key informant interviews Document review	Portfolio analysis and review of WFP quantitative data sets
Efficiency: CO structure and how this has supported achievement of the CSP across the three pillars	3.1.2 To what extent did the initial structure of the CO under the CSP hinder or help achievement of the strategic objectives, and to what extent has the restructure (as much	Qualitative evidence provided by WFP staff feedback on changes in structure or CSP development and implementation as to whether the structure helped or hindered; Qualitative evidence provided by WFP staff feedback on whether changes in	KIIs: WFP Cambodia; WFP RBB.  Doc review: WFP docs: CSP and T-ICSP documents; Country M&E Plan;	Key informant interviews Document review	Portfolio analysis and review of WFP quantitative data sets

	as it is possible to tell within the timeframe) made a difference to the efficiency of WFP activities and results?	systems/mechanisms for internal coordination/reporting, cross-disciplinary/sub-office collaboration improved those functions; WFP staff feedback on challenges and significant changes to CO management systems and processes; Evidence of measures taken to assess capacities and fill the gaps including staffing review, historical staffing lists, evidence of job postings; Evidence of changes in staffing profiles to deliver against SOs and cross-cutting issues; Any evidence of CO structure helping or hindering programme implementation (qualitative evidence from WFP staff, partners and donors).	Dashboards; WFP Cambodia Evaluations and Reviews.		
3.2 To wh	at extent does the depth and	breadth of coverage ensure that the mos	st vulnerable to food insecurity benefit f	om the prograr	nme?
Efficiency: breadth and depth of coverage: targeting	3.2.1 To what extent did the coverage of the CSP include a clear focus on the most vulnerable and food insecure based on vulnerability mapping?	Number of provinces of greatest vulnerability targeted by the CSP design; Evidence of a clear and transparent targeting practice (including clearly set inclusion and exclusion criteria; considerations of age and gender) of beneficiaries and groups, consistency of application of the criteria; Evidence on levels of coverage of all segments of vulnerable communities and proportion of overall needs met by WFP; Evidence that the WFP struck an appropriate balance between depth and scale of assistance to target groups;	KIIs: WFP Cambodia; WFP RBB; WFP HQ; UN agencies; NGO partners.  Doc review: WFP docs: CSP and T-ICSP documents; Country M&E Plan; Dashboards; WFP Cambodia Evaluations and Reviews.	Key informant interviews Document review	Portfolio analysis and review of WFP quantitative data sets

		Targeting strategy articulated (including consideration of gender and age, vulnerability, etc).			
Efficiency: breadth and depth of coverage: adapting to changing contexts	3.2.2 To what extent did WFP adapt targeting methodologies based on changing vulnerabilities (such as COVID-19 or increased climate-induced disasters, such as the October 2020 floods)?	Evidence that changes in context led to appropriate shifts in targeting and implementation plans; Evidence of continued and regular reassessment of vulnerability; Evidence of regular analysis of inclusion and exclusion rates.	KIIs: WFP Cambodia; WFP RBB; WFP HQ; UN agencies; NGO partners.  Doc review: WFP docs: CSP and T-ICSP documents; Country M&E Plan; Dashboards; WFP Cambodia Evaluations and Reviews.	Key informant interviews Document review	Portfolio analysis and review of WFP quantitative data sets
Efficiency: breadth and depth of coverage: adapting internal changing capacities	3.2.3 To what extent did WFP adapt targeting methodologies based on changing internal contexts (such as changes in funding availability)?	Evidence that changes in context led to appropriate shifts in targeting and implementation plans; Evidence that decisions on resource utilization were made transparent, objective, appropriate and justified in coordination with other UN agencies, the Government and stakeholders;	KIIs: WFP Cambodia; WFP RBB; WFP HQ; UN agencies; NGO partners.  Doc review: WFP docs: CSP and T-ICSP documents; Country M&E Plan; Dashboards; WFP Cambodia Evaluations and Reviews.	Key informant interviews Document review	Portfolio analysis and review of WFP quantitative data sets

	3.3 To w	Evidence that the choice of modalities (cash, vouchers, in-kind) was appropriate; Evidence of changes to resource allocations to target groups were appropriate in the light of increased or decreased donor support.  hat extent were WFP activities cost-efficients	ent in delivery of its assistance?		
Efficiency: resource mobilization and how this has supported achievement of the CSP across the three pillars	3.3.1 To what extent have financial resources been efficiently allocated over the course of the current CSP and how has this been measured?	Extent to which CO analysed donor priorities and developed a funding strategy to leverage funds; Percentage of financial coverage of planned activities; Planned budget requirements for outputs against actual resources raised; Challenges to financial mobilization and WFP responses; Changes in, and type of relationships with donor partners; Evidence of generation of private sector funds; Evidence of contingency planning.	KIIs: WFP Cambodia; WFP RBB; WFP HQ.  Doc review: WFP docs: CSP and T-ICSP documents; Country M&E Plan; Dashboards; WFP Cambodia Evaluations and Reviews.	Key informant interviews Document review	Portfolio analysis and review of WFP quantitative data sets
	3.4 To v	vhat extent were alternative, more cost-e	ffective measures considered?		
Cost effectiveness what alternatives were considered? – links to the three pillars	3.4.1 To what extent were WFP activities costeffective and to what extent were and are alternative, more costeffective measures being considered?	Extent-to which the CO considered alternative activities from a value-formoney perspective; Extent to which the CO analysed – and recorded the analysis – of value-for-money of different implementing partners; Extent to which the CO sources procurement suppliers across programme and administrative functions through a value-for-money lens;	KIIs: WFP Cambodia; WFP RBB; WFP HQ; donor.  Doc review: WFP docs: CSP and T-ICSP documents; Country M&E Plan; Dashboards; WFP Cambodia Evaluations and Reviews.	Key informant interviews Document review	Portfolio analysis and review of WFP quantitative data sets

Internal supporting or hindering factors: how monitoring and reporting has been used to track progress across the SOs and the CSP at different levels	4.2.1 To what extent were the monitoring and reporting systems useful to track and demonstrate progress towards expected outcomes and to inform management decisions?	Extent to which monitoring data, assessments and activity evaluations have led to changes in CSP SO delivery; Evidence of a robust monitoring and tracking system in use, which directly uses the stated (outputs and) outcomes as reference points.	KIIs: WFP Cambodia; WFP RBB.  Doc review: WFP docs: Country M&E Plan; Dashboards; Internal Situation Reports; Monthly monitoring Reports; WFP Cambodia Evaluations and Reviews.	Key informant interviews Document review	Timeline analysis  Protection, AAP, gender and social inclusion analysis
External and Internal supporting or hindering factors: resource mobilization and how this has supported achievement of the CSP across the three pillars	4.1.1 To what extent has WFP been able to mobilize adequate, timely, predictable and flexible resources to finance the current CSP and how well has successful mobilization of resources accelerated progress towards the SOs in a measurable manner?	Extent to which CO analysed donor priorities and developed a funding strategy to leverage funds; Percentage of financial coverage for each SO; Planned budget requirements for outputs against actual resources raised per year; Challenges to financial mobilization and WFP responses; Evidence of approaches to donors and their feedback; Changes in, and type of relationships with, donor partners; Evidence of generation of private sector funds; Evidence of contingency planning.	KIIs: WFP Cambodia; WFP RBB; WFP HQ; donor.  Doc review: WFP docs: CSP and T-ICSP documents; Country M&E Plan; Dashboards; WFP Cambodia Evaluations and Reviews.	Key informant interviews Document review	Timeline analysis Protection, AAP, gender and social inclusion analysis
EQ4: What are the f	actors that explain WFP per	monitoring and review of expenditure, with alternative costeffective measures considered.  rformance and the extent to which it here.	nas made the strategic shift expected	in the T-ICSP a	nd current CSP?
		Evidence of ongoing expenditure			

External and Internal supporting or hindering factors: partnerships and their role in the achievement of the CSP	4.3.1 To what extent did the CSP lead to partnerships and collaborations with other actors that positively influenced performance and results?	Evidence of clarity of understanding of CSP's objectives, and the means of achieving them, by key partners; Evidence of a deliberate strategy for selecting partners to complement WFP comparative advantages; Evidence that selection of priority programme activities was guided by analysis of the strengths, expectations and capacities of the partners (including government partners); Evidence of continuous review of strength, functionality and effectiveness of key partnerships during CSP implementation; Evidence WFP considered gender as a criterion to guide partner selection and management of relations.	KIIs: WFP Cambodia; donor; government partners; UN agencies; NGO partners; private sector partners.  Doc review: WFP docs: Country M&E Plan; Dashboards; Internal Situation Reports; Monthly monitoring Reports; WFP Cambodia Evaluations and Reviews.	Key informant interviews Document review	Timeline analysis  Protection, AAP, gender and social inclusion analysis
	4.4 To what extent did the	CO have appropriate human resources c	apacity to deliver on the T-ICSP and curr	ent CSP?	
Internal supporting or hindering factors: how the CO structure has supported achievement of the CSP across the three pillars	4.4.1 To what extent did the CO have appropriate human resources capacity to deliver on the CSP and to what extent has the restructure impacted on this to date?	Evidence of measures taken to assess capacities and fill the gaps including staffing review; Evidence of changes in staffing profiles to deliver against SOs and cross-cutting issues.	KIIs: WFP Cambodia; WFP RBB.  Doc review: Country M&E Plan; Dashboards; Internal Situation Reports; Monthly monitoring Reports; WFP Cambodia Evaluations and Reviews.	Key informant interviews Document review	Timeline analysis  Protection, AAP, gender and social inclusion analysis
4.5 What are the	e other factors that can explai	n WFP performance and the extent to wh	ich it has made the strategic shift expect	ted T-ICSP and c	urrent CSP?
External and internal factors supporting or hindering factors: any other factors that arise during CSPE	4.5.1 What are the other factors that can explain WFP performance and the extent to which it has made the strategic shift expected within the T-ICSP and current CSP?	Extent to which choices made in the CSP were influenced by the performance and results of past interventions; Evidence that WFP analysed – or applied other analyses of – the nutrition and food security situation among vulnerable populations to support decisions over time on the	KIIs: WFP Cambodia; WFP RBB; WFP HQ; donor; government partners; UN agencies; NGO partners; private sector partners.  Doc review: CSP and T-ICSP documents; Transition strategy; CP 20020	Key informant interviews Document review	Timeline analysis  Protection, AAP, gender and social inclusion analysis

design of interventions;	Cambodia documents ; Country	
	Briefs ; Country M&E Plan;	
Evidence of remaining critical	Dashboards; Early Warning Lists;	
evidence gaps in design interventions.	Internal Situation Reports; Mission	
	Reports; Monthly Monitoring	
	Reports; Risk Register; Food Price	
	Monitoring Reports; Gender and Age	
	Assessments; Market Assessments	
	Updates; Rapid Needs Assessments;	
	Macro Financial Assessments; WFP	
	Cambodia Evaluations and Reviews;	
	Rectangular Strategy Phase IV;	
	Rectangular Strategy Phase III;	
	National Disability Strategic Plan;	
	National Fast Track Roadmap for	
	Nutrition; National Strategic	
	Development Plan; National Strategy	
	for FSN; Second National Strategy for	
	FSNI; National Action Plan for Zero	
	Hunger; National Social Protection	
	Policy Framework; Second National	
	Strategy for FSN; Rural Development	
	Strategy, Action Plan; Nationally	
	Determined Contribution to the	
	UNFCCC; National Strategic Plan on	
	Green Growth; UNDAF CCA; UNDAF	
	2016-2018; UNDAF 2019-2023; UN	
	Cambodia Flood Response Plan; UN	
	COVID Socioeconomic Response and	
	Recovery Plan; National Human	
	Development Report.	
	Development Neport.	

### **Annex 6. Data collection tools**

#### **SEMI-STRUCTURED KEY INFORMANT INTERVIEWS**

#### Overall protocol for interviewers

- Key informant interviews should take between 45 minutes and 1 hour.
- Instructions on how to follow up in each question is provided, but interviewers should use judgement as to which questions could be followed up based on answers or if its more useful to move on to the next question.
- Interviewers may take notes in any format but all interview notes need to then be recorded in the
  evidence database.
- If an interviewer chooses to use a voice recording device, permission from all people present is required.

#### Key points for general introduction / opening statements

- Introduce yourself as independent evaluation consultant, not WFP staff.
- Note that were used, interpreters will be professional independent interpreters who will translate between the interviewer and the interviewee but who will not interject their own opinions.
- A general introduction to the evaluation should include that this evaluation on the WFP Cambodia CSP / work in Cambodia is a standardised country strategy programme evaluation and WFP is keen to learn from its own staff and partners about the effectiveness and relevance of the programme.
- The information provided in the interviews is confidential and we will ensure that no points in the evaluation report can be traced back to the people providing information.
- The interview will last around 45 minutes to an hour.
- Check to see if the respondent has any questions at this point.

#### Ending the interview

- Ask if the interviewee has any final comments, or recommendations, or if they have any questions for the interviewer.
- Give the interviewee an overview of the timeline of the report; with data collection finishing early September and then analysis and report writing and then a debrief with the CO and key stakeholders by December 2022.
- Thank them for their time
- 43. Note that the below table provides a complete overview of questions: not all questions will need to be asked to all stakeholders. The evaluator should use their judgement. If a respondent does not know the answer to a question it is fine to move on to the next question.
- 44. Under the master sheet of questions there are specific questions for the following stakeholder groups:
  - WFP staff ALL;
  - Other UN agency staff;
  - NGO and partner staff;
  - Government counterparts;
  - Donors.
- 45. Evaluators can either ask the question as a list or jump between questions in a more relaxed and semi-structured manner, depending on how comfortable they feel. The ultimate aim of the interview is to draw out as much honest and open opinions and views from the interviewee, in answer to the 8 EQs and 21 sub-EQs as possible. The most effective way to ensure the interviewee feels comfortable to respond openly

and honestly is for the evaluator to be visibly comfortable, which is ensured mostly by the evaluator asking questions in their own manner and style.

**Table 6. Master sheet of questions** 

For ET reference only	Suggested key informant interview questions
Relates to EQ1.1	Can you tell me a little bit about your knowledge of the WFP CSP / WFP programme in Cambodia [note ask WFP staff about CSP and external interviewees about the WFP programme in Cambodia]? Do you think it is based on the realities of the situation in Cambodia, so the actual needs of Cambodian people, and particularly the most vulnerable? How? Why, or why not?
	What are your thoughts on the T-ICSP and how that was designed? [WFP only]
	What has been the change over time? Can you see a move from WFP from service delivery to capacity strengthening of the government? How do you see that? What are your thoughts? Is this done well / is it the right move, in your opinion?
Relates to EQ1.2 and	Do you think the WFP CSP / WFP programme is well-aligned with government policies and priorities? If so, how? – Can you give examples? If not, why not?
EQ2.1	Was WFP involved with inputs or technical advice in the revision of policies? Do you have examples of this?
	Do you think that post-COVID-19 there has been an increased focus on social protection in Cambodia? How has this happened, can you give examples? And do you think WFP has adapted programming to link in with that? How?
Relates to EQ1.3	How well do you think the WFP CSP / WFP programme aligns with the wider UN UNDAF / UNSDCF framing? Why, or why not? Can you give examples? What do you see as being the WFP comparative advantage within the UN system? Do you think WFP provide leadership within this position? If so, why? – If not, why not?
Relates to EQ2.1	How familiar are you with WFP's social protection work? Can you give us some examples of how you interact in this area? (prompt, school feeding and ensuring vulnerable people affected by crisis have food).
	Are you familiar with the school feeding programme? How has that been going? Specifically, how do you think the transition is working? Is it successful? Are there any challenges?
	How about the work providing food to those affected by crises?
Relates to EQ2.1	How familiar are you with WFP's integrated risk management work? Can you give us some examples of how you interact in this area? (prompt, working to ensure the most vulnerable are more resilient to shocks, and strengthening national and sub-national institutions for shock preparedness and response). How well do you think WFP do this? Can you provide examples?
	Are you familiar with the WFP common access to supply chain services? [UN only]. If so, can you tell us a bit about it? How well are services provided? Why, or why not?
Relates to EQ2.1	How familiar are you with WFP's food security and nutrition work, so in particularly, WFP's support to national and sub-national institutions for building capacity to reach 2030 food security and nutrition targets? Can you give us some examples of how you interact in this area? How well do you think WFP do this? Why, or why not?

_	
Relates to EQ2.1	[WFP only] How well do you think the CSP and implementation of the CSP has linked different activities and SOs? Can you give examples? If there have been challenges, what are they? Have challenges changed over time? How?
Relates to EQ2.2 and 2.3 and	How well do people-centred cross-cutting issues feature in WFP's work? So specifically:
	Gender, protection, inclusion, and AAP – Are these issues all clear and visible? If so how?
3.2	How well do you think these issues have been captured /measured? Are results clear and visible?
	Who takes the responsibility to ensure inclusion, deliver and follow-up in each area?
	What about reaching the most vulnerable, and the leave no one behind agenda? Is it clear WFP works towards this? How?
	What about accountability to affected populations – do you think WFP does a good job of engaging with beneficiaries and listening to them, and actioning feedback? How – can you give examples? If not, why not?
	[WFP, UN and NGO only] What about PSEA? Is this something WFP takes seriously? How does WFP engage in inter-agency action on PSEA?
Relates to	How well do other cross-cutting issues feature in WFP's work? So specifically:
EQ2.2 and 2.3 and 2.4	Capacity strengthening, humanitarian principles, and gender- Are these issues all clear and visible? If so how?
2.1	How well do you think these issues have been captured /measured? Are results clear and visible?
	Who takes the responsibility to ensure inclusion, deliver and follow-up in each area?
Relates to EQ2.4	How well has WFP programming increased community and household resilience? What are the challenges around this in Cambodia? Is WFP considered a key player? Can you give examples?
	How well does WFP lead the HRF?
	How well does PRISM work?
Relates to EQ3.1	[WFP only] Do you think WFP is on track to achieve the CSP outcomes within the next 1.5 years? If so, why, and how? – examples? If not, why not? How did COVID-19 affect this?
Relates to EQ3.1 and	What are your thoughts on the structure of the WFP office in Cambodia? Now that this is changing, is that a good thing? Why, or why not?
4.4	Do you think WFP has enough human resources (quantity and technical expertise)? Why, or why not?
Relates to EQ3.3 and EQ4.1	Do you think WFP has been successful at resource mobilization? And how efficiently do you think WFP has allocated financial resources? If so, why and how? If not, why not?
	Do you think the CSP framework has helped WFP to more efficiently pool resources? If so, how? If not, why not?
Relates to EQ3.4 and EQ4.2	Do you think WFP programme in Cambodia is cost-effective? Do you think WFP considered alternative more cost-effective measures? If so, what and why? What were the challenges with that? Do you think WFP have good monitoring and reporting systems? What are the challenges? What could be improved?
	How do these systems complement or link with the government systems
-	

Relates to EQ4.3	Do you think WFP have good and impactful and strategic partnerships? Why, or why not? Which are the most significant ones? Why?
Relates to EQ4.5	Is there anything else of interest with regard to WFP programming in Cambodia? Anything you think is important that I haven't asked you about? Any particular factors that explain WFP success or any hindering factors we should consider within the evaluation?

Table 7. WFP staff (all) - suggested key informant interview questions

For ET reference only	Suggested key informant interview questions
Relates to EQ1.1	Can you tell me a little bit about your knowledge of the WFP CSP / WFP programme in Cambodia [note ask WFP staff about CSP and external interviewees about the WFP programme in Cambodia]? Do you think it is based on the realities of the situation in Cambodia, so the actual needs of Cambodian people, and particularly the most vulnerable? How? Why, or why not?
	What are your thoughts on the T-ICSP and how that was designed? [WFP only]
	What has been the change over time? Can you see a move from WFP from service delivery to capacity strengthening of the government? How do you see that? What are your thoughts? Is this done well / is it the right move, in your opinion?
Relates to EQ1.2 and	Do you think the WFP CSP / WFP programme is well-aligned with government policies and priorities? If so, how? – Can you give examples? If not, why not?
EQ2.1	Was WFP involved with inputs or technical advice in the revision of policies? Do you have examples of this?
	Do you think that post-COVID-19 there has been an increased focus on social protection in Cambodia? How has this happened, can you give examples? And do you think WFP has adapted programming to link in with that? How?
Relates to EQ1.3	How well do you think the WFP CSP / WFP programme aligns with the wider UN UNDAF / UNSDCF framing? Why, or why not? Can you give examples? What do you see as being the WFP comparative advantage within the UN system? Do you think WFP provide leadership within this position? If so, why? – If not, why not?
Relates to EQ2.1	How familiar are you with WFP's social protection work? Can you give us some examples of how you interact in this area? (prompt, school feeding and ensuring vulnerable people affected by crisis have food).
	Are you familiar with the school feeding programme? How has that been going? Specifically, how do you think the transition is working? Is it successful? Are there any challenges?
	How about the work providing food to those affected by crises?
Relates to EQ2.1	How familiar are you with WFP's integrated risk management work? Can you give us some examples of how you interact in this area? (prompt, working to ensure the most vulnerable are more resilient to shocks, and strengthening national and sub-national institutions for shock preparedness and response). How well do you think WFP do this? Can you provide examples?

	Are you familiar with the WFP common access to supply chain services? [UN only]. If so, can you tell us a bit about it? How well are services provided? Why, or why not?
Relates to EQ2.1	How familiar are you with WFP's food security and nutrition work, so in particularly, WFP's support to national and sub-national institutions for building capacity to reach 2030 food security and nutrition targets? Can you give us some examples of how you interact in this area? How well do you think WFP do this? Why, or why not?
Relates to EQ2.1	[WFP only] How well do you think the CSP and implementation of the CSP has linked different activities and SOs? Can you give examples? If there have been challenges, what are they? Have challenges changed over time? How?
Relates to	How well do people-centred cross-cutting issues feature in WFP's work? So specifically:
EQ2.2 and 2.3 and	Gender, protection, inclusion, and AAP – Are these issues all clear and visible? If so how?
3.2	How well do you think these issues have been captured /measured? Are results clear and visible?
	Who takes the responsibility to ensure inclusion, deliver and follow-up in each area?
	What about reaching the most vulnerable, and the leave no one behind agenda? Is it clear WFP works towards this? How?
	What about accountability to affected populations – do you think WFP does a good job of engaging with beneficiaries and listening to them, and actioning feedback? How – can you give examples? If not, why not?
	[WFP, UN and NGO only] What about PSEA? Is this something WFP takes seriously? How does WFP engage in inter-agency action on PSEA?
Relates to	How well do other cross-cutting issues feature in WFP's work? So specifically:
EQ2.2 and 2.3 and 2.4	Capacity strengthening, humanitarian principles, etc – Are these issues all clear and visible? If so how?
	How well do you think these issues have been captured /measured? Are results clear and visible?
	Who takes the responsibility to ensure inclusion, deliver and follow-up in each area?
Relates to EQ2.4	How well has WFP programming increased community and household resilience? What are the challenges around this in Cambodia? Is WFP considered a key player? Can you give examples?
	How well does WFP lead the HRF?
	How well does PRISM work?
Relates to EQ3.1	[WFP only] Do you think WFP is on track to achieve the CSP outcomes within the next 1.5 years? If so, why, and how? – examples? If not, why not? How did COVID-19 affect this?
Relates to EQ3.1 and	What are your thoughts on the structure of the WFP office in Cambodia? Now that this is changing, is that a good thing? Why, or why not?
4.4	Do you think WFP has enough human resources (quantity and technical expertise)? Why, or why not?
Relates to EQ3.3 and EQ4.1	Do you think WFP has been successful at resource mobilization? And how efficiently do you think WFP has allocated financial resources? If so, why and how? If not, why not?

	Do you think the CSP framework has helped WFP to more efficiently pool resources? If so, how? If not, why not?
Relates to EQ3.4	Do you think WFP programme in Cambodia is cost-effective? Why, or why not? Do you think WFP considered alternative more cost-effective measures? If so, what and why? What were the challenges with that?
Relates to EQ4.2	Do you think WFP have good monitoring and reporting systems? What are the challenges? What could be improved?  How do these systems complement or link with the government systems?
Relates to EQ4.3	Do you think WFP have good and impactful and strategic partnerships? Why, or why not? Which are the most significant ones? Why?
Relates to EQ4.5	Is there anything else of interest with regard to WFP programming in Cambodia? Anything you think is important that I haven't asked you about? Any particular factors that explain WFP success or any hindering factors we should consider within the evaluation?

Table 8. Other United Nations agency staff - suggested key informant interview questions

For ET reference only	Suggested key informant interview questions
Relates to EQ1.1	Can you tell me a little bit about your knowledge of the WFP programme in Cambodia Do you think it is based on the realities of the situation in Cambodia, so the actual needs of Cambodian people, and particularly the most vulnerable? How? Why, or why not?
	Can you see a move from WFP from service delivery to capacity strengthening of the government? How do you see that? What are your thoughts? Is this done well / is it the right move, in your opinion?
Relates to EQ1.2 and	Do you think the WFP CSP / WFP programme is well-aligned with government policies and priorities? If so, how? – Can you give examples? If not, why not?
EQ2.1	Was WFP involved with inputs or technical advice in the revision of policies? Do you have examples of this?
	Do you think that post-COVID-19 there has been an increased focus on social protection in Cambodia? How has this happened, can you give examples? And do you think WFP has adapted programming to link in with that? How?
Relates to EQ1.3	How well do you think the WFP CSP / WFP programme aligns with the wider UN UNDAF / UNSDCF framing? Why, or why not? Can you give examples? What do you see as being the WFP comparative advantage within the UN system? Do you think WFP provide leadership within this position? If so, why? – If not, why not?
Relates to EQ2.1	How familiar are you with WFP's social protection work? Can you give us some examples of how you interact in this area? (prompt, school feeding and ensuring vulnerable people affected by crisis have food).
	Are you familiar with the school feeding programme? How has that been going? Specifically, how do you think the transition is working? Is it successful? Are there any challenges?
	How about the work providing food to those affected by crises?

Relates to EQ2.1	How familiar are you with WFP's integrated risk management work? Can you give us some examples of how you interact in this area? (prompt, working to ensure the most vulnerable are more resilient to shocks, and strengthening national and sub-national institutions for shock preparedness and response). How well do you think WFP do this? Can you provide examples?
	Are you familiar with the WFP common access to supply chain services? [UN only]. If so, can you tell us a bit about it? How well are services provided? Why, or why not?
Relates to EQ2.1	How familiar are you with WFP's food security and nutrition work, so in particularly, WFP's support to national and sub-national institutions for building capacity to reach 2030 food security and nutrition targets? Can you give us some examples of how you interact in this area? How well do you think WFP do this? Why, or why not?
Relates to	How well do people-centred cross-cutting issues feature in WFP's work? So specifically:
EQ2.2 and 2.3 and	Gender, protection, inclusion, and AAP – Are these issues all clear and visible? If so how?
3.2	How well do you think these issues have been captured /measured? Are results clear and visible?
	Who takes the responsibility to ensure inclusion, deliver and follow-up in each area?
	What about reaching the most vulnerable, and the leave no one behind agenda? Is it clear WFP works towards this? How?
	What about accountability to affected populations – do you think WFP does a good job of engaging with beneficiaries and listening to them, and actioning feedback? How – can you give examples? If not, why not?
	[WFP, UN and NGO only] What about PSEA? Is this something WFP takes seriously? How does WFP engage in inter-agency action on PSEA?
Relates to	How well do other cross-cutting issues feature in WFP's work? So specifically:
EQ2.2 and 2.3 and 2.4	Capacity strengthening, humanitarian principles, etc – Are these issues all clear and visible? If so how?
	How well do you think these issues have been captured /measured? Are results clear and visible?
	Who takes the responsibility to ensure inclusion, deliver and follow-up in each area?
Relates to EQ2.4	How well has WFP programming increased community and household resilience? What are the challenges around this in Cambodia? Is WFP considered a key player? Can you give examples?
	How well does WFP lead the HRF?
	How well does PRISM work?
Relates to EQ3.1 and 4.4	Do you think WFP has enough human resources (quantity and technical expertise)? Why, or why not?
Relates to EQ3.3 and EQ4.1	Do you think WFP has been successful at resource mobilization? And how efficiently do you think WFP has allocated financial resources? If so, why and how? If not, why not?

Relates to EQ3.4	Do you think WFP programme in Cambodia is cost-effective? Why, or why not? Do you think WFP considered alternative more cost-effective measures? If so, what and why? What were the challenges with that?
Relates to EQ4.2	Do you think WFP have good monitoring and reporting systems? What are the challenges? What could be improved?  How do these systems complement or link with the government systems?
Relates to EQ4.3	Do you think WFP have good and impactful and strategic partnerships? Why, or why not? Which are the most significant ones? Why?
Relates to EQ4.5	Is there anything else of interest with regard to WFP programming in Cambodia? Anything you think is important that I haven't asked you about? Any particular factors that explain WFP success or any hindering factors we should consider within the evaluation?

Table 9. NGOs and Civic society organisations staff - suggested key informant interview questions

For ET reference only	Suggested key informant interview questions
Relates to EQ1.1	Can you tell me a little bit about your knowledge of the WFP programme in Cambodia Do you think it is based on the realities of the situation in Cambodia, so the actual needs of Cambodian people, and particularly the most vulnerable? How? Why, or why not?
	Can you see a move from WFP from service delivery to capacity strengthening of the government? How do you see that? What are your thoughts? Is this done well / is it the right move, in your opinion?
Relates to EQ1.2 and	Do you think the WFP programme is well-aligned with government policies and priorities? If so, how? – Can you give examples? If not, why not?
EQ2.1	Was WFP involved with inputs or technical advice in the revision of policies? Do you have examples of this?
	Do you think that post-COVID-19 there has been an increased focus on social protection in Cambodia? How has this happened, can you give examples? And do you think WFP has adapted programming to link in with that? How?
Relates to EQ1.3	How well do you think the WFP programme aligns with the wider UN UNDAF / UNSDCF framing? Why, or why not? Can you give examples? What do you see as being the WFP comparative advantage within the UN system? Do you think WFP provide leadership within this position? If so, why? – If not, why not?
Relates to EQ2.1	How familiar are you with WFP's social protection work? Can you give us some examples of how you interact in this area? (prompt, school feeding and ensuring vulnerable people affected by crisis have food).
	Are you familiar with the school feeding programme? How has that been going? Specifically, how do you think the transition is working? Is it successful? Are there any challenges?
	How about the work providing food to those affected by crises?
Relates to EQ2.1	How familiar are you with WFP's integrated risk management work? Can you give us some examples of how you interact in this area? (prompt, working to ensure the most vulnerable

	are more resilient to shocks, and strengthening national and sub-national institutions for shock preparedness and response). How well do you think WFP do this? Can you provide examples?
	Are you familiar with the WFP common access to supply chain services? [UN only]. If so, can you tell us a bit about it? How well are services provided? Why, or why not?
EQ2.1	How familiar are you with WFP's food security and nutrition work, so in particularly, WFP's support to national and sub-national institutions for building capacity to reach 2030 food security and nutrition targets? Can you give us some examples of how you interact in this area? How well do you think WFP do this? Why, or why not?
Relates to I	How well do people-centred cross-cutting issues feature in WFP's work? So specifically:
EQ2.2 and 2.3 and	Gender, protection, inclusion, and AAP – Are these issues all clear and visible? If so how?
3.2 I	How well do you think these issues have been captured /measured? Are results clear and visible?
	Who takes the responsibility to ensure inclusion, deliver and follow-up in each area?
	What about reaching the most vulnerable, and the leave no one behind agenda? Is it clear WFP works towards this? How?
	What about accountability to affected populations – do you think WFP does a good job of engaging with beneficiaries and listening to them, and actioning feedback? How – can you give examples? If not, why not?
	[WFP, UN and NGO only] What about PSEA? Is this something WFP takes seriously? How does WFP engage in inter-agency action on PSEA?
	How well do other cross-cutting issues feature in WFP's work? So specifically:
	Capacity strengthening, humanitarian principles, etc – Are these issues all clear and visible? If so how?
	How well do you think these issues have been captured /measured? Are results clear and visible?
\	Who takes the responsibility to ensure inclusion, deliver and follow-up in each area?
EQ2.4 1	How well has WFP programming increased community and household resilience? What are the challenges around this in Cambodia? Is WFP considered a key player? Can you give examples?
	How well does WFP lead the HRF?
	How well does PRISM work?
	Do you think WFP has enough human resources (quantity and technical expertise)? Why, or why not?
	Do you think WFP has been successful at resource mobilization? And how efficiently do you think WFP has allocated financial resources? If so, why and how? If not, why not?
	Do you think WFP have good monitoring and reporting systems? What are the challenges? What could be improved?
	How do these systems complement or link with the government systems?

Relates to EQ4.3	Do you think WFP have good and impactful and strategic partnerships? Why, or why not? Which are the most significant ones? Why?
Relates to EQ4.5	Is there anything else of interest with regard to WFP programming in Cambodia? Anything you think is important that I haven't asked you about? Any particular factors that explain WFP success or any hindering factors we should consider within the evaluation?

 Table 10. Government staff - suggested key informant interview questions

For ET reference only	Suggested key informant interview questions
Relates to EQ1.1	Can you tell me a little bit about your knowledge of the WFP CSP / WFP programme in Cambodia: Do you think it is based on the realities of the situation in Cambodia, so the actual needs of Cambodian people, and particularly the most vulnerable? How? Why, or why not?
	Can you see a move from WFP from service delivery to capacity strengthening of the government? How do you see that? What are your thoughts? Is this done well / is it the right move, in your opinion?
Relates to EQ1.2 and	Do you think the WFP CSP / WFP programme is well-aligned with government policies and priorities? If so, how? – Can you give examples? If not, why not?
EQ2.1	Was WFP involved with inputs or technical advice in the revision of policies? Do you have examples of this?
	Do you think that post-COVID-19 there has been an increased focus on social protection in Cambodia? How has this happened, can you give examples? And do you think WFP has adapted programming to link in with that? How?
Relates to EQ1.3	How well do you think the WFP CSP / WFP programme aligns with the wider UN UNDAF / UNSDCF framing? Why, or why not? Can you give examples? What do you see as being the WFP comparative advantage within the UN system? Do you think WFP provide leadership within this position? If so, why? – If not, why not?
Relates to EQ2.1	How familiar are you with WFP's social protection work? Can you give us some examples of how you interact in this area? (prompt, school feeding and ensuring vulnerable people affected by crisis have food).
	Are you familiar with the school feeding programme? How has that been going? Specifically, how do you think the transition is working? Is it successful? Are there any challenges?
	How about the work providing food to those affected by crises?
Relates to EQ2.1	How familiar are you with WFP's integrated risk management work? Can you give us some examples of how you interact in this area? (prompt, working to ensure the most vulnerable are more resilient to shocks, and strengthening national and sub-national institutions for shock preparedness and response). How well do you think WFP do this? Can you provide examples?
	Are you familiar with the WFP common access to supply chain services? [UN only]. If so, can you tell us a bit about it? How well are services provided? Why, or why not?

Relates to EQ2.1	How familiar are you with WFP's food security and nutrition work, so in particularly, WFP's support to national and sub-national institutions for building capacity to reach 2030 food security and nutrition targets? Can you give us some examples of how you interact in this area? How well do you think WFP do this? Why, or why not?		
Relates to	How well do people-centred cross-cutting issues feature in WFP's work? So specifically:		
EQ2.2 and 2.3 and	Gender, protection, inclusion, and AAP – Are these issues all clear and visible? If so how?		
3.2	How well do you think these issues have been captured /measured? Are results clear and visible?		
	Who takes the responsibility to ensure inclusion, deliver and follow-up in each area?		
	What about reaching the most vulnerable, and the leave no one behind agenda? Is it clear WFP works towards this? How?		
	What about accountability to affected populations – do you think WFP does a good job of engaging with beneficiaries and listening to them, and actioning feedback? How – can you give examples? If not, why not?		
	[WFP, UN and NGO only] What about PSEA? Is this something WFP takes seriously? How does WFP engage in inter-agency action on PSEA?		
Relates to	How well do other cross-cutting issues feature in WFP's work? So specifically:		
EQ2.2 and 2.3 and 2.4	Capacity strengthening, humanitarian principles, etc – Are these issues all clear and visible? If so how?		
2.4	How well do you think these issues have been captured /measured? Are results clear and visible?		
	Who takes the responsibility to ensure inclusion, deliver and follow-up in each area?		
Relates to EQ2.4	How well has WFP programming increased community and household resilience? What are the challenges around this in Cambodia? Is WFP considered a key player? Can you give examples?		
	How well does WFP lead the HRF?		
	How well does PRISM work?		
Relates to EQ3.1 and 4.4	Do you think WFP has enough human resources (quantity and technical expertise)? Why, or why not?		
Relates to EQ3.3 and EQ4.1	Do you think WFP has been successful at resource mobilization? And how efficiently do you think WFP has allocated financial resources? If so, why and how? If not, why not?		
Relates to EQ3.4	Do you think WFP programme in Cambodia is cost-effective? Why, or why not? Do you thin WFP considered alternative more cost-effective measures? If so, what and why? What were the challenges with that?		
Relates to Do you think WFP have good monitoring and reporting systems? What are the EQ4.2 What could be improved?			
	How do these systems complement or link with the government systems?		
Relates to EQ4.3	Do you think WFP have good and impactful and strategic partnerships? Why, or why not?		

	Which are the most significant ones? Why?
Relates to EQ4.5	Is there anything else of interest with regard to WFP programming in Cambodia? Anything you think is important that I haven't asked you about? Any particular factors that explain WFP success or any hindering factors we should consider within the evaluation?

 Table 11. Donors - suggested key informant interview questions

For ET reference only	Suggested key informant interview questions	
Relates to EQ1.1	Can you tell me a little bit about your knowledge of the WFP CSP / WFP programme in Cambodia: Do you think it is based on the realities of the situation in Cambodia, so the actual needs of Cambodian people, and particularly the most vulnerable? How? Why, or why not?	
	Can you see a move from WFP from service delivery to capacity strengthening of the government? How do you see that? What are your thoughts? Is this done well / is it the right move, in your opinion?	
Relates to EQ1.2 and	Do you think the WFP CSP / WFP programme is well-aligned with government policies and priorities? If so, how? – Can you give examples? If not, why not?	
EQ2.1	Was WFP involved with inputs or technical advice in the revision of policies? Do you have examples of this?	
	Do you think that post-COVID-19 there has been an increased focus on social protection in Cambodia? How has this happened, can you give examples? And do you think WFP has adapted programming to link in with that? How?	
Relates to EQ1.3	How well do you think the WFP CSP / WFP programme aligns with the wider UN UNDAF / UNSDCF framing? Why, or why not? Can you give examples? What do you see as being the WFP comparative advantage within the UN system? Do you think WFP provide leadership within this position? If so, why? – If not, why not?	
Relates to EQ2.1	How familiar are you with WFP's social protection work? Can you give us some examples of how you interact in this area? (prompt, school feeding and ensuring vulnerable people affected by crisis have food).	
	Are you familiar with the school feeding programme? How has that been going? Specifically, how do you think the transition is working? Is it successful? Are there any challenges?	
	How about the work providing food to those affected by crises?	
Relates to EQ2.1	How familiar are you with WFP's integrated risk management work? Can you give us some examples of how you interact in this area? (prompt, working to ensure the most vulnerable are more resilient to shocks, and strengthening national and sub-national institutions for shock preparedness and response). How well do you think WFP do this? Can you provide examples?	
	Are you familiar with the WFP common access to supply chain services? [UN only]. If so, can you tell us a bit about it? How well are services provided? Why, or why not?	

Relates to EQ2.1	How familiar are you with WFP's food security and nutrition work, so in particularly, WFP's support to national and sub-national institutions for building capacity to reach 2030 food security and nutrition targets? Can you give us some examples of how you interact in this area? How well do you think WFP do this? Why, or why not?		
Relates to	How well do people-centred cross-cutting issues feature in WFP's work? So specifically:		
EQ2.2 and 2.3 and	Gender, protection, inclusion, and AAP – Are these issues all clear and visible? If so how?		
3.2	How well do you think these issues have been captured /measured? Are results clear and visible?		
	Who takes the responsibility to ensure inclusion, deliver and follow-up in each area?		
	What about reaching the most vulnerable, and the leave no one behind agenda? Is it clear WFP works towards this? How?		
	What about accountability to affected populations – do you think WFP does a good job of engaging with beneficiaries and listening to them, and actioning feedback? How – can you give examples? If not, why not?		
	[WFP, UN and NGO only] What about PSEA? Is this something WFP takes seriously? How does WFP engage in inter-agency action on PSEA?		
Relates to	How well do other cross-cutting issues feature in WFP's work? So specifically:		
EQ2.2 and 2.3 and 2.4	Capacity strengthening, humanitarian principles, etc – Are these issues all clear and visible? If so how?		
2.4	How well do you think these issues have been captured /measured? Are results clear and visible?		
	Who takes the responsibility to ensure inclusion, deliver and follow-up in each area?		
Relates to EQ2.4	How well has WFP programming increased community and household resilience? What are the challenges around this in Cambodia? Is WFP considered a key player? Can you give examples?		
	How well does WFP lead the HRF?		
	How well does PRISM work?		
Relates to EQ3.1 and 4.4	Do you think WFP has enough human resources (quantity and technical expertise)? Why, or why not?		
Relates to EQ3.3 and EQ4.1	Do you think WFP has been successful at resource mobilization? And how efficiently do you think WFP has allocated financial resources? If so, why and how? If not, why not?		
Relates to EQ3.4	Do you think WFP programme in Cambodia is cost-effective? Why, or why not? Do you the WFP considered alternative more cost-effective measures? If so, what and why? What we the challenges with that?		
Relates to EQ4.2	Do you think WFP have good monitoring and reporting systems? What are the challenges? What could be improved?		
Relates to EQ4.3	Do you think WFP have good and impactful and strategic partnerships? Why, or why not? Which are the most significant ones? Why?		
EQ4.3	Which are the most significant ones? Why?		

Relates	to
EQ4.5	

Is there anything else of interest with regard to WFP programming in Cambodia? Anything you think is important that I haven't asked you about? Any particular factors that explain WFP success or any hindering factors we should consider within the evaluation?

Source: Evaluation team.

#### SEX AND AGE DISAGGREGATED FOCUS GROUP DISCUSSIONS

#### Overview

- 46. Normally an FGD would be conducted with the below parameters:
  - between 8 and 15 people (COVID-19 permitting, see COVID-19 section below);
  - in a safe space;
  - with a gender-appropriate young evaluator (where necessary)<sup>4</sup>
  - the discussion should last for no longer than 1 hour.

#### Purpose of FGD methodology within the Cambodia CSPE

- 47. The general purpose of the FGD methodology within the Cambodia CSPE.
  - a) To understand how much WFP and partners are effective, and how much WFP and partners are genuinely being inclusive.
  - b) This links specifically to sub-EQs and lines of inquiry under EQ2 and EQ3.

#### COVID-19 and Do No Harm: Safety First

- a) No staff member, ET member, or community member will be forced into attending a focus group discussion if they do not feel comfortable doing so;
- b) All national and local COVID-19 guidelines and regulations must be followed.
- c) If the above conditions are met, FGDs should have no more than ten people attending and be in a safe, outdoor space, and last no more than one hour. Hand sanitiser and masks should be provided.

#### Gender, Protection, and Social Inclusion within FGDs

- 48. FGDs are strictly gender- and age-disaggregated focus group discussions.
- 49. Based on the differing levels of child protection experience that would be necessary to interact with younger children we agreed the minimum age for participation would be 15<sup>5</sup> and therefore there will be four separate groups to interview in different locations:
  - 1. Women over the age of 25
  - 2. Older adolescent girls and young women 15-25
  - 3. Men over the age of 25
  - 4. Older adolescent boys and young men 15-25.

#### **FGD Protocol**

- 50. **Introductions:** The team should introduce themselves (all facilitators within the group, including any translators) and a summary of what we would like to talk about, and how the data will be used. This includes:
  - This is a WFP evaluation of WFP support in Cambodia;

<sup>&</sup>lt;sup>4</sup> The ET will check with Cambodia CO with regard to cultural necessity for having a same-sex evaluator conduct the FGDs.

<sup>&</sup>lt;sup>5</sup> As per international child protection protocols, children over the age of 15 are deemed capable of understanding informed consent and therefore can be interviewed in youth groups: with the UN definition of youth being 15-24. See The Alliance for Child Protection in Humanitarian Action. 2019. *Minimum Standards for Child Protection in Humanitarian Action*. Humanitarian Standard Standards Partnership; United Nation. Department of Economic and Social Affairs Youth. *Frequently Asked Questions*.

- The FGD is voluntary and nobody will be forced to answer any question they are uncomfortable with (although we encourage everyone to tell us what they would like to tell);
- Everything is confidential participants are also urged to keep the responses of others confidential;
- We cannot promise any further services or programming based on responses today (not raising expectations). Participants should be invited to introduce themselves (ages and names).

#### **Question Areas:**

#### **INTRODUCTORY / OPENING QUESTION**

#### How are things going at the moment?

Suggested prompts – what are the issues affecting your community right now? Are there specific
concerns for girls / women? Do boys / men have the same concerns? How have things changed
over the last few years?

#### **SCHOOL FEEDING**

## Can you tell me a little about the school feeding programme? How has it been working? Links to 2.2.1, 2.2.2

- Suggested prompts how long have you been involved in this programme. What does it provide for you? What are the challenges, if any?
- For transitioned schools only: how has the programme continued under the Government of Cambodia? Is it still effective?

## How much have community members been involved in the design of the programme? Links to 2.3.1

• Suggested prompts – can you tell us how you are involved? Or how you are able to give feedback to WFP? What happens when you give feedback? Are women and men equally involved? Are adolescents equally involved? (girls and boys)? Do you think this programme reaches the most vulnerable? Why or why not?

## Do you think that you are able to participate fully in this [project / centre] – not just in terms of accessing services, or activities, but in terms of fully giving your views and inputting to how things are run?

• Suggested prompts – how do you participate in decision-making? Do you think young people have enough say over how things are run? Do you feel listened to? Do you feel respected? Do you think you are put at the centre of things? Do you think your inputs are considered and translated into action? How could it be better?

#### **INTEGRATED RISK MANAGEMENT / ANTICIPATORY SHOCK PROGRAMMING**

Can you tell me a little about what WFP do with regard to increasing resilience here and helping people cope with disasters? How has it been working? Links to 2.1.4, 2.4.1, 2.4.2, 2.4.3

• Suggested prompts – how long have you been involved in this programme. What does it provide for you? What are the challenges, if any? What systems are used to help for early warning? Are they effective? What could be done better?

## How much have community members been involved in the design of the programme? Links to 2.3.1

 Suggested prompts – can you tell us how you are involved? Or how you are able to give feedback to WFP? What happens when you give feedback? Are women and men equally involved? Are adolescents equally involved? (girls and boys)? Do you think this programme reaches the most vulnerable? Why or why not?

## **Annex 7. Agenda of the data collection mission**

Day	Activity	Subject	Location
22/08/2022	Security and COVID briefing.	Security	Phnom Penh
22/08/2022	Presentation of WFP CO Management	Management	Phnom Penh
22/08/2022	General briefing by WFP Team (programme and evaluation units with all ET members )+WFP CO	General	Phnom Penh
22/08/2022	KIIs with WFP CO Management: y programme staff	Management	Phnom Penh
22/08/2022	KIIs with programme staff- SO2	Integrated risk management pillar	Phnom Penh
22/08/2022	KIIs with RAM and M&E staff	M&E	Phnom Penh
22/08/2022	KIIs with Nutrition and programme staff	Nutrition	Phnom Penh
22/08/2022	KIIs with RAM, programme and SPA staff	VAM	Phnom Penh
22/08/2022	Klls with Logistics staff	Logistics	Phnom Penh
23/08/2022	KII with Finance staff	Finance	Phnom Penh
23/08/2022	KII with partnerships staff	Partnership, gender	Phnom Penh
23/08/2022	KII with programme staff	Social Protection	Phnom Penh
23/08/2022	KII with HR staff	HR	Phnom Penh
23/08/2022	KII with Plan International	NGO partner	Phnom Penh
23/08/2022	KIIs with USAID, Infectious Disease Team Lead	USAID	Phnom Penh
23/08/2022	KII with policy staff, FAO	FAO (HGSFP)	Phnom Penh
23/08/2022	KII with Climate Change Department of MoE	Environment	Phnom Penh
23/08/2022	KII with Agrihouse	SBN	Phnom Penh
23/08/2022	KII with Nutrition Specialists	UNICEF	Phnom Penh
24/08/2022	Klls with Secretary of State, and Minister Attached to the PM and NSA Fund, Director General, Ministry of Social Affairs, Veterans and Youth Rehabilitation (MoSVY)	MOSAVY	Phnom Penh
24/08/2022	KIIs with WFP Support Unit staff	Support Unit	Phnom Penh
24/08/2022	KIIs with School Feeding Programme Operations and Programme staff	School Feeding Programme Operations	Phnom Penh
24/08/2022	KII with MEF SFP	MEF - SFP implementation	Phnom Penh
24/08/2022	Kll with General director of General directorate Social Development, Ministry of Women's Affairs	Gender	Phnom Penh

24/08/2022	Kilo with National Committee		Dha ana Damh
24/08/2022	KIIs with National Committee for Sub-National Democratic		Phnom Penh
	Development Secretariat	NCDDS/climate change	
	(NCDDS)		
25/08/2022	KII with M&E staff	Theory of Change	Phnom Penh
25/08/2022	KIIs with SFP Task Force	MoEYS/PED/SFP	Phnom Penh
25/08/2022	KII with KOICA and Green Trade	Donor	Phnom Penh
26/08/2022	KIIs with HKI and FIDR	SUN/nutrition	Phnom Penh
26/08/2022	KIIs with National Sub-CMTE	MODULIDADA ANDRIA	Phnom Penh
	for Food Fortification	MOP/ Idpoor, and rice fortification	
	Micronutrient	Tortification	
26/08/2022	KII with PIN	HRF	Phnom Penh
26/08/2022		UNOPS	Phnom Penh
	KIIs with UNOPS	(uses WFP's warehouse	
0.5 (0.0 (0.0 0.0	101 111 112	services)	
26/08/2022	KIIs with NCD and Health	UN agency/WHO/Nutrition	Phnom Penh
26/08/2022	through the Life-Course (NHL)	Nutrition	Phnom Penh
26/08/2022	KII with RACHA		Phnom Penh
	KIIs with WEI	SFP Corporate Partners	
26/08/2022	KIIs with Council for	CARD/FSN	Phnom Penh
	Agricultural and Rural Development (CARD)	CARD/F3N	
26/08/2022	KIIs with Royal University of		Phnom Penh
20,00,2022	Phnom Pen		
	, Faculty of development		
	studies and coordinator of MSc	RUPP	
	in Climate Change,		
	Presentative of International		
26/08/2022	relation office.  KIIs with National Committee		Phnom Penh
26/08/2022	for Disaster Management	NCDM	Phhom Penn
	(NCDM)	INCENT	
07/09/2022	KII with MRU rice	MRU rice, SBN	Phnom Penh
07/09/2022	KII with MAFF	MAFF	Phnom Penh
07/09/2022	KIIs with National Institute of		Phnom Penh
	Statistic of Planning, Ministry of	MOP/Statistics	
	Planning (Mops)		
08/09/2022	KIIs with Agricultural Marketing		Phnom Penh
	Office, Ministry of Agriculture,	Marketing/MAFF	
08/09/2022	Fishery and Forestry (MAFF)  KII with DCA (DanChurchAid)	HRF	Phnom Penh
08/09/2022	KII with PCC.	MoEYS, SFP	Phnom Penh
08/09/2022	KII with World Bank	World Bank	Phnom Penh
08/09/2022			Phnom Penh
	KII with Save the Children	HRF	
08/09/2022	KIIs with CO Management	Integrated Risk Management Pillar	Phnom Penh
08/09/2022	KIIs with LWD	NGO partner/CBT programme	Phnom Penh
09/09/2022	KIIs with International		Phnom Penh
	cooperation, Ministry of	MEF - budget distribution	
	Economy and Finance (MEF)		

29/08/2022 KIIs with Provincial Governor and AO in siem Reap  29/08/2022 KIIs with PCDM Disaster Risk Management Siem Reap  29/08/2022 KIIs with Provincial SFP Committee (PoEYS)  29/08/2022 KIIs with PoAFF representatives Agriculture Siem Reading Siem	ap City ap City ap City district nmune /illage, nmune Online
29/08/2022 KIIs with Provincial Governor and AO in siem Reap 29/08/2022 KIIs with PCDM Disaster Risk Management Siem Reap 29/08/2022 KIIs with Provincial SFP Committee (PoEYS) 29/08/2022 KIIs with PoAFF representatives Agriculture Siem Reading Siem Rea	ap City ap City ap City ap City district annune /illage, annune Online
29/08/2022 KIIs with Provincial Governor and AO in siem Reap  29/08/2022 KIIs with PCDM Disaster Risk Management Siem Reap  29/08/2022 KIIs with Provincial SFP Committee (PoEYS)  29/08/2022 KIIs with PoAFF representatives  30/08/2022 KIIs with DCDM, and district office supporting SRELFOOD  30/08/2022 FGD with Commune councils (CC), commune committee for disaster management CCDM  30/08/2022 FGD with Plan staff at subnational level  31/08/2022 "Meal serving at 6:30 Meeting (Grand)parents (FGD1)  31/08/2022 FGD with School director, teachers, store keeper, cooks, LSFC, CC, village chief suppliers and Famers  31/08/2022 FGD with District, DoEYS, SFP, CC, DAFF representatives  01/09/2022 FGD with 1. school teachers, FGD with 1. school teachers, Kror B	ap City ap City ap City district nmune /illage, nmune Online
29/08/2022 KIIs with PCDM Disaster Risk Management Siem Recommittee (PoEYS)  29/08/2022 KIIs with Provincial SFP Committee (PoEYS)  29/08/2022 KIIs with POAFF representatives Agriculture Siem Recommittee (PoEYS)  30/08/2022 KIIs with DCDM, and district office supporting SRELFOOD  30/08/2022 FGD with Commune councils (CC), commune committee for disaster management CCDM  30/08/2022 FGD with Project committee, and beneficiaries  30/08/2022 KIIs with Plan staff at subnational level  31/08/2022 "Meal serving at 6:30 Meeting (Grand)parents (FGD1)  31/08/2022 FGD with School director, teachers, store keeper, cooks, LSFC, CC, village chief suppliers and Famers  31/08/2022 FGD with District, DoEYS, SFP, CC, DAFF representatives  601/09/2022 FGD with 1. school teachers, Kror B	ap City ap City district amune /illage, amune Online
29/08/2022 KIls with Provincial SFP Committee (PoEYS)  29/08/2022 KIls with PoAFF representatives  30/08/2022 KIls with DCDM, and district office supporting SRELFOOD  30/08/2022 FGD with Commune councils (CC), commune committee for disaster management CCDM  30/08/2022 FGD with Project committee, and beneficiaries  30/08/2022 KIls with Plan staff at sub- national level  31/08/2022 "Meal serving at 6:30 Meeting (Grand)parents (FGD1)  31/08/2022 FGD with School director, teachers, store keeper, cooks, LSFC , CC, village chief suppliers and Famers  31/08/2022 FGD with District, DoEYS, SFP, CC, DAFF representatives  01/09/2022 FGD with 1. school teachers, Kror B	ap City district nmune /illage, nmune Online
29/08/2022KIIs with PoAFF representativesAgricultureSiem Rec30/08/2022KIIs with DCDM, and district office supporting SRELFOODGeneralPuok office supporting SRELFOOD30/08/2022FGD with Commune councils (CC), commune committee for disaster management CCDMDisaster risk managementLvea commune Committee for disaster management CCDM30/08/2022FGD with Project committee, and beneficiariesGeneralChros Notes of Chros Note	district nmune /illage, nmune Online
30/08/2022 KIIs with DCDM, and district office supporting SRELFOOD  30/08/2022 FGD with Commune councils (CC), commune committee for disaster management CCDM  30/08/2022 FGD with Project committee, and beneficiaries  30/08/2022 KIIs with Plan staff at subnational level  31/08/2022 "Meal serving at 6:30 Meeting (Grand)parents (FGD1)  31/08/2022 FGD with School director, teachers, store keeper, cooks, LSFC, CC, village chief suppliers and Famers  31/08/2022 FGD with District, DoEYS, SFP, CC, DAFF representatives  01/09/2022 FGD with 1. school teachers, Kror B	district nmune /illage, nmune Online
30/08/2022 FGD with Commune councils (CC), commune committee for disaster management CCDM  30/08/2022 FGD with Project committee, and beneficiaries  30/08/2022 KIIs with Plan staff at subnational level  31/08/2022 "Meal serving at 6:30 Meeting (Grand)parents (FGD1)  31/08/2022 FGD with School director, teachers, store keeper, cooks, LSFC, CC, village chief suppliers and Famers  31/08/2022 FGD with District, DoEYS, SFP, CC, DAFF representatives  01/09/2022 FGD with 1. school teachers, Kror B	/illage, nmune Online chool,
30/08/2022 FGD with Project committee, and beneficiaries  School feeding  Thlok Primary School feeding (Grand)parents (FGD1)	Online chool,
national level  31/08/2022 "Meal serving at 6:30 Meeting (Grand)parents (FGD1)  31/08/2022 FGD with School director, teachers, store keeper, cooks, LSFC, CC, village chief suppliers and Famers  31/08/2022 FGD with District, DoEYS, SFP, CC, DAFF representatives  School reeding  HGSF  Thlok Primary so Banteay Srey di  HGSF  FGD with School director, teachers, HGSF  Banteay Srey di  Banteay Srey di  Kror B	chool,
Meeting (Grand)parents (FGD1)  31/08/2022 FGD with School director, teachers, store keeper, cooks, LSFC, CC, village chief suppliers and Famers  31/08/2022 FGD with District, DoEYS, SFP, CC, DAFF representatives  HGSF  Banteay Srey di  HGSF  HGSF  Banteay Srey di  HGSF  Banteay Srey di  Kror B	
teachers, store keeper, cooks, LSFC , CC, village chief suppliers and Famers  31/08/2022 FGD with District, DoEYS, SFP, CC, DAFF representatives  HGSF Banteay Srey of the suppliers and Famers  The suppliers and Famers  Banteay Srey of the suppliers and Famers  CC, DAFF representatives  Kror B	
31/08/2022 FGD with District, DoEYS, SFP, CC, DAFF representatives HGSF  01/09/2022 FGD with 1. school teachers, Kror B	
· ·	district
storekeeper, cooks, LSFC , CC, village, District governor, DoEYS, SFP CC, DAFF representatives	school,
KAMPONG THOM	
Day Activity Subject Loc	cation
02/09/2022 FGD with Provincial General Kampong Tho	m City
02/09/2022 FGD with PCDM/SRELFOOD PCDM Kampong Tho project committee	m City
02/09/2022 FGD with FSN working group Food, security and nutrition Kampong Tho	m City
02/09/2022 FGD with Provincial SFP Kampong Tho Committee (PoEYS and SF SFP representatives)	m City
02/09/2022 FGD with PoAFF School feeding Kampong Tho representatives	m City
03/09/2022 FGD with Grandparents, school, teachers, store keeper, cooks, LSFC , CC, village's representatives  Ang Kloim p School, Staung of School, School, Staung of School, School, School, Staung of School, Schoo	rimary
03/09/2022 FDGs with Famers and hybrid HGSF Staung of	-

	Suppliers, Grandparents		
0.5 (0.0 (0.0 0.0	representatives		
05/09/2022	FDG with District representatives	General	Staung district
05/09/2022	FDG with District DoEYS, SFP, CC, DAFF (District-A) representatives	SO1 and SO6	Staung district
05/09/2022	FDG with Project committee (involved village and commune representatives of Cash based transfer (CBT), beneficiaries	СВТ	Staung district
06/09/2022	FDG with District DCDM, and district office representatives supporting technical to SREFOOD (District-B)	DCDM, SREFOOD (SO2 and SO3)	Prasat Sambo district
06/09/2022	FDG with project committee and beneficiaries	SEC	Prasat Sambo district
06/09/2022	FDG with commune council and CCDM	SREFOOD and disaster/ climate integrated CDP and CIP	Prasat Sambo district
06/09/2022	FDG with project committee and beneficiaries	SREFOOD	Prasat Sambo district
	B	ATTAMBANG	
Day	Activity	Subject	Location
29/08/2022	FGD with Provincial representatives	General	Battambang
29/08/2022	FGD with PCDM and office supporting SREFOOD	PCDM, SREFOOD	Battambang
29/08/2022	FGD with District representatives	General	Mong Russey district
29/08/2022	FGD with District office representatives supporting SREFOOD and technical service (TSC)	SREFOOD, TSC	Mong Russey district
29/08/2022	FGD with DCDM	DCDM	Mong Russey district
30/08/2022	FGD with 1. Beneficiaries, 2. Project committee	SREFOOD	Mong Reussei district, Kor Koh commune
30/08/2022	FGD with Commune council (CC) and CCDM	SREFOOD, Disaster / climate integrated CDP and CIP	Mong Reussei district, Kor Koh commune
30/08/2022	FGD with beneficiaries and project committee	SREFOOD	Mong Reussei district, Chrey commune
30/08/2022	FGD with commune council (CC) and CCDM	SREFOOD, Disaster / climate integrated CDP and CIP	Mong Reussei district, Chrey commune
31/08/2022	FGDs with beneficiaries, project committee: involved village and commune representatives	СВТ	Mong Reussei district, Kakoh commune
31/08/2022	KII with Wing representative	СВТ	Mong Reussei district, Kakoh commune
		PURSAT	
Day	Activity	Subject	Location
01/09/2022	FGD with Provincial, PCDM and office representatives supporting SREFOOD, FSN working group	PCDM, SREFOOD, food security and nutrition	Pursat Town

01/09/2022	FGD with Provincial SFP Committee (PoEYS) and SF representatives	School feeding	Pursat Town
01/09/2022	FGD with PoAFF representatives	PoAFF	Pursat Town
02/09/2022	District representative	СВТ	Kandieng district
02/09/2022	FGD with District, DoEYS, SFP, CC, DAFF representatives in district	SOs 1,2, 3 & 6; full HGSF	Kandieng district
02/09/2022	FGD with District and DCDM representatives	Disaster/climate &SRELFOOD	Kandieng district
02/09/2022	FGD with Commune councils, CCDM	disaster/climate integrated CDP and CIP/SRELFOOD	Kdei Chvet village, Srae Sdok commune, Kandieng district
02/09/2022	FGD with project committee and beneficiaries	SEC	Kdei Chvet village, Srae Sdok commune, Kandieng district
03/09/2022	FGDs with Grandparents, school, teachers, store keeper cook, LSFC , CC, village, suppliers and farmers' representatives	Full HGSF	KOICA Boeung Chhouk school
05/09/2022	FGDs with Grand)parents, School, Teachers, store keeper, cooks , LSFC, CC, village, suppliers and farmers' representatives	Hybrid HGSF	Trapaing Makak school
05/09/2022	FGD with District, DoEYS, SFP, CC, DAFF representatives	Hybrid HGSF	Krako
06/09/2022	FGD with Beneficiaries, Project committee (involved village and commune representatives)	СВТ	Srae Sdok commune, Kandieng district
06/09/2022	KII with Wing representatives	СВТ	Srae Sdok commune, Kandieng district
06/09/2022	KII with District representatives	СВТ	Pursat
06/09/2022	FGD with project committee (involved village and commune representatives) and beneficiaries	СВТ	Roleab commune, Krong Pursat

# **Annex 8. Quantitative analysis (T-ICSP and CSP performance)**

Table 12. Output targets and values, with achievement rate calculated by the evaluation team (T-ICSP)

		ACR 2018									
Output indicators	Unit	Target value			Actual value			Achievement rate 2018			
		Female	Male	Total	Female	Male	Total	Female	Male	Total	
Strategic Outcome 01: Children in poor and least resilient areas have reliable access to adequate and appropriate food throughout the year											
Act 1 Provide services delivery, policy and implementation support, technical assistance and evidence-base to the Ministry of Education, Youth and Sports for acceleration of the implementation of the Government's Roadmap towards National School Feeding in 2021											
Number of fuel or energy-efficient stoves distributed in WFP-assisted schools	stove			23			32			139.1%	
Number of latrines rehabilitated or constructed	latrine			74			96			129.7%	
Number of pre-schools assisted by WFP	school			821			853			103.9%	
Number of primary schools assisted by WFP	school			1.607			1.609			100.1%	
Number of WFP-assisted schools that have school gardens for learning or complementary food input	school			800			777			97.1%	
Number of WFP-assisted schools that promote health, nutrition and hygiene education	school			609			639			104.9%	
Number of WFP-assisted schools with adequate hand washing stations	school			1,200			940			78.3%	

Output indicators	Unit	ACR 2018									
		Target value			Actual value			Achievement rate 2018			
		Female	Male	Total	Female	Male	Total	Female	Male	Total	
Number of WFP-assisted schools with adequate safe water for drinking	school			1,068			1,052			99%	
Number of WFP-assisted schools with adequate sanitary facilities	school			890			878			99%	
Number of WFP-assisted schools with improved fuel or energy- efficient stoves	school			628			530			84%	
Number of IEC materials distributed	non-food item			22,831			22,830			100%	
Quantity of agricultural inputs (seeds, fertilizer) distributed	non-food item			5			4.64			93%	
Quantity of equipment (computers, furniture) distributed	non-food item			8			8			100%	
Quantity of kitchen utensils distributed (plates, spoons, cooking pots etc.)	non-food item			1,425			0			0%	
Quantity of stationary distributed	non-food item			721,158			721,058			100%	

Strategic Outcome 02: Poor and vulnerable communes benefit from food systems that are more resilient and responsive to seasonal and long-term shocks and stresses, particularly during the high-risk season

Act 2 Provide technical and material support and food assistance to selected communes to build climate-sensitive assets and integrate climate change and disaster risk reduction into local government development planning

Output C: Food insecure people across Cambodia benefit from integration of climate change adaptation, food security and nutrition within national commune planning tools and guidelines to improve their livelihoods and food security

Number of people trained (Skills: Livelihood technologies) individual 1,271.00 1,815

Output D: Food insecure people in targeted areas benefit from commune and household assets and skills to improve their livelihoods and food security

Output indicators	Unit	ACR 2018										
		Target value			Actual value			Achievement rate 2018				
		Female	Male	Total	Female	Male	Total	Female	Male	Total		
Kilometres (km) of drinking water supply line constructed	Km			39.5			39.98			101%		
Kilometres (km) of feeder roads built	Km			12			11.75			98%		
Kilometres (km) of irrigation canals constructed	Km			13.9			13.8			100%		
Number of cereal banks established	Number			47			52			111%		
Number of chicken houses constructed	Number			5500			3920			71%		
Number of feed storage facilities constructed	Number			31			27			87%		
Number of fish ponds constructed	Number			327			324			99%		
Number of latrines constructed	Number			1,373			853			62%		
Number of school gardens established	Number			2,171			1,544			71%		
Number of tree seedlings produced/provided	Number			1,700			1,109			65%		
Number of wells or shallow wells built for domestic use	Number			234			184			79%		
Volume (m³) of compost produced/prepared	m3			4,470			3,420			77%		

Source: Evaluation team elaboration from ACR 2018.

Table 13. Output targets and values, with achievement rate calculated by the evaluation team (CSP)

				ACR 201	9		ACR 202	0		ACR 2021	
Output indicator	Activity tag	Unit	Planned	Actual	Achievement rate	Planned	Actual	Achievement rate	Planned	Actual	Achievement rate
	Strategic Outco	ome 01: Vulnerable	communities ir	n Cambodia h	ave access to nutri	tious, safe, div	erse, conven	ient, affordable and	d preferred food	ds by 2025	
Activity 1: Provid	de implementatior	n support and techr			ipport to evidence- cial safety nets, pai				national and su	ıbnational publ	ic and private
Beneficiaries receiving commodity vouchers transfers - Children (pre-primary)	School feeding (alternative take- home rations)	Female Male Total							0 0 0	3,233 2,823 6,056	
Beneficiaries receiving commodity vouchers transfers - Children (pre-primary)	School feeding (on-site)	Female Male Total							8,165 8,458 16,623	6,834 6,425 13,259	84% 76% 80%
Beneficiaries receiving commodity vouchers transfers	School feeding (alternative take- home rations)	Female Male Total							0 0 0	44,826 46,302 91,128	
Beneficiaries receiving commodity vouchers transfers	School feeding (on-site)	Female Male Total							88,270 91,140 179,410	46,069 48,633 94,702	52% 53% 53%
Beneficiaries receiving food transfers - Students (primary schools)	School feeding (take-home rations)	Female Male Total	21,320 20,680 42,000	20,909 20,276 41,185	98% 98% 98%						
Beneficiaries receiving food transfers (primary schools)	School feeding (on-site)	Female Male Total	104,846 108,304 213,150	114,927 118,712 233,639	110% 110% 110%	98,888 102,105 200,993	94,524 97,598 192,122	96% 96% 96%	112,374 116,028 228,402	96,701 101,876 198,577	86% 88% 87%
Beneficiaries receiving food transfers - Children (pre-primary)	School feeding (on-site)	Female Male Total	9,700 10,050 19,750	10,633 11,015 21,648	110% 110% 110%	9,222 9,553 18,775	13,670 14,159 27,829	148% 148% 148%	10,395 10,768 21,163	14,903 14,011 28,914	143% 130% 137%
Beneficiaries receiving food transfers – Activity supporters	School feeding (alternative take- home rations)	Female Male Total				0	1,349 337 1,686		0 0 0	6,765 1,530 8,295	
Beneficiaries receiving food transfers – Activity supporters	School feeding (on-site)	Female Male Total				1,306 327 1,633					
Beneficiaries receiving food transfers Children (pre-primary)	School feeding (alternative take- home rations)	Female Male Total				0	1,389 1,438 2,827		0 0 0	3,234 3,350 6,584	
Beneficiaries receiving food transfers - Students (primary schools)	School feeding (alternative take- home rations)	Female Male Total				0	38,785 40,046 78,831		0 0 0	45,050 46,534 91,584	

2 street				ACR 2019	)		ACR 2020	)		ACR 2021	
Output indicator	Activity tag	Unit	Planned	Actual	Achievement rate	Planned	Actual	Achievement rate	Planned	Actual	Achievement rate
Beneficiaries receiving cash-based transfers - - Children (pre- primary)	School feeding (on-site)	Female Male Total	2,370 2,455 4,825	2,309 2,392 4,701	97% 97% 97%	2,096 2,172 4,268	2,528 2,619 5,147	121% 121% 121%			
Beneficiaries receiving cash-based transfers - Students (primary schools)	School feeding (on-site)	Female Male Total	25,615 26,460 52,075	24,958 25,780 50,738	97% 97% 97%	22,666 23,403 46,069	17,892 18,474 36,366	79% 79% 79%			
Food transfers		mt	5,770	4,999	87%	4,641	4,286	92%	3,019	2,231	74%
Cash-based transfers		USD	1,146,247	774,075	68%	274,023	263,168	96%			
Commodity vouchers transfers		USD							2,147,286	577,421	27%
Number of kitchens or food storage rooms rehabilitated or constructed	School feeding (on-site)	kitchen/food storage room				14	15	107%	93	137	147%
Number of primary schools assisted by WFP	School feeding (take-home rations)	school	443	440	99%						
Number of primary schools assisted by WFP	School feeding (on-site)	school	1,104	1,097	99%	908	908	100%	908	908	100%
Number of schools supported through home-grown school feeding model	School feeding (on-site)	school	265	265	100%	183	183	100%	682	557	82%
Number of fuel or energy-efficient stoves distributed in WFP- assisted schools	School feeding (on-site)	stove	47	47	100%	67	54	81%	144	151	105%
Number of latrines rehabilitated or constructed	School feeding (on-site)	latrine	144	144	100%	445	445	100%	2,075	2,010	97%
Number of WFP- assisted schools that have school gardens for learning or complementary food input	School feeding (on-site)	school	944	944	100%	817	670	82%	800	464	58%
Number of pre- schools assisted by WFP	School feeding (on-site)	school	807	807	100%	708	708	100%	708	773	109%
Number of rations provided	School feeding (on-site)	ration	35,126,600	32,116,551	91%	17,348,301	8,329,450	48%	23,404,400	8,098,806	35%
Quantity of fortified food provided	School feeding (take-home rations)	mt	914	892	98%						
Quantity of fortified food provided	School feeding (on-site)	mt	2,370	2,081	88%	1,069	274	26%	2,028	1,086	54%

2				ACR 2019	9		ACR 202	0		ACR 2021	
Output indicator	Activity tag	Unit	Planned	Actual	Achievement rate	Planned	Actual	Achievement rate	Planned	Actual	Achievement rate
Number of government/national partner staff receiving technical assistance and training	Institutional capacity strengthening activities	individual	5,000	5,292	106%	720	623	87%	4,862	2,288	47%
Number of training sessions/workshop organized	Institutional capacity strengthening activities	training session	153	157	103%	34	22	65%	325	363	112%
Number of farmer individuals supported through local purchases	Smallholder agricultural market support activities	individual	130	133	102%	310	212	68%	295	217	74%
Quantity of fortified foods, complementary foods and specialized nutritious foods purchased from local suppliers	Smallholder agricultural market support activities	mt	12	12	100%	5	1.82	36%	3.89	1.07	28%
Feeding days as percentage of total school days	School feeding (on-site)	%	88	82	93%	88	30	34%	88	30	34%
Average number of school days per month on which multi-fortified or at least 4 food groups were provided (nutritionsensitive indicator)	School feeding (on-site)	days	20	19	95%	20	18.5	93%	20	18	90%
Number of children covered by home-grown school feeding (HGSF)	School feeding (on-site)	number	56,826	55,173	97%	50,337	41,513	82%	196,033	107,961	55%
	Strategi	c Outcome 02: Poor	and vulnerable	e communitie	es in Cambodia are	more resilient	to shocks an	d stresses in the fo	od system by 20	123	
Activity 02	:: Provide impleme	ntation support an	d technical ass	istance to na	tional and subnatio	onal public and	l private sect	or actors engaged	in food producti	on and transfor	rmation
Number of government/national partner staff receiving technical assistance and training	Climate adaptation and risk management activities	individual	109	0	0%	109	175	161%	400	183	46%
Number of training sessions/workshop organized	Climate adaptation and risk management activities	training session	5	0	0%	4	4	100%	16	6	38%

Quitarest.				ACR 2019	•		ACR 2020	0		ACR 2021	
Output indicator	Activity tag	Unit	Planned	Actual	Achievement rate	Planned	Actual	Achievement rate	Planned	Actual	Achievement rate
Number of partners supported	Climate adaptation and risk management activities	partner	2	2	100%	3	3	100%	2	2	100%
Number of infrastructure works implemented, by type	N.A.	unit							9	9	100%
Amount of investments in equipment made, by type	N.A.	USD							1,202,444	1,198,303	100%
		nal and subnational									
Number of government/national partner staff receiving technical assistance	Emergency preparedness activities	ical support and ba	ckstopping to 499	national stak	eholders engaged i	n shock prepa	711	response mechanis	sms and risk info	1,160	224%
and training											
Number of training sessions/workshop organized	Emergency preparedness activities	training session	9	0	0%	13	12	92%	20	29	145%
Number of tools or products developed	Emergency preparedness activities	unit	11	0	0%	5	5	100%	1	3	300%
Number of partners supported	Emergency preparedness activities	partner	4	5	125%	4	4	100%	1	1	100%
Number of national coordination mechanisms supported	Emergency preparedness activities	unit	2	2	100%	3	3	100%	1	4	400%

Strategic Outcome 04: National and subnational institutions in Cambodia have strengthened capacities to develop, coordinate and implement well-informed, effective, and equitable actions for achieving food security and nutrition by 2030

Activity 04: Develop and integrate digital information systems and provide technical assistance in their use to government officials and their counterparts

				A CD 2016			A C.D. 2020			A CD 2024	
Output	A -45-34-4	11-24		ACR 2019	,		ACR 2020	,		ACR 2021	
indicator	Activity tag	Unit	Planned	Actual	Achievement rate	Planned	Actual	Achievement rate	Planned	Actual	Achievement rate
Number of government/national partner staff receiving technical assistance and training	Institutional capacity strengthening activities	individual	3,737	2,614	71%	2,000	1,503	75%	50	158	316%
Number of training sessions/workshop organized	Institutional capacity strengthening activities	training session	7	5	71%	5	10	200%	16	7	44%
Activity 05: Provid	e technical, coord	ination and organiza	ational assista	nce to the Go	vernment and othe	er food security	y, nutrition a	nd social protectio	n actors at the r	national and sul	onational levels
Number of government/national partner staff receiving technical assistance and training	Institutional capacity strengthening activities	individual	95	96	101%	55	157	285%	97	220	226%
Number of training sessions/workshop organized	Institutional capacity strengthening activities	training session	2	1	50%	3	5	167%	4	13	325%
Number of technical assistance activities provided	Institutional capacity strengthening activities	unit	3	3	100%	4	4	100%	4	3	75%
Number of tools or products developed	Institutional capacity strengthening activities	unit	6	5	83%	3	5	167%	19	16	84%
Number of national coordination mechanisms supported	Institutional capacity strengthening activities	unit	5	5	100%	5	7	140%	3	3	100%
	Strategic O	outcome 05: Develop	ment and hum	nanitarian pa	rtners in Cambodia	have access t	o common su	pply chain services	throughout the	e year	
		Activity 06: Pro	ovide on-dema	nd supply cha	in services to othe	r United Natio	ns agencies a	nd humanitarian a	ctors		
Number of agencies and organizations using storage facilities	Service delivery general	agency/organization	1	1	100%	1	4	400.%	5	5	100%

Outroot				ACR 201	9		ACR 202	0		ACR 2021	
Output indicator	Activity tag	Unit	Planned	Actual	Achievement rate	Planned	Actual	Achievement rate	Planned	Actual	Achievement rate
Volume of cargo handled through storage services	Service delivery general	m³	28,072	26,961	96%	1,304	3,624	278%	2,000	13,469	673%
Percentage of cargo capacity offered against total capacity requested	Service delivery general	%	100	100	100%	100	100	100%	100	100	100%
Output Indicator	Sub-activtiy	Unit of Measure	Planned	Actual	Achievement rate	Planned	Actual	Achievement rate	Planned	Actual	Achievement rate
	Strategic Out	come 06: Vulnerabl	e people affect	ed by crisis in	n Cambodia have a	cess to nutriti	on-sensitive	food assistance du	ring and after tl	ne crisis	
	Activi	ty 07: Provide nutri	tion-sensitive f	ood-/cash-ba	sed assistance to c	risis-affected p	opulations to	o save lives and rec	over livelihoods	<b>.</b>	
A.1: Beneficiaries receiving cash-based transfers	General distribution	Female Male Total				26,213 25,387 51,600			95,517 92,508 188,025	92,555 83,263 175,818	97% 90% 94%
A.1: Beneficiaries receiving food transfers	General distribution	Female Male Total				6,502 6,298 12,800	6,477 6,273 12,750	100% 100% 100%			
A.2: Food transfers		MT				133	133	100%			
A.3: Cash-based transfers		USD				309,600	0	0%	4,512,600	4,141,110	92%

Source: Evaluation team elaboration from ACRs (2019, 2020 and 2021).

Table 14. Outcome baselines, targets and values, with target achievement calculated by the evaluation team (T-ICSP)

		Modalities	Beneficiary	5 "	End-CSP	AC	R 2018
Outcome indicator	me indicator Activities Modalities  utcome 01: Children in poor and least resilient areas have reliable access to a		group	Baseline	target	Target	Follow-up value
Strategic Outcome 01: Childro	en in poor and least res	SMP: 1 Provide services delivery, policy and implementation support, technical assistance and evidence-base to the Ministry of Education, Youth and Sports		ate food through	out the year		
		and implementation support, technical	male	85.00	>85.00	>85.00	93.78
Retention rate	cash, food assistance and evidence-base Ministry of Education, Youth for acceleration of the imple of the Government's Roadm		female	85.00	>85.00	>85.00	96.21
		of the Government's Roadmap towards National School Feeding in 2021	overall	overall 85.00 >85.00 >85.00		>85.00	94.96
Strategic Outcome 02: Poor a particularly during the high r		es benefit from food systems that are m	ore resilient and	responsive to seas	sonal and lon	g-term shocks	and stresses,
Consumption-based Coping		ACL: 2 Provide technical and material support and food assistance to selected	male	81.30	=100.00	=100.00	88.90
Strategy Index(CSI) (percentage of households	nption-based Coping attegy Index(CSI) Tood  support and food assistance to support and support and food assistance to support and food assistance to support and support an		female	80.00	=100.00	=100.00	87.50
with reduced CSI)		disaster risk reduction into local government development planning	overall	81.00	=100.00	=100.00	88.50
Food consumption score /		ACL: 2 Provide technical and material support and food assistance to selected	male	92.20	=80.00	=80.00	97.10
percentage of households with acceptable food	Food	communes to build climate-sensitive assets and integrate climate change and	female	89.30	=80.00	=80.00	95.00
consumption score		disaster risk reduction into local government development planning	overall	91.40	=80.00	=80.00	96.50
Food consumption score /		ACL: 2 Provide technical and material support and food assistance to selected	male	6.50	=1.30	=1.30	2.40
Food consumption score / percentage of households with borderline food consumption score	Food	communes to build climate-sensitive assets and integrate climate change and	female	10.70	=2.14	=2.14	5
		disaster risk reduction into local government development planning	overall	7.60	=1.52	=1.52	3.10

Outcome in diagram	Activities	Modalities	Beneficiary	Desalina	End-CSP	AC	R 2018
Outcome indicator	Activities	Modalities	group	Baseline	target	Target	Follow-up value
Food consumption score /		ACL: 2 Provide technical and material support and food assistance to selected	male	1.40	=0.28	=0.28	0.50
percentage of households with poor food consumption	Food	communes to build climate-sensitive assets and integrate climate change and	female	0	=0	=0	0
score		disaster risk reduction into local government development planning	overall	1	=0.20	= 0.20	0.40

Source: Evaluation team elaboration from ACR 2018.

Table 15. Outcome baselines, targets and values, with target achievement calculated by the evaluation team (CSP)

	5 6			5 1 650	2018	P	ACR 2019	,	ACR 2020	А	CR 2021
Outcome indicator	Beneficiary group	Activity tag	Baseline	End-CSP target	follow-up	2019 Target	2019 Follow-up value	2020 target	2020 Follow-up value	2021 target	2021 Follow-up Value
SO 01: Vulnerable communities in C				•	•						
Activity 1: Provide implementation supponets, particularly home-grown school fee		istance, including support to	o evidence-based pol	icy and programme	developmei	nt, to nation	ial and subnational	public and	private sector actor	's engaged II	n social safety
Number of national food security and nutrition policies, programmes and system components enhanced as a result of WFP capacity strengthening (new)	Overall		0	≥5		=3	3	=3	3	=4	3
Drop-out rate	Female Male Overall	School feeding (on-site)	3.79 6.22 5.04	≤2.50 ≤2.50 ≤2.50		≤4 ≤5 ≤5	3.81 4.72 4.27	≤4 ≤4 ≤4	0.15 0 0.08	≤3.5 ≤3.5 ≤3.5	1.25 2.16 1.65
Retention rate	Female Male Overall	School feeding (on-site)	96.21 93.78 94.96	≥97.50 ≥97.50 ≥97.50		≥96 ≥95 ≥95	96.19 95.28 95.73	≥96 ≥96 ≥96	99.85 100 99.92	≥96.5 ≥96.5 ≥96.5	98.75 97.84 98.35
Percentage of households with Acceptable Food Consumption Score	Female Male Overall	School feeding (on-site)	94.80 96.30 95.90	≥98 ≥98 ≥9		=94.80 =96.30 =95.90	94.80 96.30 95.90	≥96 ≥96 ≥96	94.7 96.3 95.9	≥97 ≥97 ≥97	94.1 95.6 95.2
Percentage of households with Borderline Food Consumption Score	Female Male Overall	School feeding (on-site)	5.20 3.30 3.80	≤2 ≤2 ≤2		=5.20 =3.30 =3.80	5.20 3.30 3.80	≤4 ≤4 ≤4	5.3 3.7 4.1	≤3 ≤3 ≤3	3.9 4.1 4
Percentage of households with Poor Food Consumption Score	Female Male Overal	School feeding (on-site)	0 0.40 0.30	=0 =0 =0		=0 =0.40 =0.30	0 0.40 0.30	≤0 ≤0 ≤0	0 0 0	≤0 ≤0 ≤0	2 0.3 0.8
Food Expenditure Share	Female Male Overall	School feeding (on-site)	55.74 54.75 55.02	≤5.10 ≤5.10 ≤51		=55.74 =54.75 =55.02	55.74 54.75 55.02	≤54 ≤54 ≤54	52.3 48.8 49.6	≤53 ≤53 ≤53	71.1 69.9 70.2
Percentage of households that consumed Hem iron-rich food daily (in the last 7 days)	Female Male Overall	School feeding (on-site)	68.10 78.30 75.50	≥75 ≥83 ≥83		=68.10 =78.30 =75.50	68.10 78.30 75.50	≥70 ≥79 ≥78	65.3 67.5 67	≥72 ≥80 ≥80	59.8 58.6 58.9
Percentage of households that consumed protein rich food daily (in the last 7 days)	Female Male Overall	School feeding (on-site)	90 90.60 90.50	≥95 ≥95 ≥95		=90 =90.60 =90.50	90 90.60 90.50	≥92 ≥92 ≥92	88.4 86.7 87.1	≥93 ≥93 ≥93	83.3 86.1 85.4
Percentage of households that consumed vit A rich food daily (in the last 7 days	Female Male Overall	School feeding (on-site)	66.50 67.10 67	≥74 ≥74 ≥74		=66.50 =67.10 =67	66.50 67.10 67	≥69 ≥69 ≥69	67.4 58.2 60.3	≥71 ≥71 ≥71	60.8 65.1 64
Percentage of households that never consumed Hem iron rich food (in the last 7 days)	Female Male Overall	School feeding (on-site)	1.20 0.70 0.90	=0 =0 =0		=1.20 =0.70 =0.90	1.20 0.70 0.90	≤0.5 ≤0.5 ≤0.5	0 0 0	≤0 ≤0 ≤0	1 0.7 0.8
Percentage of households that never consumed protein rich food (in the last 7 days)	Female Male Overall	School feeding (on-site)	0 0.10 0.10	=0 =0 =0		=0 =0.10 =0.10	0 0.10 0.10	≤0 ≤0 ≤0	0 0 0	≤0 ≤0 ≤0	0 0.3 0.3

Outcome indicator	Beneficiary group	Activity tag	Baseline	End-CSP target	2018	F	ACR 2019	,	ACR 2020	Δ	CR 2021
Outcome marketon	Belleficiary group	Activity tag	Daseillie	Lilu-Car target	follow-up	2019 Target	2019 Follow-up value	2020 target	2020 Follow-up value	2021 target	2021 Follow-up Value
Percentage of households that never consumed vit A rich food (in the last 7 days)	Female Male Overall	School feeding (on-site)	1.60 2.10 2	≤1 ≤1 ≤1		=1.60 =2.10 =2	1.60 2.10 2	≤1.5 ≤1.5 ≤1.5	0 0 0	≤1.3 ≤1.3 ≤1.3	1 0 0.3
Percentage of households that sometimes consumed Hem iron rich food (in the last 7 days)	Female Male Overall	School feeding (on-site)	30.70 21 23.60	≤25 ≤17 ≤17		=30.70 =21 =23.60	30.70 21 23.60	≤29.5 ≤20.5 ≤21.5	34.7 32.5 33	≤28 ≤20 ≤20	39.2 40.7 40.3
Percentage of households that sometimes consumed protein rich food (in the last 7 days)	Female Male Overall	School feeding (on-site)	10 9.30 9.40	≤5 ≤5 ≤5		=10 =9.30 =9.40	10 9.30 9.40	≤8 ≤8 ≤8	11.6 13.3 12.9	≤7 ≤7 ≤7	16.7 13.6 14.4
Percentage of households that sometimes consumed vit A rich food (in the last 7 days)	Female Male Overall	School feeding (on-site)	31.90 30.80 31	≤25 ≤25 ≤25		=31.90 =30.80 =31	31.90 30.80 31	≤29.5 ≤29.5 ≤29.5	32.6 41.8 39.7	≤27.7 ≤27.7 ≤27.7	38.2 34.9 35.8
Dietary diversity score	Female Male Overall	School feeding (on-site)	4.50 4.46 4.48	≥5.50 ≥5.50 ≥5.50		=4.50 =4.46 =4.48	4.50 4.46 4.48	≥4.7 ≥4.7 ≥4.7	3.8 3.8 3.8	≥5 ≥5 ≥5	4.4 4.3 4.3
Activity 02: Provide implementation supp  Number of national food security and nutrition policies, programmes and system components enhanced as a result of WFP capacity strengthening (new)	Overall	Institutional and sul	onational public and p	erivate sector actor	s engaged ir	=0	oction and transfor	mation ≥1	1	=2	1
capacity strengthening (new)  Strategic Outcome 03: National and	subnational inst	titutions have strengthe	ned capacities to r	nitigate risks an	d lead coor	rdinated s	hock preparedne	ess and res	sponse efforts by	2025	
Activity 03: Provide technical suppo	rt and backstopp	oing to national stakeho	lders engaged in s	hock preparedne	ss and res	ponse med	chanisms and ris	k informe	d coordination		
Number of national food security and nutrition policies, programmes and system components enhanced as a result of WFP capacity strengthening (new)	Overall		0	≥3		=0	0	= 3	3	=3	=3
Strategic Outcome 04: National and achieving food security and nutrition		titutions in Cambodia ha	ve strengthened o	apacities to dev	elop, coord	linate and	implement well	-informed	, effective and eq	juitable ac	tions for
Activity 05: Provide technical, coord	ination and orga	nizational assistance to	the Government a	and other food se	curity, nu	trition and	l social protectio	n actors a	t the national an	ıd subnati	onal levels
Number of national food security and nutrition policies, programmes and system components enhanced as a result of WFP capacity strengthening (new)	Overall	Institutional capacity strengthening activities	0	≥1		=0	0	=1	1	=2	3

Outcome indicator	Papaficiary group	Activity	Baseline	End-CSP target	2018	1	ACR 2019	,	ACR 2020	А	CR 2021
Outcome marcator	Beneficiary group	Activity tag	baseiirie	Enu-CSP target	follow-up	2019 Target	2019 Follow-up value	2020 target	2020 Follow-up value	2021 target	2021 Follow-up Value
Strategic Outcome 05: Development	and humanitari	an partners in Cambodi	a have access to co	ommon supply c	hain servic	es throug	nout the year				
Activity 06: Provide on-demand supp	oly chain service	s to other United Nation	s agencies and hu	manitarian acto	rs						
User satisfaction rate	Overall		100	=100		=100	100	=100	100	=100	100
SO 6: Vulnerable people affected by	crisis in Cambod	lia have access to nutriti	on-sensitive food	assistance durin	g and afte	r the crisis					
Activity 7: Provide nutrition-sensitiv	e food-/cash-bas	sed assistance to crisis-a	ffected population	ns to save lives a	nd recover	livelihood	ls				
Consumption-based Coping Strategy Index (Average)	Female Male Overall	General distribution	22.2 20.6 21.4	≤10 ≤10 ≤10				≤18 ≤18 ≤18	7.2 9 8.1		
Food Consumption Score – Nutrition: Percentage of households that consumed Hem iron rich food daily (in the last 7 days)	Female Male Overall	General distribution		≥81 ≥85 ≥85				≥71.1 ≥78.9 ≥75	71.1 78.9 75		
Food Consumption Score – Nutrition: Percentage of households that consumed vit A rich food daily (in the last 7 days)	Female Male Overall	General distribution		≥62 ≥62 ≥62				≥49.8 ≥53.8 ≥51.7	49.8 53.8 51.7		
Food Consumption Score – Nutrition: Percentage of households that consumed protein rich food daily (in the last 7 days)	Female Male Overall	General distribution		≥95 ≥95 ≥95				≥83.1 ≥91.5 ≥87.3	83.1 91.5 87.3		
Food Consumption Score – Nutrition: Percentage of households that never consumed Hem iron rich food (in the last 7 days)	Female Male Overall	General distribution		≤0 ≤0 ≤0				≤0.5 ≤0.5 ≤0.5	0.5 0.5 0.5		
Food Consumption Score – Nutrition: Percentage of households that never consumed protein rich food (in the last 7 days)	Female Male Overall	General distribution		≤0 ≤0 ≤0				≤0 ≤0 ≤0	0 0 0		
Food Consumption Score – Nutrition: Percentage of households that never consumed vit A rich food (in the last 7 days)	Female Male Overall	General distribution		≤1 ≤1 ≤1				≤8 ≤1.5 ≤4.8	8 1.5 4.8		
Food Consumption Score – Nutrition: Percentage of households that sometimes consumed Hem iron rich food (in the last 7 days)	Female Male Overall	General distribution		≤19 ≤15 ≤15				≤28.4 ≤20.6 ≤24.5	28.4 20.6 24.5		
Food Consumption Score – Nutrition: Percentage of households that sometimes consumed protein rich food (in the last 7 days)	Female Male Overall	General distribution		≤5 ≤5 ≤5				≤16.9 ≤8.5 ≤12.8	16.9 8.5 12.8		

0	Description	A set to the	Danaka	End CCD toward	2018	,	ACR 2019		ACR 2020	А	ACR 2021
Outcome indicator	Beneficiary group	Activity tag	Baseline	End-CSP target	follow-up	2019 Target	2019 Follow-up value	2020 target	2020 Follow-up value	2021 target	2021 Follow-up Value
Food Consumption Score – Nutrition: Percentage of households that sometimes consumed vit A rich food (in the last 7 days)	Female Male Overall	General distribution		≤37 ≤37 ≤37				≤42.3 ≤44.7 ≤43.5	42.3 44.7 43.5		
Food Consumption Score: Percentage of households with Acceptable Food Consumption Score	Female Male Overall	General distribution		≥97 ≥97 ≥97				≥91.5 ≥95.5 ≥93.5	91.5 95.5 93.5		
Food Consumption Score: Percentage of households with Borderline Food Consumption Score	Female Male Overall	General distribution		≤3 ≤3 ≤3				≤8 ≤4 ≤6	8 4 6		
Food Consumption Score: Percentage of households with Poor Food Consumption Score	Female Male Overall	General distribution		≤0 ≤0 ≤0				≤0.5 ≤0.5 ≤0.5	0.5 0.5 0.5		
Consumption-based Coping Strategy Index (Average)	Female Male Overall	General distribution	17.69 16.26 16.65	≤15 ≤15 ≤15						≤15 ≤15 ≤15	16.7 12.66 16.4
Dietary Diversity Score	Female Male Overall	General distribution	5.04 4.97 4.99	≥5.39 ≥5.32 ≥5.34						≥5.39 ≥5.32 ≥5.34	4.93 <b>5.47</b> 5.1
Economic capacity to meet essential needs (new)	Female Male Overall	General distribution	3.57 3.13 3.25	≥4.1 ≥3.8 ≥3.9						≥4.1 ≥3.8 ≥3.9	11.4 31.1 11.8
Food Consumption Score – Nutrition: Percentage of households that consumed Hem Iron rich food daily (in the last 7 days)	Female Male Overall	General distribution	73.2 77 75.9	≥80 ≥80 ≥80						≥80 ≥80 ≥80	86.4 90.4 89.8
Food Consumption Score – Nutrition: Percentage of households that consumed Vit A rich food daily (in the last 7 days)	Female Male Overall	General distribution	63.4 71.4 69.2	≥70 ≥75 ≥75						≥70 ≥75 ≥75	81.8 81.7 76.4
Food Consumption Score – Nutrition: Percentage of households that consumed Protein rich food daily (in the last 7 days)	Female Male Overall	General distribution	90.2 94.4 93.2	≥95 ≥95 ≥95						≥95 ≥95 ≥95	90.9 99.1 96.9
Food Consumption Score – Nutrition: Percentage of households that never consumed Hem Iron rich food (in the last 7 days)	Female Male Overall	General distribution	0 0.3 0.3	≤0 ≤0 ≤0						≤0 ≤0 ≤0	0 0 0
Food Consumption Score – Nutrition: Percentage of households that never consumed Protein rich food (in the last 7 days)	Female Male Overall	General distribution	0 0 0	≤0 ≤0 ≤0						≤0 ≤0 ≤0	0 0 0
Food Consumption Score - Nutrition: Percentage of households that never consumed Vit A rich food (in the last 7 days)	Female Male Overall	General distribution	0 0.7 0.5	≤0 ≤0 ≤0						≤0 ≤0 ≤0	0 0.5 0.8
Food Consumption Score – Nutrition: Percentage of households that sometimes consumed Hem Iron rich food (in the last 7 days)	Female Male Overall	General distribution	26.8 22.7 23.8	≤20 ≤20 ≤20						≤20 ≤20 ≤20	13.6 9.6 10.2

Outcome indicator	Danaficiam, graun	Activity	Baseline	End-CSP target	2018	,	ACR 2019	,	ACR 2020	A	CR 2021
Outcome multator	Beneficiary group	Activity tag	baseline	Enu-CSP target	follow-up	2019 Target	2019 Follow-up value	2020 target	2020 Follow-up value	2021 target	2021 Follow-up Value
Food Consumption Score – Nutrition: Percentage of households that sometimes consumed Protein rich food (in the last 7 days)	Female Male Overall	General distribution	9.8 5.6 6.8	≤5 ≤5 ≤5						≤5 ≤5 ≤5	9.1 0.9 3.1
Food Consumption Score – Nutrition: Percentage of households that sometimes consumed Vit A rich food (in the last 7 days)	Female Male Overall	General distribution	36.6 27.9 30.3	≤30 ≤25 ≤25						≤30 ≤25 ≤25	18.2 17.8 22.8
Food Consumption Score: Percentage of households with Acceptable Food Consumption Score	Female Male Overall	General distribution	97.3 96.2 96.5	≥97 ≥97 ≥97						≥97 ≥97 ≥97	95.5 100 98.4
Food Consumption Score: Percentage of households with Borderline Food Consumption Score	Female Male Overall	General distribution	2.7 3.8 3.5	≤3 ≤3 ≤3						≤3 ≤3 ≤3	4.5 0 1.6
Food Consumption Score: Percentage of households with Poor Food Consumption Score	Female Male Overall	General distribution	0 0 0	≤0 ≤0 ≤0						≤0 ≤0 ≤0	0 0 0
Consumption-based Coping Strategy Index (Average)	Female Male Overall	General distribution	14.19 16.57 15.75	≤13 ≤15 ≤14						≤13 ≤15 ≤14	
Dietary Diversity Score	Female Male Overall	General distribution	5.14 5.11 5.12	≥5.5 ≥5.47 ≥5.48						≥5.5 ≥5.47 ≥5.48	
Economic capacity to meet essential needs (new)	Female Male Overall	General distribution	14.9 9.5 11.4	≥17 ≥11.6 ≥13.6						≥17 ≥11.6 ≥13.6	
Food Consumption Score – Nutrition: Percentage of households that consumed Hem iron rich food daily (in the last 7 days)	Female Male Overall	General distribution	87.68 85.11 86	≥90 ≥90 ≥90						≥90 ≥90 ≥90	
Food Consumption Score – Nutrition: Percentage of households that consumed vit A rich food daily (in the last 7 days)	Female Male Overall	General distribution	71.38 79.01 76.38	≥78 ≥82 ≥82						≥78 ≥82 ≥82	
Food Consumption Score – Nutrition: Percentage of households that consumed protein rich food daily (in the last 7 days)	Female Male Overall	General distribution	96.74 96.56 96.62	≥98 ≥98 ≥98						≥98 ≥98 ≥98	
Food Consumption Score – Nutrition: Percentage of households that never consumed Hem iron rich food (in the last 7 days)	Female Male Overall	General distribution	0.36 0.38 0.38	≤0 ≤0 ≤0						≤0 ≤0 ≤0	
Food Consumption Score – Nutrition: Percentage of households that never consumed protein rich food (in the last 7 days)	Female Male Overall	General distribution	0.36 0 0.13	≤0 ≤0 ≤0						≤0 ≤0 ≤0	
Food Consumption Score – Nutrition: Percentage of households that never consumed vit A rich food (in the last 7 days)	Female Male Overall	General distribution	0.36 0.57 0.5	≤0 ≤0 ≤0						≤0 ≤0 ≤0	

Outcome indicator	Daniel		Baseline	5-d CCD +	2018	1	ACR 2019	ACR 2020		А	CR 2021
Outcome multator	Beneficiary group	Activity tag	baseline	End-CSP target	follow-up	2019 Target	2019 Follow-up value	2020 target	2020 Follow-up value	2021 target	2021 Follow-up Value
Food Consumption Score – Nutrition: Percentage of households that sometimes consumed Hem iron rich food (in the last 7 days)	Female Male Overall	General distribution	11.96 14.51 13.63	≤10 ≤10 ≤10						≤10 ≤10 ≤10	
Food Consumption Score – Nutrition: Percentage of households that sometimes consumed protein rich food (in the last 7 days)	Female Male Overall	General distribution	2.9 3.44 3.25	≤2 ≤2 ≤2						≤2 ≤2 ≤2	
Food Consumption Score – Nutrition: Percentage of households that sometimes consumed vit A rich food (in the last 7 days)	Female Male Overall	General distribution	28.26 20.42 23.13	≤22 ≤18 ≤18						≤22 ≤18 ≤18	
Food Consumption Score: Percentage of households with Acceptable Food Consumption Score	Female Male Overall	General distribution	99.3 99.1 99.1	≥99.6 ≥99.8 ≥99.6						≥99.6 ≥99.8 ≥99.6	
Food Consumption Score: Percentage of households with Borderline Food Consumption Score	Female Male Overall	General distribution	0.7 1 0.9	≤0.4 ≤0.2 ≤0.4						≤0.4 ≤0.2 ≤0.4	
Food Consumption Score: Percentage of households with Poor Food Consumption Score	Female Male Overall	General distribution	0 0 0	≤0 ≤0 ≤0						≤0 ≤0 ≤0	

Source: ACR 2019, 2020, 2021.

**Table 16. Cross-cutting indicators (T-CSP)** 

				Beneficiary		End-CSP	ACR	2018
Outcome indicator	Target/location	Activities	Modalities	group	Baseline	Target	Target	Follow-up value
Progress towards gene	der equality							
Improved gender equa	ality and women's empo	werment among WFI	P-assisted population					
			SMP: 1 Provide services delivery, policy and implementation	Male	-	-	-	-
	Education programme	Cash, food	support, technical assistance and evidence-base to the Ministry of Education, Youth and Sports for	Female	-	-	-	
Proportion of food assistance decision making entity – committees, boards,	coverage area	<i>cas.</i> ,, .cca	acceleration of the implementation of the Government's Roadmap towards National School Feeding in 2021	Overall	21.07	>15.00	>15.00	22.40
teams, etc. – members who are women			ACL: 2 Provide technical and material support and food	Male				
	PALS programme coverage area	Food	assistance to selected communes to build climate-sensitive assets and integrate climate change and	Female				
			disaster risk reduction into local government development planning	Overall	7	>10.00	>10.00	28.70
Proportion of households where			SMP: 1 Provide services delivery, policy and implementation	Male				
women, men, or both women and men make decisions on the	Education Programme	Cash, food	support, technical assistance and evidence-base to the Ministry of Education, Youth and Sports for	Female				
use of food/cash/vouchers, disaggregated by transfer modality /	coverage area	<i>cas.</i> ,,	acceleration of the implementation of the Government's Roadmap towards National School Feeding in 2021	Overall	26.50	=10.00	=10.00	20.00
Decisions jointly made by women and men	PALS Programme	Food	ACL: 2 Provide technical and material support and food	Male				
	coverage area	1000	assistance to selected communes to build climate-sensitive assets	Female				

	T	A Let datu L	Maria da Batara	Beneficiary	Danatha	End-CSP	ACR 2018	
Outcome indicator	Target/location	Activities	Modalities	group	Baseline	Target	Target	Follow-up value
			and integrate climate change and disaster risk reduction into local government development planning	Overall	3	=5	=5	15.60
Proportion of households where women, men, or both			SMP: 1 Provide services delivery, policy and implementation support, technical assistance and	Male				
women and men make decisions on the	Education programme	Cash, food	evidence-base to the Ministry of Education, Youth and Sports for	Female				
use of food/cash/vouchers, disaggregated by transfer modality /	coverage area		acceleration of the implementation of the Government's Roadmap towards National School Feeding in 2021	Overall	5.50	=5	=5	10.00
Decisions made by men			ACL: 2 Provide technical and material support and food	Male				
	PALS programme coverage area	Food	assistance to selected communes to build climate-sensitive assets and integrate climate change and	Female				
			disaster risk reduction into local government development planning	Overall	20.50	=5	=5	9.40
Proportion of households where			SMP: 1 Provide services delivery, policy and implementation	Male				
women, men, or both women and men make decisions on the	Education programme	Cash, food	support, technical assistance and evidence-base to the Ministry of Education, Youth and Sports for	Female				
use of food/cash/vouchers, disaggregated by transfer modality /	coverage area	5551,1555	acceleration of the implementation of the Government's Roadmap towards National School Feeding in 2021	Overall	68.00	=85.00	=85.00	70.00
Decisions made by women			ACL: 2 Provide technical and material support and food	Male				
	PALS programme coverage area	Food	assistance to selected communes to build climate-sensitive assets and integrate climate change and	Female				
			disaster risk reduction into local government development planning	Overall	76.50	=90.00	=90.00	75.00

				Beneficiary		End-CSP	ACR	2018
Outcome indicator	Target/location	Activities	Modalities	group	Baseline	Target	Target	Follow-up value
Affected populations a	are able to benefit from	WFP programmes i	n a manner that ensures and promote	es their safety,	dignity and inte	grity		
			SMP: 1 Provide services delivery, policy and implementation support, technical assistance and	Male	99.79	=100.00	=100.00	100.00
	Education programme	Cash, food	evidence-base to the Ministry of Education, Youth and Sports for	Female	99.90	=100.00	=100.00	100.00
Proportion of targeted people accessing assistance without	coverage area		acceleration of the implementation of the Government's Roadmap towards National School Feeding in 2021	Overall	99.94	=100.00	=100.00	100.00
protection challenges			ACL: 2 Provide technical and material support and food	Male	100.00	=100.00	=100.00	100.00
	PALS programme coverage area	Food	assistance to selected communes to build climate-sensitive assets and integrate climate change and	Female	100.00	=100.00	=100.00	100.00
			disaster risk reduction into local government development planning	Overall	100.00	=100.00	=100.00	100.00
Accountability to affect	cted populations							
Affected populations a	are able to hold WFP and	partners accounta	ble for meeting their hunger needs ir	a manner that	reflects their v	iews and pre	eferences	
			SMP: 1 Provide services delivery, policy and implementation	Male	87.50	=90.00	=90.00	90.70
Proportion of assisted	Education programme	Cash, food	support, technical assistance and evidence-base to the Ministry of Education, Youth and Sports for	Female	90.90	=90.00	=90.00	89.00
people informed about the programme (who is included, what people will receive,	coverage area		acceleration of the implementation of the Government's Roadmap towards National School Feeding in 2021	Overall	89.20	=90.00	=90.00	89.70
length of assistance)	PALS programme	Food	ACL: 2 Provide technical and material support and food	Male	91.00	=90.00	=90.00	96.50
	coverage area	1000	assistance to selected communes to build climate-sensitive assets	Female	93.00	=90.00	=90.00	98.20

Outcome indicator	Target/location	Activities	Modalities	Beneficiary	Baseline	End-CSP	ACR	2018
Juccome malcator	Targerrocation	Activities	Modalities	group	Daseille	Target	Target	Follow-up value
			and integrate climate change and disaster risk reduction into local government development planning	Overall	92.00	=90.00	=90.00	97.80

Source: Evaluation team elaboration from ACR 2018.

**Table 17. Cross-cutting indicators (CSP)** 

		Authoritan	Deseller	End-CSP	2018	ACR	2019	ACR	2020	ACR	2021
Outcome indicator	Beneficiary Group	Activity Tag	Baseline	Target	follow-up	2019 Target	2019 Follow- up value	2020 target	2020 Follow- up value	2021 target	2021 follow- up value
Affected populations are able to benefit for	rom WFP programmes in a	a manner that ensure	s and promotes t	heir safety, d	lignity and	integrity					
Activity 1: Provide implementation support engaged in social safety nets, particularly			o evidence-based	d policy and p	rogramme	developmen	t, to national	and subnatio	nal public and	d private sect	or actors
Proportion of targeted people receiving assistance without safety challenges (new)	Female Male Overall	School feeding (take- home rations)	100 100 100	=100 =100 =100		= 100 =100 =100	100 100 100	= 100 =100 =100	100 100 100	=100 =100 =100	99.96 100 99.97
Activity 07: Provide nutrition-sensitive foo	od-/cash-based assistance	to crisis-affected pop	ulations to save	lives and reco	over livelih	oods					
Proportion of targeted people having unhindered access to WFP programmes (new)	Female Male Overall	General distribution	100 100 100	=100 =100 =100				=100 =100 =100	100 100 100	=100 =100 =100	100 100 100
Proportion of targeted people receiving assistance without safety challenges (new)	Female Male Overall	General distribution	100 100 100	=100 =100 =100				=100 =100 =100	100 100 100	=100 =100 =100	100 100 100
Proportion of targeted people who report that WFP programmes are dignified (new)	Female Male Overall	General distribution	90 90 90	≥90 ≥90 ≥90				≥90 ≥90 ≥90	100 100 100	≥90 ≥90 ≥90	100 100 100
Improved gender equality and women's e	mpowerment among WFP	-assisted population									
Activity 1: Provide implementation support engaged in social safety nets, particularly			o evidence-based	d policy and p	rogramme	developmen	t, to national	and subnatio	nal public and	d private sect	or actors
Proportion of food assistance decision making entity – committees, boards, teams, etc. – members who are women	Overall	School feeding (on-site)	22.40	>30		>25	26.28	>27	31.88	>28	33
Proportion of households where women, men, or both women and men make decisions on the use of food/cash/vouchers, disaggregated by transfer modality - Decisions made by women	Overall	School feeding (take- home rations)	72.14	≤70		=70	68.99	≤70	66.90	≤70	71.01
Proportion of households where women, men, or both women and men make decisions on the use of food/cash/vouchers, disaggregated by transfer modality - Decisions made by men	Overall	School feeding (take- home rations)	11.44	≤10		=10	11.11	≤10	4.21	≤10	2.89
Proportion of households where women, men, or both women and men make decisions on the use of food/cash/vouchers, disaggregated by transfer modality - Decisions jointly made by women and men	Overall	School feeding (take- home rations)	16.42	≥20		=20	20.90	≥20	28.89	≥20	26.1

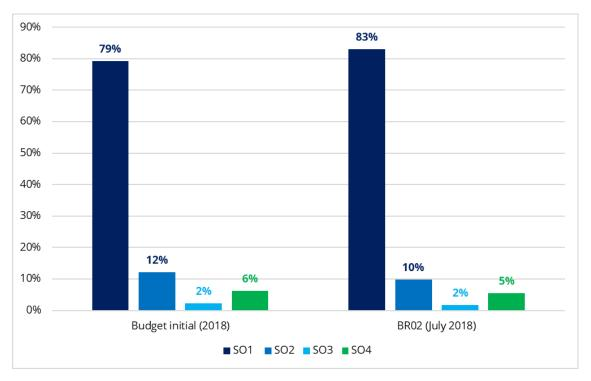
				End-CSP	2018	ACF	2019	ACR	2020	ACR	2021
Outcome indicator	Beneficiary Group	Activity Tag	Baseline	Target	follow-up	2019 Target	2019 Follow- up value	2020 target	2020 Follow- up value	2021 target	2021 follov up value
Activity 07: Provide nutrition-sensitive food	d-/cash-based assistance	e to crisis-affected pop	ulations to save	lives and reco	over livelih	oods					
Proportion of households where women, men, or both women and men make decisions on the use of food/cash/vouchers, disaggregated by transfer modality - Decisions jointly made by women and men	Overall		8.75	≥15						≥15	13.2
Proportion of households where women, men, or both women and men make decisions on the use of food/cash/vouchers, disaggregated by transfer modality - Decisions made by men	Overall		5.75	≤5						≤5	0.9
Proportion of households where women, men, or both women and men make decisions on the use of food/cash/vouchers, disaggregated by transfer modality - Decisions made by women	Overall		85.5	≤80						≤80	85.9
Affected populations are able to hold WFP	t and technical assistan	ce, including support to						and subnatio	nal public and	d private sect	or actors
Affected populations are able to hold WFP  Activity 1: Provide implementation support engaged in social safety nets, particularly heroportion of assisted people informed about the	t and technical assistan	ce, including support to						and subnatio	nal public and	d private sect	or actors
Affected populations are able to hold WFP  Activity 1: Provide implementation support engaged in social safety nets, particularly heroportion of assisted people informed about the programme (who is included, what people will	t and technical assistand home-grown school feed	ce, including support to	o evidence-base	d policy and p		developmer	it, to national				
Affected populations are able to hold WFP  Activity 1: Provide implementation support engaged in social safety nets, particularly h	t and technical assistand home-grown school feed Female Male	ce, including support to	85.40 84.80	=90 =90		=90 =90	86.24 85.06	=90 =90	98.41 95.75	=95 =95	97.5 96.5
Affected populations are able to hold WFP  Activity 1: Provide implementation support engaged in social safety nets, particularly heroportion of assisted people informed about the programme (who is included, what people will receive, length of assistance)  Proportion of project activities for which beneficiary feedback is documented, analysed and	t and technical assistance home-grown school feed Female Male Overall	School feeding (take- home rations)  General distribution	85.40 84.80 85.10	=90 =90 =90 =90	rogramme	=90 =90 =90 =100	86.24 85.06 85.75	=90 =90 =90	98.41 95.75 97.87	=95 =95 =95	97.5 96.5 97.3
Affected populations are able to hold WFP  Activity 1: Provide implementation support engaged in social safety nets, particularly he proportion of assisted people informed about the programme (who is included, what people will receive, length of assistance) Proportion of project activities for which beneficiary feedback is documented, analysed and integrated into programme improvements  Activity 07: Provide nutrition-sensitive food Proportion of assisted people informed about the programme (who is included, what people will	t and technical assistance home-grown school feed Female Male Overall	School feeding (take- home rations)  General distribution	85.40 84.80 85.10	=90 =90 =90 =90	rogramme	=90 =90 =90 =100	86.24 85.06 85.75	=90 =90 =90	98.41 95.75 97.87	=95 =95 =95	97.5 96.5 97.3
Affected populations are able to hold WFP  Activity 1: Provide implementation support engaged in social safety nets, particularly in the proportion of assisted people informed about the programme (who is included, what people will receive, length of assistance)  Proportion of project activities for which beneficiary feedback is documented, analysed and integrated into programme improvements	t and technical assistant home-grown school feed Female Male Overall Overall d-/cash-based assistance Female Male	School feeding (take-home rations)  General distribution  e to crisis-affected pop	85.40 84.80 85.10 100 <b>ulations to save</b>	=90 =90 =90 =100 lives and reco	rogramme	=90 =90 =90 =100	86.24 85.06 85.75	=90 =90 =90 =100	98.41 95.75 97.87 100	=95 =95 =95 =100	97.5 96.5 97.3 100
Affected populations are able to hold WFP Activity 1: Provide implementation support engaged in social safety nets, particularly heroportion of assisted people informed about the programme (who is included, what people will receive, length of assistance) Proportion of project activities for which peneficiary feedback is documented, analysed and integrated into programme improvements  Activity 07: Provide nutrition-sensitive food Proportion of assisted people informed about the programme (who is included, what people will receive, length of assistance) Proportion of project activities for which peneficiary feedback is documented, analysed and	t and technical assistant home-grown school feed Female Male Overall  Overall  d-/cash-based assistance Female Male Overall  Overall	School feeding (take-home rations)  General distribution  General distribution  General distribution  General distribution	85.40 84.80 85.10 100 <b>ulations to save</b> 86.24 85.06 85.75	=90 =90 =90 =100 lives and reco	rogramme over livelih	=90 =90 =90 =100	86.24 85.06 85.75	=90 =90 =90 =100 =100	98.41 95.75 97.87 100	=95 =95 =95 =100 ≥90 ≥90 ≥90	97.5 96.5 97.3 100 87.7 81.5 86.2

0.1	Day 6 day 6 day	A selection of Table	Deseller	End-CSP	2018	ACR	2019	ACR	2020	ACR	2021
Outcome indicator	Beneficiary Group	Activity Tag	Baseline	Target	follow-up	2019 Target	2019 Follow- up value	2020 target	2020 Follow- up value	2021 target	2021 follow- up value
Proportion of FLAs/MoUs/CCs for CSP activities screened for environmental and social risk	Overall	Climate adaptation and risk management activities	0	=100						≥50	50
Activity 07: Provide nutrition-sensitive for	od-/cash-based assistance	to crisis-affected pop	ulations to save	ives and reco	ver livelih	oods					
Proportion of FLAs/MoUs/CCs for CSP activities screened for environmental and social risk	Overall	Climate adaptation and risk management activities	0	=100						≥50	0

Source: ACR 2019, 2020, 2021.

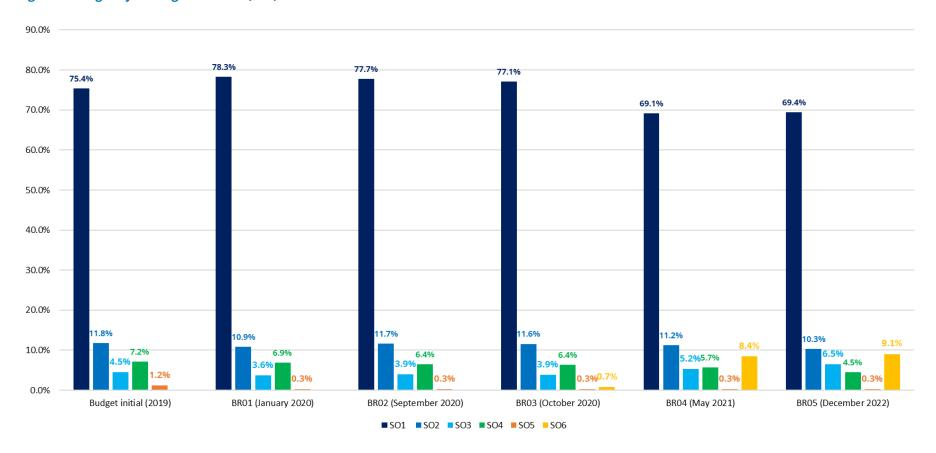
### **Budget and funding data**

Figure 1. Budget by strategic outcome (T-ICSP)



Source: Cambodia T-CSP (2018) Original Budget and Budget Revisions.

Figure 2. Budget by strategic outcome (CSP)



Source: Cambodia CSP (2019) and budget revisions.

### **Beneficiary data**

Table 18. Summary of planned and actual beneficiaries by age group (CSP 2019-2023)

					CSP (2019-2023)					
Age	2019				2020		2021			
7.95	Planned	Actual	Actual vs planned ((%)	Planned	Actual	%	Planned	Actual	Actual vs planned (%)	
Beneficiaries										
Children (0-23 months)	2.457	2.409	98%	3.201	634	20%	9.345	2.879	31%	
Children (24-59 months)	25.241	26.966	107%	27.525	30.311	110%	35.396	47.284	134%	
Children (5-11 years)	239.503	258.386	108%	214.878	173.131	81%	223.475	302.003	135%	
Children (12-17 years)	4.294	4.211	98%	46.127	33.917	74%	58.020	23.350	40%	
Adults (18-59 years)	19.522	19.143	98%	39.275	9.138	23%	109.900	103.370	94%	
Adults (60+ years)	3.281	3.217	98%	5.132	1.016	20%	14.986	20.066	134%	
Total beneficiaries	294.300	314.332	107%	336.136	248.147	74%	451.122	498.952	111%	

Source: CM-R001b\_-\_Annual\_Country\_Beneficiaries\_(CSP)\_v1.4\_16.05.2022.

# **Annex 9. Key informants' overview**

#### Table 19. Key informants' overview

Organization	Female	Male	Total
Bilateral Institution		1	1
World Bank		1	1
Commune level Government	1	33	34
Commune Committee for Disaster Management, Mong Reussel District, Chrey Commune		7	7
Commune Council, CCDM Srae Sdok Commune		4	4
Kakoh Commune, Mong Reussel District		1	1
Ko Koh Commune, Mong Reussel District	1	6	7
Mong Reussel District, SREFOOD project		7	7
Project Committee (CBT), Kakoh Commune, Mong Reussel District		8	8
District Government	5	30	35
District government	1	5	6
DAFF		1	1
DCDM		2	2
District Committee of Disaster Risk Management, Mong Reussel		3	3
District government		1	1
District Government Office Mong Russey		1	1

7

MoSVY		1	1
National Committee for Sub-National Democratic Development (NCDDS)		1	1
National Institute of Statistics; Ministry of Planning.	1	2	3
National Social Protection Council		3	3
NGO		1	1
Plan International		1	1
NGO/implementing partner	5	17	22
AMRU Rice		1	1
DanChurch Aid	1		1
Foundation for international development and relief (FIDR)	1		1
Green Trade		2	2
Helen Keller international (HKI)		1	1
LWD	1	1	2
People in Need		1	1
Plan International		4	4
RACHA (Reproductive and Child Health Alliance)	1		1
RUPP	1	4	5
World Education International		2	2
WVI		1	1
Other UN agency	4	3	7

FAO		1	1
RCO		1	1
Resident Coordinator's Office (RCO)		1	1
UNICEF	2		2
UNOPS	1		1
WHO	1		1
Private Sector	1	1	2
Agri House	1	1	2
Provincial Government	5	22	27
Provincial Government of Siem Reap	1	1	2
Provincial Government of Siem Reap	1	3	4
PAFF , Siem Reap		1	1
PAFF, Siem Reap		1	1
PDAFF		3	3
PDCM		3	3
PDoEYS		2	2
Provincial Committee for Disaster Management (PCDM)		2	2
Provincial Government of Battambang	1	2	3
Provincial Government of Siem Reap and PCDM		1	1
Provincial Governor's Office		2	2
			1

Provincial Secretariat of Food Security and Nutrition	2	1	3
School		4	4
Boeuang Chhouk School		4	4
Supplier	1	1	2
Commune-level government	1		1
Boeuang Chhouk School		1	1
UN	9	12	21
WFP	6	8	14
WFP	2	3	5
WFP Area Office in Siem Reap	1	1	2
WFP	5	3	8
WFP	4	3	7
WFP	1		1
Grand Total	40	145	185

## Table 20. List of focus group discussions by location and gender

Row Labels	Sum of Total	Male	Female
Bakou village	14		
Banteay Srey District	17		
Banteay Srey District, Thlok Primary School	9		
Boueng Chhouk school	27		
Chikraeng District	7		

Chikraeng District, Kror Bei Real primary school	7		
Commune Council Krako District	11		
Commune council, Srae Sdok Commune, Kandieng District	8		
Dauntry village	13		
Kdel Chvet village, Srae Sdok Commune, Kadieng District	10		
Ko Koh Commune, Chak Thom village	16		
Ko Koh village	8		
Levea Commune, Kampong Thom	13		
Roleab committee	5		
Roleab Commune	10		
Siem Reap Province, Lovea Commune, Chros village	18		
Srae Sdok Commune, Safe Evacuation Centre (SEC) Kdel Chvet village	3		
Srae Sdok Communue, Kandieng District	13		
Staung District	5		
Stuang District, Angkloam Primary School	29		
Trapaing Makak Primary School	14		
Grand Total	257	113	144

# **Annex 10. Detailed stakeholder analysis**

Stakeholders	Interest in the evaluation	Involvement in evaluation and likely use	Who			
INTERNAL STAKEHO	NTERNAL STAKEHOLDERS (WFP)					
WFP Cambodia country office	Primary stakeholder and responsible for country-level planning and implementation of the current CSP.	Input: CO staff will be involved in planning, briefing, and feedback sessions. As key informants they were interviewed during the main mission, and they had an opportunity to review and comment on the draft evaluation report .  Post CSPE: input to the management response to the CSPE.  Use: To help determine potential changes to be introduced during the remainder of the current CSP and to help guide the planning and programmatic focus for the follow-on CSP which is soon to be developed.  Accountability to donors and other stakeholders.	Country Director  Deputy Country Director  Head of Programmes Programme Policy Officer / SO Manager Logistics Officer PPO Activity Lead School Feeding Programme Policy Officer CBT PPO - Nutrition PPO - Activity Manager 2 PPO - Head of VAM Finance Officer (Head, Support Services) Partnerships Officer HR Officer Head of Field Officer M&E Unit staff			
Regional bureau in Bangkok (RBB)	WFP senior management and the regional bureau in Bangkok have an interest in learning from the evaluation results because of the strategic and technical learning from Cambodia, particularly in areas such as school feeding transition and anticipatory action, that can contribute to WFP corporate and regional	Input: Relevant RBB staff were contacted for interview by telephone during the field mission to explore their engagement (in terms of level of support) and other comments regarding the Cambodia CSP.  Use: The RBB is likely to use the findings and recommendations to contribute to WFP corporate and	Regional Director Head of Programmes Regional advisers and officers Finance Officers Protection and Gender Officers / Focal Points			

	plans and strategies and can apply learning to other country offices in the region.	regional plans and strategies, and can share and apply learning to other country offices in the region.	
WFP divisions, Headquarters	WFP technical units such as programme policy, school feeding, nutrition, gender, CBT, vulnerability analysis, performance monitoring and reporting, gender, capacity strengthening, resilience, disaster risk reduction, safety nets and social protection, partnerships, logistics and governance have an interest in lessons relevant to their mandates. Use recommendation for the design or update WFP strategies and policies.	Input: Telephone and/or email contact was made with the following HQ units during the data collection phase: programme policy, school feeding, nutrition, gender, CBT, vulnerability analysis, performance monitoring and reporting, capacity strengthening, resilience, disaster risk reduction, safety nets and social protection, partnerships, logistics and governance.  Use: Any recommendations made should help these units in the future design or update of WFP strategies and policies.	Technical Assistance and Country Capacity Strengthening Services, Country Capacity Strengthening Unit Government Partnership unit, PGG Supply Chain Department, Field Support Unit Social Protection Unit, PRS Business Management, TECB CBT/Voucher Officer, PDP School Feeding Unit Climate Change and Anticipatory Action Unit Protection / Gender Officers
WFP former staff	No specific interest in the evaluation.	Input: Contacted by telephone/email during the data collection phase to provide more insights into the design and initial stages of the CSP, and to help triangulate opinions and other details.	Previous Outcome Manager Previous CD
WFP Executive Board (EB)	Accountability role, but also an interest in potential wider lessons from the evolving contexts in Cambodia - again, particularly with regard to transition of school feeding programmes and climate change, shockresistant protection, and anticipatory action, and about WFP roles, strategy and performance.	Involvement: Presentation of the evaluation results in November 2023 to inform Board members about the performance and results of WFP activities in Cambodia.  Use: To contribute to a wider, high-level overview of the global CSP strategy and performance.	

Beneficiary groups: specifically, Tier 1 beneficiaries under SO 1 and SO 6	community FGD methodology. While all benefic in the evaluation, there is limited scope to enga anticipated that through the recommendations	tion through a community engagement strategy using ciaries – Tier 1, and Tier 3, are considered key stakeholders ge them directly as users of the evaluation. However, it is made and potential changes to WFP programming based ulations will ultimately benefit from the evaluation.	
Donors	WFP activities are supported by several donors that have an interest in knowing	Direct interviews were held with representatives of these agencies in Phnom Penh, or by telephone/email later if	EU (large funds for social protection, not WFP donor)
	whether their funds have been spent efficiently and if WFP work is effective in	not available.  Representatives were invited to the debrief/feedback	GiZ
	alleviating the food insecurity of the most vulnerable and effectively supporting the	sessions, and had the chance to comment on the draft report.	ECHO
	Government of Cambodia. WFP particularly collaborates with FAO but also with UNDP, UNICEF, and WHO (see Annex 10)	In all cases, donors will want to see their funding has been	Government of Japan
		efficiently and appropriately used on programmes that 'make a difference', and align with their and the Government's strategies for poverty reduction.	KOICA
			USAID Bureau for Humanitarian Affairs
			USDA
			World Bank
			FAO, UNDP, UNICEF, UNCDF, IAEA, WHO
ministries and interest in knowing whether WFP activities in the country are aligned with their priorities, and meet the expected results, as stipulated in the CSP. The Government is responsible for evaluation team of		ies in inception phase to inform the evaluation design. ties, Representatives from other relevant ministries and	CARD
	the country are aligned with their priorities, and meet the expected results, as stipulated		Ministry of Agriculture, Forestry and Fisheries
	evaluation team during the data collection phase. Interviews covered all levels of capacity strengthening	Ministry of Education, Youth and Sport	

	engagement in coordination for the	along with others were involved in interviews by the	DCA (co-chairs HRF)	
NGO/s	A range of NGOs collaborate with WFP through assisting with technical support, or	Some of the NGO partners were consulted during the inception phase to inform the evaluation design. They,	Plan International	
			School Feeding Task Force led by Primary Education Department	
			School Feeding Committee	
			Rice Federation of Cambodia	
			Provincial WG for coordination FSN	
				National Social Protection Council (NSPC)
			NCDM	
			NCDDS	
		technical advice and support could make a difference.	Ministry of Women's Affairs	
		various government departments identify areas where positive changes have been, and can be, made with WFP support, and potentially highlight other areas where	Ministry of Social Affairs, Veterans and Youth Rehabilitation	
		The findings and recommendations should help the	Ministry of Planning (IDPoor)	
		involved in feedback sessions and the CO kept the Government informed of the evaluation progress and results.	Ministry of the Interior	
	country framework, and for oversight of WFP collaboration with ministries.		Ministry of Health	
	development activities to which WFP contributes through the United Nations	from policy, through organizational, to technical levels. Representatives from ministries and agencies were also	Ministry of Economics and Finance	

	implementation of targeted CSP activities. These actors have an interest in the	evaluation team during the data collection phase. They also had a role in feedback sessions organized by the CO.	нкі
	evaluation in determining the effectiveness of WFP collaborations and activities and their		HRF members
	appropriateness to the national context.  These NGOs will be able to use the findings and recommendations of the evaluation as part of their ongoing strategies re programming, relationships with	Latter-day Saint Charities	
		WFP, and alignment with national policies.	People in Need
			RACHA (Reproductive and Child Health Alliance)
			Save the Children
			SUN civil alliance / NGO members
			UNN members
			World Vision (SF IP)
			Asian Disaster Preparedness Centre (ADPC)
Other United	UN agencies and other partners in Cambodia	The evaluation team sought KIIs with the UN and other	FAO
Nations agencies	have a stake in this evaluation in terms of partnerships, performance and future	partner agencies involved in emergency response, food security, nutrition, school feeding and national capacity	OCHA
	strategic orientation, as well as issues pertaining to UN coordination. UN Humanitarian/Resident Coordinator and agencies have an interest in ensuring that  development. The CO kept UN partners, other international organizations informed of the evaluation's progress.	international organizations informed of the evaluation's	RCO
		UNDP	

	WFP activities are effective and aligned with their programmes; the current UNDAF and the future UNSDCF.	The Humanitarian/Resident Coordinator and agencies can use the report to ensure that WFP activities are effective and aligned with the current UNDAF and the future UNSDCF.	UNICEF UNOPS UNV WHO IOM OHCHR UNFPA
Private sector partners	WFP Cambodia has a range of private partnerships within the CSP. These partners have a stake in this evaluation in terms of future partnerships, assessing the results of current partnerships, and future strategic orientation and coordination with WFP.	Involvement in interviews, feedback sessions, report dissemination.  The report should help these partners and WFP determine the benefits and challenges of such partnerships, and identify potential future strategic orientation and coordination with WFP.	IFAD

# **Annex 11. Mapping of findings, conclusions and recommendations**

Recommendation	Conclusions	Findings
Recommendation 1. Refine the strategic focus of the next structure. Its sile	Conclusion 1. The design of this CSP provided a conducive framework with regard to content, but less so with regard to structure. Its siloed nature has hampered cross fertilization across all strategic outcomes.	<ul> <li>Finding 1. The evaluation finds that CSP design utilized the evidence available at the time to address the needs of the most vulnerable people of Cambodia.</li> <li>Finding 2. The school feeding programme in Cambodia was</li> </ul>
		based on identified needs and targets the needs of children in vulnerable areas.
		<ul> <li>Finding 3. WFP in Cambodia was able to rapidly resume direct assistance to vulnerable populations in response to the emergencies related to the 2020 floods and the COVID-19 pandemic, despite the fact that such assistance had not been provided for in the design of the CSP.</li> </ul>
		<ul> <li>Finding 4. The CSP design corresponds well to the vulnerability of Cambodia to climate change and includes activities designed to address the needs of those most vulnerable to climate-related shocks.</li> </ul>
		<ul> <li>Finding 5. There is limited demand for the supply chain services provided by WFP in a context where more United Nations agencies and development partners are moving away from direct implementation in favour of technical assistance. The temporary increase in demand for warehousing during the COVID-19 pandemic is not expected to continue.</li> </ul>
		<ul> <li>Finding 6. WFP support implemented under SO4, including technical assistance to the Government and coordination through Scaling Up Nutrition (SUN) and United Nations Nutrition (UNN), are relevant to the needs in Cambodia. However, the evaluation found that its relevance is greatest as a modality of working across strategic outcomes rather than as a specific</li> </ul>

October 2023 | OEV/2022/020

activity, which is particularly evident for the work conducted by the vulnerability analysis and mapping (VAM) unit.

#### EQ 2.1

- Finding 11: The implementation of the school feeding programme was successful. Although the COVID-19 pandemic prevented achievement of the targets for household food security, evidence suggests that the WFP school feeding programme contributed to higher retention rates and lower dropout rates in the assisted schools. The planned transition to a full government-run homegrown school feeding programme is considered a good practice example for United Nations support to governments. WFP technical support provided at the central level has been instrumental in creating the conditions for an effective national programme; nevertheless, certain constraints remain, such as capacity gaps at the school, commune, district and provincial levels.
- Finding 12 The WFP cash-based transfer intervention complemented the government response to the October 2020 floods and was aligned with the ongoing government COVID-19 response. Implementation of cash-based transfers was uneven, with delays created by use of transfer mechanisms. Nonetheless, outcome targets were broadly achieved, reflecting a combination of cash-based transfer and effective food transfers in 2020 as well as efforts undertaken in 2021 to resolve cash challenges. These challenges provided WFP with lessons learned regarding cash-based transfer delivery mechanisms that will contribute to implementing future shock-responsive social protection plans.
- Finding 13. Under SO2, the CSP was found to be moderately
  effective as progress towards output targets was uneven. The
  collaboration with NCDDS on the integration of climate change and
  food security and nutrition in commune-level planning successfully
  contributed to enhancing the resilience of communes to extreme
  weather such as floods.
- Finding 14. Under SO3, the CSP performed well with the initial planned activities within the CSP design (for example, capacity strengthening) and with the shift towards positioning WFP as the main government partner in building a shock-responsive social protection framework. This contributed to the evolving discussion in

Cambodia on social protection and climate and disaster risk reduction.

- Finding 15. Under SO5, the provision of supply chain services for human development partners was undertaken without the underpinning of a comprehensive analysis of the need by other agencies for warehousing and logistics support.
- Finding 16. SO4 does not adequately reflect the different activities and contributions that WFP makes in this area, which have been much broader than anticipated in the CSP design. Through SO4, WFP provides technical assistance to the Government and to all food security and nutrition actors in Cambodia, contributing to scaling up nutrition through both the second NSFSN and the SUN Network.

#### EQ 2.2

 Finding 17. A full assessment of country capacity strengthening (CCS) in Cambodia has been hampered by not placing the corporate indicators within a clear, coherent framework available in 2018 when the CSP was designed: further, there remains a question among different stakeholder groups as to whether Cambodia was or is ready for a significant shift to upstream support across all areas.

#### EQ 2.4

• Finding 26. When synergies were explicitly identified and leveraged, the CSP provided a good foundation for linkages between humanitarian, development and peace spheres but the CSP lacked an explicit strategy for this nexus.

#### EQ 3.1

• Finding 27. WFP was able to rapidly adapt the school feeding programme to the changing context and continued to implement it in a timely manner but experienced some delays in planned handover to the government-owned HGSF programme for reasons that were outside WFP control.

	<ul> <li>Finding 28. WFP responded rapidly to unforeseen circumstances in 2020, but experienced technical challenges causing delays in the provision of cash-based transfer assistance.</li> <li>Finding 29. COVID-19 restrictions led to delays in the construction of evacuation centres and the delivery of training associated with them, as well as other capacity strengthening and policy support activities.</li> </ul>
	EQ 4.4
	<ul> <li>Finding 36. The country office staffing structure and level of human resources capacity at the time of the CSP design was not sufficient for the delivery of the CSP. A new structure, with additional resources, has been put in place from mid-2022 onwards to support the effective implementation of the CSP.</li> </ul>
Conclusion 2. Performance of the individual components	EQ 1.1
the CSP has been mostly effective.	<ul> <li>Finding 1. The evaluation finds that CSP design utilized the evidence available at the time to address the needs of the most vulnerable people of Cambodia.</li> </ul>
	<ul> <li>Finding 2. The school feeding programme in Cambodia was based on identified needs and targets the needs of children in vulnerable areas.</li> </ul>
	<ul> <li>Finding 3. WFP in Cambodia was able to rapidly resume direct assistance to vulnerable populations in response to the emergencies related to the 2020 floods and the COVID-19 pandemic, despite the fact that such assistance had not been provided for in the design of the CSP.</li> </ul>
	<ul> <li>Finding 4. The CSP design corresponds well to the vulnerability of Cambodia to climate change and includes activities designed to address the needs of those most vulnerable to climate-related shocks.</li> </ul>
	Finding 5. There is limited demand for the supply chain services provided by WFP in a context where more United Nations agencies and development partners are moving away from direct implementation in favour of technical assistance. The temporary

- increase in demand for warehousing during the COVID-19 pandemic is not expected to continue.
- Finding 6. WFP support implemented under SO4, including technical
  assistance to the Government and coordination through Scaling Up
  Nutrition (SUN) and United Nations Nutrition (UNN), are relevant to
  the needs in Cambodia. However, the evaluation found that its
  relevance is greatest as a modality of working across strategic
  outcomes rather than as a specific activity, which is particularly
  evident for the work conducted by the vulnerability analysis and
  mapping (VAM) unit.

#### EQ 2.1

- Finding 11: The implementation of the school feeding programme was successful. Although the COVID-19 pandemic prevented achievement of the targets for household food security, evidence suggests that the WFP school feeding programme contributed to higher retention rates and lower dropout rates in the assisted schools. The planned transition to a full government-run homegrown school feeding programme is considered a good practice example for United Nations support to governments. WFP technical support provided at the central level has been instrumental in creating the conditions for an effective national programme; nevertheless, certain constraints remain, such as capacity gaps at the school, commune, district and provincial levels.
- Finding 12 The WFP cash-based transfer intervention complemented the government response to the October 2020 floods and was aligned with the ongoing government COVID-19 response. Implementation of cash-based transfers was uneven, with delays created by use of transfer mechanisms. Nonetheless, outcome targets were broadly achieved, reflecting a combination of cash-based transfer and effective food transfers in 2020 as well as efforts undertaken in 2021 to resolve cash challenges. These challenges provided WFP with lessons learned regarding cash-based transfer delivery mechanisms that will contribute to implementing future shock-responsive social protection plans.
- Finding 13. Under SO2, the CSP was found to be moderately effective as progress towards output targets was uneven. The collaboration with NCDDS on the integration of climate change and

- food security and nutrition in commune-level planning successfully contributed to enhancing the resilience of communes to extreme weather such as floods.
- Finding 14. Under SO3, the CSP performed well with the initial planned activities within the CSP design (for example, capacity strengthening) and with the shift towards positioning WFP as the main government partner in building a shock-responsive social protection framework. This contributed to the evolving discussion in Cambodia on social protection and climate and disaster risk reduction.
- Finding 15. Under SO5, the provision of supply chain services for human development partners was undertaken without the underpinning of a comprehensive analysis of the need by other agencies for warehousing and logistics support.
- Finding 16. SO4 does not adequately reflect the different activities and contributions that WFP makes in this area, which have been much broader than anticipated in the CSP design. Through SO4, WFP provides technical assistance to the Government and to all food security and nutrition actors in Cambodia, contributing to scaling up nutrition through both the second NSFSN and the SUN Network.

#### EQ 2.2

 Finding 17. A full assessment of country capacity strengthening (CCS) in Cambodia has been hampered by not placing the corporate indicators within a clear, coherent framework available in 2018 when the CSP was designed: further, there remains a question among different stakeholder groups as to whether Cambodia was or is ready for a significant shift to upstream support across all areas.

#### EQ 2.4

 Finding 26. When synergies were explicitly identified and leveraged, the CSP provided a good foundation for linkages between humanitarian, development and peace spheres but the CSP lacked an explicit strategy for this nexus.

#### EQ 3.1

- Finding 27. WFP was able to rapidly adapt the school feeding programme to the changing context and continued to implement it in a timely manner but experienced some delays in planned handover to the government-owned HGSF programme for reasons that were outside WFP control.
  - Finding 28. WFP responded rapidly to unforeseen circumstances in 2020, but experienced technical challenges causing delays in the provision of cash-based transfer assistance.
- Finding 29. COVID-19 restrictions led to delays in the construction of evacuation centres and the delivery of training associated with them, as well as other capacity strengthening and policy support activities.

#### EQ 3.2

• Finding 30. The CSP mainly targeted children in vulnerable areas and those affected by COVID-19. The IDPoor system for selection of beneficiaries under SO1 and SO6, however, raises questions on whether the most vulnerable are being targeted. The recent development from 2020 onwards of an on-demand IDPoor platform by the Government, enabled a more effective targeting of the most vulnerable under SO6.

#### EQ 4.2

 Finding 34. While most of the indicators have been tracked and were aligned with corporate minimum requirements, monitoring and reporting mainly focused on school feeding and lacked a meaningful measurement framework for capacity strengthening, hampering the utility of monitoring and evaluation for informing management decisions across all strategic outcomes.

Recommendation 2. Build evidence-based systems and structures for country strategic plan implementation

Conclusion 1. The design of this CSP provided a conducive framework with regard to content, but less so with regard to structure. Its siloed nature has hampered cross fertilization across all strategic outcomes.

#### EQ 1.1

- Finding 1. The evaluation finds that CSP design utilized the evidence available at the time to address the needs of the most vulnerable people of Cambodia.
- Finding 2. The school feeding programme in Cambodia was based on identified needs and targets the needs of children in vulnerable areas.
- Finding 3. WFP in Cambodia was able to rapidly resume direct assistance to vulnerable populations in response to the emergencies related to the 2020 floods and the COVID-19 pandemic, despite the fact that such assistance had not been provided for in the design of the CSP.
- Finding 4. The CSP design corresponds well to the vulnerability of Cambodia to climate change and includes activities designed to address the needs of those most vulnerable to climate-related shocks.
- Finding 5. There is limited demand for the supply chain services provided by WFP in a context where more United Nations agencies and development partners are moving away from direct implementation in favour of technical assistance. The temporary increase in demand for warehousing during the COVID-19 pandemic is not expected to continue.
- Finding 6. WFP support implemented under SO4, including technical
  assistance to the Government and coordination through Scaling Up
  Nutrition (SUN) and United Nations Nutrition (UNN), are relevant to
  the needs in Cambodia. However, the evaluation found that its
  relevance is greatest as a modality of working across strategic
  outcomes rather than as a specific activity, which is particularly
  evident for the work conducted by the vulnerability analysis and
  mapping (VAM) unit.

#### EQ 2.1

 Finding 11: The implementation of the school feeding programme was successful. Although the COVID-19 pandemic prevented achievement of the targets for household food security, evidence suggests that the WFP school feeding programme contributed to

higher retention rates and lower dropout rates in the assisted schools. The planned transition to a full government-run homegrown school feeding programme is considered a good practice example for United Nations support to governments. WFP technical support provided at the central level has been instrumental in creating the conditions for an effective national programme; nevertheless, certain constraints remain, such as capacity gaps at the school, commune, district and provincial levels.

- Finding 12 The WFP cash-based transfer intervention complemented the government response to the October 2020 floods and was aligned with the ongoing government COVID-19 response. Implementation of cash-based transfers was uneven, with delays created by use of transfer mechanisms. Nonetheless, outcome targets were broadly achieved, reflecting a combination of cash-based transfer and effective food transfers in 2020 as well as efforts undertaken in 2021 to resolve cash challenges. These challenges provided WFP with lessons learned regarding cash-based transfer delivery mechanisms that will contribute to implementing future shock-responsive social protection plans.
- Finding 14. Under SO3, the CSP performed well with the initial planned activities within the CSP design (for example, capacity strengthening) and with the shift towards positioning WFP as the main government partner in building a shock-responsive social protection framework. This contributed to the evolving discussion in Cambodia on social protection and climate and disaster risk reduction.
- Finding 15. Under SO5, the provision of supply chain services for human development partners was undertaken without the underpinning of a comprehensive analysis of the need by other agencies for warehousing and logistics support.
- Finding 16. SO4 does not adequately reflect the different activities and contributions that WFP makes in this area, which have been much broader than anticipated in the CSP design. Through SO4, WFP provides technical assistance to the Government and to all food security and nutrition actors in Cambodia, contributing to scaling up nutrition through both the second NSFSN and the SUN Network.

#### EQ 2.2

 Finding 17. A full assessment of country capacity strengthening (CCS) in Cambodia has been hampered by not placing the corporate indicators within a clear, coherent framework available in 2018 when the CSP was designed: further, there remains a question among different stakeholder groups as to whether Cambodia was or is ready for a significant shift to upstream support across all areas.

#### EQ 2.4

 Finding 26. When synergies were explicitly identified and leveraged, the CSP provided a good foundation for linkages between humanitarian, development and peace spheres but the CSP lacked an explicit strategy for this nexus.

#### EQ 3.1

- Finding 27. WFP was able to rapidly adapt the school feeding programme to the changing context and continued to implement it in a timely manner but experienced some delays in planned handover to the government-owned HGSF programme for reasons that were outside WFP control.
- Finding 28. WFP responded rapidly to unforeseen circumstances in 2020, but experienced technical challenges causing delays in the provision of cash-based transfer assistance.
- Finding 29. COVID-19 restrictions led to delays in the construction of evacuation centres and the delivery of training associated with them, as well as other capacity strengthening and policy support activities.

#### EQ 4.4

 Finding 36. The country office staffing structure and level of human resources capacity at the time of the CSP design was not sufficient for the delivery of the CSP. A new structure, with additional resources, has been put in place from mid-2022 onwards to support the effective implementation of the CSP. 51. Conclusion 2. Performance of the individual components of the CSP has been mostly effective.

#### EQ 1.1

- Finding 1. The evaluation finds that CSP design utilized the evidence available at the time to address the needs of the most vulnerable people of Cambodia.
- Finding 2. The school feeding programme in Cambodia was based on identified needs and targets the needs of children in vulnerable areas.
- Finding 3. WFP in Cambodia was able to rapidly resume direct assistance to vulnerable populations in response to the emergencies related to the 2020 floods and the COVID-19 pandemic, despite the fact that such assistance had not been provided for in the design of the CSP.
- Finding 4. The CSP design corresponds well to the vulnerability of Cambodia to climate change and includes activities designed to address the needs of those most vulnerable to climate-related shocks.
- Finding 5. There is limited demand for the supply chain services provided by WFP in a context where more United Nations agencies and development partners are moving away from direct implementation in favour of technical assistance. The temporary increase in demand for warehousing during the COVID-19 pandemic is not expected to continue.
- Finding 6. WFP support implemented under SO4, including technical
  assistance to the Government and coordination through Scaling Up
  Nutrition (SUN) and United Nations Nutrition (UNN), are relevant to
  the needs in Cambodia. However, the evaluation found that its
  relevance is greatest as a modality of working across strategic
  outcomes rather than as a specific activity, which is particularly
  evident for the work conducted by the vulnerability analysis and
  mapping (VAM) unit.

#### EQ 2.1

 Finding 11: The implementation of the school feeding programme was successful. Although the COVID-19 pandemic prevented achievement of the targets for household food security, evidence suggests that the WFP school feeding programme contributed to

higher retention rates and lower dropout rates in the assisted schools. The planned transition to a full government-run homegrown school feeding programme is considered a good practice example for United Nations support to governments. WFP technical support provided at the central level has been instrumental in creating the conditions for an effective national programme; nevertheless, certain constraints remain, such as capacity gaps at the school, commune, district and provincial levels.

- Finding 12 The WFP cash-based transfer intervention complemented the government response to the October 2020 floods and was aligned with the ongoing government COVID-19 response. Implementation of cash-based transfers was uneven, with delays created by use of transfer mechanisms. Nonetheless, outcome targets were broadly achieved, reflecting a combination of cash-based transfer and effective food transfers in 2020 as well as efforts undertaken in 2021 to resolve cash challenges. These challenges provided WFP with lessons learned regarding cash-based transfer delivery mechanisms that will contribute to implementing future shock-responsive social protection plans.
- Finding 13. Under SO2, the CSP was found to be moderately
  effective as progress towards output targets was uneven. The
  collaboration with NCDDS on the integration of climate change and
  food security and nutrition in commune-level planning successfully
  contributed to enhancing the resilience of communes to extreme
  weather such as floods.
- Finding 14. Under SO3, the CSP performed well with the initial planned activities within the CSP design (for example, capacity strengthening) and with the shift towards positioning WFP as the main government partner in building a shock-responsive social protection framework. This contributed to the evolving discussion in Cambodia on social protection and climate and disaster risk reduction.
- Finding 15. Under SO5, the provision of supply chain services for human development partners was undertaken without the underpinning of a comprehensive analysis of the need by other agencies for warehousing and logistics support.

 Finding 16. SO4 does not adequately reflect the different activities and contributions that WFP makes in this area, which have been much broader than anticipated in the CSP design. Through SO4, WFP provides technical assistance to the Government and to all food security and nutrition actors in Cambodia, contributing to scaling up nutrition through both the second NSFSN and the SUN Network.

#### EQ 2.2

 Finding 17. A full assessment of country capacity strengthening (CCS) in Cambodia has been hampered by not placing the corporate indicators within a clear, coherent framework available in 2018 when the CSP was designed: further, there remains a question among different stakeholder groups as to whether Cambodia was or is ready for a significant shift to upstream support across all areas.

#### EQ 2.4

 Finding 26. When synergies were explicitly identified and leveraged, the CSP provided a good foundation for linkages between humanitarian, development and peace spheres but the CSP lacked an explicit strategy for this nexus.

#### EQ 3.1

- Finding 27. WFP was able to rapidly adapt the school feeding programme to the changing context and continued to implement it in a timely manner but experienced some delays in planned handover to the government-owned HGSF programme for reasons that were outside WFP control.
- Finding 28. WFP responded rapidly to unforeseen circumstances in 2020, but experienced technical challenges causing delays in the provision of cash-based transfer assistance.
- Finding 29. COVID-19 restrictions led to delays in the construction of evacuation centres and the delivery of training associated with them, as well as other capacity strengthening and policy support activities.

EQ 3.2

		Finding 30. The CSP mainly targeted children in vulnerable areas and those affected by COVID-19. The IDPoor system for selection of beneficiaries under SO1 and SO6, however, raises questions on whether the most vulnerable are being targeted. The recent development from 2020 onwards of an on-demand IDPoor platform by the Government, enabled a more effective targeting of the most vulnerable under SO6.  EQ 4.2
		<ul> <li>Finding 34. While most of the indicators have been tracked and were aligned with corporate minimum requirements, monitoring and reporting mainly focused on school feeding and lacked a meaningful measurement framework for capacity strengthening, hampering the utility of monitoring and evaluation for informing management decisions across all strategic outcomes.</li> </ul>
Recommendation 3. Develop an overall partnership strategy	Conclusion 3. WFP has significantly strengthened partnerships with government counterparts through this CSP and is well positioned among different actors for ensuring sustainability of results.	<ul> <li>Finding 7. WFP support in Cambodia is directly aligned with government priorities, which include an increased focus on social protection following COVID-19. Alignment with SDGs 2 and 17 is explicit within T-ICSP and CSP design and links with the explicit reference to SDGs in government policies and plans.</li> </ul>
		Finding 8. The Cambodia WFP CSP has been well aligned with UNDAF outcomes under areas of WFP comparative advantage on food security and nutrition and combining social protection and integrated risk management within shock-responsive social protection.  EQ 2.1
		Finding 11: The implementation of the school feeding programme was successful. Although the COVID-19 pandemic prevented achievement of the targets for household food security, evidence suggests that the WFP school feeding programme contributed to higher retention rates and lower dropout rates in the assisted schools. The planned transition to a full government-run homegrown school feeding programme is considered a good practice example for United Nations support to governments. WFP technical

- support provided at the central level has been instrumental in creating the conditions for an effective national programme; nevertheless, certain constraints remain, such as capacity gaps at the school, commune, district and provincial levels.
- Finding 12 The WFP cash-based transfer intervention
  complemented the government response to the October 2020
  floods and was aligned with the ongoing government COVID-19
  response. Implementation of cash-based transfers was uneven, with
  delays created by use of transfer mechanisms. Nonetheless,
  outcome targets were broadly achieved, reflecting a combination of
  cash-based transfer and effective food transfers in 2020 as well as
  efforts undertaken in 2021 to resolve cash challenges. These
  challenges provided WFP with lessons learned regarding cash-based
  transfer delivery mechanisms that will contribute to implementing
  future shock-responsive social protection plans.
- Finding 13. Under SO2, the CSP was found to be moderately
  effective as progress towards output targets was uneven. The
  collaboration with NCDDS on the integration of climate change and
  food security and nutrition in commune-level planning successfully
  contributed to enhancing the resilience of communes to extreme
  weather such as floods.
- Finding 14. Under SO3, the CSP performed well with the initial planned activities within the CSP design (for example, capacity strengthening) and with the shift towards positioning WFP as the main government partner in building a shock-responsive social protection framework. This contributed to the evolving discussion in Cambodia on social protection and climate and disaster risk reduction.
- Finding 15. Under SO5, the provision of supply chain services for human development partners was undertaken without the underpinning of a comprehensive analysis of the need by other agencies for warehousing and logistics support.
- Finding 16. SO4 does not adequately reflect the different activities and contributions that WFP makes in this area, which have been much broader than anticipated in the CSP design. Through SO4, WFP provides technical assistance to the Government and to all food security and nutrition actors in Cambodia, contributing to

		EQ 4.1  •  EQ 4.3	scaling up nutrition through both the second NSFSN and the SUN Network.  Finding 33. WFP Cambodia has been successful at resource mobilization, with the CSP being funded at 111 percent. However, the high level of predictability is coupled with limited flexibility of funding.  Finding 35. The flexibility of WFP Cambodia, and its responsiveness to evolving priorities allowed the country office to maintain and develop effective partnerships that positively influenced performance and results for all upstream country capacity strengthening and for the school feeding programme, particularly the transition to HGSF.
framework for the provision of support to the Government; syst that dire	clusion 4. The evaluation has highlighted the lenges of shifting so significantly to a more cream approach, supporting the government ems across the whole portfolio, particularly when shift occurred based partially on corporate ction rather than entirely on country context ability	EQ 2.1	Finding 11: The implementation of the school feeding programme was successful. Although the COVID-19 pandemic prevented achievement of the targets for household food security, evidence suggests that the WFP school feeding programme contributed to higher retention rates and lower dropout rates in the assisted schools. The planned transition to a full government-run homegrown school feeding programme is considered a good practice example for United Nations support to governments. WFP technical support provided at the central level has been instrumental in creating the conditions for an effective national programme; nevertheless, certain constraints remain, such as capacity gaps at the school, commune, district and provincial levels.  Finding 12 The WFP cash-based transfer intervention complemented the government response to the October 2020 floods and was aligned with the ongoing government COVID-19 response. Implementation of cash-based transfers was uneven, with

- efforts undertaken in 2021 to resolve cash challenges. These challenges provided WFP with lessons learned regarding cash-based transfer delivery mechanisms that will contribute to implementing future shock-responsive social protection plans.
- Finding 13. Under SO2, the CSP was found to be moderately
  effective as progress towards output targets was uneven. The
  collaboration with NCDDS on the integration of climate change and
  food security and nutrition in commune-level planning successfully
  contributed to enhancing the resilience of communes to extreme
  weather such as floods.
- Finding 14. Under SO3, the CSP performed well with the initial planned activities within the CSP design (for example, capacity strengthening) and with the shift towards positioning WFP as the main government partner in building a shock-responsive social protection framework. This contributed to the evolving discussion in Cambodia on social protection and climate and disaster risk reduction.
- Finding 15. Under SO5, the provision of supply chain services for human development partners was undertaken without the underpinning of a comprehensive analysis of the need by other agencies for warehousing and logistics support.
- Finding 16. SO4 does not adequately reflect the different activities and contributions that WFP makes in this area, which have been much broader than anticipated in the CSP design. Through SO4, WFP provides technical assistance to the Government and to all food security and nutrition actors in Cambodia, contributing to scaling up nutrition through both the second NSFSN and the SUN Network.

#### EQ 2.2

 Finding 17. A full assessment of country capacity strengthening (CCS) in Cambodia has been hampered by not placing the corporate indicators within a clear, coherent framework available in 2018 when the CSP was designed: further, there remains a question among different stakeholder groups as to whether Cambodia was

			or is ready for a significant shift to upstream support across all areas
Recommendation 5. Strengthen and mainstream cross-cutting issues	Conclusion 5. In both design and implementation, the CSP has been weak in integrating cross-cutting issues, particularly gender, social inclusion, accountability to affected populations and PSEA.	EQ 2.2	Finding 18. Gender and other issues of inclusion such as disability have not been sufficiently integrated at programme implementation level. The lack of clear and ambitious (transformative) gender indicators in the CSP, combined with a lack of a clear gender strategy and dedicated gender staff, have been key constraints. Results of the recent increase in the WFP effort and investments in gender research and training programmes are yet to be visible.  Finding 19. Protection issues have been considered within design at a basic level only, being unhindered access of Tier 1 beneficiaries to accessing assistance without safety challenges, and have not been
		•	systematically addressed during the CSP implementation.  Finding 21. There is limited reference within the CSP design to how disability and social inclusion should be systematically considered and monitored across the CSP portfolio, and limited evidence of results in this area.  Finding 22. WFP has regularly consulted beneficiaries in relation to the programme design and implementation and enhanced the beneficiary feedback mechanism during the COVID-19 pandemic. Accountability to affected populations has been limited in design since the start of the CSP but WFP has recently been increasing attention to this area. United Nations agencies, including WFP, that
			,

# **Annex 12. Bibliography**

**ADB.** 2020. \$70 Million ADB Loan to Strengthen Agricultural Value Chain, Food Safety in Cambodia available at <a href="https://www.adb.org/news/70-million-adb-loan-strengthen-agricultural-value-chain-food-safety-cambodia#:~:text=MANILA%2C%20PHILIPPINES%20(27%20November%202020,%2C%20vegetables%2C%20 and%20native%20chickens.

ADB. Poverty data: Cambodia available at https://www.adb.org/countries/cambodia/poverty.

**Angkor Research.** 2021. Final report: MacGovern-Dole & LRP Cambodia Market Study.

**Cambodia Climate Change Alliance.** 2019. Final Evaluation of the Cambodia Climate Change Alliance – Phase II Programme available at <a href="https://erc.undp.org/evaluation/evaluations/detail/10006#">https://erc.undp.org/evaluation/evaluations/detail/10006#</a>.

Council for Agriculture and Royal Development in cooperation with the Technical Working Group for Social Protection and Food Security and Nutrition. 2020. Statement on Food Security and Nutrition during the COVID-19 Pandemic.

**FAO.** 2020. Cambodia at a glance available at <a href="https://www.fao.org/cambodia/fao-in-cambodia/cambodia-at-a-glance/ru/">https://www.fao.org/cambodia/fao-in-cambodia/cambodia-at-a-glance/ru/</a>.

**FAO.** 2018. Evaluation of FAO's Contribution to The Kingdom of Cambodia available at <a href="https://www.fao.org/3/ca4448en/ca4448en.pdf">https://www.fao.org/3/ca4448en/ca4448en.pdf</a>.

**Freedom House Index.** Freedom in the World 2022 available at <a href="https://freedomhouse.org/country/cambodia/freedom-world/2022">https://freedomhouse.org/country/cambodia/freedom-world/2022</a>.

**FAO, UNICEF, WFP, WHO.** 2020. Joint statement on nutrition in the context of the COVID-19 pandemic in Asia and the Pacific available at <a href="https://www.unicef.org/eap/media/5211/file">https://www.unicef.org/eap/media/5211/file</a>.

Global Hunger Index. 2021. Cambodia available at <a href="https://www.globalhungerindex.org/cambodia.html">https://www.globalhungerindex.org/cambodia.html</a>.

International Labour Organization (ILO), the Australian Department of Foreign Affairs and Trade and Global Affairs Canada. TRIANGLE in ASEAN Programme Quarterly Briefing Note. Cambodia (January – March 2022) available at <a href="https://www.ilo.org/asia/publications/WCMS">https://www.ilo.org/asia/publications/WCMS</a> 735105/lang--en/index.htm.

WFP. 2022. Mid-term activity evaluation USDA LRP-442-2019-011-00 1nov19-30sep23.

**WFP.** 2022. MGD Midterm Activity Evaluation of USDA McGovern-Dole Grant (FFE-442-2019-013-00) 01nov19-30oct23.

**Kingdom of Cambodia.** 2020. Cambodia's Updated Nationally Determined Contribution available at <a href="https://unfccc.int/sites/default/files/NDC/2022-06/20201231">https://unfccc.int/sites/default/files/NDC/2022-06/20201231</a> NDC Update Cambodia.pdf.

**Kingdom of Cambodia.** 2020. Report of Cambodia Socio-Economic Survey 2019/2020 available at <a href="https://www.nis.gov.kh/nis/CSES/Final%20Report%20of%20Cambodia%20Socio-Economic%20Survey%202019-20\_EN.pdf">https://www.nis.gov.kh/nis/CSES/Final%20Report%20of%20Cambodia%20Socio-Economic%20Survey%202019-20\_EN.pdf</a>.

**Kingdom of Cambodia**. 2019. Cambodia Inter-Censal Agriculture Survey 2019 available at <a href="https://nis.gov.kh/nis/Agriculture/CIAS2019/CIAS%202019%20report\_FINAL\_EN.pdf">https://nis.gov.kh/nis/Agriculture/CIAS2019/CIAS%202019%20report\_FINAL\_EN.pdf</a>

**Kingdom of Cambodia.** 2019. Report on the Cambodia Labour Force Survey 2019 available at <a href="https://nis.gov.kh/nis/CLFS/CLFS19">https://nis.gov.kh/nis/CLFS/CLFS19</a> Final Full%20Report EN.pdf

**Kingdom of Cambodia.** 2019. General Population Census of the Kingdom of Cambodia 2019 available at <a href="https://nis.gov.kh/nis/Census2019/Provisional%20Population%20Census%202019">https://nis.gov.kh/nis/Census2019/Provisional%20Population%20Census%202019</a> English FINAL.pdf.

**Kingdom of Cambodia.** 2019. Cambodia's Voluntary National Review 2019 available at <a href="https://hlpf.un.org/sites/default/files/vnrs/2021/23603Cambodia">https://hlpf.un.org/sites/default/files/vnrs/2021/23603Cambodia</a> VNR PublishingHLPF.pdf.

**Kingdom of Cambodia.** 2019. Preliminary Inputs from the Cooperation Committee for Cambodia (CCC) On the Voluntary National Review (VNR) Cambodia 2019 on Goal 16 and Goal 17 of the Cambodia Sustainable Development Goals (CSDGs) available at <a href="https://gcap.global/wp-content/uploads/2020/06/CCCs-Inputs-on-Goal-16-17-on-VNR-Report-Final.pdf">https://gcap.global/wp-content/uploads/2020/06/CCCs-Inputs-on-Goal-16-17-on-VNR-Report-Final.pdf</a>.

Kingdom of Cambodia. 2019. The Second National Strategy for Food Security and Nutrition 2019-2023.

**Kingdom of Cambodia.** 2019. Accelerating progress towards SDG2. Policy effectiveness analysis for the National Strategy for Food Security and Nutrition 2019-2023 available at <a href="https://www.foodsecurityportal.org/sites/default/files/2021-01/PEAR Cambodia Flnal.pdf">https://www.foodsecurityportal.org/sites/default/files/2021-01/PEAR Cambodia Flnal.pdf</a>.

**Kingdom of Cambodia.** 2019. National Strategy for the Development of Statistics 2019-2023 available at <a href="https://www.nsb.gov.bt/wp-content/uploads/dlm uploads/2020/11/NSDS-2019-23.pdf">https://www.nsb.gov.bt/wp-content/uploads/dlm uploads/2020/11/NSDS-2019-23.pdf</a>.

**Kingdom of Cambodia.** 2019. National Strategic Development Plan 2019-2023 available at <a href="https://data.opendevelopmentmekong.net/dataset/087e8a03-f09d-4eb2-94f2-00d8d237b342/resource/bb62a621-8616-4728-842f-33ce7e199ef3/download/nsdp-2019-2023">https://data.opendevelopmentmekong.net/dataset/087e8a03-f09d-4eb2-94f2-00d8d237b342/resource/bb62a621-8616-4728-842f-33ce7e199ef3/download/nsdp-2019-2023</a> en.pdf.

Kingdom of Cambodia. Key Concepts. Second National Strategy for Food Security and Nutrition 2019-2023.

**Kingdom of Cambodia.** 2018. Rectangular Strategy for Growth, Employment, Equity and Efficiency: Building the Foundation Towards Realizing the Cambodia Vision 2050 Phase IV available at <a href="https://policy.asiapacificenergy.org/sites/default/files/Rectangular-Strategy-Phase-IV-of-the-Royal-Government-of-Cambodia-of-the-Sixth-Legislature-of-the-National-Assembly-2018-2023.pdf">https://policy.asiapacificenergy.org/sites/default/files/Rectangular-Strategy-Phase-IV-of-the-Royal-Government-of-Cambodia-of-the-Sixth-Legislature-of-the-National-Assembly-2018-2023.pdf</a>.

**Kingdom of Cambodia.** 2017. Mid-Term and Strategic Review of the National Strategy for Food Security and Nutrition 2013-2018. III. Strategic Directions Towards 2030 available at <a href="http://ocm.gov.kh/ocmwinwin20/wp-content/uploads/2018/12/3.pdf">http://ocm.gov.kh/ocmwinwin20/wp-content/uploads/2018/12/3.pdf</a>.

**Kingdom of Cambodia.** 2016. National Social Protection Policy Framework 2016-2025. available at <a href="https://www.social-protection.org/gimi/gess/ShowRessource.action:jsessionid=XzkjQs85mGGhBb6fGD0-fdlczFtielo0vCmQBYaLutlmWN7NmJ8Y!-1463413688?id=55813">https://www.social-protection.org/gimi/gess/ShowRessource.action:jsessionid=XzkjQs85mGGhBb6fGD0-fdlczFtielo0vCmQBYaLutlmWN7NmJ8Y!-1463413688?id=55813</a>.

**Kingdom of Cambodia.** 2015. National Action Plan for the Zero Hunger Challenge in Cambodia (NAP/ZHC 2016-2025). available at <a href="https://faolex.fao.org/docs/pdf/cam173301.pdf">https://faolex.fao.org/docs/pdf/cam173301.pdf</a>

**Ministry of Education, Youth and Sport and WFP.** 2022. Joint Transition Strategy Towards a Nationally Owned Home-Grown School Feeding Programme available at <a href="https://www.wfp.org/publications/2022-joint-transition-strategy-towards-nationally-owned-home-grown-school-feeding">https://www.wfp.org/publications/2022-joint-transition-strategy-towards-nationally-owned-home-grown-school-feeding.</a>

Ministry of Planning Technical Supported by: Swedish International Development Cooperation Agency (Sida). December 2020. Report of Cambodia Socio-Economic Survey 2019/2020 National Institute of Statistics available at <a href="https://www.nis.gov.kh/nis/CSES/Final%20Report%20of%20Cambodia%20Socio-Economic%20Survey%202019-20">https://www.nis.gov.kh/nis/CSES/Final%20Report%20of%20Cambodia%20Socio-Economic%20Survey%202019-20</a> EN.pdf.

**Ministry of Planning, SPRI, UNICEF.** 2018. Child Poverty in Cambodia available at <a href="https://www.unicef.org/cambodia/media/1496/file/Child%20poverty%20report%20in%20Cambodia\_Full%20">https://www.unicef.org/cambodia/media/1496/file/Child%20poverty%20report%20in%20Cambodia\_Full%20</a> <a href="Report\_Eng.pdf">Report\_Eng.pdf</a>.

**Ministry of Rural Development.** 2019. Rural Development Strategy, Action Plan 2019-2023. Minority Rights. Cambodia available at <a href="https://ncsd.moe.gov.kh/resources/document/rural-development-strategy-and-action-plan-2019-2023">https://ncsd.moe.gov.kh/resources/document/rural-development-strategy-and-action-plan-2019-2023</a>.

**National Institute of Statistics.** 2019. General Population Census available at <a href="https://www.nis.gov.kh/nis/Census2019/Final%20General%20Population%20Census%202019-English.pdf">https://www.nis.gov.kh/nis/Census2019/Final%20General%20Population%20Census%202019-English.pdf</a>.

**NCDM**. Report. Floodlist. Floods Affect Over 240,000 in 19 Provinces available at <a href="https://floodlist.com/asia/cambodia-floods-update-october-2020">https://floodlist.com/asia/cambodia-floods-update-october-2020</a>.

**OCHA.** Financial Service Tracking. Cambodia 2020 available at <a href="https://fts.unocha.org/countries/38/summary/2020">https://fts.unocha.org/countries/38/summary/2020</a> - data extracted on May 20/2022.

**Report of the High-level Committee on Programmes at its 32nd session**. Equality and non-discrimination at the heart of sustainable development: a Shared United Nations Framework for Action. United Nations Headquarters, New York, 29 and 30 September 2016 available at <a href="https://www.unsceb.org/CEBPublicFiles/CEB">https://www.unsceb.org/CEBPublicFiles/CEB</a> 2016 6%20 Add.1%20%28inequalities%20framework%29.pdf.

**Royal Government of Cambodia.** Cambodia Climate Change Strategic Plan 2014-2023 available at <a href="https://www.cambodiaip.gov.kh/DocResources/ab9455cf-9eea-4adc-ae93-95d149c6d78c">https://www.cambodiaip.gov.kh/DocResources/ab9455cf-9eea-4adc-ae93-95d149c6d78c</a> 007729c5-60a9-47f0-83ac-7f70420b9a34-en.pdf.

**Royal Government of Cambodia.** 2018. Rectangular Strategy for growth, employment, equity and efficiency: Building the foundation toward realizing the Cambodia Vision 2050. Phase IV of the Royal Government of Cambodia of the Sixth Legislature of the National Assembly. Phnom Penh, September 2018.

**Royal Government of Cambodia.** 2019. National Strategic Development Plan 2019-2023. For growth employment, equity and efficiency to reach the status of the an upper-middle income country by 2030.

**Kingdom of Cambodia.** 2017. Mid-Term and Strategic Review of the National Strategy for Food Security and Nutrition 2014-2018. December 2018. Council for Agricultural and Rural Development.

**Royal Government of Cambodia, Economic and Financial Policy Committee.** 2021. Strategic Framework and Program for the Recovery and Promotion of Cambodia's Economic Growth for the New Normal of Live with Covid-19 for 2021-2023.

**Royal Government of Cambodia. Ministry of Planning.** 2021. Poverty in Cambodia. Setting the new poverty line. Phnom Penh.

**Royal Government of Cambodia.** VNR 2019: Achieving Cambodia's Vision 2050 via the Sustainable Development Goals. Posted on July 25, 2019 available at

https://www.kh.undp.org/content/cambodia/en/home/presscenter/articles/2019/vnr-2019--achieving-cambodias-vision-2050-via-the-sustainable-de.html.

**The Alliance for Child Protection in Humanitarian Action.** 2019. Minimum Standards for Child Protection in Humanitarian Action. Humanitarian Standard Partnership available at

<u>2019 Edition of the Minimum Standards for Child Protection in Humanitarian Action (CPMS)</u> | Alliance CHPA (alliancecpha.org)

**The World Bank**. Database Cambodia available at <a href="https://data.worldbank.org/indicator/SP.POP.TOTL?locations=KH">https://data.worldbank.org/indicator/SP.POP.TOTL?locations=KH</a>.

The World Bank. Education Statistics (EdStats). Country at a Glance - Cambodia.

**United Nations.** 2022. UNCT Cambodia Terms of Reference for Evaluation of the United Nations Development Assistance (UNDAF) 2019-2024 in Cambodia.

**United Nations.** 2020. Update on the flash floods and reported impact in Cambodia: Initial results of the joint rapid assessment. Briefing for the National Committee for Disaster Management (NCDM).

UN Cambodia. 2021. Cambodia Common Country Analysis.

**UN Cambodia.** 2020. UN Cambodia framework for the immediate socioeconomic response to COVID-19 available at <a href="https://unsdg.un.org/resources/un-cambodia-framework-immediate-socio-economic-response-covid-19">https://unsdg.un.org/resources/un-cambodia-framework-immediate-socio-economic-response-covid-19</a>.

**UN Cambodia.** 2019. UNDAF 2019-2023.

**UN Women**. Cambodia homepage available at <a href="https://asiapacific.unwomen.org/en/countries/cambodia">https://asiapacific.unwomen.org/en/countries/cambodia</a>.

**UN Women.** Women Count: Cambodia available at <a href="https://data.unwomen.org/country/cambodia">https://data.unwomen.org/country/cambodia</a>.

**UNDAF.** 2017. Evaluation of the UNDAF cycles 2011-2015 and 2016-2018 available at <a href="https://erc.undp.org/evaluation/evaluations/detail/8587">https://erc.undp.org/evaluation/evaluations/detail/8587</a>.

**UNDP.** 2020. Human Development Report available at <a href="https://hdr.undp.org/content/human-development-report-2020">https://hdr.undp.org/content/human-development-report-2020</a>.

UNDP. 2021. Building Back Better: Cambodia's Post-COVID-19 Education System.

**UNDP.** 2021. Projected Impacts of COVID-19 on the 2020 Human Development Index in Cambodia and its Neighbours.

**UNDP.** 2021. The Gender Wage Gap in Cambodia.

**UNDP.** Cambodia's Voluntary National Review 2019 on the implementation of the 2030 Agenda for Sustainable Development available at

https://www.kh.undp.org/content/cambodia/en/home/library/environment\_energy/cambodia\_s-voluntary-national-review-2019.html.

**UNDP.** Human Development Reports. Human Development Index Trends 1990-2019 available at <a href="https://hdr.undp.org/en/composite/trends">https://hdr.undp.org/en/composite/trends</a>.

**UNDP.** The Next Frontier: Human Development and the Anthropocene. Briefing note for countries on the 2020 Human Development Report. Cambodia. https://anyflip.com/hralr/mcsd/

**UNDP.** 2016. Rapid Integrated Assessment – Cambodia SDG Profile.

UNICEF Cambodia. Education, homepage available at https://www.unicef.org/cambodia/education.

**United Nations. Department of Economic and Social Affairs Youth.** Frequently Asked Questions available at <a href="https://www.un.org/development/desa/youth/what-we-do/faq.html">https://www.un.org/development/desa/youth/what-we-do/faq.html</a>.

United Nations. 2021. Cambodia COVID-19. Lockdown: Food Security and Nutrition Brief.

**United Nations Cambodia.** United Nations Development Assistance Framework 2019- 2023 available at <a href="https://cambodia.un.org/en/38874-united-nations-development-assistance-framework-2019-2023">https://cambodia.un.org/en/38874-united-nations-development-assistance-framework-2019-2023</a>.

**United Nations Headquarters.** Report of the High-level Committee on Programmes at its 32nd session. Equality and non-discrimination at the heart of sustainable development: a Shared United Nations Framework for Action. New York, 29 and 30 September 2016.

WFP Cambodia. March 2022. Country Brief.

WFP Cambodia: Country Brief available at <a href="https://www.wfp.org/countries/cambodia">https://www.wfp.org/countries/cambodia</a>.

WFP. 2018. I-TCSP 2018.

WFP. 2016. Evaluation Policy (2016-2021).

WFP. 2016. Policy on Country Strategic Plans.

WFP. 2018. Cambodia: An Evaluation of WFP's Portfolio (2011-2017).

WFP. 2019. Cambodia Country Strategic Plan (2019-2023) available at

https://docs.wfp.org/api/documents/WFP-

0000112436/download/? ga=2.25345277.1933149083.1665660561-10049824.1663835439

WFP. 2019. Cambodia. ACR 2021.

WFP. 2020. Cambodia. ACR 2020.

WFP. 2022. Evaluation Policy 2022.

WFP. 2022. Cambodia Market and Seasonal Update.

**WFP.** 2014. Country Programme (CP) 200202: A Mid-Term Operation Evaluation available at <a href="https://documents.wfp.org/stellent/groups/public/documents/reports/wfp267168.pdf?\_ga=2.12734839.193">https://documents.wfp.org/stellent/groups/public/documents/reports/wfp267168.pdf?\_ga=2.12734839.193</a> <a href="https://documents.wfp.org/stellent/groups/public/documents/reports/wfp267168.pdf?\_ga=2.12734839.193">https://documents.wfp.org/stellent/groups/public/documents/reports/wfp267168.pdf?\_ga=2.12734839.193</a> <a href="https://documents.wfp.org/stellent/groups/public/documents/reports/wfp267168.pdf?\_ga=2.12734839.193">https://documents/wfp.org/stellent/groups/public/documents/reports/wfp267168.pdf?\_ga=2.12734839.193</a> <a href="https://documents/wfp267168.pdf?\_ga=2.12734839.193">https://documents/wfp267168.pdf?\_ga=2.12734839.193</a> <a href="https://documents/wfp267168.pdf?\_ga=2.12734839.193">https://documents/wfp267168.pdf?\_ga=2.12734839.193</a> <a href="https://documents/wfp267168.pdf?\_ga=2.12734839.193">https://documents/wfp267168.pdf?\_ga=2.12734839.193</a> <a href="https://documents/wfp267168.pdf">https://documents/wfp267168.pdf</a> <a href="https://documents/wfp2

**WFP.** 2022. Cambodia: Vulnerability and risk analysis.

WFP. 2021. Exploring thresholds for triggering shock-responsive social protection responses in Cambodia.

**WFP.** 2021. Report: Home-Grown School Feeding Programme (HGSF) – Gender Action Research in Cambodia.

**WFP.** 2021. Management Comments to the Internal Audit Report of WFP Operations in Cambodia (AR/21/12).

**WFP.** 2021. An Integrated Risk Programming Framework (IRFP) for Asia Pacific.

WFP. 2021. 2021 COMP Cambodia.

WFP. 2021. Asia and Pacific Regional Bureau Implementation Plan 2021-2025.

WFP. 2020. WFP's COVID-19 Response in Cambodia.

WFP. 2020. WFP Asia-Pacific Disability Inclusion Initiative.

**WFP.** 2020. Technical Report. Estimating Minimum Expenditure Baskets and Expenditure Gaps in Cambodia.

WFP. 2019. Household Recovery and Resilience in Cambodia.

WFP. 2019. Country Strategic Plan (2019-2023), Country Operations Management Plan (2019).

WFP. 2019. Update of WFP's Safety Nets Policy. Policy Evaluation.

WFP. 2021. Regional Review of School Feeding Evaluations conducted between 2010-2020.

WFP. 2020. CSP Reorientation. WFP Cambodia COVID-19 response.

WFP. 2020. 2020 COMP Cambodia.

WFP. 2020. Cambodia CSP - COVID-19 adjustments & response.

WFP. 2019. Vulnerability and Migration in Cambodia.

WFP. 2019. Urban Vulnerability in Phnom Penh.

**WFP.** 2021. School Feeding amidst a pandemic: preparing for the new normal in Asia and the Pacific. Executive Summary.

**WFP.** 2021. Regional Situational Analysis. A contribution to the development of the Regional Bureau School Feeding Implementation Plan 2021-2025.

**WFP.** 2022. Enhancing the Supply Side of the Home-Grown School Feeding Programme. Findings and Recommendations from the 2022 Consultation.

**World Bank Groups and ADB.** 2021. Climate risk country profile: Cambodia available at <a href="https://www.adb.org/sites/default/files/publication/722236/climate-risk-country-profile-cambodia.pdf">https://www.adb.org/sites/default/files/publication/722236/climate-risk-country-profile-cambodia.pdf</a>.

WHO. Cambodia Coronavirus Disease 2019 (COVID-19) Situation Report as of 2 May 2022.

**World Bank.** Cambodia Land area (sq. km) available at <a href="https://data.worldbank.org/indicator/AG.LND.TOTL.K2?locations=KH">https://data.worldbank.org/indicator/AG.LND.TOTL.K2?locations=KH</a>.

World Bank. 2020. Economic indicators: Cambodia.

World Bank. 2020. Population figures: Cambodia and South-East Asia.

**World Bank.** The World Bank in Cambodia – Overview available at <a href="https://www.worldbank.org/en/country/cambodia/overview#1">https://www.worldbank.org/en/country/cambodia/overview#1</a>.

# **Acronyms**

**AAP** Accountability to affected populations

ACF Action Contre la Faim

ACRs Annual country reports

ADB Asian Development Bank

**ALNAP** Active Learning Network for Accountability and Performance

**APRs** Annual performance reports

**BR** Budget revision

**CARD** Council for Agricultural and Rural Development

**CBT** Cash-based transfer

**CCCSP** Cambodia Climate Change Strategic Plan

**CCS** Country capacity strengthening

**CEDAW** Convention on the Elimination of All Forms of Discrimination against Women

**CEQAS** Centralized Evaluation Quality Assurance System

**CFM** Community feedback mechanism

**CFRM** Community feedback and response mechanism

**CO** Country office

**COMET** Country Office Tool for Managing Effectively

**COVID-19** Coronavirus disease 2019

**CRF** Corporate Results Framework

**CSI** Consumption-based Coping Strategy Index

**CSP** Country Strategic Plan

**CSPE** Country Strategic Plan Evaluation

**DFAT** Department for Foreign Affairs and Trade

**DHS** Demographic and Health Survey

**DoE** Director of Evaluation

**EB** Executive Board

**EM** Evaluation manager

**ET** Evaluation team

**FAO** Food and Agriculture Organization of the United Nations

**FGD** Focus group discussion

**FSN** Food security and nutrition

**GAM** Gender with Age Marker

**GDP** Gross domestic product

**GEWE** Gender equality and women's empowerment

**GIS** Geographical information system

**GiZ** Deutsche Gesellschaft für Internationale Zusammenarbeit

**GPE** Global Partnership for Education

**HCT** Humanitarian country team

**HGSF** Home-grown school feeding

**HQ** Headquarters

**HRF** Humanitarian Response Forum

**IDP** Internally displaced people

**IDPoor** Identification of poor households

**IEC** Information, education and communication

**IOM** International Organization for Migration

IPC Integrated Phase Classification

IR Inception Report

**IRG** Internal reference group

IRM Integrated Road Map

**KII** Key informant interview

**LoS** Line of sight

**LRP** Local and regional food aid procurement

**M&E** Monitoring and evaluation

MAFF Ministry for Agriculture, Forestry and Fisheries

MGD McGovern-Dole

**MoEYS** Ministry of Education, Youth and Sport

MoH Ministry of Health

MoP Ministry of Planning

**MoSVY** Ministry of Social Affairs, Veterans, and Youth Rehabilitation

MTR Mid-term review

NBP Need-based plan

**NCDDS** National Committee for Sub-National Democratic Development

**NCDM** National Committee for Disaster Management

**NDC** Nationally Determined Contribution

**NGO** Non-governmental organization

NHGSFP National home-grown school feeding programme

NIS National Institute of Statistics

**NPRS** National Poverty Reduction Strategy

**NSAF** National Social Assistance Fund

**NSDP** National Strategic Development Plan

**NSFSN** National Strategy for Food Security and Nutrition

**NSPC** National Social Protection Council

**OCHA** Office for the Coordination of Humanitarian Affairs

**ODA** Official Development Assistance

**OECD - DAC** Organisation for Economic Co-operation and Development - Development

**Assistance Committee** 

**OEV** Office of Evaluation

**PRISM** Platforms for Real-time Information System

**PRO-M** Programme Cycle Management Unit at Headquarters

**PSEA** Protection from sexual exploitation and abuse

**QA** Quality Assurance

**RAM** Research, assessment and monitoring

**RBB** Regional Bureau for the Asia and Pacific Region

**RUPP** Royal University of Phnom Penh

**SDG** Sustainable Development Goal

**SER** Summary Evaluation Report

SFIMS School Feeding Information Management System

**SFP** School feeding programme

SISMOD Shock Impact Simulation Model

**SOs** Strategic outcomes

**SOP** Standard operating procedures

**SRELFOOD** Food Security and Community-based Recovery Support to Flood-affected

Communities in Cambodia

**SRSP** Shock-responsive social protection

**SUN** Scaling Up Nutrition

**TDD** Terminal disbursement date

**THR** Take-home rations

**T-ICSP** Transitional Interim Country Strategic Plan

**TL** Team leader

**ToC** Theory of change

**TPM** Third party monitors

**UN** United Nations

**UNAIDS** Joint United Nations Programme on HIV and AIDS

**UNCT** United Nations Country Team

**UNDAF** United Nations Development Assistance Framework

**UNDESA** United Nations Department of Economic and Social Affairs

**UNDP** United Nations Development Programme

**UNEG** United Nations Evaluation Group

**UNFPA** United Nations Population Fund

**UNICEF** United Nations International Children's Emergency Fund

**UNN** United Nations Nutrition

**UNOPS** United Nations Service for Project Services

**UNSDCF** United Nations Sustainable Development Cooperation Framework

**UN WOMEN** United Nations Entity for Gender Equality and the Empowerment of Women

**USAID** United States Agency for International Development

**USD** United States Dollar

VAM Vulnerability analysis and mapping

VNR Voluntary national review

**WDI** World Development Indicator

**WFP** World Food Programme

**WHO** World Health Organization



## Office of Evaluation

## **World Food Programme**

Via Cesare Giulio Viola 68/70 00148 Rome, Italy T +39 06 65131 wfp.org/independent-evaluation