

Nigeria Annual Country Report 2023

Country Strategic Plan 2019 - 2023

Table of contents

Overview
Context and operations 7
Risk Management
Partnerships
CSP Financial Overview
Programme performance
Strategic outcome 01
Strategic outcome 02
Strategic outcome 03
Strategic outcome 04
Strategic outcome 05
Strategic outcome 06
Cross-cutting results
Progress towards gender equality
Protection and accountability to affected populations
Environment
Data Notes
Annex
Reporting on beneficiary information in WFP's annual country reports
Figures and Indicators
Beneficiaries by Sex and Age Group
Beneficiaries by Residence Status
Beneficiaries by Programme Area
Annual Food Transfer (mt)
Annual Cash Based Transfer and Commodity Voucher (USD)
Strategic Outcome and Output Results
Cross-cutting Indicators

Overview

Nigeria's hunger score in 2023 was 28.3, placing it 109th out of 125 countries on the Global Hunger Index, down six places from 103rd in 2022. The escalation reflects compounding local and regional challenges, exacerbated by global events. Pervasive insecurity, poor macroeconomic conditions and political tensions characterised January and February 2023, with recurrent displacement of more than 1.2 million people in the north-west and north-central states [1] and ongoing and widespread displacement affecting 2.3 million people in the north-east [2]. The disruption of household traditional agricultural livelihoods due to limited or no access to farmland, coupled with scarce non-farm opportunities in garrison towns in the north-east, has forced some vulnerable households to risk harm and secondary displacement by returning to insecure areas, street begging, engaging in exploitative activities, or resorting to other negative coping strategies in search of livelihoods amid ongoing shocks.

Nigeria's harvest season spans into January, leading to lower food prices and stable household consumption patterns. However, by February 2023, rising hunger across Nigeria's northern states - the mainstay of the country's grain supply reflected a complex combination of persistent and unprecedentedly high poverty levels, concurrent conflicts, and harsh climatic conditions. These were compounded by floods that affected harvests across the country in 2022.

Agro-food businesses, primarily reliant on imports, faced additional challenges from high transportation costs propelled by the depreciation of the Nigerian Naira and the disruption of global supply chains related to the Ukraine crisis. The shortage of cash notes in January and February 2023 resulting from the redesign of the national currency hindered business transactions and led to a 22.12 percent surge in food prices, making them unaffordable for the vulnerable households already struggling with poverty.

After over 14 years of violent conflict, life in the northeast States of Borno, Adamawa and Yobe has become increasingly challenging, especially for internally displaced persons (IDPs), some in camps since 2014. In the northcentral and northwestern states, killings and abductions by armed groups forced rural households to move to urban areas. Persistent insecurity, limited access to farmland, dire macroeconomic conditions, and a widening gap between available resources and requirements further exacerbated the situation.

WFP's Executive Board approved an extension of Nigeria's initial Country Strategic Plan (CSP 2019-2022) until February 2023. The two-month extension allowed WFP to continue addressing emergency food and nutrition needs and building the resilience of vulnerable populations. It also provided more time to integrate lessons learned from the initial CSP into the succeeding CSP that started in March 2023. These included a heightened emphasis on holistic solutions achieved through strengthening sustainable local food systems.

In alignment with evidence from market monitoring, *Cadre Harmonisé* analysis, and other data sources, WFP delivered emergency food assistance via context-appropriate modalities while also seizing opportunities to support climate-smart income-generating activities.

In January and February 2023, WFP provided assistance to 1.2 million people on monthly basis. The assistance included unconditional food transfers, malnutrition prevention and treatment. WFP distributed 2,056 livestock asset creation and livelihood initiatives and provided 247,770 saplings of trees with nutritional and economic value to augment the recovery of vulnerable people affected by continuous shocks.

WFP also strengthened partnerships with the Government, United Nations agencies, international and national non-governmental organisations, and communities.

As a key partner and enabler for improved food security outcomes across the country, WFP, together with the Federal Ministry of Humanitarian Affairs and Poverty Alleviation (FMHAPA), facilitated stakeholder working groups to streamline standard operating procedures for shock-responsive social protection programmes. Previously managed through separate national coordination mechanisms, the streamlined procedures optimise social protection initiatives for greater efficiency and impact.

WFP-led Common Services continued to provide essential logistics, telecommunications and air transport services, enabling the humanitarian community in north-eastern Nigeria to efficiently deliver life-saving assistance to vulnerable people. At the end of the CSP extension, the Logistics Sector's warehouses held 1,607 metric tonnes of supplies for 14 agencies, while 1,048 users from 82 agencies benefited from the emergency telecommunications sector's secure communications, IT support and Internet connectivity. The United Nations Humanitarian Air Service operated two medical evacuation flights, in addition to demand-driven fixed and rotary-wing flights transporting 6,816 humanitarian personnel from 105 agencies.

1,205,918



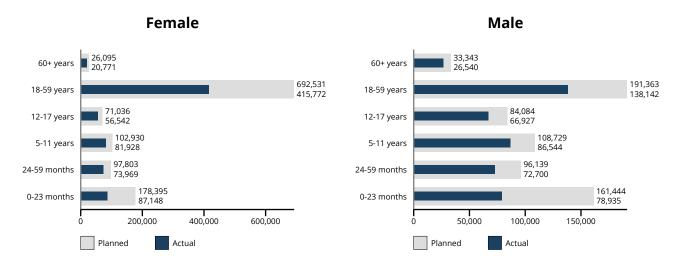
61% female



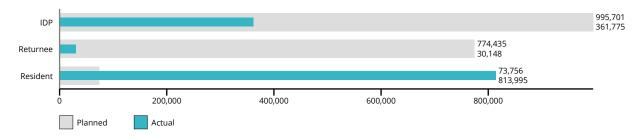
39% **male**

Total beneficiaries in 2023

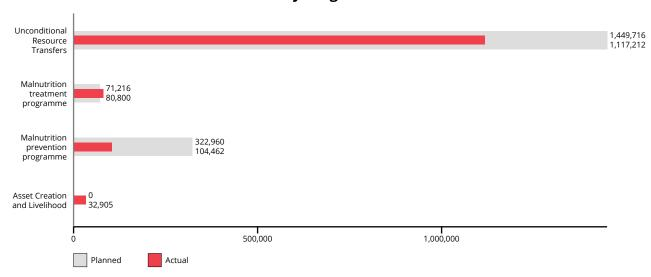
Beneficiaries by Sex and Age Group



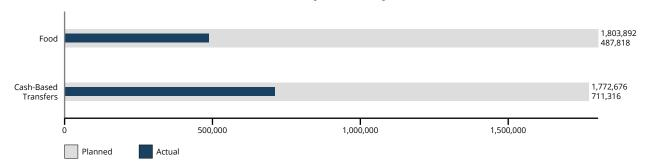
Beneficiaries by Residence Status



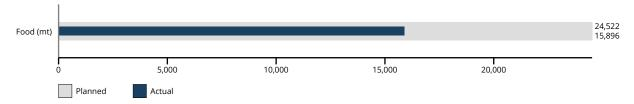
Beneficiaries by Programme Area

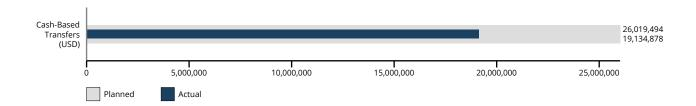


Beneficiaries by Modality

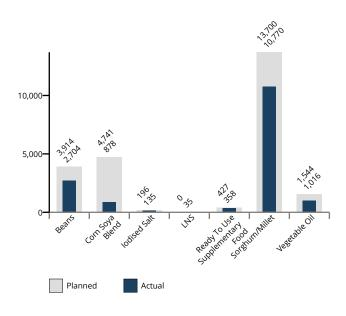


Total Transfers by Modality

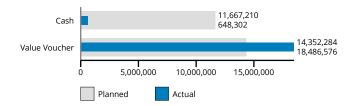




Annual Food Transfer (mt)



Annual Cash Based Transfer and Commodity Voucher (USD)



Context and operations



Nigeria's hunger situation worsened in 2023, dropping six places in the Global Hunger Index to 109th out of 125 countries, compared to 103rd in 2022. Insecurity, economic hardships, and political tensions in the first two months of 2023 further exacerbated the situation. The northwest and northcentral states continued to experience the recurring displacement of over 1.2 million people [1], while the north-east witnessed sustained and widespread displacement affecting 2.3 million people [2].

Limited or no access to farmland, coupled with scarce non-agricultural opportunities in garrison towns, forced vulnerable households to make difficult survival choices, including returning to unsafe areas, begging, engaging in exploitative activities, or other risky negative coping mechanisms amid ongoing shocks.

Nigeria's harvest season spans into January, typically leading to reduced food prices and stable household consumption patterns. However, by February 2023, food inflation had climbed 22.12 percent year-on-year - from February 2022 - according to the National Bureau of Statistics. Reduced agricultural yields, caused by insecurity-induced constraints on access to farmland during the planting and growing seasons, compounded by limited market functionality due to the cash-driven shortage of Naira notes policy and global high energy costs, contributed to limiting access to food beyond the financial reach of vulnerable people in Nigeria.

The Government-led March 2023 *Cadre Harmonisé* analysis projected that 24.8 million people across the country would face critical acute food insecurity between June and August 2023 [3]. In the north-east states of Borno, Adamawa and Yobe, 4.3 million people - 22 percent more than in the previous year - were projected to face crisis to emergency levels of food insecurity. In the northwestern states of Katsina, Sokoto, and Zamfara, 4.2 million people were projected to require humanitarian assistance to meet their essential food needs.

WFP provided comprehensive assistance to reach the most vulnerable people while supporting wider early recovery and development initiatives. The extension of WFP's first Country Strategic Plan (CSP January 2019-December 2022) in Nigeria for an additional two months - until February 2023 - enabled the integration of accountability and learning processes to guide a strategic shift, building from the previous programme cycle. The evaluation report of the first CSP, published in January 2023 [4], provided evidence to support the strategic shift towards a food system-integrated approach and facilitated the incorporation of findings into the design of the subsequent CSP, which was launched in March 2023 and will continue through December 2027.

WFP prioritised available resources to ensure vulnerable populations affected by the economic crisis receive sufficient food during the transition period. Proactively providing two months of advance unconditional cash and in-kind food in one distribution cycle, WFP ensured consistent access to food through the period of cash shortage caused by the Government's decision to redesign the Naira notes.

WFP's response included resilience building support to provide relief to conflict-affected populations while rebuilding livelihoods. Strategic outcomes 1, 2, and 3 contributed to Sustainable Development Goal (SDG) 2 (Zero Hunger), whereas strategic outcomes 4, 5, and 6 contributed to SDG 17 (Partnerships for the Goals).

Under strategic outcome 1, WFP provided unconditional food assistance and supplemental nutritional support to crisis-affected internal displaced populations (IDP) and host communities. Under strategic outcome 2, WFP enhanced resilience by supporting the establishment of productive assets for smallholder farmers and the creation of wells, gardens, and other community assets of benefit to agro-pastoral livelihoods. Strategic outcome 3 focused on addressing the nutritional needs of children, pregnant and breastfeeding women and girls, and other vulnerable groups by increasing access to nutritious food and quality care, as well as providing inter-personal social and behavioral change communication for enhanced nutritional outcomes at the household level.

Prior to the March 2023 elections, consistent WFP engagement with government partners under strategic outcomes 4 and 5 sustained momentum towards enhanced technical capacity and greater policy coherence to address the root causes of hunger. WFP-led common services under strategic outcome 6 supplied logistics coordination, emergency telecommunications, and air services essential to sustain the life-saving crisis response of humanitarian operations across north-east Nigeria.

Risk Management

As WFP Nigeria prepared to launch the second Nigeria CSP, operations continued in an environment marked by political uncertainty, a fiscal policy-induced cash crunch change, and multidimensional threats linked with violence and insecurity. Heightened social tensions ahead of Nigeria's presidential and general elections in March 2023 compounded existing operational risks due to insecurity in northeast and northwest Nigeria, posing obstacles to the continuity of WFP operations. However, WFP managed to maintain operations throughout this period

To ensure uninterrupted access to food for crisis-affected vulnerable people requiring food and nutrition assistance, WFP enhanced communication with local communities and government authorities, explaining the objectives of the transition and fostering widespread agreement on future strategic shifts. WFP pre-distributed food rations to prevent potential risk of opportunistic diversion or looting of supplies by individuals or groups taking advantage of political uncertainty. In crisis-affected communities where insecurity or civil unrest risked disrupting the timeliness of planned distribution cycles, WFP prepositioned food in advance to ensure the reliable flow of life-saving assistance to people in need.

Partnerships

In partnership with the Government of Nigeria, WFP supported sustained progress towards Sustainable Development Goal (SDG) 2 and 17, further advancing the six strategic outcomes agreed with the Government at the Country Strategic Plan (CSP) start in 2019. Strong support from the Government and the international community enabled WFP to reach over 1.2 million vulnerable girls, boys, women, and men during the final months of Nigeria's initial CSP.

To promote policy coherence and support the development of national strategies that address the root causes of hunger in Nigeria, WFP worked closely with leading government partners at the federal level, including the Ministry of Humanitarian Affairs and Poverty Alleviation, Ministry of Agriculture and Food Security, Ministry of Finance, and Ministry of Budget and Economic Planning. Nigeria's National Cash and Voucher Assistance Policy, Implementation Plan for Food System Transformation, and National Social Protection Policy were among the government strategies that advanced most significantly during this period with technical support from WFP.

WFP also strengthened continuing partnerships at the state level, especially for preventing and treating malnutrition in Borno, Yobe and Sokoto States, emergency preparedness and response, and the effective and efficient administration of safety nets. WFP supported the government-run facilities in these states tasked with treating malnutrition, helping them identify gaps and address priority requirements.

Community-based organisations with deep-field operational presence, experience and knowledge of local contexts continued to be essential to successfully implementing WFP operations. During this period, WFP expanded work with Nigeria-based non-governmental organisations that comprised 55 percent of cooperating partners holding field-level agreements with WFP. WFP support included training of cooperating partners in good practices for anti-fraud and anti-corruption and protection from sexual exploitation and abuse. WFP cooperating partners were selected through a comprehensive and competitive annual review and selection process that carefully evaluated the quality of each organisation's proposal, depth of operational presence in prioritised conflict-affected communities and understanding of community context and needs. The Centre for Community Development and Research Network (CCDRN) and Finpact Development Foundation (FINDEF) were among the notable local partners that maintained strong cooperation with WFP at the field level through the closing months of the CSP.

Partnerships with United Nations agencies leveraged the expertise of complementary mandates, enabling WFP to ensure efficient programme implementation and accelerate joint progress towards the SDGs. WFP worked closely with the United Nations Office of Humanitarian Affairs (OCHA), the International Organization for Migration (IOM) and the United Nations Children's Fund (UNICEF) to provide vital assistance. Dialogue with and funds mobilised from donor governments and private partners enabled WFP to coordinate more closely with UNICEF and the United Nations Food and Agriculture Organization (FAO) to deliver innovative and vital support to conflict-affected families and their communities through resilience, nutrition, and education programming.

CSP Financial Overview

Nigeria's first Country Strategic Plan (CSP), launched in January 2019 and originally planned for completion by December 2022, was extended to include the first two months of 2023. This extension aligned the closure of Nigeria's inaugural CSP with the start of a second CSP for 2023-2027 that was agreed upon with the Government and approved by WFP Executive Board in early 2023 for implementation starting in March 2023. Resources available during the first two months of 2023 met 45 percent of the planned needs (USD 77 million) across the first six strategic outcomes of the CSP. These resources were primarily composed of funds mobilised from donors near the end of 2022 and consequently carried over into the new year. Most of the resources expensed by WFP in January and February 2023 were used for emergency food assistance, accounting for 73 percent of direct operational costs.

The Global Commodity Management Facility (GCMF) enabled the purchase of local commodities during periods of favourable market prices. This pre-financing support enabled WFP to maintain food assistance based on forecasted and committed funding support from donors.

Annual CSP Financial Overview by Strategic Outcome (Amount in USD)

	Needs Based Plan	Implementation Plan	Available Resources	Expenditure
SR 1. Everyone has access to food	60,980,829	46,248,857	25,193,179	25,220,365
SO01: IDPs, returnees, refugees and local communities affected by crisis in Nigeria are able to meet their basic food and nutrition needs during and in the aftermath of shocks	60,980,829	46,248,857	25,193,179	25,220,365
Activity 01: Provide unconditional food assistance and incomegenerating activities to food-insecure IDPs, returnees, refugees and host communities affected by crises	50,076,214	40,603,540	27,002,589	27,002,589
Activity 02: Provide nutrition prevention and treatment packages to children 6-59 months, PLWG, other nutritionally vulnerable populations and persons with caring responsibilities	10,904,614	5,645,317	-1,809,410	-1,782,224
SR 2. No one suffers from malnutrition	1,915,206	685,780	802,065	802,065
SO03: Nutritionally vulnerable people in chronically food insecure areas have enhanced nutritional status in line with achieving national and global targets by 2025	1,915,206	685,780	802,065	802,065
Activity 04: Support improving the nutrition status of children, PLWG, adolescent girls and other nutritionally vulnerable groups (including people living with HIV) through an integrated malnutrition prevention package, including access to nutritious food			·	,
and quality care, social behavioural change communication and capacity strengthening	1,915,206	685,780	802,065	802,065

SR 3. Smallholders have improved food security and nutrition	1,423,765	2,109,425	3,385,468	3,385,468
SO02: Vulnerable populations in targeted areas become more resilient to shocks and are able to meet their basic food needs				
throughout the year	1,423,765	2,109,425	3,385,468	3,385,468
Activity 03: Provide conditional transfers to food-insecure persons, including women, young people and smallholders				
people and smallholders	1,423,765	2,109,425	3,385,468	3,385,468
SR 5. Countries have strengthened capacity to implement the SDGs				
	252,055	281,069	334,396	334,396
SO04: Federal, state and local actors have strengthened capacity to manage food security and nutrition programmes in line with national targets in the short,				
medium and long-term	252,055	281,069	334,396	334,396
Activity 05: Support the technical capacity of federal, state and local actors in information management systems, vulnerability assessment and mapping, monitoring and evaluation, safety net management, food technology				
and fortification, supply chains, nutrition and emergency preparedness and response, integrating gender considerations.	252,055	281,069	334,396	334,396
SR 6. Policies to support sustainable development are coherent		.		
	19,118	22,833	34,425	34,425
SO05: Government and partner efforts towards achieving Zero Hunger by 2030 are supported by effective and coherent policy				
frameworks	19,118	22,833	34,425	34,425
	•	<u>'</u>	,	

Activity 06: Support the Zero Hunger Forum and food and nutrition security coordination and advocacy in line with the recommendations of the zero				
hunger strategic review	19,118	22,833	34,425	34,425
SR 8. Sharing of knowledge, expertise and technology strengthen global partnership support to country efforts to				
achieve the SDGs	5,395,033	5,195,555	4,934,974	4,934,974
SO06: Humanitarian community is enabled to reach and operate in areas of humanitarian crisis throughout the year				
throughout the year	5,395,033	5,195,555	4,934,974	4,934,974
Activity 07: Provide common logistic services to government, United Nations and NGO partners to facilitate effective field				
operations	336,661	398,405	208,789	208,789
Activity 08: Provide common emergency telecommunications services to government, United Nations and NGO partners to facilitate effective field operations				
and provide for staff security	428,407	268,150	129,691	129,691
Activity 09: Provide humanitarian air services to all partners until appropriate alternatives are				
available.	4,529,278	4,528,999	4,596,492	4,596,492
Activity 10: Provide on-demand supply chain, information technology and guesthouse services to humanitarian and				
development partners	100,685	0	0	0
Total Direct Operational Costs	60.006.007	F4.F42.F22	24.604.500	24.744.605
	69,986,007	54,543,522	34,684,509	34,711,695
Direct Support Costs (DSC)				
	1,995,813	1,498,355	2,222,536	2,222,536

Total Direct Costs	71,981,821	56,041,878	36,907,045	36,934,231
Indirect Support Costs (ISC)	4,672,087	3,642,722	-2,730,954	-2,730,954
Grand Total	76,653,908	59,684,600	34,176,091	34,203,277

Programme performance

Strategic outcome 01: IDPs, returnees, refugees and local communities affected by crisis in Nigeria are able to meet their basic food and nutrition needs during and in the aftermath of shocks



1.1 million people supported monthly to meet at least 70 percent of their essential food needs



USD 17.7 million in cash-based transfers provided to stimulate recovery of local markets



37 percent increase in **gender parity** in decision-making for **household nutrition**

Under strategic outcome 1, this Country Strategic Plan (CSP) ending February 2023 addressed the life-saving food and nutrition needs of vulnerable internally displaced persons (IDPs), returnees and members of conflict-affected host communities by combining food assistance with programmes to prevent and treat malnutrition.

WFP provided context-appropriate, unconditional food assistance through in-kind food distributions, cash transfers or vouchers. Whilst tailoring the choice of transfer modalities to maximise the appropriateness of food assistance to local market conditions and the preferences expressed by community members, WFP provided nutritionally balanced monthly assistance to over 1.1 million vulnerable people.

All cash-based transfers were managed through SCOPE to ensure that assistance reached the right beneficiaries. WFP-issued SCOPE cards were equipped with biometric authentication as an additional measure to identify and prevent duplicate assistance.

In communities receiving in-kind food, WFP distributed 1,841 metric tonnes of supplementary specialised nutritious food to vulnerable households with children aged 6 to 59 months and pregnant and breastfeeding women and girls. For communities with functioning markets, WFP **increased access to nutritious diets** by allocating additional voucher points redeemable for locally produced fresh food. WFP monitored changing market conditions and the cash transfer values to ensure families requiring food assistance consistently received enough support to meet at least 70 percent of their essential food needs.

WFP food assistance and nutrition support remained flexible and gender sensitive. Anticipating the volatile socio-economic conditions that prevailed during the January and February pre-election period, WFP proactively reduced the risk that delivery of urgent food assistance would be disrupted by distributing double rations and voucher points in January sufficient to cover food needs through the end of February.

During the reporting period, WFP provided food and nutrition assistance to 1,205,918 beneficiaries, including 39 percent men and boys. WFP combined life-saving assistance with targeted social and behaviour change communication activities, promoting improved child and household care practices for better nutrition outcomes. The success of this inclusive approach is reflected in outcome monitoring data from the period showing that the percentage of supported households where decisions on the use of food assistance were made jointly by both women and men increased from 17.8 percent in 2019 to 55.6 percent before the end of the CSP.

WFP established field-level agreements with 14 national and 10 international organisations that worked as cooperating partners to implement food and nutrition activities in food-insecure communities across Borno, Adamawa, and Yobe States. Increased collaboration with national cooperating partners secured greater access to and acceptance by crisis-affected communities and helped ensure diversity and inclusion of the most vulnerable community members. WFP ensured efficient coordination with other humanitarian actors through active participation in the Food Security Cluster and Cash Working Group.

Limited access to people in need associated with insecurity and flooding remained among the primary challenges faced by WFP during the final months of this first CSP. Disruptions delayed deliveries of urgent food assistance to some communities. To help overcome these challenges, WFP prepositioned food and coordinated information management with national and international humanitarian organisations, the global emergency logistics team, governments, and

local authorities. Effective coordination helped WFP foster operational alignment among humanitarian actors while supporting fast, appropriate supply chain solutions responsive to the constantly evolving access challenges.

Food security outcome monitoring completed in 2022, near the end of this first CSP, found that the proportion of households reporting poor or borderline food consumption had increased by 12 percent compared to the same period in 2021. The increase can be attributed in part to food price inflation due to reduced harvests associated with severe flooding in 33 of Nigeria's 36 states in 2022, compounded by insecurity and macroeconomic pressures. The food security monitoring found that 67 percent of female-headed households were experiencing borderline to poor food consumption, while only 62 percent of male-headed households were experiencing borderline to poor food consumption.

CSP ACTIVITY	GAM MONITORING CODE
Provide unconditional food assistance and income-generating activities to food-insecure internally displaced persons, returnees, refugees and host communities affected by crises	4 - Fully integrates gender and age
Provide nutrition prevention and treatment packages to children aged 6–59 months, pregnant and lactating women and girls, other nutritionally vulnerable populations and persons with caring responsibilities	

Strategic outcome 02: Vulnerable populations in targeted areas become more resilient to shocks and are able to meet their basic food needs throughout the year



2,056 livestock and non-food items valued at USD 619,439 were provided to support resilient livelihoods



2,732 smallholder farmers trained in marketing and post-harvest handling to **enhance productivity**



Food assistance for assets supported the construction of **7 wells** and the cultivation of **45 hectares** of **communal**

During the last months of the initial Country Strategic Plan (CSP), crisis-affected households faced persistent and mounting hardships that affected their capacity to cope, further highlighting the immediate need for more sustainable and efficient solutions to break the vulnerability cycle. Under strategic outcome 2, WFP supported these vulnerable people through shock-responsive asset creation and livelihood interventions that helped to build or restore productive household and communal assets in targeted communities.

Interventions strengthened livelihoods while addressing food and nutrition insecurity among vulnerable households and their communities. Partnering with UNICEF, WFP delivered integrated resilience and social cohesion programming targeting two Local Government Areas, one in Borno State and the other in Yobe State. WFP provided a lifesaving, integrated and comprehensive nutrition package of high-impact services, including nutritious food via e-vouchers, in coordination with resilience and livelihoods support to women and children to support healthy growth and development in the 1,000 days between conception and a child's second birthday.

WFP also provided 6,500 vulnerable households with children aged 6 to 23 months and pregnant and breastfeeding women and girls with monthly cash-based transfers conditioned on participation in creating or rehabilitating communal or household assets that support enhanced livelihoods. WFP provided redeemable electronic voucher points that enabled recipients to obtain nutritious, locally produced fresh food, including milk, eggs, green leafy vegetables, fruit, and legumes, from retailers pre-approved by WFP.

To help empower communities to meet food needs throughout the year, WFP-supported vulnerable households constructed seven wells and cultivated 45 hectares of gardens that benefited 901 smallholder farmers. The wells ensured a reliable water source for irrigated farming and livestock and collectively cultivated communal gardens that produced vegetables, fruit, and other nutritious food. Mother-to-mother and father support groups, pregnant and lactating women and girls, and caretakers of children aged 6 to 23 months benefited from one-on-one and group counselling at facility and community levels. Additionally, 2,732 smallholder farmers received training on good agricultural practices and post-harvest training during the reporting period, to protect against post-harvest losses. Fifty-nine percent of these farmers were female, and 41 percent were male.

WFP also conducted a market assessment to improve the evidence base for activities to increase employment opportunities for youth and women in six northern states. The assessment explored existing and potential markets for mixed foods and identified opportunities for product expansion in locations with high market potential. It examined consumer response to value-added products and local consumption patterns. The results of the assessment helped identify pathways to improved products with the potential to increase smallholder farmer incomes, expand market access and diversify income sources for multiple actors along the value chain.

CSP ACTIVITY	GAM MONITORING CODE
Provide conditional transfers to food-insecure people, including women, young people and smallholders	4 - Fully integrates gender and age

Strategic outcome 03: Nutritionally vulnerable people in chronically food insecure areas have enhanced nutritional status in line with achieving national and global targets by 2025



80,800 children received supplementary **nutritious food** to support **recovery from moderate**



USD 268,846 transferred to support the nutritional needs of children and pregnant and breastfeeding women and girls



16 health care facilities and 39 staff supported to treat moderate acute malnutrition

WFP helped ensure access to nutrient-rich complementary foods and improved dietary diversity among children aged 6 to 23 months and pregnant and breastfeeding women and girls during the 1,000 days between conception and a child's second birthday, the critical window of opportunity to impact children's early cognitive and physical development positively. Undernutrition during pregnancy is a significant determinant of stunting due to its negative consequences for foetal growth.

From May 2022 to April 2023, nearly 6 million children aged 0 to 59 months in northeast and northwest Nigeria were acutely malnourished or at risk of acute malnutrition [1]. Of these, 1,623,130 children were projected to suffer from severe acute malnutrition (SAM) and 4,308,404 from moderate acute malnutrition (MAM). Another 511,890 pregnant and breastfeeding women were projected to be acutely malnourished and in need of nutrition intervention. The main factors contributing to acute malnutrition were inadequate quantity and quality of food consumption and poor health-seeking behaviour. Insecurity and population displacement exacerbated the negative impact of these key risk factors.

In response, WFP supplied monthly cash transfers using electronic vouchers to support improved consumption of nutrient-rich foods among 3,800 children aged 6 to 23 months and 5,223 pregnant and breastfeeding women and girls. Vouchers enabled recipients to access nutritious, locally available fresh foods from a specialised food basket that included milk, eggs, fish, green leafy vegetables, fruit, beans, groundnuts, or other legumes.

In coordination with similar activities under strategic outcome 2, WFP established mother-to-mother and father support groups to provide pregnant women and parents with children aged 0 to 23 months one-on-one and group counselling at facility and community levels. The support groups encouraged positive behavioural change and the adoption of optimal maternal and child feeding practices during the 1000-day window of opportunity. Participants received counselling on breastfeeding, sanitation and hygiene, complementary feeding practices, and other essential practices crucial for child survival, growth, and development. Group meetings typically comprised 12 to 15 members, including a lead parent tasked with facilitating the group's interaction. WFP and UNICEF worked together to strengthen community-based management of acute malnutrition (CMAM) across targeted communities. WFP provided treatment for moderate acute malnutrition or wasting. At the same time, UNICEF supported overall nutrition and health services within the same health facilities by providing an outpatient therapeutic programme for children with SAM. In alignment with the CMAM treatment protocol, WFP provided 80,800 children suffering from MAM with 100 g of ready-to-use supplementary food daily.

In collaboration with partners, WFP strengthened the screening and referral process for children 6-59 months with acute malnutritionthis involved house-to-house malnutrition screening conducted by community nutrition mobilisers (CNMs). Children identified as acutely malnourished were referred to the nearest treatment centres. The presence of CNMs and the training of caregivers has enhanced nutritional surveillance and sustained local capacity to address the urgent needs of children with SAM and MAM at the community level.

Food security outcome monitoring conducted at the end of the CSP found that the proportion of children aged 6-23 months receiving a minimum acceptable diet increased by 7.8 percent compared to the same period in 2021. However, when disaggregated by gender, this increase significantly favours boys. The results showed that the proportion of boys with a minimum acceptable diet increased by nine percent, while the same indicator for girls decreased by two percentage points.

CSP ACTIVITY	GAM MONITORING CODE
Support improving the nutrition status of children, pregnant and lactating women and girls, adolescents and other nutritionally vulnerable groups (including people living with HIV) through an integrated malnutrition prevention package, including access to nutritious food and high-quality care, social and behaviour change communication and capacity strengthening	4 - Fully integrates gender and age

Strategic outcome 04: Federal, state and local actors have strengthened capacity to manage food security and nutrition programmes in line with national targets in the short, medium and long-term





125 government staff trained in emergency preparedness and response

WFP technical support helped streamline procedures for national shock-responsive social protection

Four out of ten Nigerians live below the poverty line. Despite investment, efforts to lift people out of poverty often yield limited benefits because most jobs are in small household enterprises with limited growth potential. Crisis-affected people in north-eastern Nigeria are particularly vulnerable to hunger due to the destruction of livelihoods caused by the ongoing conflict.

WFP's response under Strategic Outcome 4 contributed to strengthening the capacity of Government actors to develop and manage food security and nutrition programmes, policies, strategies, and processes in support of Nigeria's progress toward achieving Zero Hunger by 2030. WFP's capacity and skills development support, provided through 12 technical assistance activities, benefited 125 government officials.

WFP began 2023 by co-convening a joint planning meeting with the Federal Ministry of Humanitarian Affairs and Poverty Alleviation (FMHAPA) to support the Government's implementation of the recently approved revised National Social Protection Policy for 2021-2025. Planned activities included WFP technical assistance to pilot test the shock-responsive social protection framework by FMHAPA departments and related government agencies. WFP also supported the government's plans to strengthen the capacity of emergency responders in disaster risk and mitigation, contingency planning, and preparedness. These efforts helped improve Nigeria's score on WFP's Index, which measures countries' comparative emergency preparedness capacity.

During the reporting period, WFP facilitated the transfer of computer equipment to enable management information systems for social protection programmes in Sokoto State. The digitisation of Sokoto's social protection programme delivery system has helped to increase transparency and accountability. This initiative was made possible through a joint UN SDG project funded by the Office of the United Nations Secretary-General.

WFP's technical assistance in early 2023 also included co-facilitation of the food systems working group and review of related initiatives to advance food systems transformation in Nigeria. Workshops and stakeholder meetings, in close coordination with FMHAPA, supported the merging of parallel national coordination mechanisms - food systems transformation pathways and shock-responsive social protection - into a single coherent standard operating procedure for shock-responsive social protection.

WFP GENDER AND AGE MARKER

CSP ACTIVITY Support the technical capacity of federal, state and local actors in information management systems, vulnerability assessment and mapping, monitoring and evaluation, safety net management, food technology and fortification, supply chains, nutrition and emergency preparedness and response, integrating gender

Strategic outcome 05: Government and partner efforts towards achieving Zero Hunger by 2030 are supported by effective and coherent policy frameworks



WFP supported **Government** preparations for its presentation at the **Global Food Systems Summit**



Enhanced the operational links to the home-grown school feeding policy within 3 national policies



WFP provided **technical support** to finalise the **national cash** and **voucher** assistance policies

In collaboration with WFP and other stakeholders, Nigeria is developing national strategies for a more integrated humanitarian-development-peace (triple-nexus) approach and taking essential steps to improve the coherence of policy frameworks that support the country's goal to achieve zero hunger by 2030.

Under Strategic Outcome 5, WFP encouraged the improved alignment of food and nutrition activities with Nigeria's medium- and long-term priorities. In January and February, WFP helped the Government integrate policies, strategies, implementation, and action plans not previously part of the national approach.

WFP also supported the Government in establishing an inter-ministerial food systems coordination unit, headed by the Federal Ministry of Budget and National Planning, with active involvement of the Federal Ministry of Agriculture and Food Security and Federal Ministry of Industry, Trade and Investment. The Government's presentation in Rome at the Global Food Systems Summit was well-covered by the public media, delivering strong evidence of the collaborative multi-stakeholder effort.

A 19-member multi-sectoral committee supported by WFP contributed to the national home-grown school feeding policy by enhancing operational links between national policies for food and nutrition, agricultural technology and innovation, and the development of small and medium enterprises. This policy provides the framework, resources, and accountability mechanisms to improve the effectiveness and sustainability of Nigeria's National Home-Grown School Feeding Programme so that it can be institutionalised, promoting long-term sustainability.

WFP furthered efforts initiated by a WFP-assigned technical expert in 2022 by supporting the government to finalise the national cash and voucher assistance policy in consultation with stakeholders. The cash and voucher policy improves coordination between social protection and assistance to Nigeria's most vulnerable, food-insecure people. WFP also supported the sustainable enrolment of vulnerable people in underserved and hard-to-reach areas into the national identification system.

CSP ACTIVITY	GAM MONITORING CODE
Support Zero Hunger Forum, and food and nutrition security coordination and advocacy in line with the recommendations of the Zero Hunger Strategic Review.	N/A

Strategic outcome 06: Humanitarian community is enabled to reach and operate in areas of humanitarian crisis throughout the year



The United Nations Humanitarian
Air Service (UNHAS) flew 2 medical
evacuation flights and transported
6.816 humanitarian workers



The Emergency Telecommunication
Sector (ETS) provided
telecommunications and connectivity
services to 1,048 users



Logistics Sector warehouses stored 1,607 metric tons of cargo for 14 humanitarian organizations

First activated in 2016, the Logistics Sector, Emergency Telecommunication Sector (ETS), and the United Nations Humanitarian Air Service (UNHAS) continued as service providers of last resort through to the end of this Country Strategic Plan (CSP) in February 2023. The common services provided are safe, timely, and efficient, internet and security communications, as well as storage and transport for humanitarian personnel and cargo. Insecurity and infrastructure challenges along main supply routes and growing humanitarian needs across northeast Nigeria increased demand for these essential WFP-led common services.

The **Logistics Sector** supports humanitarian actors with common storage and transport services where local capacity is absent, easing constraints that impede the delivery of humanitarian assistance. It ensures leadership and coordination through forums that proactively discuss and address emerging logistics bottlenecks. The Sector's information management services provide up-to-date access to constraint maps, snapshots, and operational overviews. The Sector also loans mobile storage units, prefabs, generators, and other logistics equipment to partners and government agencies and supports their installation and maintenance.

In the last two months of this CSP, the Sector had loaned 32 mobile storage units and four prefabs. Humanitarian logistics training provided to 20 humanitarian workers strengthened their organisational capacity for improved humanitarian response and greater sustainability. The Sector provided common logistics services to 24 partners.

The **ETS** provides humanitarian actors in Damaturu, Maiduguri, Yola, and eight humanitarian hubs of Borno State with security and voice communications, IT helpdesk, internet connectivity, coordination, and information management services. It also maintains an automated electronic dashboard that supports real-time service monitoring, rapid response, and remote adjustment of equipment settings.

In January and February 2023, 1,048 humanitarian workers from 82 non-governmental organisations and United Nations agencies were users of ETS-provided security communications and internet connectivity services. The ETS trained 43 responders to use handheld, mobile, and base radios. It produced monthly information management products, including dashboards, situation reports, infographics, and fact sheets to inform users about its operations. The ETS also monitored performance and collected user feedback to improve service quality through working groups, inter-sector forums, field missions, and training events.

UNHAS, which operates from 11 airfield locations in northeastern Nigeria, facilitates the air transport of passengers and cargo for humanitarian actors, including non-governmental organisations, United Nations agencies, donors, and diplomatic missions, who are providing life-saving assistance to people in need. In January and February 2023, UNHAS fixed- and rotary-wing aircraft carried 6,816 passengers from 105 user organisations, meeting 88 percent of requests with seats provided on the day of travel requested. UNHAS conducted two medical evacuation flights, providing rapid and safe evacuation from remote locations using the UNHAS helicopter equipped with paramedic support on board. UNHAS also delivered 49.78 metric tonnes of air cargo containing essential humanitarian supplies. The airlift included special flights to Rann, where severe flooding had made road access difficult. Updated cargo procedures and improved cargo handling processes supported increased efficiency.

CSP ACTIVITY	GAM MONITORING CODE
Provide common logistic services to government, UN and NGO partners, to facilitate effective field operations.	N/A
Provide common emergency telecommunications services to government, United Nations and NGO partners to facilitate effective field operations and provide for staff security	N/A
Provide humanitarian air services to all partners until appropriate alternatives are available	N/A

Cross-cutting results

Progress towards gender equality

Improved gender equality and women's empowerment among WFP-assisted population

The humanitarian crisis across north-east and north-west Nigeria disproportionately affects women and girls, impeding progress towards gender equality in livelihoods, access to decision-making, and resilience. While comprehensive gender-disaggregated data on food insecurity is lacking, evidence from WFP operations and analysis of the context underscores the significant challenges women face in addressing food insecurity.

Poor health and limited access to reproductive health and HIV/AIDS services hamper the fight against malnutrition. Structural, institutional, and sociocultural gender inequalities limit women's land rights and opportunities to participate in the agricultural economy. According to a recent survey recognised by the Central Bank of Nigeria, in 2023 only 47 percent of women had access to transaction accounts, savings, remittances, credit, and other regulated financial services [1]. The limited progress was despite growth in women's formal financial inclusion, from 56 percent in 2020 to 64 percent in 2023. The International Labour Organisation reports that in 2022, Nigeria's women remained over-represented in vulnerable employment, with 74 percent of employed women engaged in informal, low-paying jobs compared to 48 percent of men [2].

During this first Country Strategic Plan (CSP), WFP applied a three-pronged strategy to improve access to resources and control over decisions that shape food security through gender mainstreaming, implementing gender transformative livelihoods activities, and strengthening the capacity of government institutions to design gender-sensitive social protection policies and programmes.

Launched in 2021, the Gender Transformation Programme (GTP) set out a plan to increase WFP's capacity to integrate gender into all programmes, structures, and operations in Nigeria. A final assessment of the GTP's results found that by February 2023, WFP had met 36 of the 39 thematic benchmarks for improved gender integration in Nigeria. These included the mandatory inclusion of gender budget lines and reporting requirements in field-level agreements between WFP and its partners. WFP also took steps to ensure that the voices of women were included in community engagement in the design, monitoring and implementation of activities.

The CSP further integrated activities to promote gender parity in food production. WFP-supported nutrition-specific social and behavioural change communication reached 1.2 million people across 24 LGAs and encouraged village savings and loan associations to support sustainable livelihoods. These groups - established in 105 communities across the northeast and composed mainly of women - demonstrated improved financial literacy and inclusion by accumulating over USD 11,000 in savings to be used as investment capital.

Following these interventions, the proportion of households served by WFP where decisions on the use of food assistance provided through food, cash and vouchers were jointly made by both women and men increased to 55.6 percent by the end of 2022, from the 17.8 percent baseline in 2019.

Building from the Gender Transformation Programme (GTP) and leveraging the technical capacity of a dedicated gender officer, WFP is well-positioned to strengthen commitments to advancing gender equality through the new CSP. With intensified efforts to generate gender-disaggregated data and apply insights, WFP will continue progressing toward improved gender-sensitive management oversight, accountability, and programme design.

Protection and accountability to affected populations

Affected populations are able to benefit from WFP programmes in a manner that ensures and promotes their safety, dignity and integrity. Affected populations are able to hold WFP and partners accountable for meeting their hunger needs in a manner that reflects their views and preferences

The security situation in the northeast states of Borno, Adamawa and Yobe (BAY) remained volatile throughout 2019 and into the first two months of 2023, with ongoing conflict activity between the Government of Nigeria and non-state armed groups (NSAGs), as well as between NSAGs. There was a persistent trend for NSAGs to unlawfully stop, attack, abduct and kill civilians, particularly while they were engaging in livelihood activities, creating significant protection risks for an already highly vulnerable population. The conflict had a disastrous but differential impact on women, men, boys, and girls. Girls had less access to education than boys. In contrast, girls and women were at greater risk of sexual violence and abuse (such as child/forced marriage, teenage pregnancy, and trafficking, and were more likely to engage in sex in exchange for goods and services). Young boys remained at greater risk of forced recruitment by militia groups. In comparison, young women and girls remained at greater risk of recruitment or abduction for use as suicide bombers, often with their babies [1]. Significant conflict activity also challenged the delivery of humanitarian assistance and protection, resulting in a persistently narrow humanitarian space.

Through its commitment to mainstreaming protection and accountability, WFP ensures affected populations, including displaced persons, host communities, and returnees, enjoy their right to food security, nutrition, and safe and meaningful access to assistance.

This was done in part through protection and gender assessments that identified harmful coping strategies among vulnerable crisis-affected people, triggered in part by protracted and periodic displacements, Government-led camp closures (sometimes to less secure environments), insufficiency of humanitarian assistance to meet household requirements for food and other needs, lingering hardship from the economic recession that was triggered by the COVID-19 pandemic and high inflation. These harmful coping strategies included, but were not limited to, the sale of productive assets, begging, child labour and transactional sex. Identifying these protection risks throughout the previous Country Strategic Plan (CSP) period led to the implementation of mitigation measures suggested by affected communities during consultations.

Training to partners on protection, accountability to affected population, complaint, and feedback mechanisms (CFM) and protection from sexual exploitation and abuse continued throughout the reporting period, including training conducted at the start of 2023 as part of the onboarding procedure for 86 participants from 27 cooperating partners. Collaborating with the Christian Blind Mission, WFP provided cooperating partners with inclusion training to better integrate the needs of people with disabilities. WFP also worked with community-based protection groups to promote transparency, accountability, and local participation across CSP activities. WFP further provided cooperating partners with sensitisation messages about sexual exploitation and abuse, fraud awareness and reporting.

Before upgrading and relaunching its hotline in 2022, WFP, as part of efforts to standardise and enhance the functionality of its help and feedback desks, which remain a crucial source of feedback, particularly in areas with no mobile network coverage and the hard-to-reach regions, embarked on a helpdesk digitisation initiative which sought to improve overall cases handling procedures at the field level, ensure conformity with WFP's personal data protection and privacy standards, harmonise and integrate data from various feedback sources in a comprehensive database. MODA, WFP's mobile or web data collection platform, was leveraged for the initiative, and several training sessions were organised to introduce the new tools and review the feedback process flow at the helpdesks to facilitate timely actioning of cases. Moreover, colleagues were sensitised and encouraged to support the transition and provide guidance to CPs where necessary.

In a bid to ensure that CFM frontline actors, especially CFM call operators, are well equipped to manage and address feedback raised by affected population while at the same time receiving support to preserve their mental health and psychosocial well-being, training on Mental Health and Psychosocial Support (MHPSS) was organised in February. The training further aimed to strengthen their ability to handle highly sensitive and confidential cases relating to child protection and gender-based violence when reported through the hotline or other CFM channels.

Overall, 11,066 items of feedback were processed through the diverse but complementary CFM channels, comprised of helpdesks managed by cooperating partners (4,884; 44 percent), the toll-free hotline (4,672; 42 percent) and other

sources such as dedicated email (1,510; 14 percent) from January to February 2023.

Positive feedback (30 percent) was the second highest proportion of feedback, which included compliments, recounts, and success stories of the positive impact of the various forms of WFP's assistance on beneficiaries - some citing improved food consumption and diets of their households, healthier babies owing to consumption of nutritious supplements and ability to meet other essential needs of their household with cash and livelihoods assistance. The most positive feedback was relayed through the hotline.

Nearly a fifth (17 percent) of feedback was made up of requests for information/assistance, which were received mainly through the hotline. These were primarily enquiries on March distribution dates. Notably, households affected by floods or scaled down continued to reach out to WFP for urgent assistance and reinstatement, in addition to general enquiries on eligibility criteria to access WFP's assistance, the use of payment instruments, WFP's presence and activities.

The lowest proportion of feedback (<1 percent) was negative feedback/complaints made up of reports from people living with disabilities in Maiduguri being marginalised, in addition to complaints of high food prices at retailers' shops when compared with standard market prices in Gwoza, Damboa and Mafa. Other complaints came from beneficiaries of livelihood activities in Yola South who were missing equipment to carry out their activities, such as cages, medication for goats and water pumps.

Environment

Targeted communities benefit from WFP programmes in a manner that does not harm the environment

Like the Sahelian savannah's adjoining lands, northeast Nigeria is vulnerable to prolonged dry spells and land degradation linked to climate change. Reduced harvests due to severe flooding in 2022 across 33 of Nigeria's 36 states, compounded with insecurity and macroeconomic pressure, caused a surge in food prices, driving hunger and causing increased resort to unsustainable negative coping mechanisms by people struggling with food insecurity.

WFP's livelihoods initiatives apply climate-smart approaches to support greater resilience of crisis-affected households. Using the environmental and social risks screening tool, WFP screened six proposed activities to identify and mitigate risks of causing social or environmental harm.

This Country Strategic Plan (CSP) concluded in February 2023 and integrated natural resource management in collaboration with crisis-affected communities through asset-creation activities. Participants planted and nurtured 247,770 tree seedlings of nutritional and economic value and dug seven shallow wells to support the environmental resilience of pastoral livelihoods. The creation of the shared shallow wells supported increased social cohesion within the communities. WFP also supported dry season farming for households impacted by the 2022 flooding and other vulnerable people by providing improved varieties of maize and other early maturing crops to offset losses. Food security outcome monitoring completed towards the end of this CSP found that the number of households reporting positive environmental benefits from assets created by WFP activities increased by 27 percent compared to 2021 results and was 35 percent higher than in 2020.

With these water conservation and afforestation efforts, WFP operations facilitated innovative, cost-effective, and environmentally sustainable solutions, including energy-efficient stoves to reduce deforestation, water systems to control flooding, and solar boreholes to supply water for micro-irrigation schemes.

Across the implementation period of the CSP (January 2019 - February 2023), WFP continued to strengthen environmental and social safeguards in its facilities. Improvements included greater energy efficiency, better waste management, reduced water consumption and best practices for sustainable procurement. WFP also implemented measures for sustainable infrastructure design and environmental protection, including the use of motion sensors to save energy, sensor faucets and water flow meters to improve water conservation and reduce water consumption, and drinking water dispensers to eliminate waste from disposable water bottles. Leading by example, WFP helped raise staff awareness in energy-saving practices and environmental sustainability.

Data Notes

Overview

[1] The International Organization for Migration (IOM). Nigeria - North-Central and North-West Displacement Report 11 (March 2023).

https://dtm.iom.int/reports/nigeria-north-central-and-north-west-displacement-report-11-march-2023

[2] The International Organization for Migration (IOM). Nigeria - North-East - Mobility Tracking Round 44 IDP and Returnee Atlas (April 2023).

https://dtm.iom.int/reports/nigeria-north-east-mobility-tracking-round-44-idp-and-returnee-atlas-april-2023

Context and Operations

[1] The International Organization for Migration (IOM). Nigeria - North-Central and North-West Displacement Report 11 (March 2023).

https://dtm.iom.int/reports/nigeria-north-central-and-north-west-displacement-report-11-march-2023

[2] The International Organization for Migration (IOM). Nigeria - North-East - Mobility Tracking Round 44 IDP and Returnee Atlas (April 2023).

https://dtm.iom.int/reports/nigeria-north-east-mobility-tracking-round-44-idp-and-returnee-atlas-april-2023

[3] Food Security Cluster Nigeria. Cadre Harmonisé for Identification of Food and Nutrition Insecurity Risk Areas and Vulnerable Populations in 26 States and Federal Capital Territory (FCT) of Nigeria, March 2023. https://fscluster.org/nigeria/document/fiche-cadre-harmonise-identification

[4] WFP. Evaluation of Nigeria WFP Country Strategic Plan 2019-2022. January 2023. https://www.wfp.org/publications/evaluation-nigeria-wfp-country-strategic-plan-2019-2022

CSP Financial Overview

Note for the variation in Available Resources and Expenditures: The Country Strategic Plan (CSP) ended in February 2023 and any available balances were migrated to the new CSP 2.0 than commenced from March 2023. At the same time, the closed CSP 1.0 had open commitments that continued to be actualised, hence the small difference between the available resources and expenditures

Strategic outcome 03

[1] Integrated Food Security Phase Classification (IPC). Northwest and Northeast Nigeria – Acute Malnutrition Analysis May 2022-April 2023 (November 2022).

 $https://www.ipcinfo.org/fileadmin/user_upload/ipcinfo/docs/IPC_Nigeria_Acute_Malnutrition_May22_April23_Report.pdf$

[2] Under the planning stage of the Budget Review 3 (A two-month extension of the CSP) planning figures for the prevention of stunting are captured under the prevention of acute malnutrition). 80,000 people including 40,000 children and 40,000 women were planned for the prevention of stunting

Progress towards gender equality

[1] Enhancing Financial Innovation and Access. A2F 2023 Survey - Key Highlights. Available at: https://a2f.ng/a2f-2023-survey-key-highlights

[2] International Labour Organization (ILO). Data Explorer, Nigeria, Labour force participation rate. Available at: https://ilostat.ilo.org/data/country-profiles

Protection and accountability to affected populations

 $\hbox{\cite{thm:protection Reports. ReliefWeb Response. Available at: https://response.reliefweb.int/nigeria/protection/reports.}$

Environment

Environmental and social risk screening was only undertaken for Activity 3 $\,$

Annex

Reporting on beneficiary information in WFP's annual country reports

To produce estimates of the total number of unique beneficiaries WFP has assisted yearly, the data from all activities and transfer modalities must be adjusted to eliminate overlaps and add new beneficiaries. Further background information is provided in the summary tables annex of the ACR.

The final estimated number of beneficiaries assisted in each country is validated by country offices and entered in COMET at the end of every year:

- the total number of beneficiaries, which is the sum of all direct beneficiaries reached under all country level activities, based on the adjusted totals that seek to eliminate overlap;
- the total number of beneficiaries receiving food transfers, cash-based transfers and commodity vouchers or capacity strengthening, the sum of all direct beneficiaries reached under the activities for each of these transfer modalities, based on the adjusted estimates that seek to eliminate overlap;
- the total number of beneficiaries assisted under each programme area, the sum of all direct beneficiaries reached under WFP's eight programme areas at the country level;
- the number of schoolchildren assisted under school-based programmes, the sum of all participants assisted under the school-based programmes, adjusted to exclude overlaps and activity supporters such as teachers and cooks.

Although WFP conducts quality assurance to provide beneficiary data which are as accurate as possible, numerous challenges remain regarding data collection, verification, entry and processing. Beneficiary numbers in ACRs should be considered "best estimates", subject to over- and under- estimation.

Figures and Indicators

Beneficiaries by Sex and Age Group

Beneficiary Category	Gender	Planned	Actual	% Actual vs. Planned
Total Beneficiaries	male	675,102	469,788	70%
	female	1,168,790	736,130	63%
	total	1,843,892	1,205,918	65%
By Age Group				
0-23 months	male	161,444	78,935	49%
	female	178,395	87,148	49%
	total	339,839	166,083	49%
24-59 months	male	96,139	72,700	76%
	female	97,803	73,969	76%
	total	193,942	146,669	76%
5-11 years	male	108,729	86,544	80%
	female	102,930	81,928	80%
	total	211,659	168,472	80%
12-17 years	male	84,084	66,927	80%
	female	71,036	56,542	80%
	total	155,120	123,469	80%
18-59 years	male	191,363	138,142	72%
	female	692,531	415,772	60%
	total	883,894	553,914	63%
60+ years	male	33,343	26,540	80%
	female	26,095	20,771	80%
	total	59,438	47,311	80%

Beneficiaries by Residence Status

Residence Status	Planned	Actual	% Actual vs. Planned
Resident	73,756	813,995	1104%
Returnee	774,435	30,148	4%
IDP	995,701	361,775	36%

Beneficiaries by Programme Area

Programme Area	Planned	Actual	% Actual vs. Planned
Asset Creation and Livelihood	0	32,905	-

Programme Area	Planned	Actual	% Actual vs. Planned
Malnutrition prevention programme	322,960	104,462	32%
Malnutrition treatment programme	71,216	80,800	113%
Unconditional Resource Transfers	1,449,716	1,117,212	77%

Annual Food Transfer (mt)

Commodities	Planned Distribution (mt)	Actual Distribution (mt)	% Actual vs. Planned
Everyone has access to food			
Strategic Outcome 01			
Beans	3,914	2,704	69%
Corn Soya Blend	4,741	878	19%
lodised Salt	196	135	69%
LNS	0	35	-
Ready To Use Supplementary Food	427	358	84%
Sorghum/Millet	13,700	10,770	79%
Vegetable Oil	1,544	1,016	66%

Annual Cash Based Transfer and Commodity Voucher (USD)

Modality	Planned Distribution (CBT)	Actual Distribution (CBT)	% Actual vs. Planned							
Strategic result 01: Everyone has access to food										
Strategic Outcome 01										
Value Voucher	14,352,284	18,217,729	127%							
Cash	10,563,210	0	0%							
Strategic result 02: No one suffers	from malnutrition									
Strategic Outcome 03										
Value Voucher	0	268,846	-							
Cash	1,104,000	0	0%							
Strategic result 03: Smallholders ha	ave improved food security and nutri	tion								
Strategic Outcome 02										
Cash	0	648,302	-							

Strategic Outcome and Output Results

Strategic Outcome 01: IDPs, returnees, ref are able to meet their basic food and nutr	Crisis Respo	nse								
Output Results										
Activity 01: Provide unconditional food ass and host communities affected by crises	Activity 01: Provide unconditional food assistance and income- generating activities to food-insecure IDPs, returnees, refugees and host communities affected by crises									
Detailed Indicator	Beneficiary Group	Sub Activity	Unit of measure	Planned	Actual					

A.1: Beneficiaries receiving cash-based transfers	All	General Distribution	Female Male Total	865,480 584,236 1,449,716	399,624 269,764 669,388
A.1: Beneficiaries receiving food transfers	All	General Distribution	Female Male Total	865,480 584,236 1,449,716	267,350 180,474 447,824
A.2: Food transfers			MT	21,137	14,548
A.3: Cash-based transfers			US\$	22,006,694	17,704,218

Activity 02: Provide nutrition prevention and treatment packages to children 6-59 months, PLWG, other nutritionally vulnerable populations and persons with caring responsibilities

Detailed Indicator	Beneficiary Group	Sub Activity	Unit of measure	Planned	Actual
A.1: Beneficiaries receiving cash-based transfers	Children	Prevention of acute malnutrition	Female Male Total	62,585 56,398 118,983	5,352 4,822 10,174
A.1: Beneficiaries receiving cash-based transfers	Pregnant Breastfeeding Women and Girls	Prevention of acute malnutrition	Female Total	163,977 163,977	6,784 6,784
A.1: Beneficiaries receiving food transfers	Children	Prevention of acute malnutrition	Female Male Total	62,585 56,398 118,983	14,410 12,985 27,395
A.1: Beneficiaries receiving food transfers	Children	Treatment of moderate acute malnutrition	Female Male Total	36,748 34,468 71,216	41,693 39,107 80,800
A.1: Beneficiaries receiving food transfers	Pregnant Breastfeeding Women and Girls	Prevention of acute malnutrition	Female Total	163,977 163,977	51,086 51,086
A.2: Food transfers			MT	3,385	1,348
A.3: Cash-based transfers			US\$	2,908,800	513,511

	Output Results			
Activity 01: Provide unconditional food as and host communities affected by crises	sistance and income- generating activities	to food-insecure II	OPs, returnee	es, refugees
Output indicator	Detailed indicator	Unit of measure	Planned	Actual
A: Food-insecure IDPs, returnees, refugees at and nutrition needs	nd local communities affected by crises receiv	ve food assistance th	nat meets thei	r basic food
General Distribution				
A.7: Number of retailers participating in cash-based transfer programmes	A.7.1: Number of retailers participating in cash-based transfer programmes	retailer	241	270
B: Food-insecure IDPs, returnees, refugees at and nutrition needs	nd local communities affected by crises receiv	ve food assistance th	nat meets thei	r basic food
General Distribution				
B.1: Quantity of fortified food provided	B.1.1: Quantity of fortified food provided	MT	1,781	9,951
B.2: Quantity of specialized nutritious foods provided	B.2.1: Quantity of specialized nutritious foods provided	MT	1,781	1,841
C: Food-insecure crisis-affected people receivincome-generation support that promote the	ving food assistance, especially women and ac eir self-reliance and access to markets	dolescents, benefit f	rom skills trai	ning and
General Distribution				
C.5*: Number of capacity strengthening initiatives facilitated by WFP to enhance national food security and nutrition stakeholder capacities (new)	C.5*.1: Number of technical assistance activities provided	unit	0	84

CEX. Number of sanasity strength anima				
C.5*: Number of capacity strengthening initiatives facilitated by WFP to enhance national food security and nutrition stakeholder capacities (new)	C.5*.2: Number of training sessions/workshop organized	training session	1	1
E*: Food-insecure IDPs, returnees, refugees a and nutrition needs	and local communities affected by crises receiv	ve food assistance t	hat meets thei	r basic food
General Distribution				
E*.4: Number of people reached through interpersonal SBCC approaches	E*.4.1: Number of people reached through interpersonal SBCC approaches (male)	Number	0	562,878
E*.4: Number of people reached through interpersonal SBCC approaches	E*.4.2: Number of people reached through interpersonal SBCC approaches (female)	Number	0	697,510
Activity 02: Provide nutrition prevention a vulnerable populations and persons with o	nd treatment packages to children 6-59 mc caring responsibilities	onths, PLWG, othe	r nutritionally	′
Output indicator	Detailed indicator	Unit of measure	Planned	Actual
	lactating women and girls (PLWG) and other nind accompanying behavioral change commur	_		
Prevention of acute malnutrition				
A.6: Number of institutional sites assisted	A.6.11: Number of institutional sites assisted	site	17	17
by crises receive specialized nutritious food a	lactating women and girls (PLWG) and other n and accompanying behavioral change commur			
Prevention of acute malnutrition				
B.1: Quantity of fortified food provided	B.1.1: Quantity of fortified food provided	MT	1,397	1,199
B.2: Quantity of specialized nutritious foods provided	B.2.1: Quantity of specialized nutritious foods provided	MT	103	82
Treatment of moderate acute malnutrition				
	D 2 4. O	NAT.	4 0 6 4	
B.2: Quantity of specialized nutritious foods provided	B.2.1: Quantity of specialized nutritious foods provided	MT	1,864	1,651
provided C: Children aged 6–59 months, pregnant and		nutritionally vulnera	ble population	s affected
provided C: Children aged 6–59 months, pregnant and	foods provided lactating women and girls (PLWG) and other n	nutritionally vulnera	ble population	s affected
provided C: Children aged 6–59 months, pregnant and by crises receive specialized nutritious food a	foods provided lactating women and girls (PLWG) and other n and accompanying behavioral change commun	nutritionally vulnera	ble population	s affected
provided C: Children aged 6–59 months, pregnant and by crises receive specialized nutritious food a Prevention of acute malnutrition C.4*: Number of people engaged in capacity strengthening initiatives facilitated by WFP to enhance national food security and	foods provided lactating women and girls (PLWG) and other named accompanying behavioral change community. C.4*.1: Number of government/national partner staff receiving technical assistance	nutritionally vulnera	ble population ent and treat m	s affected alnutrition
provided C: Children aged 6–59 months, pregnant and by crises receive specialized nutritious food a Prevention of acute malnutrition C.4*: Number of people engaged in capacity strengthening initiatives facilitated by WFP to enhance national food security and nutrition stakeholder capacities (new)	foods provided lactating women and girls (PLWG) and other named accompanying behavioral change community. C.4*.1: Number of government/national partner staff receiving technical assistance	nutritionally vulnera	ble population ent and treat m	s affected alnutrition
provided C: Children aged 6–59 months, pregnant and by crises receive specialized nutritious food a Prevention of acute malnutrition C.4*: Number of people engaged in capacity strengthening initiatives facilitated by WFP to enhance national food security and nutrition stakeholder capacities (new) Treatment of moderate acute malnutrition C.4*: Number of people engaged in capacity strengthening initiatives facilitated by WFP to enhance national food security and nutrition stakeholder capacities (new) E*: Children aged 6–59 months, pregnant and	foods provided lactating women and girls (PLWG) and other nand accompanying behavioral change communated accompanying behavioral change communated accompanying behavioral change communated accompanying behavioral change communated accompanying behavioral assistance and training C.4*.1: Number of government/national partner staff receiving technical assistance	nutritionally vulnera nications that preve Individual Individual	able population ant and treat m 570 450 rable populatio	s affected alnutrition 166 234 ns affected
provided C: Children aged 6–59 months, pregnant and by crises receive specialized nutritious food a Prevention of acute malnutrition C.4*: Number of people engaged in capacity strengthening initiatives facilitated by WFP to enhance national food security and nutrition stakeholder capacities (new) Treatment of moderate acute malnutrition C.4*: Number of people engaged in capacity strengthening initiatives facilitated by WFP to enhance national food security and nutrition stakeholder capacities (new) E*: Children aged 6–59 months, pregnant and	foods provided lactating women and girls (PLWG) and other nand accompanying behavioral change communated accompanying behavioral change and training C.4*.1: Number of government/national partner staff receiving technical assistance and training	nutritionally vulnera nications that preve Individual Individual	able population ant and treat m 570 450 rable populatio	s affected alnutrition 166 234 ns affected
provided C: Children aged 6–59 months, pregnant and by crises receive specialized nutritious food a Prevention of acute malnutrition C.4*: Number of people engaged in capacity strengthening initiatives facilitated by WFP to enhance national food security and nutrition stakeholder capacities (new) Treatment of moderate acute malnutrition C.4*: Number of people engaged in capacity strengthening initiatives facilitated by WFP to enhance national food security and nutrition stakeholder capacities (new) E*: Children aged 6–59 months, pregnant and by crises receive specialized nutritious food a	foods provided lactating women and girls (PLWG) and other nand accompanying behavioral change communated accompanying behavioral change and training C.4*.1: Number of government/national partner staff receiving technical assistance and training	nutritionally vulnera nications that preve Individual Individual	able population ant and treat m 570 450 rable populatio	s affected alnutrition 166 234 ns affected
provided C: Children aged 6–59 months, pregnant and by crises receive specialized nutritious food a Prevention of acute malnutrition C.4*: Number of people engaged in capacity strengthening initiatives facilitated by WFP to enhance national food security and nutrition stakeholder capacities (new) Treatment of moderate acute malnutrition C.4*: Number of people engaged in capacity strengthening initiatives facilitated by WFP to enhance national food security and nutrition stakeholder capacities (new) E*: Children aged 6–59 months, pregnant and by crises receive specialized nutritious food and Prevention of acute malnutrition E*.4: Number of people reached through	foods provided lactating women and girls (PLWG) and other nand accompanying behavioral change communated accompanying behavioral change communated accompanying behavioral change communated accompanying technical assistance and training C.4*.1: Number of government/national partner staff receiving technical assistance and training d lactating women and girls (PLWG) and other and accompanying behavioral change communated accompanying behavioral change communications.	nutritionally vulnera nications that preve Individual Individual nutritionally vulner nications that preve	able population ent and treat m 570 450 rable population ent and treat m	s affected alnutrition 166 234 ns affected alnutrition
provided C: Children aged 6–59 months, pregnant and by crises receive specialized nutritious food a Prevention of acute malnutrition C.4*: Number of people engaged in capacity strengthening initiatives facilitated by WFP to enhance national food security and nutrition stakeholder capacities (new) Treatment of moderate acute malnutrition C.4*: Number of people engaged in capacity strengthening initiatives facilitated by WFP to enhance national food security and nutrition stakeholder capacities (new) E*: Children aged 6–59 months, pregnant and by crises receive specialized nutritious food a Prevention of acute malnutrition E*.4: Number of people reached through interpersonal SBCC approaches E*.4: Number of people reached through	foods provided lactating women and girls (PLWG) and other nand accompanying behavioral change communated accompanying behavioral change communated accompanying behavioral change communated accompanying technical assistance and training C.4*.1: Number of government/national partner staff receiving technical assistance and training d lactating women and girls (PLWG) and other and accompanying behavioral change communated accompanying behavioral change communicated accom	nutritionally vulnera nications that preve Individual Individual nutritionally vulner nications that preve	able population ant and treat m 570 450 rable population ant and treat m	s affected alnutrition 166 234 ns affected alnutrition
provided C: Children aged 6–59 months, pregnant and by crises receive specialized nutritious food a Prevention of acute malnutrition C.4*: Number of people engaged in capacity strengthening initiatives facilitated by WFP to enhance national food security and nutrition stakeholder capacities (new) Treatment of moderate acute malnutrition C.4*: Number of people engaged in capacity strengthening initiatives facilitated by WFP to enhance national food security and nutrition stakeholder capacities (new) E*: Children aged 6–59 months, pregnant and by crises receive specialized nutritious food a Prevention of acute malnutrition E*.4: Number of people reached through interpersonal SBCC approaches E*.4: Number of people reached through interpersonal SBCC approaches	foods provided lactating women and girls (PLWG) and other nand accompanying behavioral change communated accompanying behavioral change communated accompanying behavioral change communated accompanying technical assistance and training C.4*.1: Number of government/national partner staff receiving technical assistance and training d lactating women and girls (PLWG) and other and accompanying behavioral change communated accompanying behavioral change communicated accom	nutritionally vulnera nications that preve Individual Individual nutritionally vulner nications that preve	able population ant and treat m 570 450 rable population ant and treat m	s affected alnutrition 166 234 ns affected alnutrition

Outcome Results

Activity 01: Provide unconditional food assistance and income- generating activities to food-insecure IDPs, returnees, refugees

Outcome Indicator	Sex	Baseline	End-CSP	2023	2023	2022	2021	source
			Target	Target	Follow-up	Follow-up	Follow-up	
Target Group : URT_GD - Location : Niger Distribution	ia - Moda	ality : Capac	ity Strength	ening, Cas	h, Food, Value	e Voucher - S u	ıbactivity : Ge	eneral
Consumption-based Coping Strategy Index (Average)	Female Male	14.15 10.15	<10 <10	<10 <10	16.8 15.8	16.8 15.8	10.2	WFF programme
index (Average)	Overall	12.93	<10	<10	16	16	11.2	
Food Consumption Score: Percentage of	Female	43.9	>50	>50	32.7	32.7	49.2	WFF
households with Acceptable Food	Male	46.6	>50	>50	37.9	37.9	51.7	programme
Consumption Score	Overall	45.7	>50	>50	37	37	51.1	monitoring WFF programme monitoring WFF programme monitoring
Food Consumption Score: Percentage of		29	<44	<44	59.6	59.6	41.8	WFF
households with Borderline Food Consumption Score	Male Overall	31.6 30.8	<44 <44	<44 <44	59.4 57	56.4 57	40.2 42.1	programme monitoring WFF programme monitoring WFF programme monitoring
Food Consumption Score: Percentage of households with Poor Food	Female Male	27.1 21.8	≤6	≤6	7.7 5.7	7.7 5.7	9	WFF
Consumption Score	Overall	23.4	≤6 ≤6	≤6 ≤6	6	6	8.1 8.3	programme monitoring WFF programme monitoring WFF programme
								monitoring
Food Expenditure Share	Female Male Overall	67.21 63.03 64.28	≤60 ≤60 ≤60	≤60 ≤60 ≤60	67.5 67.1 67.2	67.5 67.1 67.2	76.4 76.8 76	WFF programme monitoring WFF programme monitoring WFF programme

	Male Overall	0 0	<15 <15	<15 <15		2 2	1	programme monitoring WFP programme monitoring WFP programme monitoring
Target Group : NPA_MAM - Location : You malnutrition MAM Treatment Default rate	oe - Moda Female	ality : Capac	ity Strengtl	hening, Foo <15	od - Subactivi	ty : Treatment		acute
Outcome Indicator	Sex	Baseline	End-CSP Target	2023 Target	2023 Follow-up	2022 Follow-up	2021 Follow-up	source
Activity 02: Provide nutrition prevention vulnerable populations and persons w				o children	6-59 months	, PLWG, othe	r nutritional	ly
								programme monitoring WFP programme monitoring
Livelihood-based Coping Strategy Index (Percentage of households using coping strategies): Percentage of households using stress coping strategies	Female Male Overall	18.4 18.4 18.4	≥24.8 ≥13.7 ≥15	≥24.8 ≥13.7 ≥15	40.1 44.9 44	40.1 44.9 44	32.1 36 35.1	WFP programme monitoring WFP
(Percentage of households using coping strategies): Percentage of households using emergency coping strategies	Male Overall	22 22	<17.6 <20	<17.6 <20	11.4 11.6	11.4 11.6	12.5 12.3	programme monitoring WFP programme monitoring WFP programme monitoring
Livelihood-based Coping Strategy Index (Percentage of households using coping strategies): Percentage of households using crisis coping strategies Livelihood-based Coping Strategy Index	Female Male Overall	18.8 18.8 18.8	<6.6 <4.4 <15	<6.6 <4.4 <15	12.6 14.1 13.9	12.6 14.1 13.9	13.9 11.5 12.1	WFP programme monitoring WFP programme monitoring WFP programme monitoring
Livelihood-based Coping Strategy Index (Percentage of households using coping strategies): Percentage of households not using livelihood based coping strategies	Female Male Overall	40.8 40.8 40.8	≥53.5 ≥64.3 ≥50	≥53.5 ≥64.3 ≥50	34.7 29.6 30.5	34.7 29.6 30.5	42.5 39.9 40.5	WFP programme monitoring WFP programme monitoring WFP programme monitoring

MAM Treatment Mortality rate	Female Male Overall	0 0	<3 <3 <3	<3 <3 <3		0 0 0	0.1 0 0.1	WFP programme monitoring WFP programme monitoring WFP programme monitoring
MAM Treatment Non-response rate	Female Male Overall	0 0	<15 <15 <15	<15 <15 <15		0.1 0.1 0.1		WFP programme monitoring WFP programme monitoring WFP programme monitoring
MAM Treatment Recovery rate	Female Male Overall	0 0	>75 >75 >75	>75 >75 >75		95.4 96 97.8	95.4 96 95.8	WFP programme monitoring WFP programme monitoring WFP programme monitoring
Target Group: NPA_PREV - Location: Nig	geria - Mo	dality : Cap	acity Stren	gthening, F	ood - Subact i	i vity : Prevent	ion of acute m	nalnutrition
Minimum Dietary Diversity – Women	Overall	54	>60	>60	40	40	51.3	WFP programme monitoring
Proportion of eligible population that participates in programme (coverage)	Female Male Overall	19 19 19	>70 >70 >70	>70 >70 >70	59.7 40.3 75	59.7 40.3 75	76.2 82.2 81.8	Secondary data Secondary data Secondary data
Proportion of target population that participates in an adequate number of distributions (adherence)	Female Male Overall	83 73 81	>66 >66 >66		61.2 68.4 67.6	61.2 68.4 67.6		WFP programme monitoring WFP programme monitoring WFP programme monitoring

Strategic Outcome 02: Vulnerable populations in targeted areas become more resilient to shocks and are able to meet their basic food needs throughout the year

Output Results					
Activity 03: Provide conditional transfers to food-insecure persons, including women, young people and smallholders					
Detailed Indicator	Beneficiary Group	Sub Activity	Unit of measure	Planned	Actual
A.1: Beneficiaries receiving cash-based	All	Food assistance	Female	0	19,645
transfers		for asset	Male Total	0 0	13,260 32,905
A.3: Cash-based transfers			US\$	0	648,302

	Output Results			
	to food-insecure persons, including women	, young people an	id smallholder	S
Output indicator	Detailed indicator	Unit of measure	Planned	Actual
security and promote their resilience to clima	lers, benefit from preserved and created asset ate disruptions and other shocks	s that improve the	ir livelihoods ar	nd food
Food assistance for asset				
A.5: Quantity of non-food items distributed	A.5.13: Quantity of agricultural inputs (seeds, fertilizer) distributed	non-food item	119,098	(
A.5: Quantity of non-food items distributed	A.5.14: Quantity of agricultural tools distributed	non-food item	1,418	(
A.5: Quantity of non-food items distributed	A.5.24: Value of non-food items distributed	US\$	304,322,319	619,439
A.5: Quantity of non-food items distributed	A.5.30: Number of agro-processing units provided to established food-processing cooperatives	non-food item	133	C
A.5: Quantity of non-food items distributed	A.5.35: Quantity of livestock distributed	Number	3,294	2,056
markets that support their early recovery and	farmers benefit from improved post-harvest h d resilience	nandling practices a	and increased a	ccess to
Food assistance for asset				
C.4*: Number of people engaged in capacity strengthening initiatives facilitated by WFP to enhance national food security and nutrition stakeholder capacities (new)	C.4*.1: Number of government/national partner staff receiving technical assistance and training	Individual	242	100
C.5*: Number of capacity strengthening initiatives facilitated by WFP to enhance national food security and nutrition stakeholder capacities (new)	C.5*.1: Number of technical assistance activities provided	unit	120	3
C.5*: Number of capacity strengthening initiatives facilitated by WFP to enhance national food security and nutrition stakeholder capacities (new)	C.5*.2: Number of training sessions/workshop organized	training session	125	5
C: Food-insecure people, including smallhold security and promote their resilience to climate	ers, benefit from preserved and created asset ate disruptions and other shocks	s that improve the	ir livelihoods ar	nd food
Food assistance for asset				
C.4*: Number of people engaged in capacity strengthening initiatives facilitated by WFP to enhance national food security and nutrition stakeholder capacities (new)	C.4*.1: Number of government/national partner staff receiving technical assistance and training	Individual	168	100
C.5*: Number of capacity strengthening initiatives facilitated by WFP to enhance national food security and nutrition stakeholder capacities (new)	C.5*.2: Number of training sessions/workshop organized	training session	57	(
D: Food-insecure people, including smallhold security and promote their resilience to climate	lers, benefit from preserved and created asset ate disruptions and other shocks	ts that improve the	ir livelihoods ar	nd food
Climate adaptation and risk management ac	tivities			
D.1: Number of assets built, restored or maintained by targeted households and communities, by type and unit of measure	D.1.130: Number of wells, shallow wells constructed for irrigation/livestock use (> 50 cbmt)	Number	1	7
D.1: Number of assets built, restored or maintained by targeted households and communities, by type and unit of measure	D.1.162: Kilograms (Kg) of fresh fodder hydroponically produced	Kilograms	239,150	C
D.1: Number of assets built, restored or maintained by targeted households and communities, by type and unit of measure	D.1.22: Hectares (ha) of gardens created	На	220	45

D.1: Number of assets built, restored or maintained by targeted households and communities, by type and unit of measure	D.1.73: Number of fuel efficient stoves distributed	Number	1,350	0
D.1: Number of assets built, restored or maintained by targeted households and communities, by type and unit of measure	D.1.8: Hectares (ha) of land under crops	На	2,978	613
D.1: Number of assets built, restored or maintained by targeted households and communities, by type and unit of measure	D.1.98: Number of tree seedlings produced/provided	Number	295,000	247,770
D.2*: Number of people provided with direct access to energy products or services	D.2*.10: Total number of people provided with direct access to energy products or services (Cooking)	Number	1,710	0
Food assistance for asset				
D.1: Number of assets built, restored or maintained by targeted households and communities, by type and unit of measure	D.1.138: Number of fish fingerlings distributed	Number	5,000	0
D.1: Number of assets built, restored or maintained by targeted households and communities, by type and unit of measure	D.1.149: Number of 50kg sacks harvested	Number	25,910	0
D.1: Number of assets built, restored or maintained by targeted households and communities, by type and unit of measure	D.1.154: Number of non-food items distributed (tools, milling machines, pumps, etc.)	Number	6,249	0
D.1: Number of assets built, restored or maintained by targeted households and communities, by type and unit of measure	D.1.67: Number of fish ponds constructed	Number	10	0
E*: Food-insecure people, including smallhold security and promote their resilience to climate	ders, benefit from preserved and created asse ate disruptions and other shocks	ts that improve the	ir livelihoods an	d food
Food assistance for asset				
E*.4: Number of people reached through interpersonal SBCC approaches	E*.4.1: Number of people reached through interpersonal SBCC approaches (male)	Number	3,509	247
E*.4: Number of people reached through interpersonal SBCC approaches	E*.4.2: Number of people reached through interpersonal SBCC approaches (female)	Number	9,857	5,584
F: Crisis-affected, food insecure smallholder f markets that support their early recovery and	armers benefit from improved post-harvest h d resilience	andling practices a	nd increased acc	ess to
Food assistance for asset				
F.1: Number of smallholder farmers supported/trained	F.1.18: Number of farmer organizations' members and community groups trained in grain milling and baking	Individual	462	0
F.1: Number of smallholder farmers supported/trained	F.1.26: Number of farmers receiving hermetic storage equipment	Individual	983	0
F.1: Number of smallholder farmers supported/trained	F.1.32: Number of farmers trained in marketing skills and post-harvest handling	Individual	5,408	2,732
F.1: Number of smallholder farmers supported/trained	F.1.35: Number of farmers who had access to improved agro-inputs	Individual	5,437	2,761
F.1: Number of smallholder farmers supported/trained	F.1.37: Number of finance fair facilitated for the benefits of Farmer Organizations and its members	unit	1	3
F.1: Number of smallholder farmers supported/trained	F.1.3: Number farmer organisation leaders trained in good agronomic practices	Individual	801	100
F.1: Number of smallholder farmers supported/trained	F.1.40: Number of individual farmers trained in good agronomic practices (GAP)	Individual	5,437	2,761
F.1: Number of smallholder farmers	F.1.41: Number of individual farmers trained			

F.1: Number of smallholder farmers supported/trained	F.1.61: Number of training sessions/workshops organized	training session	79	10
F.1: Number of smallholder farmers supported/trained	F.1.8: Number of farmer groups practicing Village Savings and Loans Associations (VSLA)	farmer group	295	295
G: Food-insecure people, including smallhold security and promote their resilience to climate	ers, benefit from preserved and created asset ate disruptions and other shocks	s that improve thei	r livelihoods a	nd food
Food assistance for asset				
G.4*: Number of participants of financial inclusion initiatives promoted by WFP	G.4*.1: Number of participants of financial inclusion initiatives promoted by WFP (Female)	Individual	7,870	7,554
G.4*: Number of participants of financial inclusion initiatives promoted by WFP	G.4*.2: Number of participants of financial inclusion initiatives promoted by WFP (Male)	Individual	1,743	1,523
G.5*: Amount of loans accessed by participants of financial inclusion initiatives promoted by WFP	G.5*.1: Amount of loans accessed by participants of financial inclusion initiatives promoted by WFP	US\$	1,300,000	848
G.6*: Amount of savings made by participants of financial inclusion initiatives promoted by WFP	G.6*.1: Amount of savings made by participants of financial inclusion initiatives promoted by WFP	US\$	8,879,736	6,654

		Oı	utcome Re	sults					
Activity 03: Provide conditional transfe	ers to foo	d-insecure	e persons,	including	women, your	ng people an	d smallholde	rs	
Outcome Indicator	Sex	Baseline	End-CSP Target	2023 Target	2023 Follow-up	2022 Follow-up	2021 Follow-up	source	
Target Group : ACL_FFA - Location : Niger assistance for asset	Target Group : ACL_FFA - Location : Nigeria - Modality : Capacity Strengthening, Cash, Food, Value Voucher - Subactivity : Food assistance for asset								
Consumption-based Coping Strategy Index (Average)	Female Male Overall	10.9 8.4 10.8	≤8		21.2 17.2 17.9	21.2 17.2 17.9	6.7 9.37 8.62		
Food Consumption Score: Percentage of households with Acceptable Food Consumption Score	Female Male Overall	68.7 68.6 68.2	>68.6	>68.7 >68.6 >68.2	46.2 59 56.8	46.2 59 56.8	49.2 51.7 51.2		
Food Consumption Score: Percentage of households with Borderline Food Consumption Score	Female Male Overall	22.4 24.2 23.7	<24.2			53.8 41 43.2	41.8 40.2 39.4	WFP programme monitoring WFP programme monitoring WFP programme monitoring	

Food Consumption Score: Percentage of households with Poor Food Consumption Score	Female Male Overall	9 7.2 8.1	<9 <7.2 <8.1	<9 <7.2 <8.1	0 0 0	0 0 0	9 8.1 9.4	WFP programme monitoring WFP programme monitoring WFP programme monitoring
Food expenditure share	Female Male Overall	51.2 52.95 51.96	<50 <50 <50	<50 <50 <50	61.5 50.8 52.7	61.5 50.8 52.7	60 59 60	WFP programme monitoring WFP programme monitoring WFP programme monitoring
Livelihood-based Coping Strategy Index (Percentage of households using coping strategies): Percentage of households not using livelihood based coping strategies	Female Male Overall	45.5 45.5 45.5	>49.9 >52.7 >55	>49.9 >52.7 >55	30.77 13.11 16.2	30.77 13.11 16.2	54.4 51.4 52.2	
Livelihood-based Coping Strategy Index (Percentage of households using coping strategies): Percentage of households using crisis coping strategies	Female Male Overall	12.9 12.9 12.9	<10 <11.4 <12	<10 <11.4 <12	38.46 45.9 44.6	38.46 45.9 44.6	1.8 4.8 3.9	WFP programme monitoring WFP programme monitoring WFP programme monitoring
Livelihood-based Coping Strategy Index (Percentage of households using coping strategies): Percentage of households using emergency coping strategies	Female Male Overall	26 26 26	<20.5 <20.8 <17	<20.5 <20.8 <17	0 1.64 1.4	0 1.64 1.4	0 8.2 5.9	WFP programme monitoring WFP programme monitoring WFP programme monitoring
Livelihood-based Coping Strategy Index (Percentage of households using coping strategies): Percentage of households using stress coping strategies	Female Male Overall	15.7 15.7 15.7	≤19.7 ≤15.1 ≤15	≤19.7 ≤15.1 ≤15	30.77 39.34 37.8	30.77 39.34 37.8	43.9 35.6 37.9	WFP programme monitoring WFP programme monitoring WFP programme monitoring
Proportion of the population in targeted communities reporting benefits from an enhanced livelihood asset base	Overall	0	>80	>80		68	73	WFP programme monitoring

Proportion of the population in targeted	Overall	0	>50	>50	89	89	WFP
communities reporting environmental							programme
benefits							monitoring

Strategic Outcome 03: Nutritionally vulnerable people in chronically food insecure areas have enhanced nutritional status in line with achieving national and global targets by 2025

Resilience Building

Output Results

Activity 04: Support improving the nutrition status of children, PLWG, adolescent girls and other nutritionally vulnerable groups (including people living with HIV) through an integrated malnutrition prevention package, including access to nutritious food and quality care, social behavioural change communication and capacity strengthening

Detailed Indicator	Beneficiary Group	Sub Activity	Unit of measure	Planned	Actual
A.1: Beneficiaries receiving cash-based	Children	Prevention of	Female	0	2,269
transfers		stunting	Male	0	1,531
			Total	0	3,800
A.1: Beneficiaries receiving cash-based	Pregnant Breastfeeding	Prevention of	Female	40,000	0
transfers	Women and Girls	acute malnutrition	Total	40,000	0
A.1: Beneficiaries receiving cash-based	Pregnant Breastfeeding	Prevention of	Female	0	5,223
transfers	Women and Girls	stunting	Total	0	5,223
A.3: Cash-based transfers			US\$	1,104,000	268,846

Output Results

Activity 04: Support improving the nutrition status of children, PLWG, adolescent girls and other nutritionally vulnerable groups (including people living with HIV) through an integrated malnutrition prevention package, including access to nutritious food and quality care, social behavioural change communication and capacity strengthening

mutritious lood and quality care, social be	navioural change communication and capa	acity strengthening	8	
Output indicator	Detailed indicator	Unit of measure	Planned	Actual
A: Children aged 6–59 months and PLWG ber	nefit from access to nutritious foods that impr	ove diets		
Prevention of acute malnutrition				
A.6: Number of institutional sites assisted	A.6.10: Number of health centres/sites assisted	health center	16	16
<u> </u>	cent girls and other nutritionally vulnerable gr grated nutrition approaches that improve the and community-based organizations			
Prevention of acute malnutrition				
C.4*: Number of people engaged in capacity strengthening initiatives facilitated by WFP to enhance national food security and nutrition stakeholder capacities (new)	C.4*.1: Number of government/national partner staff receiving technical assistance and training	Individual	55	39
C.5*: Number of capacity strengthening initiatives facilitated by WFP to enhance national food security and nutrition stakeholder capacities (new)	C.5*.1: Number of technical assistance activities provided	unit	2	2
C.5*: Number of capacity strengthening initiatives facilitated by WFP to enhance national food security and nutrition stakeholder capacities (new)	C.5*.2: Number of training sessions/workshop organized	training session	2	2
E*: Children aged 6–59 months, PLWG and a improves nutrition status	dolescent girls benefit from integrated, multi-s	sectoral nutrition pr	evention pack	age that
Prevention of acute malnutrition				
E*.4: Number of people reached through interpersonal SBCC approaches	E*.4.1: Number of people reached through interpersonal SBCC approaches (male)	Number	4,300	0
E*.4: Number of people reached through interpersonal SBCC approaches	E*.4.2: Number of people reached through interpersonal SBCC approaches (female)	Number	7,500	7,456

Outcome Results

Activity 04: Support improving the nutrition status of children, PLWG, adolescent girls and other nutritionally vulnerable groups (including people living with HIV) through an integrated malnutrition prevention package, including access to nutritious food and quality care, social behavioural change communication and capacity strengthening

Outcome Indicator	Sex	Baseline	End-CSP Target	2023 Target	2023 Follow-up	2022 Follow-up	2021 Follow-up	source
Target Group : NPA_PREV_MSP - Location : Borno - Modality : Capacity Strengthening, Cash - Subactivity : Prevention of acute malnutrition								
Minimum Dietary Diversity – Women	Overall	47.1	>60	>60	60.75	60.75	40	Joint survey
Proportion of children 6-23 months of	Female	23.2	>70	>70	19.8	19.8	21.8	Joint survey
age who receive a minimum acceptable	Male	19.1	>70	>70	19.8	19.8	10.8	Joint survey
diet	Overall	21.2	>70	>70	19.8	19.8	12	Joint survey

Strategic Outcome 04: Federal, state and local actors have strengthened capacity to manage food security and nutrition programmes in line with national targets in the short, medium and long-term

Root Causes

Output Results

Activity 05: Support the technical capacity of federal, state and local actors in information management systems, vulnerability assessment and mapping, monitoring and evaluation, safety net management, food technology and fortification, supply chains, nutrition and emergency preparedness and response, integrating gender considerations.

Output indicator	Detailed indicator	Unit of measure	Planned	Actual
<u> </u>	engthening of the emergency preparedness a	nd response capacit	y of national,	state and
	bility assessment mapping and early warning	•	-	
Emergency preparedness activities				
C.4*: Number of people engaged in capacity strengthening initiatives facilitated by WFP to enhance national food security and nutrition stakeholder capacities (new)	C.4*.1: Number of government/national partner staff receiving technical assistance and training	Individual	125	12
C.5*: Number of capacity strengthening initiatives facilitated by WFP to enhance national food security and nutrition stakeholder capacities (new)	C.5*.1: Number of technical assistance activities provided	unit	2	ļ
C.5*: Number of capacity strengthening initiatives facilitated by WFP to enhance national food security and nutrition stakeholder capacities (new)	C.5*.2: Number of training sessions/workshop organized	training session	1	
C: Smallholders benefit from improved publi and standards, and local production of nutri	c and private institutions' capacity to supportitious foods	value chains, includi	ing enhanced	food quality
Smallholder agricultural market support acti	vities			
C.5*: Number of capacity strengthening initiatives facilitated by WFP to enhance national food security and nutrition stakeholder capacities (new)	C.5*.1: Number of technical assistance activities provided	unit	5	
C.5*: Number of capacity strengthening initiatives facilitated by WFP to enhance national food security and nutrition stakeholder capacities (new)	C.5*.2: Number of training sessions/workshop organized	training session	1	
C: Vulnerable people benefit from the streng their food security, nutritional status and acc	thened capacity of federal, state and local act ess to complementary services	ors to manage safet	y nets and thu	us improve
Individual capacity strengthening activities				
C.4*: Number of people engaged in capacity strengthening initiatives facilitated by WFP to enhance national food security and nutrition stakeholder capacities (new)	C.4*.1: Number of government/national partner staff receiving technical assistance and training	Individual	57	5
C.6*: Number of tools or products developed or revised to enhance national food security and nutrition systems as a result of WFP capacity strengthening support (new)	C.6*.1: Number of tools or products developed	unit	1	
C.7*: Number of national institutions benefitting from embedded or seconded expertise as a result of WFP capacity strengthening support (new)	C.7*.1: Number of national institutions benefitting from embedded or seconded expertise as a result of WFP capacity strengthening support (new)	Number	1	
M: Vulnerable people benefit from the streng their food security, nutritional status and acc	gthened capacity of federal, state and local act ess to complementary services	tors to manage safe	ty nets and th	us improve
Individual capacity strengthening activities				
M.1: Number of national coordination mechanisms supported	M.1.1: Number of national coordination mechanisms supported	unit	2	!

Outcome Results

Activity 05: Support the technical capacity of federal, state and local actors in information management systems, vulnerability assessment and mapping, monitoring and evaluation, safety net management, food technology and fortification, supply chains, nutrition and emergency preparedness and response, integrating gender considerations.

Outcome Indicator	Sex	Baseline	End-CSP Target	2023 Target	2023 Follow-up	2022 Follow-up	2021 Follow-up	source
Target Group: CSI_EPA - Location: Niger	ia - Moda	lity : Capaci	ty Strength	nening - Su l	bactivity : Em	ergency prepa	aredness activ	vities
Emergency Preparedness Capacity Index	Overall	2	≥3	≥3	2.1	2.1	2.3	Joint survey
Target Group : Government counterparts strengthening activities	Target Group : Government counterparts - Location : Nigeria - Modality : Capacity Strengthening - Subactivity : Institutional capacity strengthening activities						capacity	
Number of national food security and nutrition policies, programmes and system components enhanced as a result of WFP capacity strengthening (new)	Overall	0	≥25	≥25	24	24	33	Secondary data
Target Group : Partners - Location : Nigeria - Modality : Capacity Strengthening - Subactivity : Institutional capacity strengthening activities								
Partnerships Index (new)	Overall	0	≥18	≥18	16	16	14	Secondary data

Strategic Outcome 05: Government and partner efforts towards achieving Zero Hunger by 2030 are **Root Causes** supported by effective and coherent policy frameworks

Output Results

Activity 06: Support the Zero Hunger Forum and food and nutrition security coordination and advocacy in line with the

recommendations of the zero hunger strategic review									
Output indicator	Detailed indicator	Unit of measure	Planned	Actual					
C: Nigerians benefit from alignment of the policies, plans and programmes of the government and its partners with the recommendations of the national zero hunger review and thus from efficient, effective and equitable progress towards zero hunger									
Institutional capacity strengthening activities	5								
C.5*: Number of capacity strengthening initiatives facilitated by WFP to enhance national food security and nutrition stakeholder capacities (new)	C.5*.1: Number of technical assistance activities provided	unit	1	,					
C.5*: Number of capacity strengthening initiatives facilitated by WFP to enhance national food security and nutrition stakeholder capacities (new)	C.5*.2: Number of training sessions/workshop organized	training session	1	·					

	Outcome Results												
ctivity 06: Support the Zero Hunger Forum and food and nutrition security coordination and advocacy in line with the ecommendations of the zero hunger strategic review													
Outcome Indicator	Sex	Baseline	End-CSP Target	2023 Target	2023 Follow-up	2022 Follow-up	2021 Follow-up	source					
Target Group : Government counterpart strengthening activities	Target Group : Government counterparts - Location : Nigeria - Modality : Capacity Strengthening - Subactivity : Institutional capacity strengthening activities												
Number of national food security and nutrition policies, programmes and system components enhanced as a result of WFP capacity strengthening (new)	Overall	0	≥6	≥6	12	12	14	Secondary data					

Strategic Outcome 06: Humanitarian com- humanitarian crisis throughout the year	munity is enabled to reach and operate in a	areas of	Crisis Respon	se
	Output Results			
Activity 07: Provide common logistic servi	ces to government, United Nations and NG	O partners to faci	litate effective	field
Output indicator	Detailed indicator	Unit of measure	Planned	Actual
H: Crisis-affected people benefit from efficier	nt logistics services through which they receive	timely life-saving f	ood assistance	
Logistics Cluster				
H.14: Number of transport and storage services provided to partners, by type	H.14.7: Number of fixed storage services provided	Number	6	6
H.1: Number of shared services provided, by type	H.1.13: Number of agencies and organizations using Logistics coordination services	agency/organizati on	40	32
H.1: Number of shared services provided, by type	H.1.140: Number of agencies participating in the logistics cluster forum	agency/organizati on	26	14
H.1: Number of shared services provided, by type	H.1.14: Number of agencies and organizations using storage and transport facilities	agency/organizati on	30	23
H.4: Total volume of cargo transported	H.4.22: Volume (m3) of cargo transported by air	m3	100	107
H.4: Total volume of cargo transported	H.4.25: Volume of cargo handled through storage services	m3	3,333	1,607
H.5: Percentage of cargo capacity offered against total capacity requested	H.5.1: Percentage of cargo capacity offered against total capacity requested	%	100	100
Activity 08: Provide common emergency to facilitate effective field operations and pr	elecommunications services to governmen	t, United Nations	and NGO part	ners to
Output indicator	Detailed indicator	Unit of measure	Planned	Actual
<u> </u>	e telecommunications that facilitate timely hur			710001
Emergency Telecommunication Cluster	t telecommunications that facilitate timely had	Tiariteariari assistari		
	H.1.117: Number of UN agencies and NGOs provided access to data communications services	agency/organizati on	108	82
H.1: Number of shared services provided, by type	H.1.136: Number of common operational areas covered by autonomous hybrid power supply systems	operational area	10	g
H.1: Number of shared services provided, by type	H.1.137: Number of IT emergency management and specialized radio telecommunications trainings	training session	1	1
H.1: Number of shared services provided, by type	H.1.138: Number of inter-agency, NGO, and government organisation staff who used ETS services	Individual	1,000	1,048
H.1: Number of shared services provided, by type	H.1.37: Number of ETC meetings conducted on local and global levels	instance	2	2
H.1: Number of shared services provided, by type			12	12
	website			
H.1: Number of shared services provided, by type		operational area	10	10

covered by data communications services

type

H.1: Number of shared services provided, by type	H.1.89: Number of radio-rooms (COMCEN) established	radio room	10	10
H.2: Number of WFP-led clusters operational, by type	H.2.1: Number of WFP-led clusters operational	unit	1	1
H.8: Number of emergency telecoms and information and communications technology (ICT) systems established, by type	H.8.2: Number of web-based information- sharing and collaboration platforms established/updated	information-shari ng platform	1	1

Activity 09: Provide humanitarian air services to all partners until appropriate alternatives are available.										
Output indicator	Detailed indicator	Unit of measure	Planned	Actual						
H: Crisis-affected people benefit from UNHAS	services that facilitate timely humanitarian a	ssistance								
Humanitarian Air Service										
H.1: Number of shared services provided, by type	H.1.127: Percentage response to medical and security evacuation	%	100	100						
H.1: Number of shared services provided, by type	H.1.12: Number of agencies and organizations using humanitarian air services	agency/organizati on	120	120						
H.1: Number of shared services provided, by type	H.1.62: Number of locations served	site	15	14						
H.1: Number of shared services provided, by type	H.1.70: Number of needs assessments carried out	assessment	2	2						
H.4: Total volume of cargo transported	H.4.28: Amount of light cargo transported	MT	40	49.78						
H.7: Total number of passengers transported	H.7.3: Number of passengers transported	Individual	10,000	6,816						
H.7: Total number of passengers transported	H.7.9: Percentage of passenger bookings served	%	90	88						

		Oı	utcome Re	sults				
Activity 07: Provide common logistic operations	services to	governm	ent, United	d Nations a	and NGO par	tners to facil	itate effectiv	e field
Outcome Indicator	Sex	Baseline	End-CSP Target	2023 Target	2023 Follow-up	2022 Follow-up	2021 Follow-up	source
Target Group: CPA_LOG - Location: Ni	geria - Moc	lality: - Sub	activity: L	ogistics Clu	ster			
User satisfaction rate	Overall	96	≥96	≥96		100	100	WFP survey
Activity 08: Provide common emerge facilitate effective field operations a Outcome Indicator			ecurity	2023	ernment, Uni 2023	ted Nations a	and NGO par 2021	source
			Target	Target	Follow-up	Follow-up	Follow-up	
Target Group: CPA_ETC - Location: Nig	eria - Mod	ality: - Sub	activity : Er	nergency T	elecommunio	ation Cluster		
User satisfaction rate	Overall	94	≥94	≥94		96	95	WFP survey
Activity 09: Provide humanitarian ai	services t	o all partn	ers until a	ppropriate	alternative	s are availab	le.	
Outcome Indicator	Sex	Baseline	End-CSP Target	2023 Target	2023 Follow-up	2022 Follow-up	2021 Follow-up	source
Target Group: CPA_HAS - Location: Ni	geria - Mod	ality: - Sub	activity: H	umanitaria	n Air Service			
User satisfaction rate	Overall	91.58	≥92	≥92		97	96.4	WFP survey

Cross-cutting Indicators

Progress towards gender equality indicators

Improved ger	nder equality	and women's	empowerm	ent among V	VFP-assisted	population		
Activity 01: Provide unconditional food	assistance ar	nd income- ge	nerating act	ivities to foo	d-insecure II	DPs, returnee	es, refugees a	ind host
communities affected by crises								
CrossCutting Indicator	Sex	Baseline	End-CSP Target	2023 Target	2023 Follow-up	2022 Follow-up	2021 Follow-up	source
Target Group: URT_GD - Location: Nigeria	a - Modality: (Capacity Stren	gthening, Cas	h, Food, Value	e Voucher - S ı	ubactivity : Ge	eneral Distribu	ution
Proportion of food assistance decision-making entity – committees, boards, teams, etc. – members who are women	Overall	0	=50	=50			50	Secondary data
Proportion of households where women, men, or both women and men make decisions on the use of food/cash/vouchers, disaggregated by transfer modality - Decisions jointly made by women and men	Overall	17.8	≥50	≥50		55.6	50.7	WFF programme monitoring
Proportion of households where women, men, or both women and men make decisions on the use of food/cash/vouchers, disaggregated by transfer modality - Decisions made by men	Overall	28.7	≤25	≤25		24.3	22.6	WFF programme monitoring
Proportion of households where women, men, or both women and men make decisions on the use of food/cash/vouchers, disaggregated by transfer modality - Decisions made by women	Overall	53.5	≥25	≥25		20.1	26.2	WFP programme monitoring
Activity 02: Provide nutrition preventio	n and treatm	ent packages	to children	6-59 months	, PLWG, othe	r nutritionall	y vulnerable	
populations and persons with caring re	sponsibilities							
CrossCutting Indicator	Sex	Baseline	End-CSP Target	2023 Target	2023 Follow-up	2022 Follow-up	2021 Follow-up	source
Target Group: NPA_PREV - Location: Nige	ria - Modality	: Capacity Stre	engthening, F	ood - Subacti	vity : Prevent	ion of acute m	nalnutrition	
Proportion of food assistance decision-making entity – committees, boards, teams, etc. – members who are women	Overall	0	=50	=50			50	Secondary data
Proportion of households where women, men, or both women and men make decisions on the use of food/cash/vouchers, disaggregated by transfer modality - Decisions jointly made by women and men	Overall	25	≥50	≥50		56.6	58.5	Secondary data
Proportion of households where women, men, or both women and men make decisions on the use of food/cash/vouchers, disaggregated by transfer modality - Decisions made by men	Overall	31.4	≤10	≤10		29.7	21.9	Secondary data

Proportion of households where women, men, or both women and men make decisions on the use of food/cash/vouchers, disaggregated by transfer modality - Decisions made by women	Overall	58.6	≥40	≥40		17.7		Secondary data
Activity 03: Provide conditional transfer	rs to food-ins	ecure persor	s, including	women, your	ng people an	d smallholde	rs	
CrossCutting Indicator	Sex	Baseline	End-CSP Target	2023 Target	2023 Follow-up	2022 Follow-up	2021 Follow-up	source
Target Group: ACL_FFA - Location: Nigeria	a - Modality : (Capacity Strer	ngthening, Cas	sh, Food, Valu	e Voucher - S o	ubactivity : Fo	ood assistance	e for asset
Proportion of food assistance decision-making entity – committees, boards, teams, etc. – members who are women	Overall	0	=50	=50		83	50	Secondary data
Proportion of households where women, men, or both women and men make decisions on the use of food/cash/vouchers, disaggregated by transfer modality - Decisions jointly made by women and men	Overall	22.3	≥50	≥50		54.7	49.3	WFP programme monitoring
Proportion of households where women, men, or both women and men make decisions on the use of food/cash/vouchers, disaggregated by transfer modality - Decisions made by men	Overall	24	≤25	≤25		29.7	25.4	WFP programme monitoring
Proportion of households where women, men, or both women and men make decisions on the use of food/cash/vouchers, disaggregated by transfer modality - Decisions made by women	Overall	53.7	≥25	≥25		15.6	25.4	WFP programme monitoring
Type of transfer (food, cash, voucher, no compensation) received by participants in WFP activities, disaggregated by sex and type of activity	Female Male Overall	0 0 0	=72 =28 =100	=72 =28 =100			58 42 100	data
Activity 04: Support improving the nutr								
people living with HIV) through an integ			ntion packag	ge, including	access to nu	tritious food	and quality	care, social
behavioural change communication an CrossCutting Indicator	Sex	Baseline	End-CSP Target	2023 Target	2023 Follow-up	2022 Follow-up	2021 Follow-up	source
Target Group: NPA_PREV_MSP - Location	: Borno - Mod	ality : Capacit	v Strengtheni	ng, Cash - Sul	activity : Pre	vention of acu	ute malnutritio	on
Proportion of households where women,		5	≥50	≥50	•	0	0	
men, or both women and men make decisions on the use of food/cash/vouchers, disaggregated by transfer modality - Decisions jointly made by women and men		J	_30	_50		G		programme monitoring
Proportion of households where women, men, or both women and men make decisions on the use of food/cash/vouchers, disaggregated by transfer modality - Decisions made by	Overall	27.5	≤10	≤10		0	0	WFP programme monitoring

men

Proportion of households where women,	Overall	67.5	≥40	≥40	0	0	WFP
men, or both women and men make							programme
decisions on the use of							monitoring
food/cash/vouchers, disaggregated by							
transfer modality - Decisions made by							
women							

Protection indicators

Affected populations are able to benefit from WFP programmes in a manner that ensures and promotes their safety, dignity and integrity Activity 01: Provide unconditional food assistance and income- generating activities to food-insecure IDPs, returnees, refugees and host CrossCutting Indicator Sex Baseline **End-CSP** 2023 Target 2023 2022 source Target Follow-up Follow-up Follow-up Target Group: URT_GD - Location: Nigeria - Modality: Capacity Strengthening, Cash, Food, Value Voucher - Subactivity: General Distribution Proportion of targeted people having Female 96.3 >99 >99 94 91.8 WFP unhindered access to WFP programmes Male 96.9 ≥99 ≥99 94 93.3 programme (new) - -Overall 96.5 ≥99 ≥99 94 93 monitoring WFP programme monitoring WFP programme monitoring >90 WFP Proportion of targeted people receiving 93.7 >90 95.9 97 **Female** assistance without safety challenges Male 93.1 >90 >90 96.9 97.9 programme (new) - -Overall 93.5 >90 >90 96.7 97.7 monitoring WFP programme monitoring WFP programme monitoring >95 WFP Proportion of targeted people who report | Female 91 4 >95 98.5 96 5 87.4 >95 >95 97.9 that WFP programmes are dignified (new) Male 96.5 programme Overall 90 >95 >95 98.1 monitoring WFP programme monitoring WFP programme monitoring CrossCutting Indicator Baseline End-CSP 2023 2022 2021 Sex 2023 Target source Follow-up **Target** Follow-up Follow-up Target Group: NPA_PREV - Location: Nigeria - Modality: Capacity Strengthening, Food - Subactivity: Prevention of acute malnutrition Proportion of targeted people having Female 93.2 ≥99 ≥99 94 84.3 WFP unhindered access to WFP programmes 96.1 ≥99 93 Male ≥99 91.6 programme (new) - -Overall 94.4 >99 ≥99 92.9 90.7 monitoring WFP programme monitoring WFP

programme monitoring

Proportion of targeted people receiving assistance without safety challenges (new)	Female Male Overall	90.9 90.7 90.8	>90 >90 >90	>90 >90 >90		93.7 96.7 96.4	91.6 97.1 96.7	WFP programme monitoring WFP programme monitoring WFP programme monitoring
Proportion of targeted people who report that WFP programmes are dignified (new)		90.3 90.1 90.3	≥95 ≥95 ≥95	≥95 ≥95 ≥95		96.2 95.1 95.2	100 98.8 94	WFP programme monitoring WFP programme monitoring WFP programme monitoring
Activity 03: Provide conditional transfer	s to food-ins	ecure person	s, including	women, your	ng people an	d smallholde	rs	
CrossCutting Indicator	Sex	Baseline	End-CSP Target	2023 Target	2023 Follow-up	2022 Follow-up	2021 Follow-up	source
Target Group: ACL_FFA - Location: Nigeria	a - Modality:	Capacity Stren	gthening, Cas	sh, Food, Valu	e Voucher - S	ubactivity : Fo	od assistance	e for asset
Proportion of targeted people having unhindered access to WFP programmes (new)	Female Male Overall	90 95.4 92.4	≥99 ≥99 ≥99	≥99 ≥99 ≥99		92 98 96.9	94.6	WFP programme monitoring WFP programme monitoring WFP programme
Proportion of targeted people receiving assistance without safety challenges (new)	Female Male Overall	88.1 88.2 88.1	>90 >90 >90	>90 >90 >90		100 90.4 92.2	100 100 100	monitoring WFP programme monitoring WFP programme monitoring WFP programme monitoring
Proportion of targeted people who report that WFP programmes are dignified (new)	Male Overall	89.1 92.8 90.7	>95 >95 >95	>95 >95 >95		91.7 98.1 96.9	100 98.8 99.1	monitoring WFP programme monitoring WFP programme monitoring
Activity 04: Support improving the nutr								
people living with HIV) through an integ behavioural change communication an			ntion packag	ge, including	access to nu	tritious food	and quality (care, social
CrossCutting Indicator	Sex	Baseline	End-CSP Target	2023 Target	2023 Follow-up	2022 Follow-up	2021 Follow-up	source
Target Group: NPA_PREV_MSP - Location	: Borno - Mod	ality : Capacity	y Strengthenii	ng, Cash - Sub	activity : Pre	vention of acu	ite malnutritio	on

Proportion of targeted people having	Female	98.8	≥99	≥99	0		WFP
unhindered access to WFP programmes (new)	Overall	98.8	≥99	≥99	0	94	programme monitoring WFP programme monitoring
Proportion of targeted people receiving	Female	91.5	>90	>90	0	0	WFP
assistance without safety challenges (new)	Overall	91.5	>90	>90	0	0	programme monitoring WFP programme monitoring
Proportion of targeted people who report	Female	98.8	=100	=100	0	0	WFP
that WFP programmes are dignified (new)	Overall	98.8	=100	=100	0	0	programme monitoring WFP programme monitoring

Accountability to affected population indicators

Affected populations are able to hold WFP and partners accountable for meeting their hunger needs in a manner that reflects their views and preferences **CrossCutting Indicator** Baseline End-CSP 2023 2022 2021 Sex 2023 Target source Follow-up Follow-up Follow-up Target Target Group: URT_GD - Location: Nigeria - Modality: Capacity Strengthening, Cash, Food, Value Voucher - Subactivity: Proportion of project activities for which Overall 50 =50 =50 93.2 WFP survey beneficiary feedback is documented, analysed and integrated into programme improvements - -Target Group: URT_GD - Location: Nigeria - Modality: Capacity Strengthening, Cash, Food, Value Voucher - Subactivity: General Distribution Proportion of assisted people informed Female 3.8 >80 >80 WFP about the programme (who is included, 3.2 >80 >80 Male 17.8 5.7 programme what people will receive, length of Overall 3.6 >80 >80 17.4 monitoring assistance) - -WFP programme monitoring WFP programme monitoring CrossCutting Indicator Baseline End-CSP 2023 Target 2023 2021 source Target Follow-up Follow-up Follow-up Target Group: NPA_PREV - Location: Nigeria - Modality: Capacity Strengthening, Food - Subactivity: Overall 0 Proportion of project activities for which =50 =50 8.66 2.2 Secondary beneficiary feedback is documented, data analysed and integrated into programme improvements - -Target Group: NPA_PREV - Location: Nigeria - Modality: Capacity Strengthening, Food - Subactivity: Prevention of acute malnutrition Proportion of assisted people informed Female 4.1 >80 >80 WFP about the programme (who is included, Male 3.5 >80 >80 13.9 5.7 programme >80 Overall 3 8 >80 163 what people will receive, length of 6.1 monitoring assistance) - -WFP programme monitoring WFP programme monitoring Activity 03: Provide conditional transfers to food-insecure persons, including women, young people and smallholders 2021 **CrossCutting Indicator** End-CSP 2023 Target 2023 2022 Sex Baseline source Follow-up **Target** Follow-up Follow-up Target Group: ACL_FFA - Location: Nigeria - Modality: Capacity Strengthening, Cash, Food, Value Voucher - Subactivity: Proportion of project activities for which Overall 0 =50 =50 8.1 4.6 Secondary beneficiary feedback is documented, data analysed and integrated into programme improvements - -Target Group: ACL_FFA - Location: Nigeria - Modality: Capacity Strengthening, Cash, Food, Value Voucher - Subactivity: Food assistance for asset

Proportion of assisted people informed	Female	6	>80	>80		25	0	WFP
about the programme (who is included,	Male	3.9	>80	>80		13.5	0	programme
what people will receive, length of	Overall	4.9	>80	>80		15.6	0	monitoring
assistance)								WFP
								programme
								monitoring
								WFP
								programme
								monitoring
Activity 04: Support improving the nut	rition status o	of children, Pl	LWG, adolesc	ent girls and	other nutrit	ionally vulne	rable groups	(including

Activity 04: Support improving the nutrition status of children, PLWG, adolescent girls and other nutritionally vulnerable groups (including people living with HIV) through an integrated malnutrition prevention package, including access to nutritious food and quality care, social behavioural change communication and capacity strengthening

CrossCutting Indicator	Sex	Baseline	End-CSP Target	2023 Target	2023 Follow-up	2022 Follow-up	2021 Follow-up	source			
Target Group: NPA_PREV_MSP - Location: Borno - Modality: Capacity Strengthening, Cash - Subactivity:											
Proportion of project activities for which beneficiary feedback is documented, analysed and integrated into programme improvements	Overall	0	=50	=50		0	0	Secondary data			
Target Group: NPA_PREV_MSP - Location	: Borno - Mod	ality : Capacity	y Strengtheni	ng, Cash - Sub	activity : Pre	vention of acu	te malnutritio	on			
Proportion of assisted people informed about the programme (who is included, what people will receive, length of assistance)	Female Overall	0	>80 >80	>80 >80			88	WFP programme monitoring WFP programme monitoring			

Environment indicators

Targeted communitie	s benefit fro	m WFP progra	ammes in a r	nanner that	does not har	m the enviro	nment	
Activity 01: Provide unconditional food	assistance ar	nd income- ge	enerating act	tivities to foo	d-insecure II	OPs, returnee	es, refugees a	ınd host
communities affected by crises								
CrossCutting Indicator	Sex	Baseline	End-CSP Target	2023 Target	2023 Follow-up	2022 Follow-up	2021 Follow-up	source
Target Group: ALL - Location: Nigeria - M	odality: Su	bactivity : Ge	neral Distribu	tion				
Proportion of FLAs/MOUs/CCs for CSP activities screened for environmental and social risk	Overall	0	≥100	≥100	0	0	0	Secondary data
Activity 02: Provide nutrition prevention	n and treatm	ent package	s to children	6-59 months,	PLWG, othe	r nutritionall	y vulnerable	
populations and persons with caring re	sponsibilities							
CrossCutting Indicator	Sex	Baseline	End-CSP Target	2023 Target	2023 Follow-up	2022 Follow-up	2021 Follow-up	source
Target Group: ALL - Location: Nigeria - M	Target Group: ALL - Location: Nigeria - Modality: Subactivity: Prevention of acute malnutrition							
Proportion of FLAs/MOUs/CCs for CSP activities screened for environmental and social risk	Overall	0	≥100	≥100	0	0	0	WFP programme monitoring
Activity 03: Provide conditional transfe	Activity 03: Provide conditional transfers to food-insecure persons, including women, young people and smallholders							
CrossCutting Indicator	Sex	Baseline	End-CSP Target	2023 Target	2023 Follow-up	2022 Follow-up	2021 Follow-up	source
Target Group: ACL_FFA - Location: Nigeria	a - Modality:	Capacity Strer	gthening, Cas	sh, Food, Valu	e Voucher - S ı	ubactivity : Fo	od assistance	for asset
Proportion of activities for which environmental risks have been screened and, as required, mitigation actions identified	Overall	0	=100	=100	50	60	0	WFP programme monitoring
Target Group: ALL - Location: Nigeria - M	odality: Su	bactivity : Clir	nate adaptati	on and risk m	anagement a	ctivities		
Proportion of FLAs/MOUs/CCs for CSP activities screened for environmental and social risk	Overall	0	≥100	≥100	80	100	0	WFP programme monitoring
Activity 04: Support improving the nutrition status of children, PLWG, adolescent girls and other nutritionally vulnerable groups (including people living with HIV) through an integrated malnutrition prevention package, including access to nutritious food and quality care, social behavioural change communication and capacity strengthening								
CrossCutting Indicator	Sex	Baseline	End-CSP Target	2023 Target	2023 Follow-up	2022 Follow-up	2021 Follow-up	source
Farget Group: ALL - Location: Nigeria - Modality: Subactivity: Treatment of moderate acute malnutrition								
Proportion of FLAs/MOUs/CCs for CSP activities screened for environmental and social risk	Overall	0	≥100	≥100	0	0	0	WFP programme monitoring

Cover page photo © WFP/Damilola Onafuwa; Emmanuella Boamah Empowering communities - Meeting urgent life-saving needs while helping to
Empowering communities - Meeting urgent life-saving needs while helping to shape sustainable development.
World Food Programme Contact info David Stevenson
david.stevenson@wfp.org

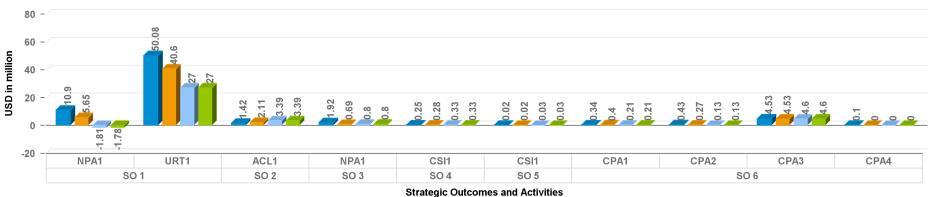
Financial Section

Financial information is taken from WFP's financial records which have been submitted to WFP's auditors.

Nigeria Country Portfolio Budget 2023 (2019-2023)

Annual Financial Overview for the period 1 January to 31 December 2023 (Amount in USD)

Annual CPB Overview



Needs Based Plan	Implementation Plan	Available Resources	Expenditures
------------------	---------------------	---------------------	--------------

Code	Strategic Outcome
SO 1	IDPs, returnees, refugees and local communities affected by crisis in Nigeria are able to meet their basic food and nutrition needs during and in the aftermath of shocks
SO 2	Vulnerable populations in targeted areas become more resilient to shocks and are able to meet their basic food needs throughout the year
SO 3	Nutritionally vulnerable people in chronically food insecure areas have enhanced nutritional status in line with achieving national and global targets by 2025
SO 4	Federal, state and local actors have strengthened capacity to manage food security and nutrition programmes in line with national targets in the short, medium and long-term
SO 5	Government and partner efforts towards achieving Zero Hunger by 2030 are supported by effective and coherent policy frameworks
SO 6	Humanitarian community is enabled to reach and operate in areas of humanitarian crisis throughout the year
Code	Country Activity Long Description
ACL1	Provide conditional transfers to food-insecure persons, including women, young people and smallholders
CPA1	Provide common logistic services to government, United Nations and NGO partners to facilitate effective field operations
CPA2	Provide common emergency telecommunications services to government, United Nations and NGO partners to facilitate effective field operations and provide for staff security
CPA3	Provide humanitarian air services to all partners until appropriate alternatives are available.
CPA4	Provide on-demand supply chain, information technology and guesthouse services to humanitarian and development partners
CSI1	Support the technical capacity of federal, state and local actors in information management systems, vulnerability assessment and mapping, monitoring and evaluation, safety net management, food technology and fortification, supply chains, nutrition and emergency preparedness and response, integrating gender considerations.
CSI1	Support the Zero Hunger Forum and food and nutrition security coordination and advocacy in line with the recommendations of the zero hunger strategic review
NPA1	Provide nutrition prevention and treatment packages to children 6-59 months, PLWG, other nutritionally vulnerable populations and persons with caring responsibilities
NPA1	Support improving the nutrition status of children, PLWG, adolescent girls and other nutritionally vulnerable groups (including people living with HIV) through an integrated malnutrition prevention package, including access to nutritious food and quality care, social behavioural change communication and capacity strengthening
URT1	Provide unconditional food assistance and income- generating activities to food-insecure IDPs, returnees, refugees and host communities affected by crises

Nigeria Country Portfolio Budget 2023 (2019-2023)

Annual Financial Overview for the period 1 January to 31 December 2023 (Amount in USD)

Strategic Result	Strategic Outcome	Activity	Needs Based Plan	Implementation Plan	Available Resources	Expenditures
		Provide nutrition prevention and treatment packages to children 6-59 months, PLWG, other nutritionally vulnerable populations and persons with caring responsibilities	10,904,614	5,645,318	-1,809,410	-1,782,224
1	IDPs, returnees, refugees and local communities affected by crisis in Nigeria are able to meet their basic food and nutrition needs during and in the aftermath of shocks	Provide unconditional food assistance and income- generating activities to food-insecure IDPs, returnees, refugees and host communities affected by crises	50,076,215	40,603,540	27,002,590	27,002,590
		Non Activity Specific	0	0	0	0
Subtotal S Target 2.1)	strategic Result 1. Everyone has a	access to food (SDG	60,980,829	46,248,858	25,193,179	25,220,366

Page 1 of 5 12/12/2023 12:50:44

Nigeria Country Portfolio Budget 2023 (2019-2023)

Annual Financial Overview for the period 1 January to 31 December 2023 (Amount in USD)

Strategic Result	Strategic Outcome	Activity	Needs Based Plan	Implementation Plan	Available Resources	Expenditures
2	Nutritionally vulnerable people in chronically food insecure areas have enhanced nutritional status in line with achieving national and global targets by 2025	Support improving the nutrition status of children, PLWG, adolescent girls and other nutritionally vulnerable groups (including people living with HIV) through an integrated malnutrition prevention package, including access to nutritious food and quality care, social behavioural change communication and capacity strengthening	1,915,206	685,781	802,066	802,066
Subtotal S Target 2.2)	Strategic Result 2. No one suffers	from malnutrition (SDG	1,915,206	685,781	802,066	802,066
3	Vulnerable populations in targeted areas become more resilient to shocks and are able to meet their basic food needs throughout the year	Provide conditional transfers to food-insecure persons, including women, young people and smallholders	1,423,765	2,109,426	3,385,469	3,385,469
	Strategic Result 3. Smallholders h nd nutrition (SDG Target 2.3)	nave improved food	1,423,765	2,109,426	3,385,469	3,385,469
5	Federal, state and local actors have strengthened capacity to manage food security and nutrition programmes in line with national targets in the short, medium and long-term	Support the technical capacity of federal, state and local actors in information management systems, vulnerability assessment and mapping, monitoring and evaluation, safety net management, food technology and fortification, supply chains, nutrition and emergency preparedness and response, integrating gender considerations.	252,056	281,069	334,396	334,396
	Strategic Result 5. Countries have ent the SDGs (SDG Target 17.9)	e strengthened capacity	252,056	281,069	334,396	334,396

This computer generated report is certified by the Chief of Contribution Accounting and Donor Financial Reporting Branch (FINC)

Page 2 of 5 12/12/2023 12:50:44

Nigeria Country Portfolio Budget 2023 (2019-2023)

Annual Financial Overview for the period 1 January to 31 December 2023 (Amount in USD)

Strategic Result	Strategic Outcome	Activity	Needs Based Plan	Implementation Plan	Available Resources	Expenditures
6	Government and partner efforts towards achieving Zero Hunger by 2030 are supported by effective and coherent policy frameworks	Support the Zero Hunger Forum and food and nutrition security coordination and advocacy in line with the recommendations of the zero hunger strategic review	19,119	22,833	34,425	34,425
Subtotal Strategic Result 6. Policies to support sustainable development are coherent (SDG Target 17.14)		19,119	22,833	34,425	34,425	

Page 3 of 5 12/12/2023 12:50:44

Nigeria Country Portfolio Budget 2023 (2019-2023)

Annual Financial Overview for the period 1 January to 31 December 2023 (Amount in USD)

Strategic Result	Strategic Outcome	Activity	Needs Based Plan	Implementation Plan	Available Resources	Expenditures
	Humanitarian community is enabled to reach and operate in areas of humanitarian crisis throughout the year	Provide common logistic services to government, United Nations and NGO partners to facilitate effective field operations	336,661	398,406	208,790	208,790
		Provide common emergency telecommunications services to government, United Nations and NGO partners to facilitate effective field operations and provide for staff security	428,408	268,150	129,691	129,691
8		Provide humanitarian air services to all partners until appropriate alternatives are available.	4,529,279	4,529,000	4,596,493	4,596,493
		Provide on-demand supply chain, information technology and guesthouse services to humanitarian and development partners	100,686	0	0	0
		Non Activity Specific	0	0	0	0
technology	Strategic Result 8. Sharing of known strengthen global partnership sthe SDGs (SDG Target 17.16)		5,395,033	5,195,556	4,934,974	4,934,974
	Non SO Specific	Non Activity Specific	0	0	0	0
Subtotal S	Subtotal Strategic Result		0	0	0	0
Total Direc	t Operational Cost		69,986,008	54,543,523	34,684,509	34,711,696
Direct Supp	port Cost (DSC)		1,995,814	1,498,356	2,222,536	2,222,536

This computer generated report is certified by the Chief of Contribution Accounting and Donor Financial Reporting Branch (FINC)

Page 4 of 5 12/12/2023 12:50:44

Nigeria Country Portfolio Budget 2023 (2019-2023)

Annual Financial Overview for the period 1 January to 31 December 2023 (Amount in USD)

Strategic Result	Strategic Outcome	Activity	Needs Based Plan	Implementation Plan	Available Resources	Expenditures
Total Direct	Costs		71,981,822	56,041,878	36,907,046	36,934,232
Indirect Sup	oport Cost (ISC)		4,672,087	3,642,722	-2,730,954	-2,730,954
Grand Tota	rand Total 76,653,909		59,684,601	34,176,091	34,203,278	

Wannee Piyabongkarn
Chief
Contribution Accounting and Donor Financial Reporting Branch

Page 5 of 5 12/12/2023 12:50:44

Columns Definition

Needs Based Plan

Latest annual approved version of operational needs as of December of the reporting year. WFP's needs-based plans constitute an appeal for resources to implement operations which are designed based on needs assessments undertaken in collaboration with government counterparts and partners

Implementation Plan

Implementation Plan as of January of the reporting period which represents original operational prioritized needs taking into account funding forecasts of available resources and operational challenges

Available Resources

Unspent Balance of Resources carried forward, Allocated contribution in the current year, Advances and Other resources in the current year. It excludes contributions that are stipulated by donor for use in future years

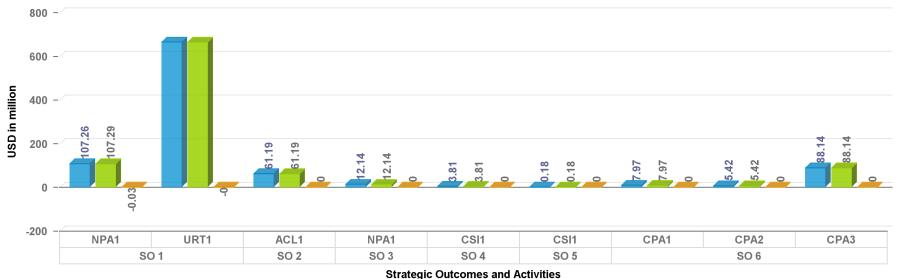
Expenditures

Monetary value of goods and services received and recorded within the reporting year

Nigeria Country Portfolio Budget 2023 (2019-2023)

Cumulative Financial Overview as at 12 December 2023 (Amount in USD)

Cumulative CPB Overview



Allocated Resources	Expenditures	Balance of Resources
---------------------	--------------	----------------------

Code	Strategic Outcome
SO 1	IDPs, returnees, refugees and local communities affected by crisis in Nigeria are able to meet their basic food and nutrition needs during and in the aftermath of shocks
O 2	Vulnerable populations in targeted areas become more resilient to shocks and are able to meet their basic food needs throughout the year
O 3	Nutritionally vulnerable people in chronically food insecure areas have enhanced nutritional status in line with achieving national and global targets by 2025
O 4	Federal, state and local actors have strengthened capacity to manage food security and nutrition programmes in line with national targets in the short, medium and long-term
O 5	Government and partner efforts towards achieving Zero Hunger by 2030 are supported by effective and coherent policy frameworks
O 6	Humanitarian community is enabled to reach and operate in areas of humanitarian crisis throughout the year
Code	Country Activity - Long Description
CL1	Provide conditional transfers to food-insecure persons, including women, young people and smallholders
PA1	Provide common logistic services to government, United Nations and NGO partners to facilitate effective field operations
PA2	Provide common emergency telecommunications services to government, United Nations and NGO partners to facilitate effective field operations and provide for staff security
PA3	Provide humanitarian air services to all partners until appropriate alternatives are available.
SI1	Support the technical capacity of federal, state and local actors in information management systems, vulnerability assessment and mapping, monitoring and evaluation, safety net management, food technology and fortification, supply chains, nutrition and emergency preparedness and response, integrating gender considerations.
	Support the Zero Hunger Forum and food and nutrition security coordination and advocacy in line with the recommendations of the zero hunger strategic review

Nigeria Country Portfolio Budget 2023 (2019-2023)

Cumulative Financial Overview as at 12 December 2023 (Amount in USD)

Code	Country Activity - Long Description
NPA1	Provide nutrition prevention and treatment packages to children 6-59 months, PLWG, other nutritionally vulnerable populations and persons with caring responsibilities
NPA1	Support improving the nutrition status of children, PLWG, adolescent girls and other nutritionally vulnerable groups (including people living with HIV) through an integrated malnutrition prevention package, including access to nutritious food and quality care, social behavioural change communication and capacity strengthening
URT1	Provide unconditional food assistance and income- generating activities to food-insecure IDPs, returnees, refugees and host communities affected by crises

Nigeria Country Portfolio Budget 2023 (2019-2023)

Cumulative Financial Overview as at 12 December 2023 (Amount in USD)

Strategic Result	Strategic Outcome	Activity	Needs Based Plan	Allocated Contributions	Advance and Allocation	Allocated Resources	Expenditures	Balance of Resources
	IDPs, returnees, refugees and local communities affected by crisis in Nigeria are able to meet their basic food and nutrition needs during and in the aftermath of shocks	Provide nutrition prevention and treatment packages to children 6-59 months, PLWG, other nutritionally vulnerable populations and persons with caring responsibilities	182,879,222	107,264,064	0	107,264,064	107,291,251	-27,186
1		Provide unconditional food assistance and incomegenerating activities to food-insecure IDPs, returnees, refugees and host communities affected by crises	885,950,827	664,060,684	0	664,060,684	664,060,684	0
		Non Activity Specific	0	0	0	0	0	0
Subtotal Strategic Result 1. Everyone has access to food (SDG Target 2.1)		1,068,830,049	771,324,749	0	771,324,749	771,351,935	-27,186	

This computer generated report is certified by the Chief of Contribution Accounting and Donor Financial Reporting Branch (FINC)

Page 1 of 5 2/12/2023 12:50:06 PM

Nigeria Country Portfolio Budget 2023 (2019-2023)

Cumulative Financial Overview as at 12 December 2023 (Amount in USD)

Strategic Result	Strategic Outcome	Activity	Needs Based Plan	Allocated Contributions	Advance and Allocation	Allocated Resources	Expenditures	Balance of Resources
2	Nutritionally vulnerable people in chronically food insecure areas have enhanced nutritional status in line with achieving national and global targets by 2025	Support improving the nutrition status of children, PLWG, adolescent girls and other nutritionally vulnerable groups (including people living with HIV) through an integrated malnutrition prevention package, including access to nutritious food and quality care, social behavioural change communication and capacity strengthening	58,273,086	12,144,403	0	12,144,403	12,144,403	0
	Subtotal Strategic Result 2. No one suffers from malnutrition (SDG Target 2.2)		58,273,086	12,144,403	0	12,144,403	12,144,403	0
3	Vulnerable populations in targeted areas become more resilient to shocks and are	Provide conditional transfers to food-insecure persons, including women, young people and smallholders	163,270,410	61,186,166	0	61,186,166	61,186,166	0
	able to meet their basic food needs throughout the year	Non Activity Specific	0	0	0	0	0	0
Subtotal Strategic Result 3. Smallholders have improved food security and nutrition (SDG Target 2.3)		163,270,410	61,186,166	0	61,186,166	61,186,166	0	

This computer generated report is certified by the Chief of Contribution Accounting and Donor Financial Reporting Branch (FINC)

Nigeria Country Portfolio Budget 2023 (2019-2023)

Cumulative Financial Overview as at 12 December 2023 (Amount in USD)

Strategic Result	Strategic Outcome	Activity	Needs Based Plan	Allocated Contributions	Advance and Allocation	Allocated Resources	Expenditures	Balance of Resources
5	Federal, state and local actors have strengthened capacity to manage food security and nutrition programmes in line with national targets in the short, medium and long-term	Support the technical capacity of federal, state and local actors in information management systems, vulnerability assessment and mapping, monitoring and evaluation, safety net management, food technology and fortification, supply chains, nutrition and emergency preparedness and response, integrating gender considerations.	14,826,566	3,814,471	0	3,814,471	3,814,471	0
	Subtotal Strategic Result 5. Countries have strengthened capacity to implement the SDGs (SDG Target 17.9)		14,826,566	3,814,471	0	3,814,471	3,814,471	0
6	Government and partner efforts towards achieving Zero Hunger by 2030 are supported by effective and coherent policy frameworks	Support the Zero Hunger Forum and food and nutrition security coordination and advocacy in line with the recommendations of the zero hunger strategic review	1,998,301	178,923	0	178,923	178,923	0
Subtotal Strategic Result 6. Policies to support sustainable development are coherent (SDG Target 17.14)			1,998,301	178,923	0	178,923	178,923	0

This computer generated report is certified by the Chief of Contribution Accounting and Donor Financial Reporting Branch (FINC)

Page 3 of 5 2/12/2023 12:50:06 PM

Nigeria Country Portfolio Budget 2023 (2019-2023)

Cumulative Financial Overview as at 12 December 2023 (Amount in USD)

Strategic Result	Strategic Outcome	Activity	Needs Based Plan	Allocated Contributions	Advance and Allocation	Allocated Resources	Expenditures	Balance of Resources
8	Humanitarian community is	Provide common emergency telecommunications services to government, United Nations and NGO partners to facilitate effective field operations and provide for staff security	10,627,734	5,424,239	0	5,424,239	5,424,239	0
		Provide common logistic services to government, United Nations and NGO partners to facilitate effective field operations	11,479,536	7,969,053	0	7,969,053	7,969,053	0
	enabled to reach and operate in areas of humanitarian crisis throughout the year	Provide humanitarian air services to all partners until appropriate alternatives are available. Provide on-demand supply chain, information technology and guesthouse services to humanitarian and development partners	103,568,030	88,135,566	0	88,135,566	88,135,566	0
			1,222,664	0	0	0	0	0
		Non Activity Specific	0	0	0	0	0	0

This computer generated report is certified by the Chief of Contribution Accounting and Donor Financial Reporting Branch (FINC)

Page 4 of 5 2/12/2023 12:50:06 PM

Nigeria Country Portfolio Budget 2023 (2019-2023)

Cumulative Financial Overview as at 12 December 2023 (Amount in USD)

Strategic Result	Strategic Outcome	Activity	Needs Based Plan	Allocated Contributions	Advance and Allocation	Allocated Resources	Expenditures	Balance of Resources
Subtotal Strategic Result 8. Sharing of knowledge, expertise and technology strengthen global partnership support to country efforts to achieve the SDGs (SDG Target 17.16)		126,897,964	101,528,859	0	101,528,859	101,528,859	0	
	Non SO Specific	Non Activity Specific	0	0	0	0	0	0
Subtotal St	Subtotal Strategic Result			0	0	0	0	0
Total Direct	t Operational Cost		1,434,096,376	950,177,570	0	950,177,570	950,204,756	-27,186
Direct Supp	port Cost (DSC)		46,036,675	36,843,976	0	36,843,976	36,843,976	0
Total Direct Costs			1,480,133,051	987,021,546	0	987,021,546	987,048,732	-27,186
Indirect Support Cost (ISC)			96,127,011	55,851,054		55,851,054	55,851,054	0
Grand Total			1,576,260,061	1,042,872,600	0	1,042,872,600	1,042,899,786	-27,186

This CPB has been operationally and financially closed. This donor financial report is final.

Wannee Piyabongkarn

Chief
Contribution Accounting and Donor Financial Reporting Branch
Page 5 of 5

Columns Definition

Needs Based Plan

Latest approved version of operational needs. WFP's needs-based plans constitute an appeal for resources to implement operations which are designed based on needs assessments undertaken in collaboration with government counterparts and partners

Allocated Contributions

Allocated contributions include confirmed contributions with exchange rate variations, multilateral contributions, miscellaneous income, resource transferred, cost recovery and other financial adjustments (e.g. refinancing). It excludes internal advance and allocation and contributions that are stipulated by donor for use in future years.

Advance and allocation

Internal advanced/allocated resources but not repaid. This includes different types of internal advance (Internal Project Lending or Macro-advance Financing) and allocation (Immediate Response Account)

Allocated Resources

Sum of Allocated Contributions, Advance and Allocation

Expenditures

Cumulative monetary value of goods and services received and recorded within the reporting period

Balance of Resources

Allocated Resources minus Expenditures