

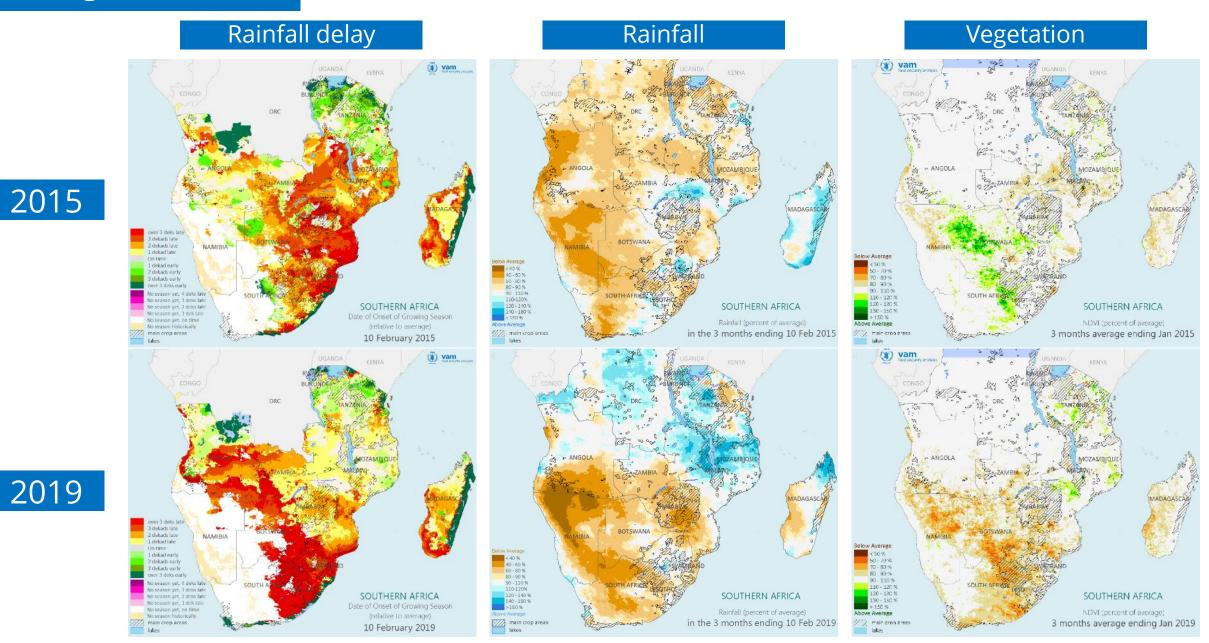


Executive Board

SAVING LIVES CHANGING LIVES

Regional Bureau Southern Africa

Drought Outlook



2019

Food Insecurity - Zimbabwe

Acute Food Insecurity Analysis *May 2018*

Mash Central

Mash Central

Mutoko

Gokwe North

Binga

Mash West

Mutoko

Epworth

Mutoko

Epworth

Mutoko

Buhara

Mutoko

Buhara

Mutare

Manicaland

Tsholotsho

Bullilma

Zvishavane

Masvingo

Masvingo

Masvingo

Masvingo

Masvingo

Midlands

Beitbridge

Acute Food Insecurity Analysis *February - May 2019*

Mbire

Hurungwe

Guruve

MountDarwin Rushinga

Guruve

Mutoko

Shamva

Mutoko

Zvimba

GokweNorth

Binga

GokweSouth

Sanyati

Chegutu

Seke Marondera

Mhondoro-Ngezi

Hwange

Lupane

Nkayi

Kwekwe

Chikomba

Mutare

Gutu

Chirumhanzu

Buhera

Mutare

Gutu

Chirumhanzu

Gutu

Chirumhanzu

Buhera

Mutare

Gutu

Chirumhanzu

Gutu

Chirumhanzu

Buhera

Mutare

Gutu

Chirumhanzu

Gutu

Chirumhanzu

Gutu

Chirumhanzu

Gutu

Chirumhanzu

Gutu

Chirumhanzu

Gutu

Chirumhanzu

Gutu

Chiranimiani

Bikita

Chipinge

Mangwe

Mangwe

Mangwe

Mangwe

Mangwe

Mangwe

Mangwe

Mangwe

Marondera

Mutare

Chirumhanzu

Chirumhanzu

Gutu

Chirumhanzu

Ch

Chronic Food Insecurity Analysis2015-2020



5 Severity Phases

Minimal Stressed

Crisis

Emergency

Famine

4 Severity Levels

Minimal

Mild

Moderate

Severe

Early Response

N O W														
Month	JAN	FEB	MAR	APR	MAY	JUN	JUL	AUG	SEP	ОСТ	NOV	DEC	JAN	FEB
Seasonal Calendar	Rainy Season			Harvest						Lean Season				
Current emergency response scenario				Assessi	ments	IPC/V AC*	Planning Ap		peals Response (GFD)					
Early response scenario	Early Warning Analysis	Planni & Assessi nts		Ар	peals	IPC/ VAC *	Early Response (conditional & unconditional)				al &	Lean Season Response (scale-up unconditional & conditional)		

^{*}N.B Mozambique & Madagascar IPC results are available in March & October.

DRC L3 Scale-Up

2017 2018 Kasai, Tanganyika, Ituri, North Kivu, South Kivu Kasai 400,000 People reached (GFD) 4,581,000 People reached (GFD) 44,200 Children & PLW reached (NUT) 567,700 Children & PLW reached (NUT) 7,238 Total Tonnage distributed (MT) **68,340** Total Tonnage distributed (MT) **856** Distribution Sites **63** Distribution Sites **10** NGO Partners **27** NGO Partners 25 surge support deployed in 2017 73 surge support deployed as at December 2018 109 trucks deployed from Uganda and Ghana 53 trucks deployed from Uganda and Ghana **USD140.7M** Six-month Net Funding Requirements (Feb 2019 – July 2019)

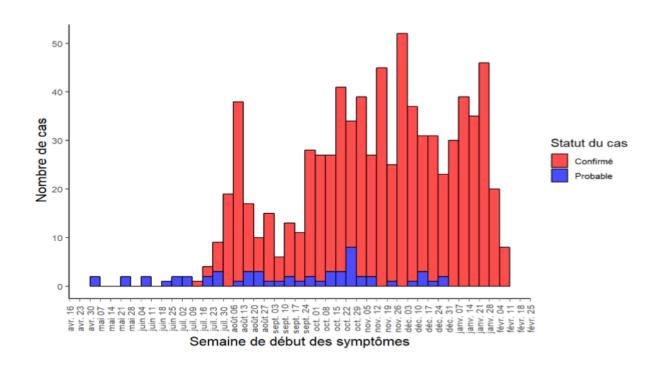
^{*}Covers entire duration of emergency response, from September 2017.

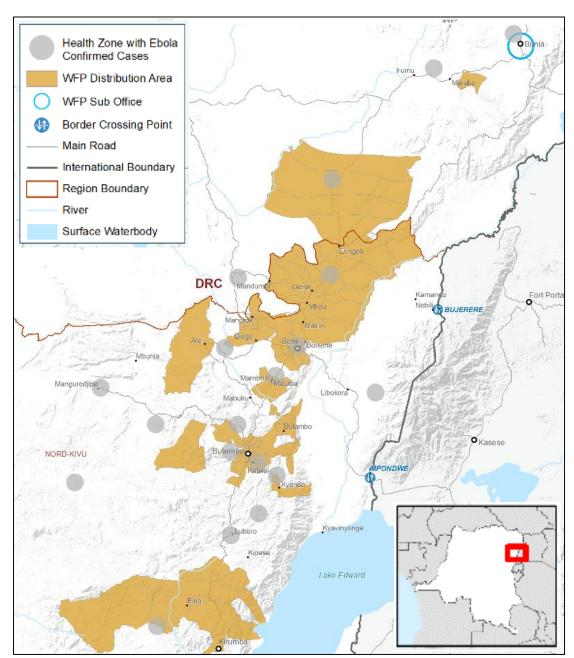
DRC - Ebola

Total cases reported: 840 (as of 18/02)

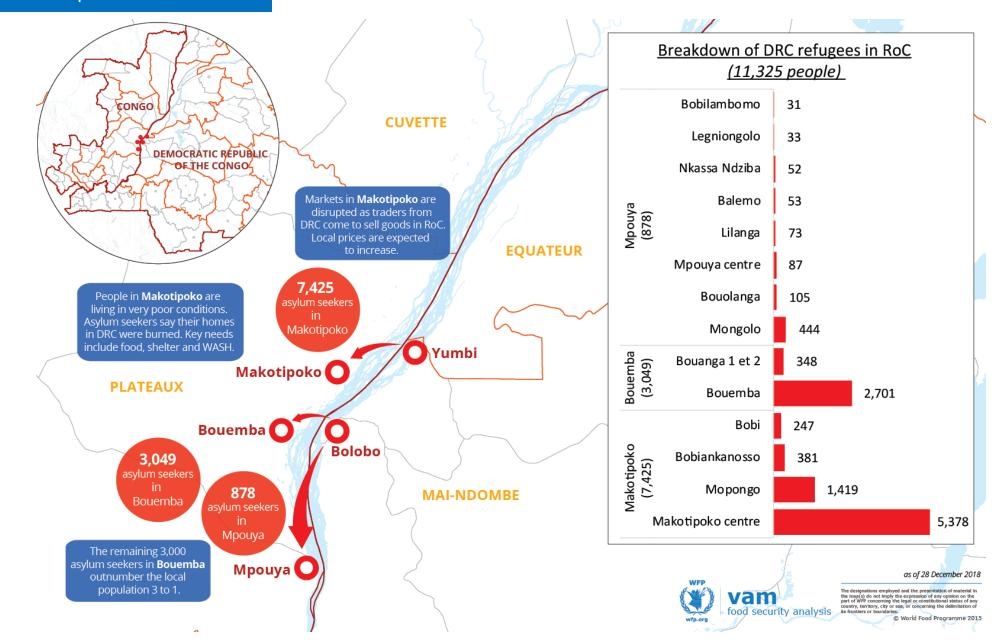
Confirmed cases: 775 **Probable cases:** 65

- Total deaths reported: 479 (as of 18/02)
- Ebola affected people assisted: 177,000 (as of 18/02)
- UNHAS transported: 8,916 passengers and 136.53MT of cargo (as of 15/02)



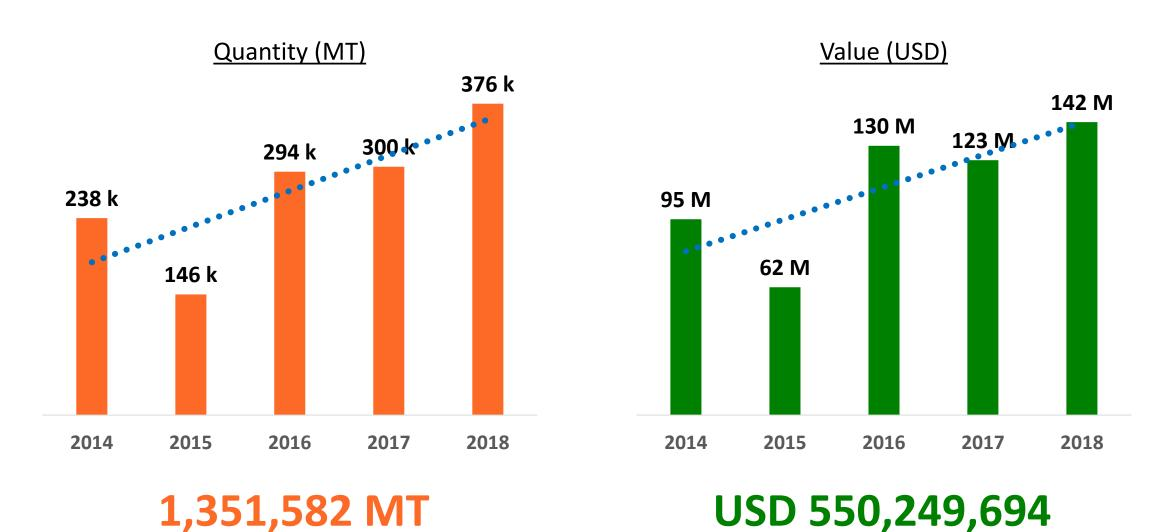


New DRC displacement



Food procured from Southern Africa


Quantity and Value procured from Southern Africa Region from 2014-2018



Closing the Gap

- Support to Railways 2017-2018 (USD 2.5 million food transportation)
- In 2018, 23% cross-border food transported by Railways through Lake Victoria
- 38 block trains crossed successfully
- Support to Marine Services: GOT decided to launch a new vessel with 5000 tons capacity
- Improved coordination between Uganda and Tanzania Railways and Marines Services

Opening of the **Lake Victoria Corridor** (Rail-Lake-Rail)





Thank you