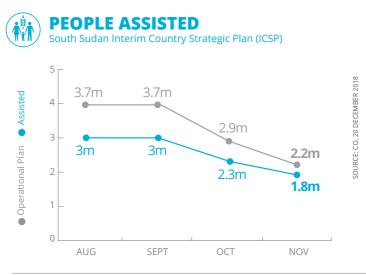
∞

SAVING LIVES **CHANGING** LIVES

South Sudan



Emergency (Phase 4)

Famine (Phase 5)

Stressed (Phase 2)

Crisis (Phase 3)

Field Office

Refugee Camp

Closed Road

UNHAS Connection

OPERATIONAL PROFILE By activity By gender **51%** General Food Distributions **2%** Food Assistance for Assets Programme 44% 9% Blanket Supplementary Feeding Programme 18% School Meals Programme 10% Targeted Supplementary Feeding Programme NOV

Percentages of activities may include overlaps (i.e. beneficiaries

that have been assisted with two or more different activities).

(\$) **FUNDING** South Sudan Interim Country Strategic Plan (ICSP)

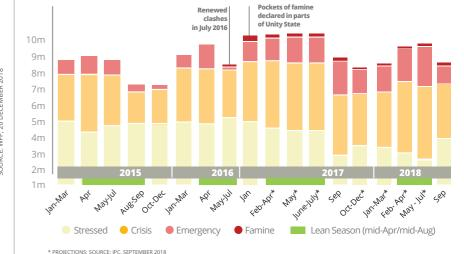
January - June 2019

usp381.3m Net funding requirement

2018 LEVEL 3 RESPONSE

68%

Contributions: USD 734.9m Requirement: USD 1081.9m



HISTORICAL FOOD INSECURITY (IPC)

WFP-LED AND SUPPORTED CLUSTERS

Food Security and Livelihoods Cluster

Received: USD439.1m

Requirements:USD727.6m

Number of Organisations

(2018)

supported

Logistics Cluster

Received: USD24.9m Requirements:USD28.7m

Number of Partners

Number of Partners

(November)

Nutrition Cluster

Received: USD 89.3m

Requirements:USD183.4m

(October)

SOURCES: OCHA FTS, 24 DECEMBER 2018; CLUSTERS, 24 DECEMBER 2018

▼ UN Humanitarian Air Service (UNHAS)



WFP LEVEL 3 EMERGENCY

SINCE 23 DECEMBER 2013

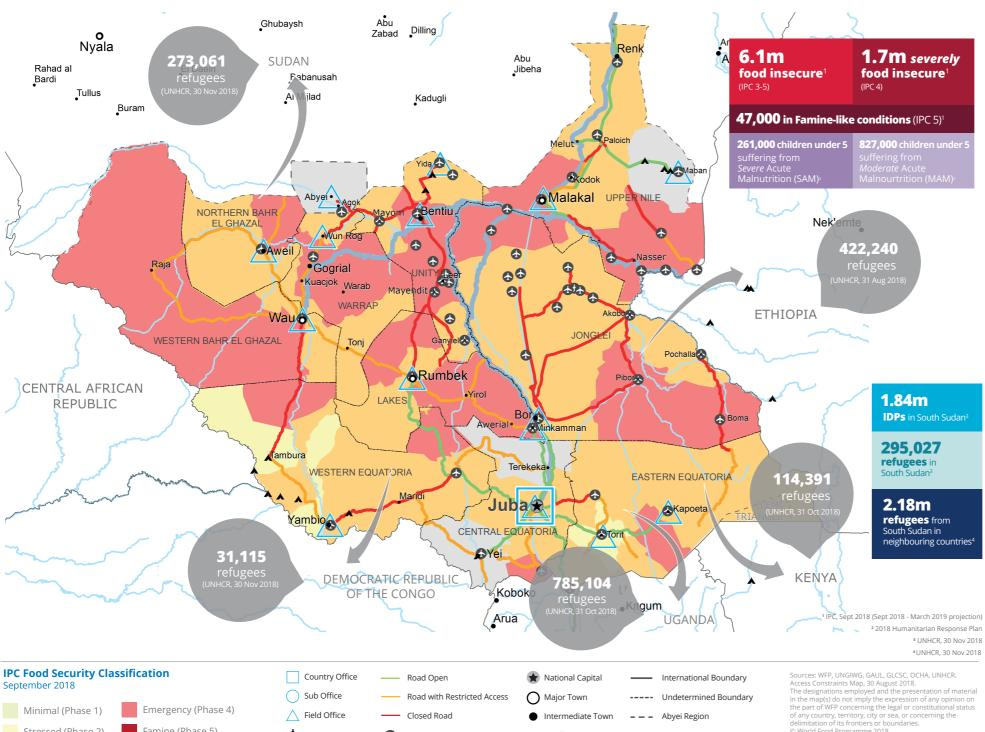
IASC LEVEL 3 EMERGENCY SINCE 1 JULY 2015

www.wfp.org/countries/south-sudan



South Sudan Interim Country Strategic Plan http://documents.wfp.org/stellent/groups/public/documents/ep/WFP284303.pdf

Produced by the WFP Operations Centre (OPSCEN) jointly with Country Office and Regional Bureau Nairobi. This dashboard is based on best available information at the time of production. Future updates may vary as new information



Intermediate Town

Small Town

- - - Abvei Region

State Boundary

© World Food Programme 2018.